Virginia

January 2024 thru November 2024 Dispositions (Compared to January 2023 thru November 2023)

2024 Overall GRAND TOTAL	Distribution of Caseload		Change*	Percentage (%) of Caselo	Percentage (%) of Caseload	
2,212,017 ^{+137,330}	Criminal 294,281	13%	5.2% ▲ +14,593	Criminal	<u>2023</u> 13.5%	2024 13.3%
2,212,017 6.6%	Traffic 1,267,114	57%	7.5% 🛦 +87,989	Traffic	56.8%	57.3%
2024	Civil 604,770	27%	5.9% 🛦 +33,564	Civil	27.5%	27.3%
2023	Civil Commitments 45,852	2%	2.7% ▲ +1,184	Civil Commitments	2.2%	2.1%
	GRAND TOTAL 2,212,017	100%	6.6% ▲ +137,330	GRAND TOTAL	100%	100%

Dispositions by Division & Code

Vivision	Casa Tyma Description	Codo	Constitution	Character	0/ 61	Alexalest : Cl
Division	Case Type Description Misdemeanor	Code M	Summary 169 E00	Change	% Change +7.2%	Absolute Change
riminal	Felony	F	168,500	<u> </u>	+7.2%	+11,25 ⁴ +43
	Capias	CA	76,814	A	+9.4%	+2,423
	Show Cause	SC	28,275	A	+3.3%	+2,423
	Civil Violation	CV	13,158 7,306	1	+6.9%	+469
	Motion	MO	126	-	-18.7%	-29
	Restricted Operators License	RL	102	•	+7.4%	-23 +7
	Total	KL	294,281		5.2%	+14,593
	Infraction	I	999,452		+7.8%	+72,297
raffic	Misdemeanor	M	237,873	_	+6.7%	+14,952
	Capias	CA	10,628	_	+4.1%	+418
	Show Cause	SC	6,791	_	+5.0%	+321
	Civil Violation	CV	4,345		+20.6%	+741
	Other	0	3,710	-	-10.2%	-422
	Felony	F	3,600	Å	+0.4%	+14
	Restricted Operators License	RL	375	-	-31.1%	-169
	Motion	MO	375 340	▼	-32.4%	-163
	Total	IVIO	1,267,114		7.5%	+87,989
	Warrant in Debt	WD	· · · · · · · · · · · · · · · · · · ·		+26.7%	+51,036
Civil	Garnishment	GA	242,455 157,076	•	-1.4%	-2,289
	Unlawful Detainer	UD	116,029	→	-8.8%	-11,156
	Other	OT		¥	-1.2%	-218
	Preliminary Protective Order	PP	18,375	*	+2.6%	+293
	Admin License	AL	11,507	-	-2.8%	-322
	Protective Order	PO	10,987		+6.2%	+520
	Show Cause	SC	8,860	A	-9.0%	-636
		DT	6,452	¥	-15.8%	
	Detinue Maties for had see and		6,140			-1,155
	Motion for Judgment	MJ	5,739	V	-12.8%	-846
	Interrogatory	IN	5,277		+0.1%	+6
	Abstract	AJ	4,796		-12.9%	-711
	Bond Forfeiture	BF	3,321		-4.1%	-143
	Impoundment	IM	3,292		-2.0%	-66
	Zoning Violation	ZO	1,323	▼	-26.7%	-481
	Tenants Assertion	TA	998	<u> </u>	+4.3%	+41
	Overweight	OC	656		-16.6%	-131
	Counter Claim	CC	613		-11.4%	-79
	Capias	CA	249	▼	-16.2%	-48
	Petition-Restore Arms	PR	217		-18.1%	-48
	Motor Carrier	MC	178	<u> </u>	-5.3%	-10
	Interrogatory-Not	IC	90	•	-1.1%	-1
	Third Party Claim	TH	52		+4.0%	+2
	Restricted Operators License	RL	36	•	-29.4%	-15
	Cross Claim	CR	20	A	+122.2%	+11
	Petition to Require Blood Test	ВТ	11	A	+83.3%	+5
	Mechanic's Lien	ML	9	\leftrightarrow		-
	Detinue Seizure	DZ	6	A	+50.0%	+2
	Emergency Substantial Risk Order	SR	3	A	+50.0%	+1
	Distress Seizure	DS	2	A	+100.0%	+1
	Attachment	AT	1	A	-	+1
	Total		604,770	A	5.9%	+33,564

^{*} Compared to same time period as previous year

The data reported reflect the case management system. The case types reported may not necessitate judicial involvement.

^{**} Case Type Categories are defined in the 2017 Virginia Judicial Workload Assessment



January 2024 thru November 2024 Dispositions (Compared to January 2023 thru November 2023)

			Summary	Change	% Change	Absolute Change
Civil	Temporary Detention Order	TD	14,622	A	+0.3%	+49
Commitments	Emergency Custody Order	EC	6,759	▼	-1.2%	-79
Committeents	Other	ОТ	3,932	A	+17.7%	+591
	Medical Emergency Temporary Detention Order	MT	346	▼	-10.4%	-40
	Petition	PT	266	A	+6.8%	+17
	Medical Emergency Custody Order	ME	25	▼	-16.7%	-5
	Total		45,852	A	2.7%	+1,184
	GRAND TOTAL		2,212,017	A	6.6%	+137,330

Dispositions by Major Case Category**

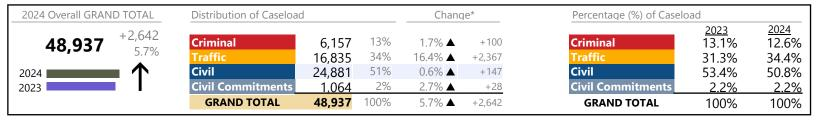
Category	Summary	Change	% Change	Absolute Change
Felony	80,414	A	+0.1%	+57
Garnishment	162,353	▼	-1.4%	-2,283
General Civil	257,337	A	+23.4%	+48,768
Infraction/Civil Violation	1,015,647	A	+7.7%	+72,944
Involuntary Civil Commitments	4,198	A	+16.9%	+608
Landlord /Tenant	117,027	▼	-8.7%	-11,115
Misdemeanor	408,209	▼	+6.7%	+25,548
New to Workload Study	3	A	+50.0%	+1
Other	146,462	A	+1.4%	+1,989
Protective Orders	20,367	A	+4.2%	+813
GRAND TOTAL	2,212,017	A	6.6%	+137,330

* Compared to same time period as previous year ** Case Type Categories are defined in the 2017 Virginia Judicial Workload Assessment

Chesapeake

January 2024 thru November 2024 Dispositions (Compared to January 2023 thru November 2023)

District: 1 FIPS: 550



Dispositions by Division & Code

Division	Case Type Description	Code	Summary	Change	% Change	Absolute Change
Criminal	Misdemeanor	M	3,008	A	+1.7%	+5
Cililliai	Felony	F	2,291	▼	-4.5%	-10
	Capias	CA	668	A	+33.3%	+16
	Show Cause	SC	152	▼	-0.7%	-
	Civil Violation	CV	37	▼	-19.6%	
Restricted Operators License	RL	1	A	-	+	
	Total		6,157	A	1.7%	+100
Traffic	Infraction	I	10,951	A	+33.3%	+2,730
таттіс	Misdemeanor	M	4,252	A	+9.7%	+37
	Civil Violation	CV	815	▼	-49.8%	-80
	Capias	CA	439	A	+27.6%	+9.
	Felony	F	177	▼	-11.5%	-2
	Show Cause	SC	110	▼	-18.5%	-2!
	Other	0	89	A	+21.9%	+10
Restricted Operators License	RL	2	\Leftrightarrow			
	Total		16,835	A	16.4%	+2,36
C:-:I	Warrant in Debt	WD	10,372	A	+23.5%	+1,974
Civil	Garnishment	GA	8,018		-7.1%	-612
	Unlawful Detainer	UD	3,504	▼	-14.9%	-612
	Other	OT	457	. ·	-11.4%	-59
Zoning Violation Preliminary Protective Order Show Cause Protective Order Admin License		ZO	447	<u>,</u>	-41.8%	-32
		PP	383	À	+1.1%	-32
		SC		•	-14.3%	-6
		PO	366	Ť	-0.3%	
			324			- 1
		AL	275	<u></u>	+3.8%	+1(
	Abstract	AJ	149	•	-38.4%	-93
	Interrogatory	IN	124	<u> </u>	+15.9%	+1
	Motion for Judgment	MJ	116	▼	-16.5%	-23
	Detinue	DT	111	▼	-14.6%	-19
	Bond Forfeiture	BF	102	▼	-28.7%	-4
	Impoundment	IM	46	▼	-37.0%	-27
	Overweight	OC	30	A	+15.4%	+4
	Tenants Assertion	TA	28	A	+40.0%	+8
	Counter Claim	CC	10	▼	-28.6%	-2
	Petition-Restore Arms	PR	8	A	+14.3%	+
	Capias	CA	4	▼	-33.3%	-2
	Third Party Claim	TH	3	A	+50.0%	+ '
	Cross Claim	CR	2	A	_	+ 2
	Interrogatory-Not	IC	1	A	_	+
	Restricted Operators License	RL	1	A	-	+
	Mechanic's Lien	ML	ņ	<u>-</u> ▼	-100.0%	
	Total		24,881	A	0.6%	+147
Civil	Temporary Detention Order	TD	384	A	+9.4%	+33
	Farancia a Contado Ondos	EC	356		+2.0%	+ 7
ommitments	Mental Commitment	MC	287	-	-6.8%	-2
	Other	OT		V	-6.6% +155.6%	-2 +14
			23	_		
	Medical Emergency Temporary Detention Order	MT	13	▼	-23.5%	-2
	Petition	PT	1	_	100.004	+ *
	Medical Emergency Custody Order	ME	0		-100.0%	-2
	Total		1,064	A	2.7%	+28

 $[\]ensuremath{^{*}}$ Compared to same time period as previous year

^{**} Case Type Categories are defined in the 2017 Virginia Judicial Workload Assessment

The data reported reflect the case management system. The case types reported may not necessitate judicial involvement.

ChesapeakeDistrict: 1 FIPS: 550

January 2024 thru November 2024 Dispositions (Compared to January 2023 thru November 2023)


	Summary	Change	% Change	Absolute Change
GRAND TOTAL	48,937	A	5.7%	+2,642
Dispositions by Major Case Category**				
Category	Summary	Change	% Change	Absolute Change
Felony	2,468	▼	-5.0%	-131
Garnishment	8,142	A	-6.8%	-595
General Civil	10,631	▼	+22.2%	+1,928
Infraction/Civil Violation	11,922	A	+19.4%	+1,940
Involuntary Civil Commitments	24	A	+166.7%	+15
Landlord /Tenant	3,532	A	-14.6%	-604
Misdemeanor	7,711	A	+1.4%	+106
Other	3,800	A	-0.5%	-20
Protective Orders	707	A	+0.4%	+3
GRAND TOTAL	48,937	A	5.7%	+2,642

^{*} Compared to same time period as previous year

^{**} Case Type Categories are defined in the 2017 Virginia Judicial Workload Assessment

January 2024 thru November 2024 Dispositions (Compared to January 2023 thru November 2023)

Virginia Beach
District: 2 FIPS: 810



Dispositions by Division & Code

Dispositions by D						
Division	Case Type Description	Code		Change	% Change	Absolute Change
Criminal	Misdemeanor	M	8,357	A	+1.1%	+94
	Felony	F	3,655	▼	-11.3%	-467
	Capias	CA	969	A	+39.4%	+274
	Civil Violation	CV	598	A	+17.9%	+91
	Show Cause	SC	204	▼	-6.0%	-13
	Total		13,783	▼	-0.2%	-21
Traffic	Infraction	I	34,350	A	+0.7%	+223
Traine	Misdemeanor	M	12,402	▼	-0.5%	-65
	Capias	CA	1,100		+12.4%	+121
	Show Cause	SC	424	A	+13.7%	+51
	Other	0	340	▼	-11.7%	-45
	Civil Violation	CV	104	▼	-68.5%	-226
	Restricted Operators License	RL	4	▼	-63.6%	-7
	Total		48,724	A	0.1%	+52
Civil	Garnishment	GA	20,106	A	+8.9%	+1,647
CIVII	Warrant in Debt	WD	15,699	A	+16.8%	+2,254
	Unlawful Detainer	UD	8,576	▼	-21.9%	-2,406
	Motion for Judgment	MJ	1,970	▼	-7.3%	-155
	Abstract	AJ	1,213	A	+17.8%	+183
	Admin License	AL	1,060	▼	-19.0%	-249
	Other	ОТ	819	▼	-7.5%	-66
	Show Cause	SC	772	▼	-1.9%	-15
	Preliminary Protective Order	PP	648	A	+0.5%	+3
	Protective Order	PO	572	_	+4.2%	+23
	Interrogatory	IN	480	_	+9.3%	+41
	Bond Forfeiture	BF	449		-1.3%	-6
	Detinue	DT	345	▼	-31.8%	-161
	Impoundment	IM	101	▼	-25.7%	-35
	Tenants Assertion	TA	90	<u>.</u>	+11.1%	+9
	Counter Claim	CC	49	<u></u>	-16.9%	-10
	Overweight	OC	43	<u> </u>	+4.9%	+2
	Capias	CA	13	Ţ	-43.5%	-10
	Petition-Restore Arms	PR	11	<u> </u>	-21.4%	-3
	Third Party Claim	TH	4	. · · · · · · · · · · · · · · · · · · ·	-42.9%	-3
	Cross Claim	CR		\leftrightarrow	- -	-
	Mechanic's Lien	ML	2	▲		+2
	Restricted Operators License	RL	1	-	-50.0%	-1
	Petition to Require Blood Test	BT	0	· ·	-100.0%	-2
	Total		53,025	<u> </u>	2.0%	+1,042
Civil	Mental Commitment	MC	1,026	▼	-5.4%	-59
	Temporary Detention Order	TD	446	. ·	-22.2%	-127
Commitments	Other	OT	113	A	+9.7%	+10
	Emergency Custody Order	EC.	71	<u></u>	-33.0%	-35
	Petition	PT	3	<u>,</u>	-	+3
	Medical Emergency Temporary Detention Order		1	△		, 5
	Total	1411	1,660		-11.1%	-208
			-			
	GRAND TOTAL		117,192		0.7%	+865

^{*} Compared to same time period as previous year

The data reported reflect the case management system. The case types reported may not necessitate judicial involvement.

^{**} Case Type Categories are defined in the 2017 Virginia Judicial Workload Assessment

January 2024 thru November 2024 Dispositions (Compared to January 2023 thru November 2023)

Virginia BeachDistrict: 2 FIPS: 810

Dispositions by Major Case Category**				
Category	Summary	Change	% Change	Absolute Change
Felony	3,655	▼	-11.3%	-467
Garnishment	20,586	A	+8.9%	+1,688
General Civil	18,073	A	+12.0%	+1,934
Infraction/Civil Violation	35,435	▼	+0.1%	+45
Involuntary Civil Commitments	116	A	+12.6%	+13
Landlord /Tenant	8,666	▼	-21.7%	-2,397
Misdemeanor	20,764	▼	+0.1%	+21
Other	8,677	▼	+0.0%	+2
Protective Orders	1,220	A	+2.2%	+26
GRAND TOTAL	117,192	A	0.7%	+865

^{*} Compared to same time period as previous year

^{**} Case Type Categories are defined in the 2017 Virginia Judicial Workload Assessment

Portsmouth

January 2024 thru November 2024 Dispositions (Compared to January 2023 thru November 2023)

District: 3 FIPS: 740



Dispositions by Division & Code

	GRAND TOTAL		29,248	A	6.1%	+1,672
	Total		568	A	5.0%	+27
	Temporary Detention Order	TD	0	<u> </u>	-100.0%	-2
Commitments	Other	OT	28	-	-15.2%	-5
Civil	Emergency Custody Order Mental Commitment	MC	318 222	*	-6.5% +33.7%	-22 +56
		EC	•	<u> </u>	-6.5%	-101
	Total	TIVI	11,192	<u> </u>	-100.0%	<u>-</u> -101
	Third Party Claim Impoundment	TH IM	1	↔	-100.0%	- -2
	Overweight	OC	1	▲	-	+1
	Petition-Restore Arms	PR	3	↔		-
	Capias	CA	6	▼	-45.5%	-5
	Bond Forfeiture	BF	10	<u> </u>	+25.0%	+2
	Tenants Assertion	TA	13	▼	-23.5%	-2
	Counter Claim	CC	17	▼	-22.7%	-5
	Admin License	AL	22	▼	-21.4%	-6
	Detinue	DT	50	A	+108.3%	+26
	Interrogatory	IN	75	▼	-15.7%	-14
	Show Cause	SC	89	▼	-19.8%	-22
	Abstract	AJ	91	▼	-31.1%	-41
	Protective Order	PO	201	. ·	-11.1%	-25
	Motion for Judgment	MJ	252	<u> </u>	-46.2%	-216
	Preliminary Protective Order	PP	265	-	-15.1%	-4
	Other	OT	335	× A	+196.5%	+222
	Garnishment	GA	3,596 2,482	*	-11.5% -18.9%	-468 -580
Civil	Warrant in Debt Unlawful Detainer	WD UD	3,683	A	+41.7% -11.5%	+1,083 -468
		1475				
	Other Total	0	13,715	A	20.4%	+2,320
	Felony	F	1	\leftrightarrow		
	Restricted Operators License	RL	14	•	-22.2%	-4
	Show Cause	SC	159	▼	-13.6%	-2!
	Civil Violation	CV	163	A	+16,200.0%	+162
	Capias	CA	224	A	+30.2%	+52
Trainic	Misdemeanor	M	1,540	A	+18.6%	+24
Traffic	Infraction	I	11,613	A	+19.5%	+1,897
	Total		3,773	▼	-13.2%	-574
	Civil Violation	CV	40	▼	-42.9%	-3(
	Show Cause	SC	95	A	+72.7%	+4(
	Capias	CA	382	▼	-6.8%	-28
Criminal	Felony	F	1,157	·	-19.3%	-276
c · · · · · · · · · · · · · · · · · · ·	Misdemeanor	M	2,099	▼	-11.8%	-280
Division	Case Type Description	Code	Summary	Change	% Change	Absolute Change

Category	Summary	Change	% Change	Absolute Change
Felony	1,158	▼	-19.2%	-276
Garnishment	2,557	▼	-18.9%	-594

 $[\]ensuremath{^{*}}$ Compared to same time period as previous year

^{**} Case Type Categories are defined in the 2017 Virginia Judicial Workload Assessment

The data reported reflect the case management system. The case types reported may not necessitate judicial involvement.

January 2024 thru November 2024 Dispositions (Compared to January 2023 thru November 2023)

Port	smouth
Dictrict: 2	EIDC: 740

Protective Orders	466	▼	-13.4%	-72
Other	1,965	A	+12.3%	+216
Misdemeanor	3,653	▼	-1.1%	-42
Landlord /Tenant	3,609	▼	-11.6%	-472
Involuntary Civil Commitments	28	▼	-15.2%	-5
Infraction/Civil Violation	11,818	A	+20.7%	+2,026
General Civil	3,994	A	+28.7%	+891

The data reported reflect the case management system. The case types reported may not necessitate judicial involvement.

^{*} Compared to same time period as previous year

^{**} Case Type Categories are defined in the 2017 Virginia Judicial Workload Assessment

Norfolk

January 2024 thru November 2024 Dispositions (Compared to January 2023 thru November 2023)

District: 4 FIPS: 710

2024 Overall GRAN	D TOTAL	Distribution of Caseload	l		Chan	ge*	Percentage (%) of Caselo	oad	
83,254	+7,755 10.3%	Criminal Traffic	9,552 37,967	11% 46%	5.7% ▲ 54.1% ▲	+517 +13,331	Criminal Traffic	2023 12.0% 32.6%	2024 11.5% 45.6%
2024	个	Civil	35,099	42%	-14.7% ▼	-6,056	Civil	54.5%	42.2%
2023		Civil Commitments	636	1%	-5.5% ▼	-37	Civil Commitments	0.9%	0.8%
		GRAND TOTAL	83,254	100%	10.3% ▲	+7,755	GRAND TOTAL	100%	100%

Dispositions by Division & Code

Division	Case Type Description	Code	Summary	Change	% Change	Absolute Change
Criminal	Misdemeanor	M	6,311	A	+5.1%	+308
Cililina	Felony	F	2,551	▼	+7.5%	+179
	Show Cause	SC	380	A	+18.4%	+59
	Capias	CA	209	A	-5.0%	-11
	Civil Violation	CV	101	▼	-15.1%	-18
	Total		9,552	A	5.7%	+517
Traffic	Infraction	I	33,276	A	+61.6%	+12,682
Trairie	Misdemeanor	M	4,142	A	+18.0%	+632
	Other	0	207	▼	-11.9%	-28
	Show Cause	SC	197	A	+42.8%	+59
	Felony	F	99	_	+6.5%	+(
	Restricted Operators License	RL	26	▼	-43.5%	-20
	Capias	CA	19	\leftrightarrow		-
	Civil Violation	CV	1			-
	Total	-	37,967	A	54.1%	+13,331
Civil	Garnishment	GA	11,675	▼	-31.8%	-5,433
O.V.	Warrant in Debt	WD	9,938	▼	+13.3%	+1,166
	Unlawful Detainer	UD	7,853	▼	-15.0%	-1,382
	Other	OT	1,679	▼	-3.3%	-57
	Preliminary Protective Order	PP	892	▼	-0.7%	-6
	Protective Order	PO	785	<u> </u>	+12.6%	+88
	Abstract	AJ	583		-21.6%	-161
	Show Cause	SC	472		-32.9%	-231
	Bond Forfeiture	BF	258	V	-18.9%	-60
	Admin License	AL	222	A	+18.1%	+34
	Interrogatory Motion for Judgment	IN MJ	198	▼	+26.9% -15.5%	+42
	Motion for Judgment Detinue	DT	196	· ·	-19.4%	-41
	Tenants Assertion	TA	170 113	, i	+21.5%	+20
	Counter Claim	CC	37	A	+12.1%	+4
	Impoundment	IM	14	A	+40.0%	+4
	Third Party Claim	TH	9	~	+50.0%	+3
	Capias	CA	3	<u> </u>	-40.0%	-2
	Overweight	OC	1	. ·	-50.0%	-1
	Petition-Restore Arms	PR	1	▼	-75.0%	-3
	Detinue Seizure	DZ	Ö	V	-100.0%	-1
	Interrogatory-Not	IC	Õ	▼	-100.0%	-1
	Restricted Operators License	RL	0	▼	-100.0%	-2
	Total		35,099	▼	-14.7%	-6,056
Civil	Emergency Custody Order	EC	239	A	+24.5%	+47
	Montal Campoitmant	MC	237	▼	-17.7%	-51
Commitments	Temporary Detention Order	TD	90	A	+80.0%	+40
	Petition	PT	38	▼	-47.2%	-34
	Other	OT	31	▼	-50.0%	-31
	Medical Emergency Custody Order	ME	1	A	-	+1
	Medical Emergency Temporary Detention Order	MT	0	▼	-100.0%	-9
	Total		636	▼	-5.5%	-37
	GRAND TOTAL		83,254	A	10.3%	+7,755

^{*} Compared to same time period as previous year

^{**} Case Type Categories are defined in the 2017 Virginia Judicial Workload Assessment

The data reported reflect the case management system. The case types reported may not necessitate judicial involvement.

District: 4 FIPS: 710

Norfolk

January 2024 thru November 2024 Dispositions (Compared to January 2023 thru November 2023)

Dispositions by Major Case Category**				
Category	Summary	Change	% Change	Absolute Change
Felony	2,650	▼	+7.5%	+185
Garnishment	11,873	▼	-31.2%	-5,391
General Civil	10,446	▼	+10.7%	+1,013
Infraction/Civil Violation	33,586	▼	+60.3%	+12,635
Involuntary Civil Commitments	69	▼	-48.5%	-65
Landlord /Tenant	7,966	A	-14.6%	-1,362
Misdemeanor	10,479	A	+9.6%	+918
Other	4,508	A	-5.5%	-260
Protective Orders	1,677	A	+5.1%	+82
GRAND TOTAL	83,254	A	10.3%	+7,755

^{*} Compared to same time period as previous year

Franklin City
District: 5 FIPS: 620

January 2024 thru November 2024 Dispositions (Compared to January 2023 thru November 2023)

2024 Overall GRAND TOTAL Distribution of Caseload Change* Percentage (%) of Caseload 2023 23.5% 2024 25% +259 Criminal 24.8% Criminal 948 37.6% ▲ 3,816 30.1% 51% 1,949 40.7% ▲ +564 47.2% 51.1% Civil Civil 858 22% 5.1% ▲ +42 27.8% 22.5% 41.9% **▲ Civil Commitments** 2% 2023 +18 **Civil Commitments** 1.5% 1.6% 61 **GRAND TOTAL** 100% +883 3,816 30.1% ▲ **GRAND TOTAL** 100% 100%

Dispositions by Division & Code

Division	Case Type Description	Code	Summary	Change	% Change	Absolute Change
Criminal	Misdemeanor	M	496	A	+30.9%	+117
Criminai	Felony	F	254	A	+81.4%	+114
	Capias	CA	143	A	+26.5%	+30
	Show Cause	SC	30	▼	-36.2%	-17
	Civil Violation	CV	25	A	+150.0%	+15
	Total		948	A	37.6%	+259
Traffic	Infraction	I	1,471	A	+47.2%	+472
Hairic	Misdemeanor	M	461	A	+20.7%	+79
	Capias	CA	12	A	+500.0%	+10
	Civil Violation	CV	5	A	-	+5
	Felony	F	0	▼	-100.0%	-1
	Show Cause	SC	0	<u> </u>	-100.0%	-1
	Total		1,949	A	40.7%	+564
Civil	Garnishment	GA	238	▼	-8.8%	-23
CIVII	Warrant in Debt	WD	227	A	+29.7%	+52
	Unlawful Detainer	UD	194	A	+11.5%	+20
	Other	OT	74	A	-18.7%	-17
	Detinue	DT	38	▼	-13.6%	-6
	Preliminary Protective Order	PP	25	A	+25.0%	+5
	Motion for Judgment	MJ	18	A	-	+18
	Protective Order	PO	13	A	+8.3%	+1
	Admin License	AL	11	▼	-15.4%	-2
	Abstract	AJ	6	▼	-25.0%	-2
	Show Cause	SC	6	▼	-25.0%	-2
	Bond Forfeiture	BF	3	▼	-57.1%	-4
	Impoundment	IM	2	A	-	+2
	Third Party Claim	TH	2	A	-	+2
	Interrogatory	IN	1	▼	-50.0%	-1
	Tenants Assertion	TA	0		-100.0%	-1
	Total		858		5.1%	+42
Civil	Emergency Custody Order	EC	31	A	+55.0%	+11
Commitments	Temporary Detention Order	TD	30	A	+76.5%	+13
	Mental Commitment	MC	0		-100.0%	-6
	Total		61	A	41.9%	+18
	GRAND TOTAL		3,816	A	30.1%	+883

i				
Category	Summary	Change	% Change	Absolute Change
Felony	254	▼	+80.1%	+113
Garnishment	239	▼	-9.1%	-24
General Civil	285	A	+30.1%	+66
Infraction/Civil Violation	1,501	A	+48.8%	+492
Landlord /Tenant	194	▼	+10.9%	+19
Misdemeanor	957	A	+25.8%	+196
Other	348	A	+4.5%	+15
Protective Orders	38	A	+18.8%	+6

^{*} Compared to same time period as previous year

^{**} Case Type Categories are defined in the 2017 Virginia Judicial Workload Assessment

The data reported reflect the case management system. The case types reported may not necessitate judicial involvement.

Franklin City
District: 5 FIPS: 620

Source: SCV-SQL-Information

January 2024 thru November 2024 Dispositions (Compared to January 2023 thru November 2023)

GRAND TOTAL 3,816 ▲ 30.1% +883

Isle of WightDistrict: 5 FIPS: 093

January 2024 thru November 2024 Dispositions (Compared to January 2023 thru November 2023)

2024 Overall GRAND	TOTAL	Distribution of Caseload	l		Chanc	ge*	Percentage (%) of Caselo	oad	
10,302	+1,664	Criminal Traffic	958 7.164	9% 70%	27.9% ▲ 19.8% ▲	+209	Criminal Traffic	2023 8.7% 69.2%	2024 9.3% 69.5%
2024	\uparrow	Civil Civil Commitments	2,117 63	21%	13.5% ▲ 43.2% ▲	+251	Civil Civil Commitments	21.6% 0.5%	20.5% 0.6%
		GRAND TOTAL	10,302	100%	19.3% ▲	+1,664	GRAND TOTAL	100%	100%

Dispositions by Division & Code

Division	Case Type Description	Code	Summary	Change	% Change	Absolute Change
Criminal	Misdemeanor	M	557	A	+20.3%	+94
Cililina	Felony	F	272	A	+41.7%	+80
	Capias	CA	70	A	+75.0%	+30
	Show Cause	SC	34	A	+13.3%	+4
	Civil Violation	CV	25	A	+4.2%	+1
	Total		958	A	27.9%	+209
Traffic	Infraction	I	5,221	A	+16.4%	+736
manne	Misdemeanor	M	1,658	A	+35.7%	+436
	Capias	CA	241	A	+4.3%	+10
	Show Cause	SC	30	▼	-14.3%	-5
	Felony	F	12	A	+500.0%	+10
	Civil Violation	CV	2		-50.0%	-2
	Total		7,164	A	19.8%	+1,185
Civil	Warrant in Debt	WD	862	A	+44.9%	+267
C.V.	Garnishment	GA	529	A	+7.1%	+35
	Unlawful Detainer	UD	451	▼	-20.9%	-119
	Admin License	AL	63	A	+3.3%	+2
	Other	OT	54	A	+42.1%	+16
	Preliminary Protective Order	PP	34	A	+142.9%	+20
	Protective Order	PO	34	A	+112.5%	+18
	Abstract	AJ	18	A	+38.5%	+5
	Detinue	DT	14	▼	-30.0%	-6
	Impoundment	IM	14	\leftrightarrow		-
	Show Cause	SC	14	A	+100.0%	+7
	Interrogatory	IN	9	▼	-35.7%	-5
	Bond Forfeiture	BF	7	A	+250.0%	+5
	Motion for Judgment	MJ	7	A	+250.0%	+5
	Capias	CA	2	\Leftrightarrow		-
	Emergency Substantial Risk Order	SR	1	A	-	+1
	Interrogatory-Not	IC	1	A	-	+1
	Overweight	OC	1	\leftrightarrow		_
	Petition-Restore Arms	PR	1	A	-	+1
	Tenants Assertion	TA	1	▼	-50.0%	-1
	Counter Claim	СС	0		-100.0%	
	Total		2,117	A	13.5%	+251
Civil	Temporary Detention Order	TD	47	A	+27.0%	+10
Commitments	Emergency Custody Order	EC	16_		+128.6%	+9
	Total		63	A	43.2%	+19

Category	Summary	Change	% Change	Absolute Change
Felony	284	A	+46.4%	+90
Garnishment	538	▼	+5.9%	+30
General Civil	893	A	+43.6%	+271
Infraction/Civil Violation	5,249	▼	+16.3%	+735
Landlord /Tenant	452	▼	-21.0%	-120

^{*} Compared to same time period as previous year

^{**} Case Type Categories are defined in the 2017 Virginia Judicial Workload Assessment

The data reported reflect the case management system. The case types reported may not necessitate judicial involvement.

January 2024 thru November 2024 Dispositions (Compared to January 2023 thru November 2023)

Isle of WightDistrict: 5 FIPS: 093

Mindomony	2.215		. 21 50/	. 520
Misdemeanor	2,215		+31.5%	+530
New to Workload Study	1	A	-	+1
Other	602	A	+17.3%	+89
Protective Orders	68	A	+126.7%	+38
GRAND TOTAL	10,302	•	19.3%	+1,664

Southampton

January 2024 thru November 2024 Dispositions (Compared to January 2023 thru November 2023)

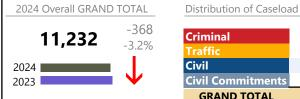
District: 5 FIPS: 175

qe (%) of Caseload

2023 2024

4.5% 3.9%

87 9% 87 1%



Distribution of Caseloa	nd		Change	e*
Criminal	433	4%	-17.2% ▼	-90
Traffic	9,780	87%	-4.1% ▼	-419
Civil	990	9%	17.7% ▲	+149
Civil Commitments	29	0%	-21.6% ▼	-8
GRAND TOTAL	11,232	100%	-3.2% ▼	-368

Percentage (%) of Caseio	oad	
	2023	2024
Criminal	4.5%	3.9%
Traffic	87.9%	87.1%
Civil	7.3%	8.8%
Civil Commitments	0.3%	0.3%
GRAND TOTAL	100%	100%

Dispositions by Division & Code

Division	Case Type Description	Code	Summary	Change	% Change	Absolute Change
	Misdemeanor	M	283	▼	-10.2%	-32
Criminal	Felony	F	101	▼	-17.9%	-22
	Capias	CA	22	<u> </u>	-50.0%	-22
	Show Cause	SC	14	· · · · · · · · · · · · · · · · · · ·	-53.3%	-16
	Civil Violation	CV	13	A	+18.2%	+2
	Total		433	▼	-17.2%	-90
Traffic	Infraction	I	8,326	▼	-5.1%	-449
Haine	Misdemeanor	M	1,191	A	+2.8%	+33
	Capias	CA	226	A	+10.2%	+21
	Show Cause	SC	32	▼	-30.4%	-14
	Felony	F	4	\leftrightarrow		-
	Civil Violation	CV	1	▼	-88.9%	-8
	Restricted Operators License	RL	0	▼	-100.0%	-2
	Total		9,780	▼	-4.1%	-419
Civil	Warrant in Debt	WD	391	A	+44.3%	+120
CIVII	Garnishment	GA	270	A	+4.7%	+12
	Unlawful Detainer	UD	151	A	+2.7%	+4
	Other	OT	74	A	+8.8%	+6
	Preliminary Protective Order	PP	29	\Leftrightarrow		-
	Protective Order	PO	24	\leftrightarrow		-
	Admin License	AL	20	A	+185.7%	+13
	Impoundment	IM	7	A	+250.0%	+5
	Show Cause	SC	5	A	+66.7%	+2
	Detinue	DT	4	▼	-55.6%	-5
	Interrogatory	IN	4	▼	-42.9%	-3
	Abstract	AJ	3	▼	-70.0%	-7
	Bond Forfeiture	BF	2	\leftrightarrow		-
	Overweight	OC	2	A	-	+2
	Tenants Assertion	TA	2	A	-	+2
	Motion for Judgment	MJ	1	▼	-66.7%	-2
	Petition-Restore Arms	PR	1_	\leftrightarrow		-
	Total		990	A	17.7%	+149
Civil	Temporary Detention Order	TD	18	▼	-18.2%	-4
Commitments	Emergency Custody Order	EC	11_	▼	-26.7%	-4
Commitments	Total		29	▼	-21.6%	-8
	GRAND TOTAL		11,232	▼	-3.2%	-368

Category	Summary	Change	% Change	Absolute Change
Felony	105	▼	-17.3%	-22
Garnishment	274	▼	+3.4%	+9
General Civil	404	A	+40.8%	+117
Infraction/Civil Violation	8,342	A	-5.2%	-453
Landlord /Tenant	153	A	+4.1%	+6
Misdemeanor	1,474	▼	-0.1%	-1
Other	427	A	-5.3%	-24

 $[\]ensuremath{^{*}}$ Compared to same time period as previous year

^{**} Case Type Categories are defined in the 2017 Virginia Judicial Workload Assessment

The data reported reflect the case management system. The case types reported may not necessitate judicial involvement.

January 2024 thru November 2024 Dispositions (Compared to January 2023 thru November 2023)

Southampton District: 5 FIPS: 175

Protective Orders 53 11,232 -3.2% -368 **GRAND TOTAL**

* Compared to same time period as previous year The data reported reflect the case management system. The case types reported may not necessitate judicial involvement.

** Case Type Categories are defined in the 2017 Virginia Judicial Workload Assessment

12/11/2024 1:37:28PM

January 2024 thru November 2024 Dispositions (Compared to January 2023 thru November 2023)

Suffolk

District: 5 FIPS: 800



Dispositions by Division & Code

Division	Case Type Description	Code	Summary	Change	% Change	Absolute Change
Criminal	Misdemeanor	M	1,930	▼	-7.8%	-164
Criminal	Felony	F	852	▼	-14.3%	-142
	Capias	CA	224	▼	-3.0%	-7
	Show Cause	SC	96	▼	-18.6%	-22
	Civil Violation	CV	63	▼	-11.3%	-8
	Total		3,165	▼	-9.8%	-343
Traffic	Infraction	I	4,079	▼	-1.9%	-77
Harric	Misdemeanor	M	1,897	▼	-4.8%	-96
	Civil Violation	CV	1,094	A	+242.9%	+775
	Capias	CA	232	▼	-11.5%	-30
	Show Cause	SC	77	▼	-19.8%	-19
	Felony	F	13		+30.0%	+3
	Total		7,392	A	8.1%	+556
Civil	Warrant in Debt	WD	3,631	A	+24.6%	+717
Civii	Garnishment	GA	2,522	A	+2.1%	+51
	Unlawful Detainer	UD	1,408	A	+2.7%	+37
	Other	OT	350	A	+11.1%	+35
	Preliminary Protective Order	PP	161	▼	-7.5%	-13
	Zoning Violation	ZO	123	▼	-12.8%	-18
	Protective Order	PO	115	A	+0.9%	+1
	Detinue	DT	100	▼	-49.2%	-97
	Show Cause	SC	93	▼	-15.5%	-17
	Overweight	OC	92	A	+26.0%	+19
	Abstract	AJ	90	▼	-39.6%	-59
	Admin License	AL	86	A	+8.9%	+7
	Motor Carrier	MC	51	A	+18.6%	+8
	Motion for Judgment	MJ	40	A	+11.1%	+4
	Interrogatory	IN	35	▼	-27.1%	-13
	Tenants Assertion	TA	15	A	+275.0%	+11
	Capias	CA	4	▼	-20.0%	-1
	Counter Claim	CC	3	▼	-66.7%	-6
	Impoundment	IM	1	<u> </u>	-	+1
	Bond Forfeiture	BF	0		-100.0%	-7
	Petition-Restore Arms	PR	0	▼	-100.0%	-2
	Third Party Claim	TH	0	•	-100.0%	
	Total		8,920		8.0%	+657
Civil	Temporary Detention Order	TD	209	▼	-13.3%	-32
Commitments	Emergency Custody Order	EC	164	A	+21.5%	+29
	Mental Commitment	MC	132	.	+6.5%	+8
	Medical Emergency Temporary Detention Order	MT	4	A	+33.3%	+1
	Medical Emergency Custody Order	ME	3	\leftrightarrow	4.00	-
	Total		512	A	1.2%	+6
	GRAND TOTAL		19,989	A	4.6%	+876

^{*} Compared to same time period as previous year

^{**} Case Type Categories are defined in the 2017 Virginia Judicial Workload Assessment

January 2024 thru November 2024 Dispositions (Compared to January 2023 thru November 2023)


District: 5 FIPS: 800

Dispositions by Major Case Category**				
Category	Summary	Change	% Change	Absolute Change
Felony	865	A	-13.8%	-139
Garnishment	2,557	▼	+1.5%	+38
General Civil	3,825	▼	+19.9%	+636
Infraction/Civil Violation	5,379	A	+15.4%	+717
Landlord /Tenant	1,423	A	+3.5%	+48
Misdemeanor	3,950	▼	-6.6%	-278
Other	1,714	A	-7.3%	-134
Protective Orders	276	▼	-4.2%	-12
GRAND TOTAL	19,989	A	4.6%	+876

Brunswick

January 2024 thru November 2024 Dispositions (Compared to January 2023 thru November 2023)

District: 6 FIPS: 025



Dispositions by Division & Code

Division	Case Type Description	Code	Summary	Change	% Change	Absolute Change
Criminal	Misdemeanor	M	345	A	+13.9%	+42
Criminal	Felony	F	127	A	+39.6%	+36
· ·	Capias	CA	25	A	+8.7%	+2
	Show Cause	SC	23	A	+15.0%	+3
	Civil Violation	CV	13	A	+30.0%	+3
	Total		533	A	19.2%	+86
Traffic	Infraction	I	20,084	A	+11.3%	+2,042
Hairic	Misdemeanor	M	5,077	A	+5.6%	+269
	Felony	F	21	A	+320.0%	+16
	Capias	CA	16	▼	-33.3%	-8
	Civil Violation	CV	5	A	+25.0%	+1
	Restricted Operators License	RL	3	A	-	+3
	Show Cause	SC	0	▼	-100.0%	-3
	Total		25,206	A	10.1%	+2,320
Civil	Warrant in Debt	WD	361	A	+36.2%	+96
CIVII	Garnishment	GA	245	▼	-1.6%	-4
	Unlawful Detainer	UD	103	A	+39.2%	+29
	Admin License	AL	27	A	+42.1%	+8
	Other	OT	25		-26.5%	-9
	Overweight	OC	19	▼	-13.6%	-3
	Preliminary Protective Order	PP	15	\leftrightarrow		-
	Motor Carrier	MC	14		+75.0%	+6
	Impoundment	IM	8	A	+300.0%	+6
	Motion for Judgment	MJ	6	A	+100.0%	+3
	Detinue	DT	5	\leftrightarrow		-
	Protective Order	PO	4	▼	-33.3%	-2
	Bond Forfeiture	BF	3	▼	-72.7%	-8
	Interrogatory	IN	3		+50.0%	+1
	Show Cause	SC	2	A	-	+2
	Tenants Assertion	TA	1	\leftrightarrow		-
	Abstract	AJ	0	▼	-100.0%	-2
	Petition-Restore Arms	PR	0	▼	-100.0%	-1
	Total		841	A	17.0%	+122
Civil	Temporary Detention Order	TD	22	▼	-15.4%	-4
Commitments	Emergency Custody Order	EC	7	▼	-30.0%	-3
com inituments	Mental Commitment	MC	1	▼	-50.0%	-1
	Total		30	▼	-21.1%	-8
	GRAND TOTAL		26,610	A	10.5%	+2,520
			The second secon			

Category	Summary	Change	% Change	Absolute Change
Felony	148	A	+54.2%	+52
Garnishment	248	A	-1.2%	-3
General Civil	379	A	+35.8%	+100
Infraction/Civil Violation	20,135	A	+11.3%	+2,049
Landlord /Tenant	104	A	+38.7%	+29
Misdemeanor	5,425	A	+6.1%	+314

^{*} Compared to same time period as previous year

^{**} Case Type Categories are defined in the 2017 Virginia Judicial Workload Assessment

The data reported reflect the case management system. The case types reported may not necessitate judicial involvement.

CPSS - GCMS C	'ASFI OAD	STATISTICS OF THE	GENERAL D	ISTRICT COLIRTS

January 2024 thru November 2024 Dispositions (Compared to January 2023 thru November 2023)

Brunswick District: 6 FIPS: 025

GRAND TOTAL	26,610	<u> </u>	10.5%	+2,520
Protective Orders	19	_	-9.5%	_2
Other	152	_	-11.1%	-19

EmporiaDistrict: 6 FIPS: 595

January 2024 thru November 2024 Dispositions (Compared to January 2023 thru November 2023)

2024 Overall GRAND TOTAL Distribution of Caseload		Change*		Percentage (%) of Caselo	Percentage (%) of Caseload			
8,042 -0.2%	Criminal Traffic	555 6,336	7% 79%	13.5% ▲ -2.4% ▼	+66 -159	Criminal Traffic	2023 6.1% 80.6%	2024 6.9% 78.8%
2024	Civil Commitments	1,128 23	14% 0%	7.8% ▲ -17.9% ▼	+82	Civil Commitments	13.0% 0.3%	14.0% 0.3%
	GRAND TOTAL	8,042	100%	-0.2% ▼	-16	GRAND TOTAL	100%	100%

Dispositions by Division & Code

Division	Case Type Description	Code	Summary	Change	% Change	Absolute Change
Criminal	Misdemeanor	M	298	A	+16.4%	+42
Criminai	Felony	F	115	A	+4.5%	+5
	Capias	CA	84	▼	-4.5%	-4
	Show Cause	SC	42	A	+100.0%	+21
	Civil Violation	CV	16	A	+14.3%	+2
	Total		555	A	13.5%	+66
Traffic	Infraction	I	5,331	A	+1.8%	+93
Haine	Misdemeanor	M	973	▼	-21.0%	-258
	Capias	CA	19	A	+58.3%	+7
	Show Cause	SC	5	▼	-16.7%	-1
	Felony	F	4	▼	-42.9%	-3
	Other	0	4		+300.0%	+3
	Total		6,336	▼	-2.4%	-159
Civil	Interrogatory	IN	343	▼	-0.3%	-1
CIVII	Warrant in Debt	WD	290	A	+23.4%	+55
	Garnishment	GA	212	▼	-0.9%	-2
	Detinue	DT	168	A	+63.1%	+65
	Unlawful Detainer	UD	65	▼	-36.9%	-38
	Other	OT	16	▼	-11.1%	-2
	Preliminary Protective Order	PP	12	A	+200.0%	+8
	Protective Order	PO	8	A	-	+8
	Show Cause	SC	5	▼	-54.5%	-6
	Bond Forfeiture	BF	3	▼	-25.0%	-1
	Admin License	AL	2	▼	-66.7%	-4
	Capias	CA	1	▼	-50.0%	-1
	Impoundment	IM	1	▼	-50.0%	-1
	Motion for Judgment	MJ	1	A	-	+1
	Tenants Assertion	TA	1	A	_	+1
	Total		1,128	A	7.8%	+82
Civil	Temporary Detention Order	TD	17	▼	-15.0%	-3
Commitmen	Emergency Custody Order	EC	6	▼	-14.3%	-1
Communen	Mental Commitment	MC	0	▼	-100.0%	-1
	Total		23	▼	-17.9%	-5
					0.00/	

Dispositions by Major Case Category**

GRAND TOTAL

Felony 119 ▼ +1.7% +2 Garnishment 555 ▼ -0.5% -3 General Civil 462 ▲ +35.5% +121 Infraction/Civil Violation 5,351 ▲ +1.9% +98 Landlord /Tenant 66 ▲ -35.9% -37 Misdemeanor 1,271 ▼ -14.5% -216 Other 198 ▼ +1.5% +3					
Garnishment 555 ▼ -0.5% -3 General Civil 462 ▲ +35.5% +121 Infraction/Civil Violation 5,351 ▲ +1.9% +98 Landlord /Tenant 66 ▲ -35.9% -37 Misdemeanor 1,271 ▼ -14.5% -216 Other 198 ▼ +1.5% +3	Category	Summary	Change	% Change	Absolute Change
General Civil 462 ▲ +35.5% +121 Infraction/Civil Violation 5,351 ▲ +1.9% +98 Landlord /Tenant 66 ▲ -35.9% -37 Misdemeanor 1,271 ▼ -14.5% -216 Other 198 ▼ +1.5% +3	Felony	119	▼	+1.7%	+2
Infraction/Civil Violation 5,351 ▲ +1.9% +98 Landlord /Tenant 66 ▲ -35.9% -37 Misdemeanor 1,271 ▼ -14.5% -216 Other 198 ▼ +1.5% +3	Garnishment	555	▼	-0.5%	-3
Landlord /Tenant 66 ▲ -35.9% -37 Misdemeanor 1,271 ▼ -14.5% -216 Other 198 ▼ +1.5% +3	General Civil	462	A	+35.5%	+121
Misdemeanor 1,271 ▼ -14.5% -216 Other 198 ▼ +1.5% +3	Infraction/Civil Violation	5,351	A	+1.9%	+98
Other 198 ▼ +1.5% +3	Landlord /Tenant	66	A	-35.9%	-37
	Misdemeanor	1,271	▼	-14.5%	-216
Protective Orders 20 ▲ +400.0% +16	Other	198	▼	+1.5%	+3
	Protective Orders	20	A	+400.0%	+16

8,042

-0.2%

-16

 $[\]ensuremath{^{*}}$ Compared to same time period as previous year

^{**} Case Type Categories are defined in the 2017 Virginia Judicial Workload Assessment

The data reported reflect the case management system. The case types reported may not necessitate judicial involvement.

January 2024 thru November 2024 Dispositions (Compared to January 2023 thru November 2023)


Emporia District: 6 FIPS: 595

8,042 -0.2% -16 **GRAND TOTAL**

* Compared to same time period as previous year ** Case Type Categories are defined in the 2017 Virginia Judicial Workload Assessment The data reported reflect the case management system. The case types reported may not necessitate judicial involvement.

GreensvilleDistrict: 6 FIPS: 081

January 2024 thru November 2024 Dispositions (Compared to January 2023 thru November 2023)



Dispositions by Division & Code

Division	Case Type Description	Code	Summary	Change	% Change	Absolute Change
Criminal	Misdemeanor	M	137	▼	-8.7%	-13
Criminai	Felony	F	93	▼	-33.6%	-47
	Capias	CA	38	▼	-11.6%	-5
	Show Cause	SC	19	▼	-9.5%	-2
	Civil Violation	CV	8	▼	-27.3%	-3
	Total		295	▼	-19.2%	-70
Traffic	Infraction	I	8,970	A	+0.1%	+8
Trairie	Misdemeanor	M	4,316	A	+0.4%	+18
	Capias	CA	55	A	+71.9%	+23
	Show Cause	SC	8	A	+300.0%	+6
	Felony	F	6	▼	-14.3%	-1
	Other	0	5	A	-	+5
	Civil Violation	CV	0	▼	-100.0%	-1
	Total		13,360		0.4%	+58
Civil	Interrogatory	IN	563	▼	-2.9%	-17
Civii	Warrant in Debt	WD	256	A	+18.0%	+39
	Garnishment	GA	151	▼	-15.6%	-28
	Unlawful Detainer	UD	65	▼	-14.5%	-11
	Other	OT	20	A	-23.1%	-6
	Preliminary Protective Order	PP	11	A	+10.0%	+1
	Show Cause	SC	10	▼	-9.1%	-1
	Bond Forfeiture	BF	5	A	+150.0%	+3
	Detinue	DT	4	A	+300.0%	+3
	Protective Order	PO	4	\leftrightarrow		-
	Admin License	AL	3	\leftrightarrow		-
	Tenants Assertion	TA	3	A	-	+3
	Impoundment	IM	1	\leftrightarrow		-
	Motion for Judgment	MJ	1	V	-50.0%	-1
	Overweight	OC	1		-66.7%	-2
	Capias	CA	0	<u> </u>	-100.0%	-1
	Total		1,098	▼	-1.6%	-18
Civil	Temporary Detention Order	TD	33	A	+50.0%	+11
Commitments	Mental Commitment	MC	24	▼	-17.2%	-5
	Emergency Custody Order	EC	23		+53.3%	+8
	Total		80	A	21.2%	+14
			44.000		0.10/	

Dispositions by Major Case Category**

GRAND TOTAL

Category	Summary	Change	% Change	Absolute Change
Felony	99	▼	-32.7%	-48
Garnishment	714	▼	-5.9%	-45
General Civil	264	A	+19.5%	+43
Infraction/Civil Violation	8,984	A	+0.1%	+7
Landlord /Tenant	68	A	-10.5%	-8
Misdemeanor	4,453	▼	+0.1%	+5
Other	236	A	+14.0%	+29

14,833

-0.1%

-16

 $[\]ensuremath{^{*}}$ Compared to same time period as previous year

^{**} Case Type Categories are defined in the 2017 Virginia Judicial Workload Assessment

The data reported reflect the case management system. The case types reported may not necessitate judicial involvement.

January 2024 thru November 2024 Dispositions (Compared to January 2023 thru November 2023)

GreensvilleDistrict: 6 FIPS: 081


 Protective Orders
 15
 ▲
 +7.1%
 +7

 GRAND TOTAL
 14,833
 ▼
 -0.1%
 -16

Hopewell

January 2024 thru November 2024 Dispositions (Compared to January 2023 thru November 2023)

District: 6 FIPS: 670



Dispositions by Division & Code

Division	Con Torre Description	Codo			07.61	
Division	Case Type Description	Code	Summary	Change	% Change	Absolute Change
Criminal	Misdemeanor	M	683		+20.0%	+114
	Felony	F	433	▼	-0.7%	-3
	Capias	CA	161	▼	-1.2%	-2
	Show Cause	SC	51		+18.6%	+8
	Civil Violation	CV	6	▼	-68.4%	-13
	Motion	МО	1		-	+1
	Total		1,335		8.5%	+105
Traffic	Infraction	I	7,939	▼	-12.3%	-1,115
	Misdemeanor	M	1,797	▼	-16.5%	-355
	Capias	CA	102	▼	-22.7%	-30
	Show Cause	SC	27	▼	-46.0%	-23
	Felony	F	17	A	+30.8%	+4
	Civil Violation	CV	0	▼	-100.0%	-1
	Total		9,882	▼	-13.3%	-1,520
Civil	Warrant in Debt	WD	1,188	A	+63.0%	+459
Civii	Garnishment	GA	892	▼	-4.0%	-37
	Unlawful Detainer	UD	811	▼	-0.6%	-5
	Preliminary Protective Order	PP	80	A	+19.4%	+13
	Other	OT	77	A	+60.4%	+29
	Protective Order	PO	42	A	+35.5%	+11
	Show Cause	SC	42	\leftrightarrow		-
	Motion for Judgment	MJ	21	A	+10.5%	+2
	Abstract	AJ	20	A	+66.7%	+8
	Detinue	DT	16	▼	-44.8%	-13
	Admin License	AL	11	▼	-47.6%	-10
	Interrogatory	IN	10	A	+66.7%	+4
	Tenants Assertion	TA	6	A	+50.0%	+2
	Bond Forfeiture	BF	5	A	+25.0%	+1
	Impoundment	IM	4	A	-	+4
	Petition-Restore Arms	PR	4	\leftrightarrow		-
	Capias	CA	1	▼	-50.0%	-1
	Counter Claim	CC	1	\leftrightarrow		-
	Cross Claim	CR	1	A	-	+1
	Interrogatory-Not	IC	1	▼	-66.7%	-2
	Restricted Operators License	RL	0		-100.0%	-1
	Total		3,233		16.8%	+465
Civil	Mental Commitment	MC	300	▼	-8.3%	-27
Commitments	Emergency Custody Order	EC	124	A	+63.2%	+48
	Temporary Detention Order	TD	72	▼	-11.1%	-9
	Other	ОТ	45	A	+4.7%	+2
	Medical Emergency Temporary Detention Order	MT	3	▼	-40.0%	-2
	Medical Emergency Custody Order	ME	0		-100.0%	-1
	Total		544	A	2.1%	+11
	GRAND TOTAL		14,994	▼	-5.9%	-939

The data reported reflect the case management system. The case types reported may not necessitate judicial involvement.

^{*} Compared to same time period as previous year

^{**} Case Type Categories are defined in the 2017 Virginia Judicial Workload Assessment

January 2024 thru November 2024 Dispositions (Compared to January 2023 thru November 2023)

Hopewell District: 6 FIPS: 670


Dispositions by Major Case Category**				
Category	Summary	Change	% Change	Absolute Change
Felony	450	A	+0.2%	+1
Garnishment	902	A	-3.5%	-33
General Civil	1,234	A	+57.8%	+452
Infraction/Civil Violation	7,945	▼	-12.4%	-1,129
Involuntary Civil Commitments	45	A	+4.7%	+2
Landlord /Tenant	817	A	-0.4%	-3
Misdemeanor	2,480	▼	-8.9%	-242
Other	999	A	-1.1%	-11
Protective Orders	122	A	+24.5%	+24
GRAND TOTAL	14,994	▼	-5.9%	-939

^{*} Compared to same time period as previous year

^{**} Case Type Categories are defined in the 2017 Virginia Judicial Workload Assessment

January 2024 thru November 2024 Dispositions (Compared to January 2023 thru November 2023)

Prince George
District: 6 FIPS: 149



Dispositions by Division & Code

Division	Case Type Description	Code	Summary	Change	% Change	Absolute Change
Criminal	Misdemeanor	M	748	A	+22.8%	+139
Criminai	Felony	F	355	▼	-13.8%	-57
	Capias	CA	130	▼	-20.2%	-33
	Show Cause	SC	53	A	+10.4%	+5
	Civil Violation	CV	46	A	+155.6%	+28
	Restricted Operators License	RL	4	A	+300.0%	+3
	Total		1,336	A	6.8%	+85
Traffic	Infraction	I	8,136	A	+31.6%	+1,954
Harric	Misdemeanor	M	1,743	A	+25.3%	+352
	Capias	CA	144	A	+10.8%	+14
	Felony	F	22	A	+175.0%	+14
	Show Cause	SC	19	▼	-42.4%	-14
	Restricted Operators License	RL	9	A	+200.0%	+6
	Civil Violation	CV	4	A	+300.0%	+3
	Motion	MO	0	▼	-100.0%	-3
	Total		10,077	A	30.0%	+2,326
Civil	Warrant in Debt	WD	1,012	A	+13.8%	+123
Civii	Garnishment	GA	841	A	+2.1%	+17
	Unlawful Detainer	UD	415	▼	-27.2%	-155
	Other	OT	58	▼	-28.4%	-23
	Preliminary Protective Order	PP	45	▼	-2.2%	-1
	Protective Order	PO	42	A	+44.8%	+13
	Admin License	AL	19	▼	-9.5%	-2
	Show Cause	SC	19	▼	-51.3%	-20
	Impoundment	IM	15	▼	-11.8%	-2
	Motion for Judgment	MJ	11	A	+37.5%	+3
	Abstract	AJ	9	▼	-35.7%	-5
	Detinue	DT	5	A	+150.0%	+3
	Interrogatory	IN	5	▼	-58.3%	-7
	Overweight	OC	5	▼	-37.5%	-3
	Tenants Assertion	TA	4	A	+33.3%	+1
	Motor Carrier	MC	3	A	+200.0%	+2
	Interrogatory-Not	IC	2	A	-	+2
	Petition-Restore Arms	PR	1	\leftrightarrow		_
	Restricted Operators License	RL	1	▼	-80.0%	-4
	Capias	CA	0	▼	-100.0%	-1
	Emergency Substantial Risk Order	SR	0	▼	-100.0%	-1
	Total		2,512	▼	-2.3%	-60
Civil	Emergency Custody Order	EC	20	A	-	+20
Commitments	Temporary Detention Order	TD	20	A	+100.0%	+10
	Mental Commitment	MC	1	A	-	+1
	Total		41	A	310.0%	+31
	GRAND TOTAL		13,966	A	20.6%	+2,382

The data reported reflect the case management system. The case types reported may not necessitate judicial involvement.

^{*} Compared to same time period as previous year

^{**} Case Type Categories are defined in the 2017 Virginia Judicial Workload Assessment

January 2024 thru November 2024 Dispositions (Compared to January 2023 thru November 2023)

Prince GeorgeDistrict: 6 FIPS: 149

Dispositions by Major Case Category**				
Category	Summary	Change	% Change	Absolute Change
Felony	377	A	-10.2%	-43
Garnishment	846	▼	+1.2%	+10
General Civil	1,039	A	+14.1%	+128
Infraction/Civil Violation	8,194	A	+31.9%	+1,984
Landlord /Tenant	419	A	-26.9%	-154
Misdemeanor	2,505	A	+24.7%	+496
New to Workload Study	0	▼	-100.0%	-1
Other	499	A	-9.1%	-50
Protective Orders	87	A	+16.0%	+12
GRAND TOTAL	13,966	A	20.6%	+2,382

January 2024 thru November 2024 Dispositions (Compared to January 2023 thru November 2023)

Surry
District: 6 FIPS: 181

2024 Overall GRAND TOTAL Distribution of Caseload Change* Percentage (%) of Caseload 2024 <u>2023</u> +153 7.3% 7% Criminal -28.9% **T** -39 Criminal 96 11.6% 1,316 13.2% 73% 72.8% 958 20.1% +160 68.6% Civil Civil 255 19% 13.8% ▲ +31 19.3% 19.4% **Civil Commitments** 1% 2023 16.7% ▲ **Civil Commitments** 0.5% 0.5% +1 **GRAND TOTAL** 1,316 100% 13.2% ▲ +153 **GRAND TOTAL** 100% 100%

Dispositions by Division & Code

Division	Case Type Description	Code	Summary	Change	% Change	Absolute Change
Criminal	Misdemeanor	M	61	▼	-39.0%	-39
Criminai	Show Cause	SC	11	A	+83.3%	+5
	Civil Violation	CV	9	A	+80.0%	+4
	Felony	F	8	▼	-60.0%	-12
	Capias	CA	7	A	+75.0%	+3
	Total		96	▼	-28.9%	-39
Traffic	Infraction	I	805	A	+22.0%	+145
Hume	Misdemeanor	M	146	A	+15.0%	+19
	Show Cause	SC	3	\Leftrightarrow		
	Capias	CA	2	A	+100.0%	+1
	Felony	F	2	A	-	+2
	Restricted Operators License	RL	0		-100.0%	-7
	Total		958	A	20.1%	+160
Civil	Warrant in Debt	WD	135	A	+37.8%	+37
	Garnishment	GA	76	▼	-1.3%	-1
	Unlawful Detainer	UD	26	A	+85.7%	+12
	Other	OT	6	▼	-60.0%	-9
	Admin License	AL	3	A	+50.0%	+1
	Motion for Judgment	MJ	2	A	+100.0%	+1
	Preliminary Protective Order	PP	2	▼	-75.0%	-6
	Detinue	DT	1	A	-	+1
	Interrogatory	IN	1	A	-	+1
	Protective Order	PO	11	▼	-83.3%	-5
	Show Cause	SC	1	\leftrightarrow		-
	Tenants Assertion	TA	1	\leftrightarrow		-
	Overweight	OC	0		-100.0%	
	Total		255	A	13.8%	+31
Civil	Temporary Detention Order	TD	5	A	+66.7%	+2
ommitments	Emergency Custody Order	EC	22	▼	-33.3%	-1
	Total		7	A	16.7%	+1
	GRAND TOTAL		1,316	A	13.2%	+153

Category	Summary	Change	% Change	Absolute Change
Felony	10	A	-50.0%	-10
Garnishment	77			0
General Civil	138	A	+39.4%	+39
Infraction/Civil Violation	814	A	+22.2%	+148
Landlord /Tenant	27	A	+80.0%	+12
Misdemeanor	207	▼	-11.5%	-27
Other	40	A	+5.3%	+2
Protective Orders	3	▼	-78.6%	-11
GRAND TOTAL	1,316	A	13.2%	+153

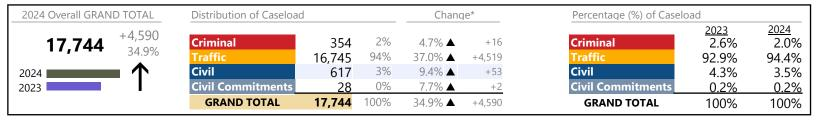
^{*} Compared to same time period as previous year

^{**} Case Type Categories are defined in the 2017 Virginia Judicial Workload Assessment

January 2024 thru November 2024 Dispositions (Compared to January 2023 thru November 2023)

Sussex

District: 6 FIPS: 183



Dispositions by Division & Code

	GRAND TOTAL		17,744	A	34.9%	+4,590
	Total	_	28	A	7.7%	+2
	Mental Commitment	MC	<u> </u>	A	-	+1
Commitments	Medical Emergency Custody Order	ME	1	\leftrightarrow		-
Civil	Temporary Detention Order Emergency Custody Order	TD EC	20 6	▲	+5.3%	+
6 1 11		TD			+5.3%	+1
	Total	30	617		9.4%	+53
	Show Cause	ML SC	0	*	-100.0% -100.0%	- I - 1
	Capias Mechanic's Lien	CA	0	*	-100.0% -100.0%	-1 -1
	Interrogatory	IN	1		400.004	+1
	Bond Forfeiture	BF	1	•	-75.0%	-3
	Tenants Assertion	TA	2	A		+2
	Protective Order	PO	2	▼	-75.0%	-6
	Overweight	oc	3	▼	-25.0%	-1
	Motion for Judgment	MJ	3	A	+200.0%	+2
	Detinue	DT	3	\Leftrightarrow		-
	Abstract	AJ	3	A	-	+3
	Impoundment	IM	5	▼	-54.5%	-6
	Preliminary Protective Order	PP	8	· •	-27.3%	-3
	Admin License	AL	9	<u> </u>	-40.0%	-6
	Other	ОТ	13	▼	+8.3%	+1
	Unlawful Detainer	UD	47	· ·	-14.5%	-8
Civil	Garnishment	GA	203	•	+40.2% -4.7%	-10
	Warrant in Debt	WD	314		+40.2%	+90
	Total		16,745		37.0%	+4,519
	Other	0	13	Ā		+2
	Felony	F F	13	*	+85.7%	+6
	Show Cause	SC	31	_	+1,260.0%	+63 -12
	Capias Civil Violation	CA CV	81 68	A	+17.4%	+12 +63
	Misdemeanor	M	3,434	A	+2.2% +17.4%	+73
Traffic	Infraction	I	13,116	A	+50.1%	+4,375
	Total		354		4.7%	+16
	Show Cause	SC	12	<u> </u>	+20.0%	+2
	Capias	CA	22	<u> </u>	+4.8%	+1
	Civil Violation	CV	26	A	+36.8%	+7
- Criminal	Felony	F	100	▼	-18.7%	-23
Criminal	Misdemeanor	M	194	A	+17.6%	+29
Division	Case Type Description	Code	Summary	Change	% Change	Absolute Change

Dispositions by Major Case Category**

Category	Summary	Change	% Change	Absolute Change
Felony	113	A	-13.1%	-17
Garnishment	204	A	-4.2%	-9
General Civil	322	A	+38.8%	+90
Infraction/Civil Violation	13,215	A	+50.7%	+4,446
Landlord /Tenant	49	A	-10.9%	-6

^{*} Compared to same time period as previous year

The data reported reflect the case management system. The case types reported may not necessitate judicial involvement.

^{**} Case Type Categories are defined in the 2017 Virginia Judicial Workload Assessment

CPSS - GCMS CASELOAD STATISTICS OF THE GENERAL DISTRICT COURTS
--

Sussex January 2024 thru November 2024 Dispositions (Compared to January 2023 thru November 2023) District: 6 FIPS: 183 Misdemeanor 3,628 +2.9% +102 Other 203 -7 -3.3% **Protective Orders** 10 -47.4% **GRAND TOTAL** 17,744 34.9% +4,590

12/11/2024 1:37:28PM

^{*} Compared to same time period as previous year ** Case Type Categories are defined in the 2017 Virginia Judicial Workload Assessment The data reported reflect the case management system. The case types reported may not necessitate judicial involvement.

Newport News-Civil

January 2024 thru November 2024 Dispositions (Compared to January 2023 thru November 2023)

District: 7 FIPS: 703



Dispositions by Division & Code

Division	Case Type Description	Code	Summary	Change	% Change	Absolute Change
Criminal	Capias	CA	0	▼	-100.0%	-1
Criminal	Show Cause	SC	0	▼	-100.0%	-1
	Total		0	▼	-100.0%	-2
Civil	Garnishment	GA	9,104	▼	-13.6%	-1,439
CIVII	Unlawful Detainer	UD	8,979	▼	-5.2%	-495
	Warrant in Debt	WD	7,322	A	+24.0%	+1,416
	Other	OT	749	A	-3.0%	-23
	Motion for Judgment	MJ	621	▼	-6.3%	-42
	Preliminary Protective Order	PP	435	A	+7.4%	+30
	Show Cause	SC	312	▼	-55.7%	-393
	Protective Order	PO	310	A	+7.6%	+22
	Interrogatory	IN	162	▼	-32.2%	-77
	Abstract	AJ	140	▼	-36.4%	-80
	Detinue	DT	67	▼	-60.6%	-103
	Tenants Assertion	TA	41	A	+36.7%	+11
	Counter Claim	CC	7	▼	-41.7%	-5
	Petition-Restore Arms	PR	2	\leftrightarrow		-
	Bond Forfeiture	BF	1	A	-	+1
	Emergency Substantial Risk Order	SR	1	A	-	+1
	Third Party Claim	TH	1	▼	-50.0%	-1
	Petition to Require Blood Test	ВТ	0		-100.0%	
	Total		28,254	▼	-4.0%	-1,178
Civil	Temporary Detention Order	TD	400	▼	-35.9%	-224
Commitments	Emergency Custody Order	EC	251	▼	-17.7%	-54
Communicates	Medical Emergency Temporary Detention Order	MT	1	A	-	+1
	Mental Commitment	MC	1_			+1
	Total		653	•	-29.7%	-276
	GRAND TOTAL		28,907	▼	-4.8%	-1,456

Category	Summary	Change	% Change	Absolute Change
Garnishment	9,266	▼	-14.1%	-1,516
General Civil	8,029	▼	+18.9%	+1,276
Landlord /Tenant	9,020	A	-5.1%	-484
New to Workload Study	1	A	-	+1
Other	1,846	A	-29.8%	-785
Protective Orders	745	A	+7.5%	+52
GRAND TOTAL	28,907	▼	-4.8%	-1,456

^{*} Compared to same time period as previous year


^{**} Case Type Categories are defined in the 2017 Virginia Judicial Workload Assessment

The data reported reflect the case management system. The case types reported may not necessitate judicial involvement.

Newport News-Criminal

January 2024 thru November 2024 Dispositions (Compared to January 2023 thru November 2023)

District: 7 FIPS: 701



Dispositions by Division & Code

Division	Case Type Description	Code	Summary	Change	% Change	Absolute Change
Criminal	Misdemeanor	M	6,125	A	+9.7%	+542
Criminal	Felony	F	2,652	▼	-1.3%	-36
	Show Cause	SC	176	A	+17.3%	+26
	Capias	CA	159	▼	-3.0%	-5
	Civil Violation	CV	137	A	+7.9%	+10
	Restricted Operators License	RL	0		-100.0%	-6
	Total		9,249	A	6.1%	+531
Traffic	Infraction	I	263	A	+42.9%	+79
Hairic	Misdemeanor	M	125	A	+8.7%	+10
	Felony	F	24	A	+50.0%	+8
	Capias	CA	2	A	-	+2
	Civil Violation	CV	1_		-	+1
	Total		415	A	31.7%	+100
Civil	Bond Forfeiture	BF	5	▼	-58.3%	-7
Civii	Other	OT	2	A	-	+2
	Impoundment	IM	1	A	-	+1
	Total		8	▼	-33.3%	-4
	GRAND TOTAL		9,672	A	6.9%	+627


Category	Summary	Change	% Change	Absolute Change
Felony	2,676	A	-1.0%	-28
General Civil	2	A	-	+2
Infraction/Civil Violation	401	A	+28.9%	+90
Misdemeanor	6,250	▼	+9.6%	+546
Other	343	A	+5.2%	+17
GRAND TOTAL	9,672	A	6.9%	+627

 $[\]ensuremath{^{*}}$ Compared to same time period as previous year

Newport News-Traffic

January 2024 thru November 2024 Dispositions (Compared to January 2023 thru November 2023)

District: 7 FIPS: 702



Dispositions by Division & Code

Division	Case Type Description	Code	Summary	Change	% Change	Absolute Change
Criminal	Misdemeanor	M	1,353	A	+5.8%	+74
Criminal	Civil Violation	CV	240	A	+21.2%	+42
	Felony	F	145	A	+5.1%	+7
	Show Cause	SC	96	A	+23.1%	+18
	Capias	CA	29	▼	-23.7%	-9
	Restricted Operators License	RL	23	A	+91.7%	+11
	Motion	MO	4	A	+300.0%	+3
	Total		1,890	A	8.4%	+146
Traffic	Infraction	I	12,684	A	+21.7%	+2,262
Haine	Misdemeanor	M	4,800	A	+22.1%	+870
	Other	0	517	▼	-15.4%	-94
	Civil Violation	CV	149	A	+496.0%	+124
	Felony	F	89	A	+25.4%	+18
	Capias	CA	12	▼	-7.7%	-1
	Show Cause	SC	12	▼	-7.7%	-1
	Restricted Operators License	RL	2	\leftrightarrow		-
	Total		18,265	A	21.1%	+3,178
Civil	Admin License	AL	357	▼	-33.6%	-181
CIVII	Impoundment	IM	53	▼	-10.2%	-6
	Bond Forfeiture	BF	18	A	+5.9%	+1
	Other	ОТ	18	\leftrightarrow		-
	Total		446	▼	-29.4%	-186
	GRAND TOTAL		20,601	A	18.0%	+3,138

	20,601		18.0%	+3,138
Other	581	A	-23.2%	-176
Misdemeanor	6,178	A	+18.3%	+955
Infraction/Civil Violation	13,590	A	+20.7%	+2,334
General Civil	18	\leftrightarrow		0
Felony	234	A	+12.0%	+25
Category	Summary	Change	% Change	Absolute Change

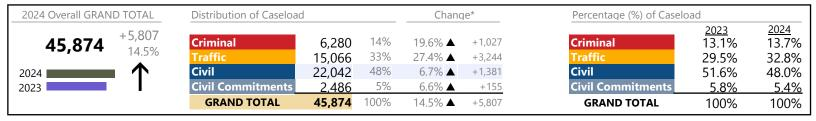
^{*} Compared to same time period as previous year

^{**} Case Type Categories are defined in the 2017 Virginia Judicial Workload Assessment

Hampton

January 2024 thru November 2024 Dispositions (Compared to January 2023 thru November 2023)

District: 8 FIPS: 650



Dispositions by Division & Code

Division	Case Type Description	Code	Summary	Change	% Change	Absolute Change
Criminal	Misdemeanor	M	3,961	A	+20.1%	+662
Criminai	Felony	F	1,552	A	+27.9%	+339
	Show Cause	SC	332	▼	-10.3%	-38
	Capias	CA	306	A	+39.7%	+87
	Civil Violation	CV	129	▼	-15.1%	-23
	Total		6,280	A	19.6%	+1,027
Traffic	Infraction	I	10,561	A	+26.4%	+2,207
Hailic	Misdemeanor	M	4,276		+27.9%	+933
	Felony	F	92	A	+50.8%	+31
	Capias	CA	64	A	+326.7%	+49
	Show Cause	SC	60	A	+106.9%	+31
	Restricted Operators License	RL	12	▼	-33.3%	-6
	Other	0	1	A	-	+1
	Civil Violation	CV	0	▼	-100.0%	-2
	Total		15,066	A	27.4%	+3,244
Civil	Warrant in Debt	WD	8,820	A	+22.4%	+1,614
Civii	Unlawful Detainer	UD	5,304	▼	-16.5%	-1,051
	Garnishment	GA	5,151	A	+20.1%	+863
	Other	OT	544	A		-
	Preliminary Protective Order	PP	453	▼	-14.7%	-78
	Protective Order	PO	330	▼	-3.2%	-11
	Bond Forfeiture	BF	305	A	+63.1%	+118
	Show Cause	SC	252	A	+12.0%	+27
	Admin License	AL	210	▼	-4.5%	-10
	Motion for Judgment	MJ	197	A	+18.0%	+30
	Abstract	AJ	151	▼	-14.2%	-25
	Interrogatory	IN	117	▼	-23.5%	-36
	Detinue	DT	98	▼	-40.6%	-67
	Tenants Assertion	TA	60	A	+17.6%	+9
	Counter Claim	CC	35	A	+12.9%	+4
	Impoundment	IM	6	\leftrightarrow		-
	Capias	CA	4	▼	-42.9%	-3
	Restricted Operators License	RL	3	A	-	+3
	Petition-Restore Arms	PR	1	▼	-83.3%	-5
	Third Party Claim	TH	1	▼	-50.0%	-1
	Total		22,042	A	6.7%	+1,381
Civil	Mental Commitment	MC	1,092	▼	-16.3%	-213
Commitments	Temporary Detention Order	TD	830	A	+15.3%	+110
Communents	Emergency Custody Order	EC	421	A	+153.6%	+255
	Other	OT	109	A	+10.1%	+10
	Medical Emergency Temporary Detention Order	MT	34	▼	-15.0%	-6
	Medical Emergency Custody Order	ME	0	▼	-100.0%	-1
	Total		2,486	A	6.6%	+155
	GRAND TOTAL		45,874	A	14.5%	+5,807

The data reported reflect the case management system. The case types reported may not necessitate judicial involvement.

^{*} Compared to same time period as previous year

^{**} Case Type Categories are defined in the 2017 Virginia Judicial Workload Assessment

January 2024 thru November 2024 Dispositions (Compared to January 2023 thru November 2023)


Hampton District: 8 FIPS: 650

Dispositions by Major Case Category**				
Category	Summary	Change	% Change	Absolute Change
Felony	1,644	A	+29.0%	+370
Garnishment	5,268	▼	+18.6%	+827
General Civil	9,265	▼	+21.2%	+1,620
Infraction/Civil Violation	10,691	A	+25.7%	+2,183
Involuntary Civil Commitments	109	A	+10.1%	+10
Landlord /Tenant	5,364	A	-16.3%	-1,042
Misdemeanor	8,252	A	+23.9%	+1,592
Other	4,498	A	+8.1%	+336
Protective Orders	783	▼	-10.2%	-89
GRAND TOTAL	45,874	A	14.5%	+5,807

^{*} Compared to same time period as previous year

Charles City
District: 9 FIPS: 036

January 2024 thru November 2024 Dispositions (Compared to January 2023 thru November 2023)



Dispositions by Division & Code

Division	Case Type Description	Code	Summary	Change	% Change	Absolute Change
Criminal	Misdemeanor	M	104	▼	-20.6%	-27
Criminai	Felony	F	27	A	+35.0%	+7
	Capias	CA	21	A	+40.0%	+ (
	Civil Violation	CV	11	A	+83.3%	+!
	Show Cause	SC	3	▼	-25.0%	
	Restricted Operators License	RL	1	A	-	+ 1
	Total		167	▼	-5.1%	-9
Traffic	Infraction	I	763	A	+99.2%	+380
Hairic	Misdemeanor	M	147	A	+40.0%	+42
	Show Cause	SC	9	A	+28.6%	+2
	Capias	CA	4	▼	-42.9%	-3
	Restricted Operators License	RL	2	\Leftrightarrow		-
	Felony	F	1	▼	-50.0%	-1
	Total		926	A	83.0%	+420
Civil	Warrant in Debt	WD	171	A	+51.3%	+58
Civii	Garnishment	GA	90	\Leftrightarrow		-
	Unlawful Detainer	UD	17	▼	-19.0%	-4
	Other	OT	15	▼	+7.1%	+1
	Preliminary Protective Order	PP	10	▼	-23.1%	-3
	Protective Order	PO	10	▼	-16.7%	-2
	Abstract	AJ	4	A	+300.0%	+3
	Interrogatory	IN	4	A	+300.0%	+3
	Detinue	DT	3	A	+50.0%	+1
	Admin License	AL	1	\leftrightarrow		-
	Bond Forfeiture	BF	1	▼	-50.0%	-1
	Counter Claim	CC	1	▼	-50.0%	-1
	Show Cause	SC	0	▼	-100.0%	-1
	Tenants Assertion	TA	0	▼	-100.0%	-2
	Total		327	A	18.9%	+52
Civil	Emergency Custody Order	EC	3	A	-	+3
ommitments	Temporary Detention Order	TD	1	\leftrightarrow		-
	Total		4	A	300.0%	+3
	GRAND TOTAL		1,424		48.6%	+466

Category	Summary	Change	% Change	Absolute Change
Felony	28	▼	+27.3%	+6
Garnishment	94	A	+3.3%	+3
General Civil	174	A	+50.0%	+58
Infraction/Civil Violation	774	A	+99.0%	+385
Landlord /Tenant	17	▼	-26.1%	-6
Misdemeanor	254	A	+6.7%	+16
Other	63	A	+16.7%	+9
Protective Orders	20	▼	-20.0%	-5
GRAND TOTAL	1,424	A	48.6%	+466

^{*} Compared to same time period as previous year

 $^{^{\}star\star}$ Case Type Categories are defined in the 2017 Virginia Judicial Workload Assessment

The data reported reflect the case management system. The case types reported may not necessitate judicial involvement.

Charles CityDistrict: 9 FIPS: 036

January 2024 thru November 2024 Dispositions (Compared to January 2023 thru November 2023)

Gloucester

FIPS: 073

District: 9

January 2024 thru November 2024 Dispositions (Compared to January 2023 thru November 2023)

2024 Overall GRAND TOTAL Distribution of Caseload Change* Percentage (%) of Caseload 2023 13.7% 2024 16% +87 Criminal 15.6% Criminal 1,631 5.6% ▲ 10,485 -7.0% 64% 63.9% 6,696 -11.9% **T** -905 67.4% Civil Civil 2,087 20% 2.3% 🛦 +47 18.1% 19.9% **Civil Commitments** 1% -20.2% **▼** -18 **Civil Commitments** 0.8% 0.7% 2023 71 **GRAND TOTAL** 10,485 100% -7.0% **▼** -789 **GRAND TOTAL** 100% 100%

Dispositions by Division & Code

Division	Case Type Description	Code	Summary	Change	% Change	Absolute Change
Criminal	Misdemeanor	M	1,059	A	+14.6%	+135
Criminal	Felony	F	285	▼	-19.7%	-70
	Capias	CA	143	▼	-5.3%	-8
	Show Cause	SC	85	A	+37.1%	+23
	Civil Violation	CV	59	A	+13.5%	+7
	Total		1,631	A	5.6%	+87
Traffic	Infraction	I	5,815	▼	-14.2%	-964
Hallic	Misdemeanor	M	812	A	+7.8%	+59
	Civil Violation	CV	30	A	-	+30
	Show Cause	SC	17	▼	-41.4%	-12
	Felony	F	13	▼	-18.8%	-3
	Capias	CA	7	▼	-63.2%	-12
	Restricted Operators License	RL	2	▼	-60.0%	-3
	Total		6,696	▼	-11.9%	-905
Civil	Warrant in Debt	WD	874	A	+9.8%	+78
CIVII	Garnishment	GA	451	A	+15.6%	+61
	Unlawful Detainer	UD	236	▼	-17.8%	-51
	Other	OT	130	▼	-1.5%	-2
	Admin License	AL	106	▼	-13.8%	-17
	Preliminary Protective Order	PP	88	A	+3.5%	+3
	Impoundment	IM	81	A	+8.0%	+6
	Protective Order	PO	40	▼	-7.0%	-3
	Bond Forfeiture	BF	17	A	+13.3%	+2
	Interrogatory	IN	15	▼	-25.0%	-5
	Abstract	AJ	10	▼	-23.1%	-3
	Detinue	DT	10	▼	-65.5%	-19
	Show Cause	SC	10	A	+42.9%	+3
	Motion for Judgment	MJ	9	▼	-35.7%	-5
	Tenants Assertion	TA	4	A	+33.3%	+1
	Counter Claim	CC	2	▼	-60.0%	-3
	Petition-Restore Arms	PR	2	A	+100.0%	+1
	Capias	CA	1	A	-	+1
	Overweight	OC	1	▼	-50.0%	-1
	Total		2,087	A	2.3%	+47
Civil	Temporary Detention Order	TD	42	▼	-17.6%	-9
Commitments	Emergency Custody Order	EC	25	▼	-30.6%	-11
Commitments	Mental Commitment	MC	4	A	+300.0%	+3
	Medical Emergency Temporary Detention Order	r MT	0	▼	-100.0%	-1
	Total		71	•	-20.2%	-18
	GRAND TOTAL		10,485	▼	-7.0%	-789

Dispositions by Major Case Category**

Category	Summary	Change	% Change	Absolute Change
Felony	298	▼	-19.7%	-73
Garnishment	466	▼	+13.7%	+56
General Civil	904	▼	+6.4%	+54
Infraction/Civil Violation	5,905	_	-13.6%	-928

^{*} Compared to same time period as previous year

 $^{^{\}star\star}$ Case Type Categories are defined in the 2017 Virginia Judicial Workload Assessment

CPSS - GCMS CASELOAD STATISTICS OF THE GENERAL DISTRICT COURTS
--

January 2024 thru November 2024 Dispositions (Compared to January 2023 thru November 2023)

Glo	Gloucester				
District: 9	FIPS: 073				
-17.2%	-50				
+11.4%	+191				

Landlord /Tenant	240	A	-17.2%	-50
Misdemeanor	1,873	▼	+11.4%	+191
Other	671	A	-5.5%	-39
Protective Orders	128	\blacksquare		0
GRAND TOTAL	10,485	▼	-7.0%	-789

^{*} Compared to same time period as previous year ** Case Type Categories are defined in the 2017 Virginia Judicial Workload Assessment The data reported reflect the case management system. The case types reported may not necessitate judicial involvement.

January 2024 thru November 2024 Dispositions (Compared to January 2023 thru November 2023)

King & Queen
District: 9 FIPS: 097

2024 Overall GRAND TOTAL Distribution of Caseload Change* Percentage (%) of Caseload 2023 6.9% 2024 7% 0 Criminal 6.9% Criminal 285 0.0% 4,107 -0.6% 85% 84.8% 3,484 -2.1% **T** -73 86.1% Civil Civil 334 8% 21.0% +58 6.7% 8.1% 2024 ■ **Civil Commitments** 0% -66.7% **▼** 2023 -8 **Civil Commitments** 0.3% 0.1% **GRAND TOTAL** 4,107 100% -23 -0.6% **T GRAND TOTAL** 100% 100%

Dispositions by Division & Code

Division	Case Type Description	Code	Summary	Change	% Change	Absolute Change
Criminal	Misdemeanor	M	217	A	+13.0%	+25
Criminal	Felony	F	35	▼	-10.3%	-4
	Capias	CA	19	▼	-26.9%	-7
	Civil Violation	CV	7	\leftrightarrow		-
	Show Cause	SC	6	▼	-71.4%	-15
	Restricted Operators License	RL	1_		_	+1
	Total		285		0.0%	0
Traffic	Infraction	I	3,033	▼	-3.0%	-95
Hailic	Misdemeanor	M	439	A	+5.8%	+24
	Capias	CA	6	\leftrightarrow		-
	Show Cause	SC	4	\leftrightarrow		-
	Restricted Operators License	RL	2	▼	-33.3%	-1
	Civil Violation	CV	0	▼	-100.0%	-1
	Total		3,484	▼	-2.1%	-73
Civil	Warrant in Debt	WD	166	A	+40.7%	+48
CIVII	Garnishment	GA	80	A	+11.1%	+8
	Other	OT	27	▼	+12.5%	+3
	Admin License	AL	14	A	+75.0%	+6
	Preliminary Protective Order	PP	14	A	+40.0%	+4
	Unlawful Detainer	UD	12	▼	-40.0%	-8
	Protective Order	PO	10	▼	-16.7%	-2
	Detinue	DT	6	A	+500.0%	+5
	Abstract	AJ	2	\leftrightarrow		-
	Impoundment	IM	2	▼	-66.7%	-4
	Counter Claim	CC	1	A	-	+1
	Interrogatory	IN	0	▼	-100.0%	-1
	Petition-Restore Arms	PR	0	▼	-100.0%	-2
	Total		334	<u> </u>	21.0%	+58
Civil	Temporary Detention Order	TD	4	▼	-63.6%	-7
Commitments	Emergency Custody Order	EC	0		-100.0%	-1
	Total		4	▼	-66.7%	-8
	GRAND TOTAL		4,107	▼	-0.6%	-23

Category	Summary	Change	% Change	Absolute Change
Felony	35	▼	-10.3%	-4
Garnishment	80	▼	+9.6%	+7
General Civil	175	A	+40.0%	+50
Infraction/Civil Violation	3,040	▼	-3.1%	-96
Landlord /Tenant	12	▼	-40.0%	-8
Misdemeanor	659	A	+8.0%	+49
Other	82	A	-21.9%	-23
Protective Orders	24	A	+9.1%	+2
GRAND TOTAL	4,107	▼	-0.6%	-23

^{*} Compared to same time period as previous year

^{**} Case Type Categories are defined in the 2017 Virginia Judicial Workload Assessment

The data reported reflect the case management system. The case types reported may not necessitate judicial involvement.

January 2024 thru November 2024 Dispositions (Compared to January 2023 thru November 2023)

King WilliamDistrict: 9 FIPS: 101

2024 Overall GRAN	D TOTAL	Distribution of Caseload			Chang	e*	Percentage (%) of Caselo	oad	
5,050	+555 12.3%	Criminal Traffic	428 3.786	8% 75%	8.4% ▲ 10.7% ▲	+33	Criminal Traffic	2023 8.8% 76.1%	2024 8.5% 75.0%
2024 2023	\uparrow	Civil Commitments	824 12	16% 0%	24.1% ▲ -20.0% ▼	+160	Civil Civil Commitments	14.8% 0.3%	16.3% 0.2%
		GRAND TOTAL	5,050	100%	12.3% ▲	+555	GRAND TOTAL	100%	100%

Dispositions by Division & Code

Division	Case Type Description	Code				
	71	Code	Summary	Change	% Change	Absolute Change
Criminal	Misdemeanor	M	292	A	+14.1%	+36
Criminal	Felony	F	86	A	+21.1%	+15
	Capias	CA	26	▼	-10.3%	-3
	Show Cause	SC	14	▼	-41.7%	-10
	Civil Violation	CV	7	▼	-50.0%	-7
	Restricted Operators License	RL	3	A	+200.0%	+2
	Total		428	A	8.4%	+33
Traffic	Infraction	I	3,296	A	+11.7%	+346
Haine	Misdemeanor	M	467	A	+5.2%	+23
	Capias	CA	9	▼	-43.8%	-7
	Civil Violation	CV	6	A	+100.0%	+3
	Show Cause	SC	5	▼	-28.6%	-2
	Felony	F	3	A	-	+3
	Restricted Operators License	RL	0	▼	-100.0%	-1
	Total		3,786	A	10.7%	+365
Civil	Warrant in Debt	WD	433	A	+60.4%	+163
CIVII	Garnishment	GA	199	A	+18.5%	+31
	Other	OT	64	A	+23.1%	+12
	Unlawful Detainer	UD	63	▼	-34.4%	-33
	Preliminary Protective Order	PP	21	▼	-12.5%	-3
	Protective Order	PO	16	\leftrightarrow		-
	Admin License	AL	13	▼	-18.8%	-3
	Counter Claim	CC	3	A	+200.0%	+2
	Impoundment	IM	3	▼	-70.0%	-7
	Abstract	AJ	2	▼	-33.3%	-1
	Detinue	DT	2	▼	-50.0%	-2
	Interrogatory	IN	2	▼	-33.3%	-1
	Motion for Judgment	MJ	1	A	-	+1
	Petition-Restore Arms	PR	1	A	-	+1
	Show Cause	SC	1	A	-	+1
	Bond Forfeiture	BF	0	▼	-100.0%	-1
	Total		824	A	24.1%	+160
Civil	Temporary Detention Order	TD	8	A	+14.3%	+1
Commitments	Emergency Custody Order	EC	4		-50.0%	-4
Commitments	Total		12	▼	-20.0%	-3
	GRAND TOTAL		5,050	A	12.3%	+555

Dispositions by Major Case Category**

Category	Summary	Change	% Change	Absolute Change
Felony	89	A	+25.4%	+18
Garnishment	201	▼	+17.5%	+30
General Civil	444	A	+57.4%	+162
Infraction/Civil Violation	3,309	A	+11.5%	+342
Landlord /Tenant	63	▼	-34.4%	-33
Misdemeanor	762	A	+8.5%	+60
Other	145	A	-12.7%	-21

 $[\]ensuremath{^{*}}$ Compared to same time period as previous year

 $^{^{\}star\star}$ Case Type Categories are defined in the 2017 Virginia Judicial Workload Assessment

January 2024 thru November 2024 Dispositions (Compared to January 2023 thru November 2023)

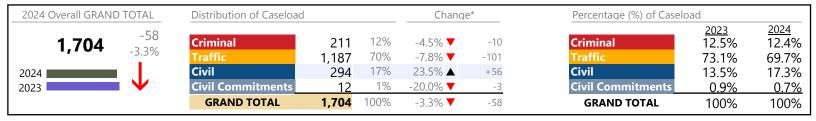
King William District: 9 FIPS: 101

Protective Orders 37 -7.5% 5,050 **GRAND TOTAL** 12.3%

Mathews

January 2024 thru November 2024 Dispositions (Compared to January 2023 thru November 2023)

District: 9 FIPS: 115



Dispositions by Division & Code

Division	Case Type Description	Code	Summary	Change	% Change	Absolute Change
Criminal	Misdemeanor	M	149	▼	-10.2%	-17
Criminai	Felony	F	32	A	+6.7%	+2
	Capias	CA	11	A	+57.1%	+4
	Show Cause	SC	10	A	+11.1%	+1
	Civil Violation	CV	9	\Leftrightarrow		-
	Total		211	▼	-4.5%	-10
Traffic	Infraction	I	975	▼	-7.3%	-77
Hailic	Misdemeanor	M	207	▼	-6.3%	-14
	Show Cause	SC	3	▼	-25.0%	-1
	Capias	CA	2	▼	-66.7%	-4
	Civil Violation	CV	0	▼	-100.0%	-1
	Felony	F	0	▼	-100.0%	-3
	Restricted Operators License	RL	0	▼	-100.0%	-1
	Total		1,187	▼	-7.8%	-101
Civil	Warrant in Debt	WD	124	A	+31.9%	+30
CIVII	Garnishment	GA	59	A	+11.3%	+6
	Unlawful Detainer	UD	31	▼	-16.2%	-6
	Other	OT	22	A	+57.1%	+8
	Admin License	AL	21	A	+133.3%	+12
	Preliminary Protective Order	PP	13	A	+160.0%	+8
	Protective Order	PO	9	A	+125.0%	+5
	Detinue	DT	6	A	+100.0%	+3
	Abstract	AJ	3	\Leftrightarrow		-
	Impoundment	IM	2	▼	-50.0%	-2
	Interrogatory	IN	2	▼	-66.7%	-4
	Motion for Judgment	MJ	2	A	-	+2
	Counter Claim	CC	0	▼	-100.0%	-1
	Show Cause	SC	0	▼	-100.0%	-4
	Tenants Assertion	TA	0	▼	-100.0%	-1
	Total		294	A	23.5%	+56
Civil	Temporary Detention Order	TD	8	\leftrightarrow		-
Commitments	Emergency Custody Order	EC	4	▼	-42.9%	-3
Commitments	Total		12	▼	-20.0%	-3
	GRAND TOTAL		1,704	▼	-3.3%	-58

Category	Summary	Change	% Change	Absolute Change
Felony	32	▼	-3.0%	-1
Garnishment	61	▼	+3.4%	+2
General Civil	134	A	+35.4%	+35
Infraction/Civil Violation	984	▼	-7.3%	-78
Landlord /Tenant	31	▼	-18.4%	-7
Misdemeanor	356	▼	-8.2%	-32
Other	84	▼	+13.5%	+10
Protective Orders	22	A	+144.4%	+13

^{*} Compared to same time period as previous year

^{**} Case Type Categories are defined in the 2017 Virginia Judicial Workload Assessment

The data reported reflect the case management system. The case types reported may not necessitate judicial involvement.

MathewsDistrict: 9 FIPS: 115

January 2024 thru November 2024 Dispositions (Compared to January 2023 thru November 2023)

GRAND TOTAL 1,704 ▼ -3.3% -58

Middlesex

January 2024 thru November 2024 Dispositions (Compared to January 2023 thru November 2023)

District: 9 FIPS: 119

2024 Overall GRAND	024 Overall GRAND TOTAL Distribution of Caseload Change*		e*	Percentage (%) of Caseload					
2,040	+486 31.3%	Criminal Traffic	399 1,243	20% 61%	62.2% ▲ 26.7% ▲	+153 +262	Criminal Traffic	<u>2023</u> 15.8% 63.1%	2024 19.6% 60.9%
2024	lack	Civil	378	19%	24.3% ▲	+74	Civil	19.6%	18.5%
2023		Civil Commitments	20	1%	-13.0% ▼	-3	Civil Commitments	1.5%	1.0%
		GRAND TOTAL	2,040	100%	31.3% ▲	+486	GRAND TOTAL	100%	100%

Dispositions by Division & Code

Division	Case Type Description	Code	Summary	Change	% Change	Absolute Change
Criminal	Misdemeanor	M	310	A	+77.1%	+135
Criminal	Felony	F	47	A	+88.0%	+22
	Civil Violation	CV	19	A	+137.5%	+11
	Capias	CA	14	▼	-30.0%	-6
	Show Cause	SC	9	▼	-50.0%	-9
	Total		399	A	62.2%	+153
Traffic	Infraction	I	1,031	A	+30.0%	+238
Trairic	Misdemeanor	M	206	A	+14.4%	+26
	Felony	F	3	\Leftrightarrow		-
	Capias	CA	1	▼	-50.0%	-1
	Civil Violation	CV	1	A	-	+1
	Show Cause	SC	1	▼	-66.7%	-2
	Total		1,243	A	26.7%	+262
Civil	Warrant in Debt	WD	184	A	+55.9%	+66
CIVII	Garnishment	GA	70	A	+52.2%	+24
	Other	ОТ	34	A	-5.6%	-2
	Unlawful Detainer	UD	24	▼	-44.2%	-19
	Admin License	AL	17	A	+6.3%	+1
	Preliminary Protective Order	PP	16	▼	-15.8%	-3
	Protective Order	PO	10	▼	-9.1%	-1
	Impoundment	IM	6	A	+20.0%	+1
	Detinue	DT	5	\leftrightarrow		-
	Abstract	AJ	3		+50.0%	+1
	Bond Forfeiture	BF	2	A	-	+2
	Motion for Judgment	MJ	2	A	-	+2
	Petition-Restore Arms	PR	2	A	_	+2
	Interrogatory	IN	1	\leftrightarrow		-
	Show Cause	SC	1	▼	-50.0%	-1
	Tenants Assertion	TA	1_		_	+1
	Total		378	A	24.3%	+74
Civil	Temporary Detention Order	TD	14	▼	-26.3%	-5
Commitments	Emergency Custody Order	EC	6	A	+50.0%	+2
	Total		20	▼	-13.0%	-3
	GRAND TOTAL		2,040	A	31.3%	+486

Category	Summary	Change	% Change	Absolute Change
Felony	50	A	+78.6%	+22
Garnishment	71	A	+51.1%	+24
General Civil	197	A	+56.3%	+71
Infraction/Civil Violation	1,051	A	+31.2%	+250
Landlord /Tenant	25	A	-41.9%	-18
Misdemeanor	516	A	+45.4%	+161
Other	104	_	-16.1%	-20
Protective Orders	26	▼	-13.3%	-4

 $[\]ensuremath{^{*}}$ Compared to same time period as previous year

^{**} Case Type Categories are defined in the 2017 Virginia Judicial Workload Assessment

The data reported reflect the case management system. The case types reported may not necessitate judicial involvement.

January 2024 thru November 2024 Dispositions (Compared to January 2023 thru November 2023)

Middlesex

District: 9 FIPS: 119

GRAND TOTAL 2,040 △ 31.3% +486

New Kent

January 2024 thru November 2024 Dispositions (Compared to January 2023 thru November 2023)

District: 9 FIPS: 127



Dispositions by Division & Code

Division	Case Type Description	Code	Summary	Change	% Change	Absolute Change
Criminal	Misdemeanor	M	689	A	+23.5%	+131
Criminai	Felony	F	320	A	+18.1%	+49
	Capias	CA	120	A	+55.8%	+43
	Show Cause	SC	49	A	+96.0%	+24
	Civil Violation	CV	46	A	+43.8%	+14
	Total	-	1,224	A	27.1%	+261
Traffic	Infraction	I	5,023	▼	-22.6%	-1,464
Haine	Misdemeanor	M	2,661	▼	-2.0%	-55
	Capias	CA	135	▼	-11.8%	-18
	Show Cause	SC	73	A	+1.4%	+1
	Civil Violation	CV	22		+1,000.0%	+20
	Felony	F	17	▼	-34.6%	-9
	Total		7,931	▼	-16.1%	-1,525
Civil	Warrant in Debt	WD	597	A	+55.5%	+213
Civii	Garnishment	GA	269	A	+36.5%	+72
	Admin License	AL	84	A	+21.7%	+15
	Other	OT	47	A	+9.3%	+4
	Unlawful Detainer	UD	33	▼	-13.2%	-5
	Preliminary Protective Order	PP	32	A	+77.8%	+14
	Impoundment	IM	16	▼	-38.5%	-10
	Bond Forfeiture	BF	15	A	+200.0%	+10
	Abstract	AJ	12	A	+71.4%	+5
	Protective Order	PO	11	▼	-8.3%	-1
	Interrogatory	IN	10	A	+150.0%	+6
	Detinue	DT	6		-	+6
	Show Cause	SC	6	\leftrightarrow		-
	Motion for Judgment	MJ	5	\leftrightarrow		-
	Counter Claim	CC	0	▼	-100.0%	-3
	Tenants Assertion	TA	0	▼	-100.0%	-2
	Total	-	1,143	A	39.6%	+324
Civil	Emergency Custody Order	EC	8	A	+14.3%	+1
Commitments	Temporary Detention Order	TD	3	▼	-50.0%	-3
commitments	Mental Commitment	MC	0	▼	-100.0%	-1
	Petition	PT	0	▼	-100.0%	-2
	Total		11	▼	-31.3%	-5
	GRAND TOTAL		10,309	▼	-8.4%	-945

Category	Summary	Change	% Change	Absolute Change
Felony	337	▼	+13.5%	+40
Garnishment	279	A	+38.8%	+78
General Civil	622	A	+52.1%	+213
Infraction/Civil Violation	5,091	A	-21.9%	-1,430
Involuntary Civil Commitments	0	▼	-100.0%	-2
Landlord /Tenant	33	▼	-17.5%	-7
Misdemeanor	3,350	A	+2.3%	+76

 $[\]ensuremath{^{*}}$ Compared to same time period as previous year

^{**} Case Type Categories are defined in the 2017 Virginia Judicial Workload Assessment

The data reported reflect the case management system. The case types reported may not necessitate judicial involvement.

CDCC -	CCMC	CASELOAD	CTATICTICS	OF THE GENERAL	. DISTRICT COURTS
CF 33 -	CIVIS	CAJLLUAD	2 I WITS LICS	OI THE GENERAL	. DISTRICT COOKIS

January 2024 thru November 2024 Dispositions (Compared to January 2023 thru November 2023)

New Kent District: 9 FIPS: 127

GRAND TOTAL	10,309	▼	-8.4%	-945
Protective Orders	43	A	+43.3%	+13
Other	554	A	+15.4%	+74


* Compared to same time period as previous year ** Case Type Categories are defined in the 2017 Virginia Judicial Workload Assessment The data reported reflect the case management system. The case types reported may not necessitate judicial involvement.

12/11/2024 1:37:28PM

Source: SCV-SQL-Information

Williamsburg
District: 9 FIPS: 830

January 2024 thru November 2024 Dispositions (Compared to January 2023 thru November 2023)



Dispositions by Division & Code

Division	Case Type Description	Code	Summary	Change	% Change	Absolute Change
Criminal	Misdemeanor	M	1,505	▼	-0.3%	-5
Criminai	Felony	F	538	A	+14.5%	+68
	Capias	CA	363	A	+13.8%	+44
	Show Cause	SC	167	▼	-8.2%	-15
	Civil Violation	CV	54	▼	-8.5%	-5
	Motion	MO	31	▼	-18.4%	-7
	Total		2,658	A	3.1%	+80
Traffic	Infraction	I	7,231	A	+64.1%	+2,824
Harric	Misdemeanor	M	1,949	A	+38.9%	+546
	Capias	CA	78	A	+25.8%	+16
	Show Cause	SC	67	▼	-16.3%	-13
	Civil Violation	CV	46	A	-	+46
	Felony	F	33	A	+3.1%	+1
	Other	0	2	A	-	+2
	Motion	MO	1	A	-	+1
	Restricted Operators License	RL	1	▼	-50.0%	-1
	Total		9,408	A	57.2%	+3,422
Civil	Warrant in Debt	WD	1,913	A	+57.7%	+700
Civii	Unlawful Detainer	UD	981	▼	-11.1%	-122
	Garnishment	GA	848	▼	-1.6%	-14
	Other	ОТ	182	A	-20.9%	-48
	Preliminary Protective Order	PP	111	▼	-11.2%	-14
	Protective Order	PO	99	▼	-7.5%	-8
	Admin License	AL	97	▼	-8.5%	-9
	Interrogatory	IN	57	A	+21.3%	+10
	Impoundment	IM	36	A	+111.8%	+19
	Show Cause	SC	31	A	+40.9%	+9
	Bond Forfeiture	BF	22	A	+2,100.0%	+21
	Detinue	DT	19	A	+111.1%	+10
	Abstract	AJ	17	▼	-63.8%	-30
	Motion for Judgment	MJ	17	▼	-67.3%	-35
	Tenants Assertion	TA	17	▼	-10.5%	-2
	Counter Claim	CC	7	\leftrightarrow		-
	Capias	CA	4	A	-	+4
	Petition-Restore Arms	PR	3	A	+200.0%	+2
	Overweight	OC	1	▼	-66.7%	-2
	Total		4,462	A	12.4%	+491
Civil	Mental Commitment	MC	1,299	A	+3.5%	+44
Commitments	Other	OT	543	A	+0.7%	+4
	Temporary Detention Order	TD	169	▼	-7.7%	-14
	Emergency Custody Order	EC	64	A	+42.2%	+19
	Total		2,075	A	2.6%	+53
	GRAND TOTAL		18,603	A	27.8%	+4,046

^{*} Compared to same time period as previous year

^{**} Case Type Categories are defined in the 2017 Virginia Judicial Workload Assessment

The data reported reflect the case management system. The case types reported may not necessitate judicial involvement.

January 2024 thru November 2024 Dispositions (Compared to January 2023 thru November 2023)

WilliamsburgDistrict: 9 FIPS: 830

Dispositions by Major Case Category**				
Category	Summary	Change	% Change	Absolute Change
Felony	571	A	+13.7%	+69
Garnishment	905	A	-0.4%	-4
General Civil	1,980	A	+53.8%	+693
Infraction/Civil Violation	7,334	A	+64.1%	+2,865
Involuntary Civil Commitments	543	A	+0.7%	+4
Landlord /Tenant	998	▼	-11.1%	-124
Misdemeanor	3,455	▼	+18.5%	+540
Other	2,607	A	+1.0%	+25
Protective Orders	210	▼	-9.5%	-22
GRAND TOTAL	18,603	A	27.8%	+4,046

^{*} Compared to same time period as previous year

York

January 2024 thru November 2024 Dispositions (Compared to January 2023 thru November 2023)

District: 9 FIPS: 199

2024 Overall GRAND	Overall GRAND TOTAL Distribution of Caseload		Change*		Percentage (%) of Caselo	Percentage (%) of Caseload			
20,026	+3,084	Criminal Traffic	2,268 13,839	11% 69%	6.6% ▲ 22.3% ▲	+141 +2,523	Criminal Traffic	<u>2023</u> 12.6% 66.8%	2024 11.3% 69.1%
2024	1	Civil	3,811	19%	11.4% ▲	+389	Civil	20.2%	19.0%
2023	ı	Civil Commitments	108	1%	40.3% ▲	+31	Civil Commitments	0.5%	0.5%
		GRAND TOTAL	20,026	100%	18.2% ▲	+3,084	GRAND TOTAL	100%	100%

Dispositions by Division & Code

Division	Case Type Description	Code	Summary	Change	% Change	Absolute Change
Criminal	Misdemeanor	M	1,288	▼	-1.8%	-23
Criminal	Felony	F	593	A	+21.8%	+106
	Capias	CA	223	A	+16.1%	+31
	Show Cause	SC	107	A	+4.9%	+5
	Civil Violation	CV	57	A	+62.9%	+22
	Total		2,268	A	6.6%	+141
Traffic	Infraction	I	10,809	A	+22.5%	+1,986
Hairie	Misdemeanor	M	2,939	A	+23.0%	+550
	Capias	CA	49	▼	-2.0%	-1
	Felony	F	28	▼	-3.4%	-1
	Show Cause	SC	13	▼	-40.9%	-9
	Restricted Operators License	RL	1	▼	-50.0%	-1
	Civil Violation	CV	0	▼	-100.0%	-1
	Total		13,839	A	22.3%	+2,523
Civil	Warrant in Debt	WD	1,612	A	+32.3%	+394
CIVII	Garnishment	GA	897	▼	-3.5%	-33
	Unlawful Detainer	UD	617	▼	-13.2%	-94
	Other	OT	196	A	+28.9%	+44
	Admin License	AL	105	A	+78.0%	+46
	Impoundment	IM	84	A	+104.9%	+43
	Preliminary Protective Order	PP	76	A	+7.0%	+5
	Protective Order	PO	56	▼	-27.3%	-21
	Abstract	AJ	52	A	+57.6%	+19
	Motion for Judgment	MJ	34	▼	-12.8%	-5
	Interrogatory	IN	26	A	+8.3%	+2
	Zoning Violation	ZO	23	▼	-34.3%	-12
	Detinue	DT	10	A	+233.3%	+7
	Show Cause	SC	10	▼	-23.1%	-3
	Tenants Assertion	TA	8	A	+14.3%	+1
	Counter Claim	CC	3	\leftrightarrow		-
	Overweight	OC	1	A	-	+1
	Petition-Restore Arms	PR	1	▼	-50.0%	-1
	Capias	CA	0	▼	-100.0%	-2
	Restricted Operators License	RL	0	▼	-100.0%	-1
	Third Party Claim	TH	0		-100.0%	-1
	Total		3,811		11.4%	+389
Civil	Temporary Detention Order	TD	75	A	+56.3%	+27
commitments	Emergency Custody Order	EC	29	A	+38.1%	+8
	Medical Emergency Temporary Detention Order	MT	4	▼	-50.0%	-4
	Total		108	A	40.3%	+31

Dispositions by Major Case Category**

Category	Summary	Change	% Change	Absolute Change
Felony	621	A	+20.3%	+105
Garnishment	923	A	-3.2%	-31
General Civil	1,675	A	+31.5%	+401

20,026

GRAND TOTAL

+3,084

18.2%

^{*} Compared to same time period as previous year The data reported reflect the case management system. The case types reported may not necessitate judicial involvement.

^{**} Case Type Categories are defined in the 2017 Virginia Judicial Workload Assessment

CDCC	CCNIC CACELOAD	CTATICTICS OF T		DISTRICT COURTS
LP33 -	GUIVIN CANFI CALL	STATISTICS OF	I MF (3FNFKAI	DISTRICT COURTS

January 2024 thru November 2024 Dispositions (Compared to January 2023 thru November 2023)

York District: 9 FIPS: 199

GRAND TOTAL	20,026	A	18.2%	+3,084
Protective Orders	132	▼	-10.8%	-16
Other	932	A	+26.8%	+197
Misdemeanor	4,251	▼	+13.7%	+513
Landlord /Tenant	625	A	-13.0%	-93
Infraction/Civil Violation	10,867	A	+22.7%	+2,008

AppomattoxDistrict: 10 FIPS: 011

January 2024 thru November 2024 Dispositions (Compared to January 2023 thru November 2023)

2024 Overall GRAND TOTAL Distribution of Caseload Change* Percentage (%) of Caseload 2023 16.0% 2024 +542 10% -29.9% **T** -191 Criminal 9.9% Criminal 447 13.6% 67% 67.1% 3,041 16.6% ▲ +433 65.3% Civil Civil 1,022 23% 41.6% ▲ +300 18.1% 22.5% **Civil Commitments** 1% 0.0% 0 **Civil Commitments** 0.6% 0.5% 2023 23 **GRAND TOTAL** 4,533 100% 13.6% ▲ +542 **GRAND TOTAL** 100% 100%

Dispositions by Division & Code

Division	Case Type Description	Code	Summary	Change	% Change	Absolute Change
Criminal	Misdemeanor	M	244	▼	-37.9%	-149
Criminai	Felony	F	105	▼	-1.9%	-2
	Capias	CA	54	\leftrightarrow		-
	Show Cause	SC	29	▼	-42.0%	-21
	Civil Violation	CV	15	▼	-55.9%	-19
	Total		447	▼	-29.9%	-191
Traffic	Infraction	I	2,595	A	+20.9%	+449
Hallic	Misdemeanor	M	410	▼	-1.0%	-4
	Show Cause	SC	14	▼	-26.3%	-5
	Capias	CA	12	▼	-14.3%	-2
	Felony	F	10	▼	-33.3%	-5
	Total		3,041	A	16.6%	+433
Civil	Warrant in Debt	WD	514	A	+86.2%	+238
CIVII	Garnishment	GA	223	▼	-2.2%	-5
	Detinue	DT	65	A	+80.6%	+29
	Unlawful Detainer	UD	49	▼	-10.9%	-6
	Other	OT	42	A	+10.5%	+4
	Preliminary Protective Order	PP	36	A	+63.6%	+14
	Protective Order	PO	36	A	+89.5%	+17
	Show Cause	SC	19	A	+171.4%	+12
	Admin License	AL	13	▼	-50.0%	-13
	Impoundment	IM	6	A	+20.0%	+1
	Bond Forfeiture	BF	5	A	+66.7%	+2
	Interrogatory	IN	4	A	-	+4
	Zoning Violation	ZO	4	A	-	+4
	Abstract	AJ	3	▼	-50.0%	-3
	Capias	CA	1	A	-	+1
	Motion for Judgment	MJ	1	A	-	+1
	Restricted Operators License	RL	1	A	-	+1
	Petition-Restore Arms	PR	0	▼	-100.0%	-1
	Total		1,022	A	41.6%	+300
Civil	Emergency Custody Order	EC	14	A	+55.6%	+5
Commitments	Temporary Detention Order	TD	8	▼	-33.3%	-4
Commitments	Mental Commitment	MC	1	▼	-50.0%	-1
	Total		23		0.0%	0
	GRAND TOTAL		4,533	A	13.6%	+542

Dispositions by Major Case Category**

Category	Summary	Change	% Change	Absolute Change
Felony	115	▼	-5.7%	-7
Garnishment	227	A	-0.4%	-1
General Civil	584	A	+86.0%	+270
Infraction/Civil Violation	2,610	▼	+19.7%	+430
Landlord /Tenant	49	▼	-10.9%	-6
Misdemeanor	659	A	-18.3%	-148
Other	217	A	-11.1%	-27

 $[\]ensuremath{^{*}}$ Compared to same time period as previous year

^{**} Case Type Categories are defined in the 2017 Virginia Judicial Workload Assessment

January 2024 thru November 2024 Dispositions (Compared to January 2023 thru November 2023)

AppomattoxDistrict: 10 FIPS: 011

 Protective Orders
 72
 ▲
 +75.6%
 +37

 GRAND TOTAL
 4,533
 ▲
 13.6%
 +542

BuckinghamDistrict: 10 FIPS: 029

January 2024 thru November 2024 Dispositions (Compared to January 2023 thru November 2023)

2024 Overall GRAND TOTAL Distribution of Caseload Change* Percentage (%) of Caseload 2023 16.2% 2024 15% 15.1% Criminal 15.4% ▲ +77 Criminal 578 3,824 23.3% 65% 64.7% 64.8% 2,478 23.5% +472 Civil Civil 739 19% 31.5% ▲ +177 18.1% 19.3% **Civil Commitments** 1% 2023 29 -12.1% **T Civil Commitments** 0.8% -4 1.1% **GRAND TOTAL** 3,824 100% 23.3% 🔺 +722 **GRAND TOTAL** 100% 100%

Dispositions by Division & Code

Division	Case Type Description	Code	Summary	Change	% Change	Absolute Change
Criminal	Misdemeanor	M	340	A	+16.4%	+48
Criminai	Felony	F	145	A	+5.8%	+8
	Show Cause	SC	46	A	+17.9%	+7
	Capias	CA	36	A	+63.6%	+14
	Civil Violation	CV	11	\leftrightarrow		-
	Total		578	A	15.4%	+77
Traffic	Infraction	I	1,975	A	+20.0%	+329
Hairic	Misdemeanor	M	487	A	+39.1%	+137
	Show Cause	SC	7	▼	-12.5%	-1
	Civil Violation	CV	4	A	-	+4
	Capias	CA	3	A	+200.0%	+2
	Felony	F	2		+100.0%	+1
	Total		2,478	A	23.5%	+472
Civil	Warrant in Debt	WD	372	A	+78.8%	+164
CIVII	Garnishment	GA	143	A	+11.7%	+15
	Other	OT	57	A	+3.6%	+2
	Impoundment	IM	43	A	+65.4%	+17
	Unlawful Detainer	UD	30	▼	-49.2%	-29
	Admin License	AL	27	A	+35.0%	+7
	Preliminary Protective Order	PP	27	▼	-15.6%	-5
	Protective Order	PO	22	A	+29.4%	+5
	Detinue	DT	10	A	+42.9%	+3
	Show Cause	SC	3	▼	-40.0%	-2
	Interrogatory	IN	2	A	+100.0%	+1
	Motion for Judgment	MJ	2	▼	-33.3%	-1
	Bond Forfeiture	BF	1	A	-	+1
	Overweight	OC	0	▼	-100.0%	-1
	Total		739		31.5%	+177
Civil	Temporary Detention Order	TD	24	\leftrightarrow		-
Commitments	Emergency Custody Order	EC	4	▼	-42.9%	-3
	Mental Commitment	MC	1	A	-	+1
	Other	ОТ	0	▼	-100.0%	-1
	Petition	PT	0		-100.0%	-1
	Total		29	▼	-12.1%	-4
	GRAND TOTAL		3,824	A	23.3%	+722

Category	Summary	Change	% Change	Absolute Change
Felony	147	A	+6.5%	+9
Garnishment	145	A	+12.4%	+16
General Civil	387	A	+75.1%	+166
Infraction/Civil Violation	1,990	A	+20.0%	+332
Involuntary Civil Commitments	0	▼	-100.0%	-2
Landlord /Tenant	30	▼	-49.2%	-29
Misdemeanor	827	A	+28.8%	+185
Other	249	A	+22.1%	+45

 $[\]ensuremath{^{*}}$ Compared to same time period as previous year

^{**} Case Type Categories are defined in the 2017 Virginia Judicial Workload Assessment

The data reported reflect the case management system. The case types reported may not necessitate judicial involvement.

January 2024 thru November 2024 Dispositions (Compared to January 2023 thru November 2023)

BuckinghamDistrict: 10 FIPS: 029

 Protective Orders
 49
 ▲

 GRAND TOTAL
 3,824
 ▲
 23.3%
 +72

The data reported reflect the case management system. The case types reported may not necessitate judicial involvement.

12/11/2024 1:37:28PM

Charlotte

January 2024 thru November 2024 Dispositions (Compared to January 2023 thru November 2023)

District: 10 FIPS: 037



Dispositions by Division & Code

Division	Case Type Description	Code	Summary	Change	% Change	Absolute Change
Criminal	Misdemeanor	M	235	A	+15.8%	+32
Criminal	Felony	F	118	A	+40.5%	+34
	Show Cause	SC	39	A	+34.5%	+10
	Capias	CA	23	▼	-47.7%	-21
	Civil Violation	CV	3	A	+50.0%	+1
	Total		418	A	15.5%	+56
Traffic	Infraction	I	2,005	▼	-49.2%	-1,945
Hailic	Misdemeanor	M	431	▼	-19.4%	-104
	Show Cause	SC	16	▼	-42.9%	-12
	Capias	CA	10	▼	-78.3%	-36
	Felony	F	8	A	+14.3%	+1
	Total		2,470	▼	-45.9%	-2,096
Civil	Warrant in Debt	WD	306	A	+15.9%	+42
CIVII	Garnishment	GA	123	A	+11.8%	+13
	Other	ОТ	39	▼	-25.0%	-13
	Unlawful Detainer	UD	24	▼	-50.0%	-24
	Bond Forfeiture	BF	12	A	+200.0%	+8
	Impoundment	IM	11	▼	-26.7%	-4
	Protective Order	PO	10	▼	-41.2%	-7
	Preliminary Protective Order	PP	9	▼	-52.6%	-10
	Admin License	AL	8	▼	-27.3%	-3
	Detinue	DT	5	A	+400.0%	+4
	Abstract	AJ	2	A	+100.0%	+1
	Overweight	OC	2	A	-	+2
	Petition-Restore Arms	PR	1	A	-	+1
	Tenants Assertion	TA	1	A	-	+1
	Interrogatory	IN	0	▼	-100.0%	-3
	Show Cause	SC	0	▼	-100.0%	-5
	Total		553	A	0.5%	+3
Civil	Temporary Detention Order	TD	12	▼	-7.7%	-1
Commitment	Emergency Custody Order	EC	2	\leftrightarrow		
commitment	Total		14	▼	-6.7%	-1
	GRAND TOTAL		3,455	▼	-37.1%	-2,038
						·

Summary	Change	% Change	Absolute Change
126	A	+38.5%	+35
123	▼	+8.8%	+10
313	A	+16.4%	+44
2,010	A	-49.1%	-1,942
25	A	-47.9%	-23
666	▼	-9.8%	-72
173	▼	-29.7%	-73
19	▼	-47.2%	-17
3,455	▼	-37.1%	-2,038
	126 123 313 2,010 25 666 173 19	126	126

 $[\]ensuremath{^{*}}$ Compared to same time period as previous year

^{**} Case Type Categories are defined in the 2017 Virginia Judicial Workload Assessment

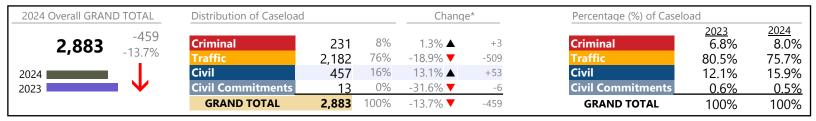
The data reported reflect the case management system. The case types reported may not necessitate judicial involvement.

CharlotteDistrict: 10 FIPS: 037

January 2024 thru November 2024 Dispositions (Compared to January 2023 thru November 2023)

CumberlandDistrict: 10 FIPS: 049

January 2024 thru November 2024 Dispositions (Compared to January 2023 thru November 2023)



Dispositions by Division & Code

Division	Case Type Description	Code	Summary	Change	% Change	Absolute Change
Criminal	Misdemeanor	M	170	A	+12.6%	+19
Criminal	Felony	F	31	▼	-27.9%	-12
	Capias	CA	14	A	+40.0%	+4
	Show Cause	SC	14	\Leftrightarrow		-
	Civil Violation	CV	2	▼	-80.0%	-8
	Total		231	A	1.3%	+3
Traffic	Infraction	I	1,842	▼	-20.3%	-469
Hailic	Misdemeanor	M	326	▼	-9.7%	-35
	Show Cause	SC	7	▼	-41.7%	-5
	Capias	CA	6	\Leftrightarrow		-
	Felony	F	1	\Leftrightarrow		-
	Total		2,182	▼	-18.9%	-509
Civil	Warrant in Debt	WD	239	A	+60.4%	+90
CIVII	Garnishment	GA	97	▼	-24.2%	-31
	Other	ОТ	38	▼	+31.0%	+9
	Unlawful Detainer	UD	34	▼	-32.0%	-16
	Preliminary Protective Order	PP	19	▼	-5.0%	-1
	Protective Order	PO	12	A	+300.0%	+9
	Abstract	AJ	4	A	-	+4
	Admin License	AL	4	▼	-50.0%	-4
	Impoundment	IM	4	▼	-63.6%	-7
	Detinue	DT	2	\Leftrightarrow		-
	Show Cause	SC	2	\Leftrightarrow		-
	Overweight	OC	1	A	-	+1
	Restricted Operators License	RL	1	A	-	+1
	Interrogatory	IN	0	▼	-100.0%	-1
	Motion for Judgment	MJ	0	▼	-100.0%	-1
	Total		457	A	13.1%	+53
Civil	Temporary Detention Order	TD	8	▼	-42.9%	-6
Commitment	Emergency Custody Order	EC	5	\leftrightarrow		-
	Total		13	▼	-31.6%	-6
	GRAND TOTAL		2,883	▼	-13.7%	-459
	GRAND TOTAL		2,003	<u> </u>	-13.770	

GRAND TOTAL	2,883	▼	-13.7%	-459
Protective Orders	31	A	+34.8%	+8
Other	106	A	-2.8%	-3
Misdemeanor	497	A	-2.9%	-15
Landlord /Tenant	34	▼	-32.0%	-16
Infraction/Civil Violation	1,845	A	-20.5%	-476
General Civil	241	▼	+56.5%	+87
Garnishment	97	▼	-24.8%	-32
Felony	32	▼	-27.3%	-12
Category	Summary	Change	% Change	Absolute Change

^{*} Compared to same time period as previous year

^{**} Case Type Categories are defined in the 2017 Virginia Judicial Workload Assessment

The data reported reflect the case management system. The case types reported may not necessitate judicial involvement.

Civil Commitments

GRAND TOTAL

January 2024 thru November 2024 Dispositions (Compared to January 2023 thru November 2023)

Halifax
District: 10 FIPS: 083

0.8%

100%

0.9%

100%

2024 Overall GRAND TOTAL Distribution of Caseload Change* Percentage (%) of Caseload 2023 15.1% 2024 16% 16.2% +15 Criminal 9,456 Criminal 1,531 1.0% ▲ -5.7% 64% -732 63.5% 6,006 -10.9% **T** 67.2% Civil Civil 1,830 19% 7.9% ▲ +134 16.9% 19.4% 2024 ■

15.6%

-5.7% **▼**

+12

-571

Civil Commitments

GRAND TOTAL

1%

100%

89

9,456

Dispositions by Division & Code

2023

Division	Case Type Description	Code	Summary	Change	% Change	Absolute Change
Criminal	Misdemeanor	M	851	A	+4.3%	+35
Criminal	Felony	F	325	▼	-9.2%	-33
	Capias	CA	162	A	+5.9%	+9
	Show Cause	SC	143	A	+20.2%	+24
	Civil Violation	CV	34	▼	-37.0%	-20
	Restricted Operators License	RL	16	A	+14.3%	+2
	Motion	MO	0	▼	-100.0%	-2
	Total		1,531	A	1.0%	+15
Traffic	Infraction	I	4,635	▼	-15.5%	-852
Hairic	Misdemeanor	M	1,237	A	+10.7%	+120
	Show Cause	SC	63	A	+10.5%	+6
	Capias	CA	56	A	+9.8%	+5
	Restricted Operators License	RL	7	\leftrightarrow		-
	Felony	F	6	▼	-68.4%	-13
	Civil Violation	CV	1	A	_	+1
	Motion	MO	1	A	_	+1
	Total		6,006	▼	-10.9%	-732
Civil	Warrant in Debt	WD	815	A	+26.9%	+173
Civii	Garnishment	GA	505	A	+6.5%	+31
	Other	OT	126	A	+1.6%	+2
	Unlawful Detainer	UD	103	▼	-27.5%	-39
	Detinue	DT	68	▼	-33.3%	-34
	Preliminary Protective Order	PP	63	A	+10.5%	+6
	Admin License	AL	60	▼	-10.4%	-7
	Protective Order	PO	33	A	+73.7%	+14
	Bond Forfeiture	BF	21	▼	-4.5%	-1
	Impoundment	IM	12	▼	-57.1%	-16
	Interrogatory	IN	7	A	+600.0%	+6
	Show Cause	SC	6	A	+200.0%	+4
	Abstract	AJ	4	▼	-55.6%	-5
	Petition-Restore Arms	PR	4	A	+33.3%	+1
	Motion for Judgment	MJ	2	\leftrightarrow		-
	Capias	CA	1	A	-	+1
	Overweight	OC	0	▼	-100.0%	-1
	Tenants Assertion	TA	0		-100.0%	-1
	Total		1,830	A	7.9%	+134
Civil	Temporary Detention Order	TD	56	A	+12.0%	+6
ommitment	Emergency Custody Order	EC	32	A	+28.0%	+7
	Mental Commitment	MC	1	\leftrightarrow		-
	Medical Emergency Temporary Detention Order	MT	0		-100.0%	-1
	Total		89	A	15.6%	+12

Dispositions by Major Case Category**

GRAND TOTAL

Category	Summary	Change	% Change	Absolute Change
Felony	331	▼	-12.2%	-46
Garnishment	512	A	+7.8%	+37

9,456

The data reported reflect the case management system. The case types reported may not necessitate judicial involvement.

-571

-5.7%

 $[\]ensuremath{^{*}}$ Compared to same time period as previous year

^{**} Case Type Categories are defined in the 2017 Virginia Judicial Workload Assessment

CDCC	CCNIC CACELOAD	CTATICTICS OF THE	E CENIEDAL DISTRICT COLIDTO	_
LP33 -	GCIVIS CASELUAD	21 A H2 HC OF LEI	E GENERAL DISTRICT COURTS	•

January 2024 thru November 2024 Dispositions (Compared to January 2023 thru November 2023)

Halifax District: 10 FIPS: 083

96	A	+26.3%	+20
734	A	+4.4%	+31
2,111	A	+8.0%	+157
103	▼	-28.0%	-40
4,670	A	-15.7%	-872
899	A	+18.8%	+142
	4,670 103 2,111 734	4,670	4,670

LunenburgDistrict: 10 FIPS: 111

January 2024 thru November 2024 Dispositions (Compared to January 2023 thru November 2023)

2024 Overall GRAND TOTAL		Distribution of Caseload		Change*		Percentage (%) of Caselo	Percentage (%) of Caseload		
2,022	+76 3.9%	Criminal Traffic Civil	326 1,196 477	16% 59% 24%	11.3% ▲ -0.7% ▼ 10.7% ▲	+33 -9 +46	Criminal Traffic Civil	2023 15.1% 61.9% 22.1%	2024 16.1% 59.1% 23.6%
2023	ı	Civil Commitments GRAND TOTAL	23 2,022	1% 100%	35.3% ▲ 3.9% ▲	+6	Civil Commitments GRAND TOTAL	0.9% 100%	1.1% 100%

Dispositions by Division & Code

Division	Case Type Description	Code	Summary	Change	% Change	Absolute Change
6:	Misdemeanor	M	186		+22.4%	+34
Criminal	Felony	F	79	_	+38.6%	+22
	Show Cause	SC	33		-8.3%	-3
	Capias	CA	20	▼	-42.9%	-15
	Civil Violation	CV	8	V	-38.5%	-5
	Total		326	A	11.3%	+33
Traffic	Infraction	I	953	A	+12.5%	+106
Haine	Misdemeanor	M	234	▼	-20.1%	-59
	Show Cause	SC	5	▼	-81.5%	-22
	Capias	CA	3	▼	-91.4%	-32
	Felony	F	1		-66.7%	-2
	Total		1,196	▼	-0.7%	-9
Civil	Warrant in Debt	WD	250	A	+86.6%	+116
CIVII	Garnishment	GA	101	▼	-4.7%	-5
	Unlawful Detainer	UD	47	▼	-21.7%	-13
	Other	OT	34	A	-35.8%	-19
	Preliminary Protective Order	PP	20	▼	-39.4%	-13
	Protective Order	PO	18	▼	-43.8%	-14
	Interrogatory	IN	2	A	-	+2
	Abstract	AJ	1	▼	-50.0%	-1
	Admin License	AL	1	▼	-50.0%	-1
	Detinue	DT	1	▼	-75.0%	-3
	Motion for Judgment	MJ	1	▼	-66.7%	-2
	Show Cause	SC	1	\leftrightarrow		-
	Petition-Restore Arms	PR	0		-100.0%	-1
	Total		477	A	10.7%	+46
Civil	Temporary Detention Order	TD	12	A	+33.3%	+3
Commitments	Emergency Custody Order	EC	10	A	+25.0%	+2
	Medical Emergency Temporary Detention Order	MT	1	A	-	+1
	Total		23	A	35.3%	+6
	GRAND TOTAL		2,022	A	3.9%	+76

Dispositions by Major Case Category**

Summary	Change	% Change	Absolute Change
80	▼	+33.3%	+20
103	A	-2.8%	-3
253	A	+78.2%	+111
961	▼	+11.7%	+101
47	▼	-21.7%	-13
420	A	-5.6%	-25
120	A	-42.3%	-88
38	▼	-41.5%	-27
2,022		3.9%	+76
	80 103 253 961 47 420 120 38	80	80

 $[\]ensuremath{^{*}}$ Compared to same time period as previous year

^{**} Case Type Categories are defined in the 2017 Virginia Judicial Workload Assessment

Mecklenburg

January 2024 thru November 2024 Dispositions (Compared to January 2023 thru November 2023)

District: 10 FIPS: 117

2024 Overall GRAND TOTAL	Distribution of Caseload			Change*		Percentage (%) of Caselo	Percentage (%) of Caseload	
15,789 +2,163 _{15.9%}	Criminal	1,586	10%	13.5% 🛦	+189	Criminal	2023 10.3%	2024 10.0%
15.570	Traffic	11,590	73%	15.6% ▲	+1,567	Traffic	73.6%	73.4%
2024	Civil	2,513	16%	18.5% ▲	+393	Civil	15.6%	15.9%
2023	Civil Commitments	100	1%	16.3% ▲	+14	Civil Commitments	0.6%	0.6%
	GRAND TOTAL	15,789	100%	15.9% ▲	+2,163	GRAND TOTAL	100%	100%

Dispositions by Division & Code

Division	Case Type Description	Code	Summary	Change	% Change	Absolute Change
Criminal	Misdemeanor	M	955	A	+23.9%	+184
Criminal	Felony	F	287	▼	-9.2%	-29
	Show Cause	SC	171	A	+9.6%	+15
	Capias	CA	135	A	+11.6%	+14
	Civil Violation	CV	38	A	+15.2%	+5
	Total		1,586	A	13.5%	+189
Traffic	Infraction	I	8,702	A	+13.6%	+1,045
Haine	Misdemeanor	M	2,824	A	+23.2%	+531
	Capias	CA	24	▼	-35.1%	-13
	Show Cause	SC	23	A	+35.3%	+6
	Felony	F	15	▼	-16.7%	-3
	Civil Violation	CV	2		+100.0%	+1
	Total		11,590	A	15.6%	+1,567
Civil	Warrant in Debt	WD	1,411	A	+36.5%	+377
Civii	Garnishment	GA	446	A	+11.5%	+46
	Unlawful Detainer	UD	157	▼	-25.2%	-53
	Detinue	DT	139	▼	-4.8%	-7
	Other	ОТ	101	lacktriangledown		-
	Protective Order	PO	62	A	+55.0%	+22
	Preliminary Protective Order	PP	53	▼	-8.6%	-5
	Bond Forfeiture	BF	45	A	+18.4%	+7
	Admin License	AL	38	▼	-17.4%	-8
	Impoundment	IM	25	A	+13.6%	+3
	Interrogatory	IN	10	A	+100.0%	+5
	Motion for Judgment	MJ	10	A	+150.0%	+6
	Abstract	AJ	9	▼	-18.2%	-2
	Show Cause	SC	5	A	+25.0%	+1
	Petition-Restore Arms	PR	1	A	-	+1
	Tenants Assertion	TA	1_	\leftrightarrow		
	Total		2,513		18.5%	+393
Civil	Temporary Detention Order	TD	59	A	+25.5%	+12
Commitments	Emergency Custody Order	EC	38	A	+8.6%	+3
	Mental Commitment	MC	3		-25.0%	-1
	Total		100	A	16.3%	+14
	GRAND TOTAL		15,789	A	15.9%	+2,163
			,			

Category	Summary	Change	% Change	Absolute Change
Felony	302	▼	-9.6%	-32
Garnishment	456	A	+12.6%	+51
General Civil	1,565	A	+31.1%	+371
Infraction/Civil Violation	8,742	A	+13.7%	+1,051
Landlord /Tenant	158	▼	-25.1%	-53
Misdemeanor	3,779	A	+23.3%	+715
Other	672	A	+6.8%	+43
Protective Orders	115	A	+17.3%	+17

 $[\]ensuremath{^{*}}$ Compared to same time period as previous year

^{**} Case Type Categories are defined in the 2017 Virginia Judicial Workload Assessment

The data reported reflect the case management system. The case types reported may not necessitate judicial involvement.

Mecklenburg District: 10 FIPS: 117

January 2024 thru November 2024 Dispositions (Compared to January 2023 thru November 2023)

15,789 15.9% **GRAND TOTAL** +2,163

* Compared to same time period as previous year ** Case Type Categories are defined in the 2017 Virginia Judicial Workload Assessment

Prince Edward

January 2024 thru November 2024 Dispositions (Compared to January 2023 thru November 2023)

District: 10 FIPS: 147



Dispositions by Division & Code

	GRAND TOTAL		8,312	▼	-7.1%	-637
	Total	_	88	▼	-4.3%	-4
	Mental Commitment	MC	0	<u> </u>	-100.0%	-1
	Medical Emergency Custody Order	ME	0	▼	-100.0%	-1
Commitments	Medical Emergency Temporary Detention Order	MT	2	A	+100.0%	+1
	Francisco de Cueta de Oudan	EC	30	▼	-6.3%	-2
Civil	Temporary Detention Order	TD	56	▼	-1.8%	-1
	Total		1,547	<u> </u>	11.5%	+159
	Third Party Claim	TH	0	▼	-100.0%	-1
	Overweight	OC	0	▼	-100.0%	-1
	Detinue Seizure	DZ	0	*	-100.0%	-3
	Impoundment Restricted Operators License	RL	1	▼	-50.0%	- I + 1
	Tenants Assertion	TA IM	2		-50.0%	+2 -1
	Abstract	AJ	2	A	-	+2
	Motion for Judgment	MJ	4	A	+100.0%	+2
	Interrogatory	IN	6	A	+200.0%	+4
	Protective Order	РО	14	\leftrightarrow		-
	Show Cause	SC	16	A	+220.0%	+11
	Preliminary Protective Order	PP	29	A	+52.6%	+10
	Admin License	AL	63	▼	-30.8%	-28
	Other	ОТ	85	▼	+6.3%	+5
	Detinue	DT	158	▼	-2.5%	-4
	Unlawful Detainer	UD	189	▼	-26.7%	-69
Civii	Garnishment	GA	397	▼	-3.6%	-15
Civil	Warrant in Debt	WD	580	A	+72.6%	+244
	Total		5,606	▼	-14.0%	-913
	Civil Violation	CV	1	A	_	+1
	Felony	F	12	A	+71.4%	+5
	Show Cause	SC	13	\leftrightarrow		-
	Capias	CA	20	_ _	+185.7%	+13
Traffic	Misdemeanor	M	663	À	+3.6%	+23
	Infraction	I	4,897	V	-16.3%	-955
	Total		1,071		12.7%	+121
	Civil Violation	CV	49	<u>,</u>	+81.5%	+22
	Capias	CA	65	▼	-11.0%	-8
	Show Cause	SC	139	\leftrightarrow	0.7 70	-
Criminal	Felony	F	152	—	-6.7%	-11
	Misdemeanor	M	666	•	+21.5%	+118
Division	Case Type Description	Code	Summary	Change	% Change	Absolute Change

Category	Summary	Change	% Change	Absolute Change
Felony	164	A	-3.5%	-6
Garnishment	403	A	-2.7%	-11
General Civil	743	A	+47.1%	+238
Infraction/Civil Violation	4,947	A	-15.9%	-933
Landlord /Tenant	191	A	-26.0%	-67

 $[\]ensuremath{^{*}}$ Compared to same time period as previous year

^{**} Case Type Categories are defined in the 2017 Virginia Judicial Workload Assessment

The data reported reflect the case management system. The case types reported may not necessitate judicial involvement.

CPSS - GCMS CASELOAD STATISTICS OF THE GENERAL DISTRICT COUR	CPSS -	- GCMS CASEL	OAD STATISTICS	OF THE GENERAL	DISTRICT COURTS
--	--------	--------------	----------------	----------------	-----------------

January 2024 thru November 2024 Dispositions (Compared to January 2023 thru November 2023)

Prince EdwardDistrict: 10 FIPS: 147


Protective Orders GRAND TOTAL	43 8,312	▲	+30.3%	+10
Other	491	A	-2.0%	-10
Misdemeanor	1,330	A	+12.0%	+142

^{*} Compared to same time period as previous year

January 2024 thru November 2024 Dispositions (Compared to January 2023 thru November 2023)

District: 11 FIPS: 007

Amelia



Dispositions by Division & Code

Division	Case Type Description	Code	Summary	Change	% Change	Absolute Change
Criminal	Misdemeanor	M	198	A	+19.3%	+32
Cililina	Felony	F	76	A	+7.0%	+5
	Show Cause	SC	37	A	+117.6%	+20
	Capias	CA	23	A	+35.3%	+6
	Civil Violation	CV	15	▼	-6.3%	-1
	Restricted Operators License	RL	0		-100.0%	-1
	Total		349	A	21.2%	+61
Traffic	Infraction	I	1,738	A	+13.1%	+201
Hairic	Misdemeanor	M	534	A	+20.3%	+90
	Show Cause	SC	48	A	+128.6%	+27
	Capias	CA	13	▼	-13.3%	-2
	Felony	F	4	\leftrightarrow		-
	Restricted Operators License	RL	2	A	-	+2
	Civil Violation	CV	1		-	+1
	Total		2,340	A	15.8%	+319
Civil	Warrant in Debt	WD	350	A	+57.7%	+128
CIVII	Garnishment	GA	155	A	+15.7%	+21
	Admin License	AL	33	▼	-5.7%	-2
	Unlawful Detainer	UD	23	▼	-43.9%	-18
	Other	OT	13	A	-50.0%	-13
	Protective Order	PO	9	▼	-25.0%	-3
	Abstract	AJ	7	\leftrightarrow		
	Impoundment	IM	6	▼	-25.0%	-2
	Preliminary Protective Order	PP	6	▼	-53.8%	- 7
	Detinue	DT	4	A	+300.0%	+3
	Show Cause	SC	3	\leftrightarrow		
	Petition-Restore Arms	PR	1	A	-	+1
	Counter Claim	CC	0	▼	-100.0%	-1
	Interrogatory	IN	0	▼	-100.0%	-2
	Motion for Judgment	MJ	0	▼	-100.0%	-2
	Total		610	A	20.3%	+103
Civil	Temporary Detention Order	TD	8	▼	-20.0%	-2
	Emergency Custody Order	EC	4		-60.0%	-6
	Total		12	▼	-40.0%	-8
	GRAND TOTAL		3,311	A	16.7%	+475

Dispositions by Major Case Category**

Category	Summary	Change	% Change	Absolute Change
Felony	80	A	+6.7%	+5
Garnishment	155	▼	+14.0%	+19
General Civil	356	A	+58.2%	+131
Infraction/Civil Violation	1,754	A	+12.9%	+201
Landlord /Tenant	23	▼	-43.9%	-18
Misdemeanor	734	A	+20.1%	+123
Other	194	A	+14.1%	+24
Protective Orders	15	▼	-40.0%	-10

^{*} Compared to same time period as previous year

^{**} Case Type Categories are defined in the 2017 Virginia Judicial Workload Assessment

January 2024 thru November 2024 Dispositions (Compared to January 2023 thru November 2023)

Amelia

District: 11 FIPS: 007

3,311 **GRAND TOTAL**


16.7%

+475

Dinwiddie

January 2024 thru November 2024 Dispositions (Compared to January 2023 thru November 2023)

District: 11 FIPS: 053



Dispositions by Division & Code

Division	Case Type Description	Code	Summary	Change	% Change	Absolute Change
Criminal	Misdemeanor	M	707	A	+39.2%	+199
Criminal	Felony	F	215	A	+4.9%	+10
	Capias	CA	97	A	+42.6%	+29
	Show Cause	SC	23	A	+15.0%	+3
	Civil Violation	CV	21	▼	-12.5%	-3
	Total		1,063	A	28.8%	+238
Traffic	Infraction	I	6,810	A	+19.9%	+1,129
Hairic	Misdemeanor	M	2,469	A	+4.5%	+107
	Capias	CA	115	A	+16.2%	+16
	Show Cause	SC	9	A	+50.0%	+3
	Felony	F	1	A	-	+1
	Restricted Operators License	RL	1	▼	-80.0%	-4
	Civil Violation	CV	0	▼	-100.0%	-3
	Other	0	0	▼	-100.0%	-6
	Total	_	9,405	A	15.2%	+1,243
Civil	Warrant in Debt	WD	818	A	+37.2%	+222
CIVII	Garnishment	GA	632	A	+23.2%	+119
	Unlawful Detainer	UD	170	▼	-28.0%	-66
	Other	OT	79	▼	-33.1%	-39
	Protective Order	PO	41	A	+32.3%	+10
	Preliminary Protective Order	PP	37	▼	-9.8%	-4
	Admin License	AL	18	▼	-40.0%	-12
	Show Cause	SC	18	A	+5.9%	+1
	Abstract	AJ	11	A	+57.1%	+4
	Motion for Judgment	MJ	7	▼	-12.5%	-1
	Detinue	DT	6	▼	-25.0%	-2
	Impoundment	IM	4	\leftrightarrow		-
	Interrogatory-Not	IC	4	A	+300.0%	+3
	Petition-Restore Arms	PR	3	▼	-57.1%	-4
	Capias	CA	1	A	-	+1
	Mechanic's Lien	ML	1	A	-	+1
	Overweight	OC	0	▼	-100.0%	-1
	Tenants Assertion	TA	0	▼	-100.0%	-1
	Total		1,850	A	14.3%	+231
Civil	Other	OT	344	A	+10.3%	+32
Commitments	Mental Commitment	MC	239	▼	-7.0%	-18
Commitments	Temporary Detention Order	TD	33	A	+200.0%	+22
	Emergency Custody Order	EC	30	▼	-57.1%	-40
	Total		646	▼	-0.6%	-4
	GRAND TOTAL		12,964	A	15.2%	+1,708

Category	Summary	Change	% Change	Absolute Change
Felony	216	A	+5.4%	+11
Garnishment	632	A	+23.2%	+119
General Civil	835	A	+34.7%	+215
Infraction/Civil Violation	6,831	▼	+19.5%	+1,116

^{*} Compared to same time period as previous year

^{**} Case Type Categories are defined in the 2017 Virginia Judicial Workload Assessment

The data reported reflect the case management system. The case types reported may not necessitate judicial involvement.

January 2024 thru November 2024 Dispositions (Compared to January 2023 thru November 2023)

	Di	nwiddie
District:	11	FIPS: 053

, , , , , , , , , , , , , , , , , , , ,	The state of the s	,	DISTRICT. 11	FIP3: 053
Involuntary Civil Commitments	344	A	+10.3%	+32
Landlord /Tenant	170	▼	-28.3%	-67
Misdemeanor	3,177	▼	+10.5%	+302
Other	681	A	-3.7%	-26
Protective Orders	78	A	+8.3%	+6
GRAND TO	TAL 12 964	A	15.2%	+1 708

12/11/2024 1:37:28PM

Nottoway
District: 11 FIPS: 135

January 2024 thru November 2024 Dispositions (Compared to January 2023 thru November 2023)

2024 Overall GRAND TOTAL	Distribution of Caseloa	d		Chang	je*	Percentage (%) of Caselo	oad	
5,051 +392 8.4%	Traffic Civil	573 3,092 872	11% 61% 17%	-9.6% ▼ 19.2% ▲ -1.0% ▼	-61 +499 -9	Criminal Traffic Civil	2023 13.6% 55.7% 18.9%	2024 11.3% 61.2% 17.3%
2023	Civil Commitments	514	10%	-6.7% V	-37	Civil Commitments	11.8%	10.2%
	GRAND TOTAL	5,051	100%	8.4% ▲	+392	GRAND TOTAL	100%	100%

Dispositions by Division & Code

Criminal Misdemeanor							
Felony	Division	Case Type Description		Jannary	Change	% Change	Absolute Change
Felicity	Criminal						
Capias	<u> </u>		-		▼		
Traffic					<u> </u>		
Traffic Infraction					▼		
Infraction			CV				
Misdemeanor Misdemeanor Show Cause SC 24 T -11.11% -3					▼		
Miscelleafor Miscelleafor Miscelleafor Miscelleafor SC 24 V -11.1% -3	Traffic	Infraction			A		
Capias	Haine				A		
Felony			SC		▼		
Civil Violation			CA	19	▼		
Other O O O O O O O O O				7	A		
Total 3,092		Civil Violation	CV	0	▼		
Civil Warrant in Debt Garnishment WD 369 ▲ +16.8% +53 Garnishment GA 186 ▼ -21.5% -51 Unlawful Detainer UD 99 ▼ -16.1% -19 Detinue DT 91 Å +28.2% +20 Other OT 44 Å -17.0% -9 Admin License AL 21 Å +16.7% +3 Preliminary Protective Order PP 19 ▼ -17.4% -4 Protective Order PO 17 ▼ -26.1% -6 Abstract AJ 8 Å +700.0% +7 Show Cause SC 5 • • Motion for Judgment MJ 4 ▼ -20.0% -1 Impoundment IM 3 Å +200.0% +2 Counter Claim CC 2 Å +100.0% +1 Interrogatory </td <td></td> <td>Other</td> <td>0</td> <td>0</td> <td>▼</td> <td>-100.0%</td> <td>-1</td>		Other	0	0	▼	-100.0%	-1
Garnishment GA 186 Y -21.5% -51		Total		3,092	A	19.2%	+499
Commitment Commitment Commitment Commitments Commitments Commitment C	Civil		WD		A		+53
Detinue	CIVII	Garnishment	GA	186	▼	-21.5%	-51
Other OT 444 ▲ -17.0% -9 Admin License AL 21 ▲ +16.7% +3 Preliminary Protective Order PP 19 ▼ -17.4% -4 Protective Order PP 19 ▼ -17.4% -4 Abstract AJ 8 ▲ +700.0% +7 Show Cause SC 5 ♥ Motion for Judgment MJ 4 ▼ -20.0% -1 Impoundment IM 3 ▲ +200.0% +2 Counter Claim CC 2 ▲ +100.0% +1 Bond Forfeiture BF 1 ▲ +1 Interrogatory IN 1 ▼ -83.3% -5 Petition-Restore Arms PR 1 ▲ +1 Tenants Assertion TA 1 ▼ -66.7% -2 Total 872 ▼ -1.0% -9 Civil Commitment MC 358 ▼ -28.1% -140 Other		Unlawful Detainer	UD		▼		
Admin License AL 21		Detinue	DT	91	A	+28.2%	+20
Preliminary Protective Order PP 19 ▼ -17.4% -4 Protective Order PO 17 ▼ -26.1% -6 Abstract AJ 8 ▲ +700.0% +7 Show Cause SC 5 → Motion for Judgment MJ 4 ▼ -20.0% -1 Impoundment IIM 3 ▲ +200.0% +2 Counter Claim CC 2 ▲ +100.0% +1 Bond Forfeiture BF 1 ▲ +1 Interrogatory IN 1 ▼ -83.3% -5 Petition-Restore Arms PR 1 ▲ +1 Tenants Assertion TA 1 ▼ -66.7% -2 Total 872 ▼ -1.0% -9 Civil Mental Commitment MC 358 ▼ -28.1% -140 Other OT 97 ▲ +2,325.0% +9 Temporary Detention Order TD 41 ▲ +36.7		Other	OT	44	A		
Protective Order		Admin License	AL	21	A		
Abstract AJ 8		Preliminary Protective Order	PP	19	▼		
Show Cause		Protective Order	PO	17	▼	-26.1%	-6
Motion for Judgment		Abstract	AJ		A	+700.0%	+7
Impoundment		Show Cause	SC	5	\Leftrightarrow		-
Counter Claim		Motion for Judgment	MJ	4	▼	-20.0%	-1
Bond Forfeiture		Impoundment	IM	3	A	+200.0%	+2
Interrogatory IN		Counter Claim	CC	2	A	+100.0%	+1
Petition-Restore Arms PR 1 ▲ - +1 Tenants Assertion TA 1 ▼ -66.7% -2 Total 872 ▼ -1.0% -9 Civil Commitment MC 358 ▼ -28.1% -140 Other OT 97 ▲ +2,325.0% +93 Temporary Detention Order TD 41 ▲ +36.7% +11 Emergency Custody Order EC 17 ▼ -10.5% -2 Medical Emergency Temporary Detention Order MT 1 ▲ - +1 Total 514 ▼ -6.7% -37		Bond Forfeiture	BF	1	A	-	+1
Tenants Assertion TA		Interrogatory	IN	1	▼	-83.3%	-5
Civil Commitments Mental Commitment MC Other 358 ▼ -28.1% -140 Commitments Other OT 97 ▲ +2,325.0% +93 Temporary Detention Order TD 41 ▲ +36.7% +11 Emergency Custody Order EC 17 ▼ -10.5% -2 Medical Emergency Temporary Detention Order MT 1 ▲ - +1 Total 514 ▼ -6.7% -37		Petition-Restore Arms	PR	1	A	-	+1
Civil Commitments Mental Commitment MC Other MC OT Mental Commitment MC OT MENTAL ME		Tenants Assertion	TA	1	▼	-66.7%	-2
Commitments Other OT 97 ▲ +2,325.0% +93 Temporary Detention Order TD 41 ▲ +36.7% +11 Emergency Custody Order EC 17 ▼ -10.5% -2 Medical Emergency Temporary Detention Order MT 1 ▲ - +1 Total 514 ▼ -6.7% -37		Total		872	▼	-1.0%	
Commitments Other OT 97 ▲ +2,325.0% +93 Temporary Detention Order TD 41 ▲ +36.7% +11 Emergency Custody Order EC 17 ▼ -10.5% -2 Medical Emergency Temporary Detention Order MT 1 ▲ - +1 - +1 Total 514 ▼ -6.7% -37	Civil	Mental Commitment	MC	358	▼	-28.1%	-140
Temporary Detention Order TD 41 ▲ +36.7% +11 Emergency Custody Order EC 17 ▼ -10.5% -2 Medical Emergency Temporary Detention Order MT 1 ▲ - +1 Total 514 ▼ -6.7% -37		Other	OT		A	+2,325.0%	+93
Emergency Custody Order EC 17 ▼ -10.5% -2 Medical Emergency Temporary Detention Order MT 1 ▲ - +1 Total 514 ▼ -6.7% -37	Commitments				A		
Medical Emergency Temporary Detention Order MT 1 ▲ - +1 Total 514 ▼ -6.7% -37			EC		▼	-10.5%	-2
Total 514 ▼ -6.7% -37				1	A	_	
GRAND TOTAL 5.051 ▲ 8.4% +392				514	▼	-6.7%	
		- GRAND TOTAL		5.051	A	8.4%	+392

Dispositions by Major Case Category**

Category	Summary	Change	% Change	Absolute Change
Felony	129	A	-27.5%	-49
Garnishment	187	▼	-23.0%	-56
General Civil	470	A	+18.7%	+74
Infraction/Civil Violation	2,423	▼	+15.8%	+330
Involuntary Civil Commitments	97	A	+2,325.0%	+93

 $[\]ensuremath{^{*}}$ Compared to same time period as previous year

^{**} Case Type Categories are defined in the 2017 Virginia Judicial Workload Assessment

CPSS - GCMS CASELOAD STATISTICS OF THE GENERAL DISTRICT	CT COURTS
---	-----------

January 2024 thru November 2024 Dispositions (Compared to January 2023 thru November 2023)

	Ν	ottoway
ctrict.	11	FIDC: 131

Landlord /Tenant	100	▼	-17.4%	-21
Misdemeanor	983	A	+21.1%	+171
Other	626	A	-18.3%	-140
Protective Orders	36	▼	-21.7%	-10
GRAND TOTAL	5,051	A	8.4%	+392

12/11/2024 1:37:28PM

PetersburgDistrict: 11 FIPS: 730

January 2024 thru November 2024 Dispositions (Compared to January 2023 thru November 2023)

2024 Overall GRAND	TOTAL	Distribution of Caseload	d		Chanc	ge*	Percentage (%) of Caselo	oad	
22,088	-317	Criminal	2,996	14%	36.9% ▲	+808+	Criminal	<u>2023</u> 9.8%	2024 13.6%
,	-1.4%	Traffic	7,180	33%	-29.9% T	-3,063	Traffic	45.7%	32.5%
2024		Civil	8,244	37%	11.9% ▲	+879	Civil	32.9%	37.3%
2023	lacksquare	Civil Commitments	3,668	17%	40.6% ▲	+1,059	Civil Commitments	11.6%	16.6%
		GRAND TOTAL	22,088	100%	-1.4% ▼	-317	GRAND TOTAL	100%	100%

Dispositions by Division & Code

· · · · · · · · · · · · · · · · · · ·	GRAND TOTAL		22,088	▼	-1.4%	-317
	Total		3,668	A	40.6%	+1,059
	Medical Emergency Temporary Detention Order	MT	2			+2
	Emergency Custody Order	EC	80	_	+100.0%	+40
Commitments	Temporary Detention Order	TD	164	_	+34.4%	+42
	0.1	OT	2,433 967	-	+55.2%	+344
Civil	Mental Commitment	MC	2,455		+34.6%	+631
	Total		8,244	<u> </u>	11.9%	+879
	Mechanic's Lien	ML	0	· ·	-100.0%	- 1 - 1
	Capias	CA	0	<u> </u>	-25.0%	- I - 1
	Counter Claim	CC	4 3	•	-25.0%	+4
	Petition-Restore Arms Impoundment	IM	7	•	-53.3%	-8 +4
	Admin License	AL PR	11	A	+10.0%	+1 -8
	Interrogatory	IN	17	A	+41.7%	+5
	Tenants Assertion	AT	19	A	+90.0%	+9
	Detinue Topografia Acception	DT	30	V	-78.6%	-110
	Motion for Judgment	MJ	42	<u> </u>	-17.6%	-9
	Abstract	AJ	45	↔	47.60	-
	Show Cause	SC	97	▼	-1.0%	-1
	Protective Order	PO	99	<u> </u>	+59.7%	+37
	Preliminary Protective Order	PP	124	A	+44.2%	+38
	Bond Forfeiture	BF	139	A	+334.4%	+107
	Other	ОТ	218	▼	-18.0%	-48
	Warrant in Debt	WD	2,061	<u> </u>	+34.8%	+532
	Garnishment	GA	2,638	A	+37.8%	+724
Civil	Unlawful Detainer	UD	2,690	▼	-12.9%	-399
	Total		7,180		-29.9%	-3,063
	Restricted Operators License	RL	20	▼	-20.0%	-5
	Show Cause	SC	26	<u> </u>	+73.3%	+11
	Other	0	42	V	-8.7%	-4
	Felony	F	49	_	+8.9%	+4
	Civil Violation	CV	93	A	+933.3%	+84
	Capias	CA	99	A	+19.3%	+16
Harric	Misdemeanor	M	2,130	▼	-15.6%	-393
Traffic	Infraction	I	4,721	▼	-37.0%	-2,776
	Total		2,996	<u> </u>	36.9%	+808
	Civil Violation	CV	31	▼	-11.4%	-4
	Show Cause	SC	235	A	+64.3%	+92
	Capias	CA	408	A	+37.4%	+111
	Felony	F	750	A	+45.6%	+235
Criminal	Misdemeanor	M	1,572	A	+31.2%	+374
					% Change	_

Category	Summary	Change	% Change	Absolute Change
Felony	799	A	+42.7%	+239
Garnishment	2,655	A	+37.9%	+729

 $[\]ensuremath{^{*}}$ Compared to same time period as previous year

 $^{^{\}star\star}$ Case Type Categories are defined in the 2017 Virginia Judicial Workload Assessment

The data reported reflect the case management system. The case types reported may not necessitate judicial involvement.

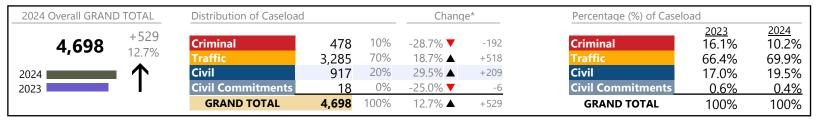
Pet	ersburg
District: 11	FIPS: 730

Other Protective Orders	3,962 223	A	+36.0% +50.7%	+1,049
Misdemeanor	3,722	V	-0.6%	-24
Landlord /Tenant	2,709	A	-12.6%	-390
Involuntary Civil Commitments	967	A	+55.2%	+344
Infraction/Civil Violation	4,887	A	-35.6%	-2,700
General Civil	2,164	•	+20.0%	+361

Powhatan

January 2024 thru November 2024 Dispositions (Compared to January 2023 thru November 2023)

District: 11 FIPS: 145



Dispositions by Division & Code

Division	Case Type Description	Code	Summary	Change	% Change	Absolute Change
Criminal	Misdemeanor	M	261	▼	-27.9%	-101
Criminal	Felony	F	125	▼	-18.8%	-29
	Show Cause	SC	45	▼	-40.0%	-30
	Capias	CA	24	▼	-45.5%	-20
	Civil Violation	CV	23	▼	-34.3%	-12
	Total		478	▼	-28.7%	-192
Traffic	Infraction	I	2,683	A	+16.3%	+376
Haine	Misdemeanor	M	545	A	+31.0%	+129
	Show Cause	SC	25	\leftrightarrow		-
	Capias	CA	23	A	+27.8%	+5
	Felony	F	8	A	+700.0%	+7
	Civil Violation	CV	1		-	+1
	Total		3,285	A	18.7%	+518
Civil	Warrant in Debt	WD	518	A	+65.5%	+205
Civii	Garnishment	GA	196	A	+11.4%	+20
	Unlawful Detainer	UD	44	▼	-33.3%	-22
	Admin License	AL	37	\leftrightarrow		-
	Protective Order	PO	29	A	+141.7%	+17
	Impoundment	IM	25	A	+4.2%	+1
	Preliminary Protective Order	PP	24	A	+166.7%	+15
	Other	OT	19	A	+46.2%	+6
	Detinue	DT	9	A	+200.0%	+6
	Show Cause	SC	5	A	+400.0%	+4
	Abstract	AJ	4	A	+33.3%	+1
	Motion for Judgment	MJ	4	▼	-42.9%	-3
	Petition-Restore Arms	PR	2	▼	-33.3%	-1
	Tenants Assertion	TA	1	\leftrightarrow		-
	Interrogatory	IN	0	▼	-100.0%	-2
	Zoning Violation	ZO	0	▼	-100.0%	-38
	Total		917	A	29.5%	+209
Civil	Temporary Detention Order	TD	11	▼	-15.4%	-2
Commitments	Other	OT	3	A	+50.0%	+1
Commitments	Emergency Custody Order	EC	2	▼	-75.0%	-6
	Mental Commitment	MC	2		+100.0%	+1
	Total		18	▼	-25.0%	-6
	GRAND TOTAL		4,698	A	12.7%	+529

Category	Summary	Change	% Change	Absolute Change
Felony	133	A	-14.2%	-22
Garnishment	196	▼	+10.1%	+18
General Civil	535	A	+63.6%	+208
Infraction/Civil Violation	2,707	A	+15.6%	+365
Involuntary Civil Commitments	3	A	+50.0%	+1
Landlord /Tenant	45	▼	-32.8%	-22
Misdemeanor	806	▼	-1.2%	-10

 $[\]ensuremath{^{*}}$ Compared to same time period as previous year

^{**} Case Type Categories are defined in the 2017 Virginia Judicial Workload Assessment

The data reported reflect the case management system. The case types reported may not necessitate judicial involvement.

CPSS - GCMS C	'ASFI OAD	STATISTICS OF THE	GENERAL D	ISTRICT COLIRTS

Powhatan District: 11 FIPS: 145

Other	220	A	-15.7%	-41
Protective Orders	53		+152.4%	+32
GRAND TOTAL	4,698	A	12.7%	+529

Chesterfield

January 2024 thru November 2024 Dispositions (Compared to January 2023 thru November 2023)

District: 12 FIPS: 041



Dispositions by Division & Code

Division	Case Type Description	Code	Summary	Change	% Change	Absolute Change
Criminal	Misdemeanor	M	5,679	A	+2.3%	+130
Criminal	Felony	F	3,165	▼	-9.0%	-314
	Capias	CA	1,456	▼	-9.5%	-153
	Show Cause	SC	524	A	+26.9%	+111
	Civil Violation	CV	88	▼	-39.3%	-57
	Motion	MO	16	A	+60.0%	+6
	Restricted Operators License	RL	1	A	-	+1
	Total		10,929	▼	-2.5%	-276
Traffic	Infraction	I	17,245	▼	-18.4%	-3,884
Hanne	Misdemeanor	M	10,388	▼	-15.0%	-1,837
	Capias	CA	969	▼	-26.1%	-342
	Show Cause	SC	632	A	+6.9%	+41
	Felony	F	296	▼	-14.5%	-50
	Motion	MO	150	▼	-25.4%	-51
	Civil Violation	CV	148	▼	-31.8%	-69
	Restricted Operators License	RL	55	▼	-12.7%	-8
	Other	0	2	A	+100.0%	+1
	Total		29,885	▼	-17.2%	-6,199
Civil	Warrant in Debt	WD	14,429	A	+40.2%	+4,136
CIVII	Garnishment	GA	8,676	A	+5.4%	+446
	Unlawful Detainer	UD	6,109	▼	-11.2%	-773
	Other	OT	967	A	+6.1%	+56
	Preliminary Protective Order	PP	540	A	+2.9%	+15
	Protective Order	PO	496	▼	-5.7%	-30
	Admin License	AL	483	▼	-20.0%	-121
	Show Cause	SC	478	A	+35.8%	+126
	Motion for Judgment	MJ	206	A	+31.2%	+49
	Interrogatory	IN	177	A	+31.1%	+42
	Abstract	AJ	146	▼	-20.2%	-37
	Detinue	DT	118	A	+26.9%	+25
	Impoundment	IM	99	_	+25.3%	+20
	Bond Forfeiture	BF	71	-	-55.6%	-89
	Interrogatory-Not	IC	41	· ▼	-4.7%	-2
	Counter Claim	CC	30	<u> </u>	+25.0%	+6
	Tenants Assertion	TA	26	\Leftrightarrow	1 25.070	-
	Capias	CA	19	▼	-5.0%	-1
	Petition-Restore Arms	PR	10	Ť	-41.2%	-7
	Third Party Claim	TH		× ·	-41.270	+3
	Cross Claim	CR	3 2		_	+2
	Mechanic's Lien		2	<u> </u>	-	
		ML	l 1	A	-	+1
	Petition to Require Blood Test	ВТ			42.20/	+1
	Total		33,128		13.2%	+3,868
Civil	Temporary Detention Order	TD	292	<u> </u>	-2.3%	-7
Commitments	Emergency Custody Order	EC	106	V	-29.3%	-44
	Medical Emergency Temporary Detention Order	MT	9	A	+50.0%	+3
	Medical Emergency Custody Order	ME	2	\leftrightarrow	. 100.004	-
	Mental Commitment	MC	2	<u> </u>	+100.0%	+1
	Total		411	*	-10.3%	-47
	GRAND TOTAL		74,353	▼	-3.4%	-2,654

^{*} Compared to same time period as previous year

^{**} Case Type Categories are defined in the 2017 Virginia Judicial Workload Assessment

The data reported reflect the case management system. The case types reported may not necessitate judicial involvement.

ChesterfieldDistrict: 12 FIPS: 041

January 2024 thru November 2024 Dispositions (Compared to January 2023 thru November 2023)

Summary	Change	% Change	Absolute Change
3,461	▼	-9.5%	-364
8,853	A	+5.8%	+488
15,057	A	+39.4%	+4,259
17,483	A	-18.7%	-4,009
6,135	▼	-11.2%	-773
16,123	A	-9.6%	-1,714
6,205	A	-7.8%	-526
1,036	▼	-1.4%	-15
74,353	▼	-3.4%	-2,654
	3,461 8,853 15,057 17,483 6,135 16,123 6,205 1,036	3,461 ▼ 8,853 ▲ 15,057 ▲ 17,483 ▲ 6,135 ▼ 16,123 ▲ 6,205 ▲ 1,036 ▼	3,461

^{*} Compared to same time period as previous year

GRAND TOTAL

January 2024 thru November 2024 Dispositions (Compared to January 2023 thru November 2023)

Colonial Heights District: 12 FIPS: 570

0.7%

100%

0.7%

100%

Civil Commitments

GRAND TOTAL

2024 Overall GRAND TOTAL Distribution of Caseload Change* Percentage (%) of Caseload 2023 23.7% 2024 -583 26% Criminal 26.4% **Criminal** 4.0% ▲ +82 8,083 2,134 -6.7% 44% -475 43.5% 3,518 -11.9% **T** 46.1% Civil Civil -7.3% **▼** 2,375 29% -188 29.6% 29.4% 2024 ■ **Civil Commitments** 1%

56

100%

8,083

-3.4% **▼**

-6.7% **▼**

-583

Dispositions by Division & Code

2023

Division	Case Type Description	Code	Summary	Change	% Change	Absolute Change
Criminal	Misdemeanor	M	1,069	▼	-1.2%	-13
Criminai	Felony	F	531	A	+6.4%	+32
	Capias	CA	351	A	+4.5%	+15
	Show Cause	SC	125	A	+21.4%	+22
	Civil Violation	CV	58	A	+81.3%	+26
	Total		2,134	A	4.0%	+82
Traffic	Infraction	I	2,400	▼	-18.9%	-559
Haine	Misdemeanor	M	999	A	+5.7%	+54
	Capias	CA	73	A	+30.4%	+17
	Show Cause	SC	26	A	+73.3%	+11
	Felony	F	17	A	+88.9%	+8
	Civil Violation	CV	2	▼	-60.0%	-3
	Other	0	1	▼	-50.0%	-1
	Restricted Operators License	RL	0	▼	-100.0%	-2
	Total		3,518	▼	-11.9%	-475
Civil	Warrant in Debt	WD	922	▼	-2.5%	-24
Civii	Garnishment	GA	627	▼	-9.1%	-63
	Unlawful Detainer	UD	445	▼	-15.1%	-79
	Detinue	DT	85	A	+7.6%	+6
	Other	OT	66	▼	-27.5%	-25
	Admin License	AL	56	▼	-8.2%	-5
	Preliminary Protective Order	PP	47	A	+11.9%	+5
	Protective Order	PO	36	▼	-14.3%	-6
	Show Cause	SC	20	▼	-16.7%	-4
	Abstract	AJ	19	▼	-5.0%	-1
	Motion for Judgment	MJ	16	▼	-11.1%	-2
	Bond Forfeiture	BF	12	A	+33.3%	+3
	Interrogatory	IN	10	A	+400.0%	+8
	Impoundment	IM	9	▼	-18.2%	-2
	Tenants Assertion	TA	2	▼	-33.3%	-1
	Counter Claim	CC	1	A	-	+1
	Interrogatory-Not	IC	1	A	-	+1
	Petition-Restore Arms	PR	1	\leftrightarrow		-
	Total		2,375	▼	-7.3%	-188
Civil	Temporary Detention Order	TD	39	A	+2.6%	+1
Commitment	Emergency Custody Order	EC	17	▼	-15.0%	-3
- Communiciniem	Total		56	▼	-3.4%	-2
			0.000		6.70/	F02

Dispositions by Major Case Category**

GRAND TOTAL

Category	Summary	Change	% Change	Absolute Change
Felony	548	A	+7.9%	+40
Garnishment	637	A	-7.9%	-55
General Civil	1,027	▼	-1.9%	-20
Infraction/Civil Violation	2,461	▼	-17.9%	-537
Landlord /Tenant	447	▼	-15.2%	-80
Misdemeanor	2,068	▼	+1.9%	+39

8,083

-6.7%

-583

^{*} Compared to same time period as previous year

^{**} Case Type Categories are defined in the 2017 Virginia Judicial Workload Assessment

The data reported reflect the case management system. The case types reported may not necessitate judicial involvement.

January 2024 thru November 2024 Dispositions (Compared to January 2023 thru November 2023)

Colonial Heights

District: 12 FIPS: 570

Other	812	A	+4.0%	+31
Protective Orders	83	▼	-1.2%	-1
GRAND TOTAL	8,083	▼	-6.7%	-583

Richmond

January 2024 thru November 2024 Dispositions (Compared to January 2023 thru November 2023)

District: 13 FIPS: 760

2024 Overall GRAND TOTAL	Distribution of Caseload	d		Change*		Percentage (%) of Casel	Percentage (%) of Caseload	
81,113 +13,156	Criminal	8,938	11%	2.7% ▲	+235	Criminal	2023 12.8%	2024 11.0%
2024	Traffic Civil	29,028 40,439	36% 50%	54.5% ▲ 6.6% ▲	+10,235 +2,493	Traffic Civil	27.7% 55.8%	35.8% 49.9%
2023	Civil Commitments	2,708	3%	7.7% ▲	+193	Civil Commitments	3.7%	3.3%
	GRAND TOTAL	81,113	100%	19.4% ▲	+13,156	GRAND TOTAL	100%	100%

Dispositions by Division & Code

Division	Case Type Description	Code	Summary	Change	% Change	Absolute Change
Criminal	Misdemeanor	M	5,116	▼	+7.8%	+368
Criminal	Felony	F	2,337	▼	-4.6%	-112
	Capias	CA	1,114	A	+11.1%	+111
	Show Cause	SC	264	▼	-10.8%	-32
	Civil Violation	CV	104	▼	-48.8%	-99
	Restricted Operators License	RL	3_		-25.0%	<u>-1</u>
	Total		8,938		2.7%	+235
Traffic	Infraction	I	21,440	A	+77.0%	+9,324
Hanne	Misdemeanor	M	6,625	▼	+17.9%	+1,004
	Other	0	385	▼	-34.3%	-201
	Capias	CA	266	▼	+21.5%	+47
	Felony	F	164	A	+37.8%	+45
	Show Cause	SC	111	▼	+19.4%	+18
	Restricted Operators License	RL	33	▼	-13.2%	-5
	Civil Violation	CV	4	<u>_</u>	+300.0%	+3
	Total		29,028		54.5%	+10,235
Civil	Warrant in Debt	WD	14,324	▼	+15.2%	+1,895
Civii	Unlawful Detainer	UD	11,538	▼	-2.9%	-350
	Garnishment	GA	11,026	A	+12.5%	+1,221
	Other	OT	1,282	▼	-15.0%	-226
	Preliminary Protective Order	PP	550	A	+11.3%	+56
	Motion for Judgment	MJ	512	▼	+2.6%	+13
	Show Cause	SC	351	▼	-10.7%	-42
	Detinue	DT	215	▼	-6.1%	-14
	Interrogatory	IN	143	A	+7.5%	+10
	Protective Order	PO	133	▼	+24.3%	+26
	Abstract	AJ	119	▼	-48.0%	-110
	Tenants Assertion	TA	109	<u> </u>	+23.9%	+21
	Admin License	AL	46	V	-9.8%	-5
	Counter Claim	CC	39		-25.0%	-13
	Capias	CA	26	<u> </u>	+420.0%	+21
	Petition-Restore Arms	PR	11		+10.0%	+1
	Interrogatory-Not	IC	6	.	-70.0%	-14
	Impoundment	IM	4		-	+4
	Cross Claim	CR	2		-	+2
	Mechanic's Lien	ML TH	2		-	+2
	Third Party Claim	BF	1	_	100.00/	
	Bond Forfeiture Restricted Operators License	RL	0	<u> </u>	-100.0% -100.0%	-4 -2
		KL		<u> </u>	6.6%	
	Total		40,439			+2,493
Civil	Mental Commitment	MC	1,426	A	+4.7%	+64
Commitments	Temporary Detention Order	TD	1,143	A	+9.3%	+97
	Emergency Custody Order	EC	139		+29.9%	+32
	Total		2,708	A	7.7%	+193
	GRAND TOTAL		81,113	A	19.4%	+13,156

 $[\]ensuremath{^{*}}$ Compared to same time period as previous year

^{**} Case Type Categories are defined in the 2017 Virginia Judicial Workload Assessment

The data reported reflect the case management system. The case types reported may not necessitate judicial involvement.

RichmondDistrict: 13 FIPS: 760

Dispositions by Major Case Category**				
Category	Summary	Change	% Change	Absolute Change
Felony	2,501	A	-2.6%	-67
Garnishment	11,169	A	+12.4%	+1,231
General Civil	15,554	A	+11.9%	+1,648
Infraction/Civil Violation	21,933	A	+69.9%	+9,027
Landlord /Tenant	11,647	A	-2.7%	-329
Misdemeanor	11,777	▼	+13.1%	+1,364
Other	5,849	A	+3.5%	+200
Protective Orders	683	▼	+13.6%	+82
GRAND TOTAL	81,113	A	19.4%	+13,156

^{*} Compared to same time period as previous year

Henrico

January 2024 thru November 2024 Dispositions (Compared to January 2023 thru November 2023)

District: 14 FIPS: 087

2024 Overall GRAND TOTAL Distribution of Caseload		d Change*		Percentage (%) of Caseload					
100,675	+9,079	Criminal	12,442	12%	1.7% ▲	+202	Criminal	<u>2023</u> 13.4%	2024 12.4%
100,010	9.9%	Traffic	52,124	52%	12.7% ▲	+5,879	Traffic	50.5%	51.8%
2024	lack	Civil	35,065	35%	9.7% ▲	+3,087	Civil	34.9%	34.8%
2023		Civil Commitments	1,044	1%	-7.9% T	-89	Civil Commitments	1.2%	1.0%
		GRAND TOTAL	100,675	100%	9.9% ▲	+9,079	GRAND TOTAL	100%	100%

Dispositions by Division & Code

	GRAND TOTAL		100,675	A	9.9%	+9,079
	Total		1,044	▼	-7.9%	-89
	Medical Emergency Custody Order	ME	5		+400.0%	+4
	Other Medical Emergency Temporary Detention Order	OT MT	15 8	· ·	-50.0%	-30 -8
	Emergency Custody Order	EC	50 15	•	-15.3% -66.7%	-9
Commitments	Mental Commitment	MC	363	▼	-15.2%	-65
Civil	Temporary Detention Order	TD	603	A	+3.3%	+19
	Total		35,065	A	9.7%	+3,087
	Third Party Claim	TH	0	▼	-100.0%	-2
	Motor Carrier	MC	0	▼	-100.0%	-1
	Emergency Substantial Risk Order	SR	1	A	-	+1
	Cross Claim	CR	1	A	-	+1
	Capias	CA	2	₹	-66.7%	-4
	Restricted Operators License	RL	4	*	+100.0%	+2
	Petition-Restore Arms	PR	26 12	▼	-39.5%	-17
	Counter Claim	CC	29 26	_	+45.0% -39.5%	+9 -17
	Interrogatory-Not Overweight	IC OC	32	A	+45.5% +45.0%	+10
	Bond Forfeiture	BF	53	V	-26.4%	-19
	Impoundment	IM	58	<u> </u>	+3.6%	+2
	Tenants Assertion	TA	59	▼	-14.5%	-10
	Interrogatory	IN	111	A	+23.3%	+21
	Show Cause	SC	116	▼	-5.7%	-7
	Detinue	DT	204	▼	-7.3%	-16
	Abstract	AJ	232	<u></u>	-27.7%	-89
	Motion for Judgment	MJ	254	<u> </u>	+2.0%	+5
	Other	OT	316		-5.7%	-19
	Protective Order	PO	339		+11.0%	+44
	Preliminary Protective Order	PP	425 416	A	+11.0%	+42
	Unlawful Detainer Admin License	UD AL	9,011	▼	-8.0% +11.0%	-787 +42
	Garnishment	GA	9,672	<u> </u>	+4.4%	+410
Civil	Warrant in Debt	WD	13,692	A	+34.0%	+3,471
	Total		52,124	<u> </u>	12.7%	+5,879
	Civil Violation	CV	2	•	-50.0%	-2
	Restricted Operators License	RL	35		-16.7%	-7
	Show Cause	SC	125	A	+15.7%	+17
	Felony	F	148	▼	-10.8%	-18
	Capias	CA	420	A	+3.7%	+15
Traffic	Misdemeanor	M	11,165	_	+16.8%	+1,605
T (C)	Infraction	I	40,229	A	+11.9%	+4,269
	Total		12,442	A	1.7%	+202
	Civil Violation	CV	150	A	+2.0%	+3
	Show Cause	SC	495	▼	-7.8%	-42
	Capias	CA	1,849	À	+12.1%	+200
Criminal	Felony	F	3,613	-	-1.4%	-53
	Misdemeanor	M	6,335	•	+1.5%	+94
	Case Type Description	Code	Summary	Change	% Change	Absolute Change

^{*} Compared to same time period as previous year

^{**} Case Type Categories are defined in the 2017 Virginia Judicial Workload Assessment

The data reported reflect the case management system. The case types reported may not necessitate judicial involvement.

January 2024 thru November 2024 Dispositions (Compared to January 2023 thru November 2023)


Henrico District: 14 FIPS: 087

Dispositions by Major Case Category**				
Category	Summary	Change	% Change	Absolute Change
Felony	3,761	▼	-1.9%	-71
Garnishment	9,783	A	+4.6%	+431
General Civil	14,232	A	+32.3%	+3,477
Infraction/Civil Violation	40,410	▼	+11.8%	+4,278
Involuntary Civil Commitments	15	▼	-66.7%	-30
Landlord /Tenant	9,070	▼	-8.1%	-797
Misdemeanor	17,539	A	+10.7%	+1,694
New to Workload Study	1	A	-	+1
Other	5,109	A	+0.2%	+8
Protective Orders	755	A	+13.2%	+88
GRAND TOTAL	100,675	A	9.9%	+9,079

Caroline

January 2024 thru November 2024 Dispositions (Compared to January 2023 thru November 2023)

District: 15 FIPS: 033



Dispositions by Division & Code

Division	Case Type Description	Code	Summary	Change	% Change	Absolute Change
Criminal	Misdemeanor	M	774	A	+18.9%	+123
Criminai	Felony	F	255	▼	-6.6%	-18
	Capias	CA	150	A	+167.9%	+94
	Civil Violation	CV	29	▼	-12.1%	-4
	Show Cause	SC	18	A	+50.0%	+6
	Total		1,226	A	19.6%	+201
Traffic	Infraction	I	5,718	A	+17.7%	+858
Hailic	Misdemeanor	M	1,262	A	+33.8%	+319
	Capias	CA	130	A	+154.9%	+79
	Felony	F	26	A	+100.0%	+13
	Show Cause	SC	13	A	+8.3%	+1
	Civil Violation	CV	3	A ,	+200.0%	+2
	Total		7,152	A	21.6%	+1,272
Civil	Warrant in Debt	WD	1,204	A	+38.6%	+335
CIVII	Garnishment	GA	436	▼	-1.8%	-8
	Unlawful Detainer	UD	121	▼	-21.4%	-33
	Other	OT	84	A	+16.7%	+12
	Preliminary Protective Order	PP	41	▼	-14.6%	-7
	Admin License	AL	33	▼	-19.5%	-8
	Protective Order	PO	22	▼	-4.3%	-1
	Show Cause	SC	19	A	+5.6%	+1
	Interrogatory	IN	16	A	+100.0%	+8
	Abstract	AJ	14	A	+40.0%	+4
	Detinue	DT	7	\leftrightarrow		-
	Capias	CA	1	A	-	+1
	Overweight	OC	1	\Leftrightarrow		-
	Petition-Restore Arms	PR	1	A	-	+1
	Counter Claim	CC	0	▼	-100.0%	-3
	Impoundment	IM	0	▼	-100.0%	-5
	Total		2,000	A	17.4%	+297
Civil	Temporary Detention Order	TD	54	A	+25.6%	+11
Commitments	Emergency Custody Order	EC	11	▼	-56.0%	-14
Commitments	Total		65	▼	-4.4%	-3
	GRAND TOTAL		10,443	A	20.4%	+1,767

Category	Summary	Change	% Change	Absolute Change
Felony	281	A	-1.7%	-5
Garnishment	452			0
General Civil	1,213	A	+38.5%	+337
Infraction/Civil Violation	5,751	A	+17.5%	+856
Landlord /Tenant	121	▼	-21.4%	-33
Misdemeanor	2,036	A	+27.7%	+442
Other	526	A	+51.1%	+178
Protective Orders	63	▼	-11.3%	-8

 $[\]ensuremath{^{*}}$ Compared to same time period as previous year

^{**} Case Type Categories are defined in the 2017 Virginia Judicial Workload Assessment

The data reported reflect the case management system. The case types reported may not necessitate judicial involvement.

Caroline
District: 15 FIPS: 033

January 2024 thru November 2024 Dispositions (Compared to January 2023 thru November 2023)

GRAND TOTAL 10,443 ▲ 20.4% +1,767

January 2024 thru November 2024 Dispositions (Compared to January 2023 thru November 2023)

Essex

District: 15 FIPS: 057



Dispositions by Division & Code

Division	Case Type Description	Code	Summary	Change	% Change	Absolute Change
Criminal	Misdemeanor	M	319	▼	-6.2%	-21
Criminai	Felony	F	82	▼	-14.6%	-14
	Capias	CA	23	▼	-14.8%	-4
	Show Cause	SC	15	A	+66.7%	+6
	Civil Violation	CV	14	A	+55.6%	+5
	Total		453	▼	-5.8%	-28
Traffic	Infraction	I	4,269	▼	-3.2%	-143
Traffic	Misdemeanor	M	584	▼	-8.8%	-56
	Show Cause	SC	8	A	+300.0%	+6
	Capias	CA	7	▼	-30.0%	-3
	Felony	F	3	▼	-75.0%	-9
	Civil Violation	CV	1	▼	-50.0%	-1
	Other	0	1	A	-	+1
	Total		4,873	▼	-4.0%	-205
Civil	Warrant in Debt	WD	346	A	+51.8%	+118
CIVII	Garnishment	GA	207	▼	-2.8%	-6
	Detinue	DT	132	▼	-2.9%	-4
	Unlawful Detainer	UD	88	▼	-20.0%	-22
	Other	OT	46	▼	-23.3%	-14
	Impoundment	IM	25	A	+4.2%	+1
	Admin License	AL	21	A	+90.9%	+10
	Protective Order	PO	16	\Leftrightarrow		-
	Abstract	AJ	9	A	+125.0%	+5
	Preliminary Protective Order	PP	4	▼	-42.9%	-3
	Show Cause	SC	4	▼	-77.8%	-14
	Counter Claim	CC	2	\Leftrightarrow		-
	Interrogatory	IN	1	A	-	+1
	Motion for Judgment	MJ	1		-	+1
	Total		902	A	8.8%	+73
Civil	Emergency Custody Order	EC	7	▼	-22.2%	-2
Commitments	Temporary Detention Order	TD	5	▼	-66.7%	-10
Commitments	Medical Emergency Temporary Detention Order	MT	0	▼	-100.0%	-1
	Total		12	▼	-52.0%	-13
	GRAND TOTAL		6,240	▼	-2.7%	-173

Dispositions by Major Case Category**

Category	Summary	Change	% Change	Absolute Change
Felony	85	▼	-21.3%	-23
Garnishment	208	A	-2.3%	-5
General Civil	493	A	+25.8%	+101
Infraction/Civil Violation	4,285	A	-3.1%	-138
Landlord /Tenant	88	▼	-20.0%	-22
Misdemeanor	903	▼	-7.9%	-77
Other	158	A	-3.7%	-6
Protective Orders	20	▼	-13.0%	-3

 $[\]ensuremath{^{*}}$ Compared to same time period as previous year

The data reported reflect the case management system. The case types reported may not necessitate judicial involvement.

^{**} Case Type Categories are defined in the 2017 Virginia Judicial Workload Assessment

January 2024 thru November 2024 Dispositions (Compared to January 2023 thru November 2023)

Dist


District: 15 FIPS: 057

Essex

GRAND TOTAL **6,240** ▼ -2.7% -173

Fredericksburg
District: 15 FIPS: 630

January 2024 thru November 2024 Dispositions (Compared to January 2023 thru November 2023)



Dispositions by Division & Code

Division	Case Type Description	Code	Summary	Change	% Change	Absolute Change
Criminal	Misdemeanor	M	1,882	A	+12.9%	+215
Criminal	Felony	F	762	A	+19.8%	+126
	Capias	CA	236	A	+2.2%	+5
	Show Cause	SC	118	A	+0.9%	+1
	Civil Violation	CV	69	A	+4.5%	+3
	Restricted Operators License	RL	1	\Leftrightarrow		-
	Total		3,068	A	12.9%	+350
Traffic	Infraction	I	4,648	▼	-17.0%	-949
Haine	Misdemeanor	M	1,258	A	+9.2%	+106
	Capias	CA	71	A	+16.4%	+10
	Felony	F	33	A	+230.0%	+23
	Show Cause	SC	14	▼	-22.2%	-4
	Restricted Operators License	RL	5	A	+25.0%	+1
	Civil Violation	CV	3	A	-	+3
	Total		6,032	▼	-11.8%	-810
Civil	Warrant in Debt	WD	3,061	A	+12.0%	+329
CIVII	Garnishment	GA	1,436	▼	-2.4%	-36
	Unlawful Detainer	UD	891	A	+10.7%	+86
	Admin License	AL	148	A	+25.4%	+30
	Other	OT	135	A	+8.0%	+10
	Bond Forfeiture	BF	133	A	+44.6%	+41
	Show Cause	SC	91	A	+51.7%	+31
	Impoundment	IM	86	A	+28.4%	+19
	Abstract	AJ	72	▼	-11.1%	-9
	Preliminary Protective Order	PP	51	▼	-21.5%	-14
	Detinue	DT	28	▼	-70.8%	-68
	Protective Order	PO	21	▼	-32.3%	-10
	Interrogatory	IN	19	A	+35.7%	+5
	Capias	CA	3	A	+200.0%	+2
	Counter Claim	CC	3	\leftrightarrow		-
	Overweight	OC	1	\Leftrightarrow		-
	Motion for Judgment	MJ	0	▼	-100.0%	-2
	Petition-Restore Arms	PR	0	▼	-100.0%	-2
	Tenants Assertion	TA	0	▼	-100.0%	-2
	Total		6,179	A	7.1%	+410
Civil	Mental Commitment	МС	605	▼	-5.2%	-33
Commitments	Other	OT	168	A	+25.4%	+34
	Emergency Custody Order	EC	147	A	+17.6%	+22
	Temporary Detention Order	TD	129	▼	-16.8%	-26
	Medical Emergency Custody Order	ME	1	A	-	+1
	Medical Emergency Temporary Detention Order	MT	1	▼	-50.0%	-1
	Petition	PT	0	▼	-100.0%	-1
	Total		1,051	▼	-0.4%	-4
	GRAND TOTAL		16,330	▼	-0.3%	-54

The data reported reflect the case management system. The case types reported may not necessitate judicial involvement.

^{*} Compared to same time period as previous year

^{**} Case Type Categories are defined in the 2017 Virginia Judicial Workload Assessment

January 2024 thru November 2024 Dispositions (Compared to January 2023 thru November 2023)

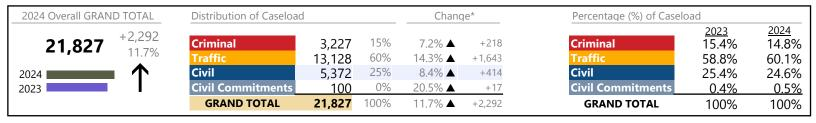
Fredericksburg
District: 15 FIPS: 630

Dispositions by Major Case Category**				
Category	Summary	Change	% Change	Absolute Change
Felony	795	A	+23.1%	+149
Garnishment	1,455	A	-2.1%	-31
General Civil	3,129	▼	+9.4%	+268
Infraction/Civil Violation	4,721	A	-16.6%	-943
Involuntary Civil Commitments	168	▼	+24.4%	+33
Landlord /Tenant	891	▼	+10.4%	+84
Misdemeanor	3,146	A	+11.4%	+322
Other	1,953	A	+4.7%	+88
Protective Orders	72	▼	-25.0%	-24
GRAND TOTAL	16,330	▼	-0.3%	-54

Hanover

January 2024 thru November 2024 Dispositions (Compared to January 2023 thru November 2023)

District: 15 FIPS: 085



Dispositions by Division & Code

Division	Case Type Description	Code	Summary	Change	% Change	Absolute Change
Criminal	Misdemeanor	M	1,753	A	+11.5%	+181
Criminai	Felony	F	951	▼	-0.7%	-7
	Capias	CA	319	A	+4.6%	+14
	Show Cause	SC	126	▼	-0.8%	-1
	Civil Violation	CV	78	A	+66.0%	+31
	Total		3,227	A	7.2%	+218
Traffic	Infraction	I	8,300	A	+7.5%	+580
Hailic	Misdemeanor	M	4,525	A	+29.8%	+1,040
	Capias	CA	196	A	+10.7%	+19
	Felony	F	53	A	+10.4%	+5
	Show Cause	SC	36	A	+63.6%	+14
	Restricted Operators License	RL	18	▼	-35.7%	-10
	Civil Violation	CV	0	▼	-100.0%	-5
	Total		13,128	A	14.3%	+1,643
Civil	Warrant in Debt	WD	2,547	A	+27.0%	+542
CIVII	Garnishment	GA	1,523	▼	-10.3%	-175
	Unlawful Detainer	UD	409	▼	-4.9%	-21
	Other	OT	153	A	+10.1%	+14
	Preliminary Protective Order	PP	122	A	+5.2%	+6
	Show Cause	SC	117	A	+62.5%	+45
	Admin License	AL	112	A	+15.5%	+15
	Protective Order	PO	96	A	+2.1%	+2
	Bond Forfeiture	BF	87	▼	-25.0%	-29
	Impoundment	IM	58	▼	-4.9%	-3
	Detinue	DT	36	A	+33.3%	+9
	Interrogatory	IN	33	A	+73.7%	+14
	Motion for Judgment	MJ	33	▼	-5.7%	-2
	Abstract	AJ	32	▼	-8.6%	-3
	Tenants Assertion	TA	5	A	+25.0%	+1
	Counter Claim	CC	4	A	+100.0%	+2
	Capias	CA	2	A	+100.0%	+1
	Petition-Restore Arms	PR	2	▼	-50.0%	-2
	Interrogatory-Not	IC	1	A	-	+1
	Mechanic's Lien	ML	0	▼	-100.0%	-1
	Petition to Require Blood Test	ВТ	0	▼	-100.0%	-1
	Third Party Claim	TH	0	V	-100.0%	-1
	Total		5,372		8.4%	+414
Civil	Temporary Detention Order	TD	71	A	+34.0%	+18
Commitments	Emergency Custody Order	EC	21	▼	-8.7%	-2
	Mental Commitment	MC	7	A	+75.0%	+3
	Other	OT	1	\leftrightarrow		-
	Petition	PT	0	<u> </u>	-100.0%	-2
	Total		100	A	20.5%	+17
	GRAND TOTAL		21,827	A	11.7%	+2,292

^{*} Compared to same time period as previous year

^{**} Case Type Categories are defined in the 2017 Virginia Judicial Workload Assessment

Hanover
District: 15 FIPS: 085

Dispositions by Major Case Category**				
Category	Summary	Change	% Change	Absolute Change
Felony	1,004	A	-0.2%	-2
Garnishment	1,556	A	-9.4%	-161
General Civil	2,642	▼	+26.1%	+547
Infraction/Civil Violation	8,378	▼	+7.8%	+606
Involuntary Civil Commitments	1	▼	-66.7%	-2
Landlord /Tenant	414	A	-4.6%	-20
Misdemeanor	6,296	A	+23.8%	+1,211
Other	1,318	A	+8.7%	+105
Protective Orders	218	A	+3.8%	+8
GRAND TOTAL	21.827	A	11.7%	+2,292

^{*} Compared to same time period as previous year

^{**} Case Type Categories are defined in the 2017 Virginia Judicial Workload Assessment

January 2024 thru November 2024 Dispositions (Compared to January 2023 thru November 2023)

King GeorgeDistrict: 15 FIPS: 099

2024 Overall GRAND TOTAL Distribution of Caseload Percentage (%) of Caseload Change* 2023 9.4% 2024 -1,860 13% Criminal Criminal 13.3% 905 10.9% 🔺 +89 6,780 -21.5% 70% 69.8% 4,733 -31.2% **T** -2,147 79.6% Civil Civil 1,107 16% 22.9% 🔺 +206 10.4% 16.3% 2024 ■ **Civil Commitments** 1% -18.6% **T** 2023 -8 **Civil Commitments** 0.5% 0.5% 35 **GRAND TOTAL** 6,780 100% -21.5% **T** -1,860 **GRAND TOTAL** 100% 100%

Dispositions by Division & Code

Division	Case Type Description	Code	Summary	Change	% Change	Absolute Change
Criminal	Misdemeanor	M	511	A	+7.4%	+35
Criminai	Felony	F	192	A	+12.9%	+22
	Capias	CA	79	A	+17.9%	+12
	Civil Violation	CV	65	▼	-12.2%	-9
	Show Cause	SC	58	A	+100.0%	+29
	Total		905	A	10.9%	+89
Traffic	Infraction	I	3,815	▼	-34.8%	-2,033
Hallic	Misdemeanor	M	842	▼	-13.6%	-132
	Capias	CA	36	A	+44.0%	+11
	Felony	F	31	A	+29.2%	+7
	Show Cause	SC	7	▼	-12.5%	-1
	Civil Violation	CV	1	\Leftrightarrow		-
	Restricted Operators License	RL	1	A	-	+1
	Total		4,733	▼	-31.2%	-2,147
Civil	Warrant in Debt	WD	472	A	+54.8%	+167
CIVII	Garnishment	GA	194	A	+3.7%	+7
	Unlawful Detainer	UD	159	▼	-4.8%	-8
	Admin License	AL	104	A	+10.6%	+10
	Other	OT	40	A	-9.1%	-4
	Protective Order	PO	22	A	+46.7%	+7
	Preliminary Protective Order	PP	21	▼	-12.5%	-3
	Show Cause	SC	20	A	+42.9%	+6
	Overweight	OC	16	A	+14.3%	+2
	Interrogatory	IN	15	A	+114.3%	+8
	Impoundment	IM	14	A	+16.7%	+2
	Abstract	AJ	12	A	+200.0%	+8
	Motion for Judgment	MJ	9	A	+80.0%	+4
	Detinue	DT	4	▼	-33.3%	-2
	Capias	CA	2	A	-	+2
	Tenants Assertion	TA	2	▼	-33.3%	-1
	Petition-Restore Arms	PR	1_	A	_	+1
	Total		1,107	A	22.9%	+206
Civil	Temporary Detention Order	TD	31	A	+3.3%	+1
Commitments	Emergency Custody Order	EC	3	▼	-76.9%	-10
	Mental Commitment	MC	1	A	-	+1
	Total		35	▼	-18.6%	-8
	GRAND TOTAL		6,780	▼	-21.5%	-1,860
						

Summary	Change	% Change	Absolute Change
223	A	+14.9%	+29
209	A	+7.7%	+15
494	A	+53.4%	+172
3,897	▼	-34.4%	-2,040
161	▼	-5.3%	-9
1,354	A	-6.6%	-96
	223 209 494 3,897 161	223 ▲ 209 ▲ 494 ▲ 3,897 ▼ 161 ▼	223

 $[\]ensuremath{^{*}}$ Compared to same time period as previous year

^{**} Case Type Categories are defined in the 2017 Virginia Judicial Workload Assessment

The data reported reflect the case management system. The case types reported may not necessitate judicial involvement.

January 2024 thru November 2024 Dispositions (Compared to January 2023 thru November 2023)


King GeorgeDistrict: 15 FIPS: 099

Other	399	A	+19.5%	+65
Protective Orders	43	A	+10.3%	+4
GRAND TOTAL	6,780	▼	-21.5%	-1,860

Lancaster

January 2024 thru November 2024 Dispositions (Compared to January 2023 thru November 2023)

District: 15 FIPS: 103



Dispositions by Division & Code

Division	Case Type Description	Code	Summary	Change	% Change	Absolute Change
Cairrinal	Misdemeanor	M	399	A	+0.3%	+1
Criminal	Felony	F	72	_	+1.4%	+1
	Capias	CA	35	_	+40.0%	+10
	Show Cause	SC	16	▼	-40.7%	-11
	Civil Violation	CV	12	A	+71.4%	+5
	Restricted Operators License	RL	1	A	_	+1
	Total	-	535	A	1.3%	+7
Traffic	Infraction	I	1,125	▼	-24.0%	-356
Hallic	Misdemeanor	M	197	▼	-23.0%	-59
	Capias	CA	10	A	+150.0%	+6
	Show Cause	SC	9	A	+50.0%	+3
	Felony	F	7	A	+16.7%	+1
	Restricted Operators License	RL	1	▼	-50.0%	-1
	Civil Violation	CV	0	▼	-100.0%	-2
	Total		1,349	▼	-23.2%	-408
Civil	Warrant in Debt	WD	299	A	+38.4%	+83
Civii	Garnishment	GA	127	A	+2.4%	+3
	Other	OT	54	A	+22.7%	+10
	Unlawful Detainer	UD	54	▼	-10.0%	-6
	Admin License	AL	28	▼	-12.5%	-4
	Preliminary Protective Order	PP	26	▼	-10.3%	-3
	Detinue	DT	24	A	+118.2%	+13
	Impoundment	IM	7	A	+133.3%	+4
	Interrogatory	IN	7	A	+16.7%	+1
	Show Cause	SC	3	▼	-62.5%	-5
	Abstract	AJ	2	\Leftrightarrow		-
	Tenants Assertion	TA	2	\leftrightarrow		-
	Capias	CA	1	A	-	+1
	Overweight	OC	0	▼	-100.0%	-1
	Protective Order	РО	0	▼	-100.0%	-3
	Total		634	A	17.2%	+93
Civil	Mental Commitment	MC	28	▼	-37.8%	-17
Commitments	Temporary Detention Order	TD	18	A	+20.0%	+3
	Emergency Custody Order	EC	8	\leftrightarrow		_
	Other	ОТ	4	▼	-33.3%	-2
	Total		58	▼	-21.6%	-16
	GRAND TOTAL		2,576	▼	-11.2%	-324

Category	Summary	Change	% Change	Absolute Change
Felony	79	A	+2.6%	+2
Garnishment	134	A	+3.1%	+4
General Civil	331	A	+42.7%	+99
Infraction/Civil Violation	1,137	▼	-23.7%	-354
Involuntary Civil Commitments	4	▼	-33.3%	-2
Landlord /Tenant	56	▼	-9.7%	-6

 $[\]ensuremath{^{*}}$ Compared to same time period as previous year

^{**} Case Type Categories are defined in the 2017 Virginia Judicial Workload Assessment

The data reported reflect the case management system. The case types reported may not necessitate judicial involvement.


	La	ancaster
District:	15	FIPS: 103

GRAND TOTAL	2 576	_	-11 2%	-32/
Protective Orders	26	▼	-18.8%	-6
Other	211	A	-1.4%	-3
Misdemeanor	598	A	-8.8%	-58

Northumberland

January 2024 thru November 2024 Dispositions (Compared to January 2023 thru November 2023)

District: 15 FIPS: 133



Dispositions by Division & Code

Division	Case Type Description	Code	Summary	Change	% Change	Absolute Change
Criminal	Misdemeanor	M	250	▼	-19.9%	-62
Criminal	Felony	F	63	▼	-53.3%	-72
	Show Cause	SC	19	A	+111.1%	+10
	Capias	CA	15	A	+25.0%	+3
	Civil Violation	CV	13	▼	-7.1%	-1
	Motion	MO	1	▼	-66.7%	-2
	Total		361	▼	-25.6%	-124
Traffic	Infraction	I	572	▼	-42.3%	-419
Haine	Misdemeanor	M	220	▼	-7.9%	-19
	Show Cause	SC	8	A	+100.0%	+4
	Capias	CA	4	A	-	+4
	Felony	F	1	▼	-80.0%	-4
	Restricted Operators License	RL	0	▼	-100.0%	-2
	Total		805	▼	-35.1%	-436
Civil	Warrant in Debt	WD	209	A	+37.5%	+57
CIVII	Garnishment	GA	84	▼	-10.6%	-10
	Other	OT	30	▼	+15.4%	+4
	Unlawful Detainer	UD	26	▼	-25.7%	-9
	Protective Order	PO	16	A	+220.0%	+11
	Preliminary Protective Order	PP	15	A	+114.3%	+8
	Admin License	AL	10	▼	-41.2%	-7
	Bond Forfeiture	BF	4	▼	-20.0%	-1
	Detinue	DT	4	A	+33.3%	+1
	Abstract	AJ	3	▼	-25.0%	-1
	Interrogatory	IN	3	▼	-57.1%	-4
	Impoundment	IM	2	▼	-71.4%	-5
	Motion for Judgment	MJ	1	\leftrightarrow		-
	Show Cause	SC	1	▼	-85.7%	-6
	Tenants Assertion	TA	1	\leftrightarrow		-
	Total		409	A	10.2%	+38
Civil	Temporary Detention Order	TD	10	A	+42.9%	+3
Commitments	Emergency Custody Order	EC	2	A	+100.0%	+1
	Total		12	A	50.0%	+4
	GRAND TOTAL		1,587	▼	-24.6%	-518

Category Summary Change % Change Absolute Change Felony 64 ▼ -54.3% -76 Garnishment 87 ▼ -13.9% -14 General Civil 214 ▼ +33.8% +54 Infraction/Civil Violation 585 ▼ -41.8% -420 Landlord /Tenant 27 ▼ -25.0% -9 Misdemeanor 470 ▼ -15.0% -83 Other 109 △ +11.2% +11 Protective Orders 31 △ +158.3% +19					
Garnishment 87 ▼ -13.9% -14 General Civil 214 ▼ +33.8% +54 Infraction/Civil Violation 585 ▼ -41.8% -420 Landlord /Tenant 27 ▼ -25.0% -9 Misdemeanor 470 ▼ -15.0% -83 Other 109 ▲ +11.2% +11	Category	Summary	Change	% Change	Absolute Change
General Civil 214 ▼ +33.8% +54 Infraction/Civil Violation 585 ▼ -41.8% -420 Landlord /Tenant 27 ▼ -25.0% -9 Misdemeanor 470 ▼ -15.0% -83 Other 109 ▲ +11.2% +11	Felony	64	▼	-54.3%	-76
Infraction/Civil Violation 585 ▼ -41.8% -420 Landlord /Tenant 27 ▼ -25.0% -9 Misdemeanor 470 ▼ -15.0% -83 Other 109 ▲ +11.2% +11	Garnishment	87	▼	-13.9%	-14
Landlord /Tenant 27 ▼ -25.0% -9 Misdemeanor 470 ▼ -15.0% -83 Other 109 ▲ +11.2% +11	General Civil	214	▼	+33.8%	+54
Misdemeanor 470 ▼ -15.0% -83 Other 109 ▲ +11.2% +11	Infraction/Civil Violation	585	▼	-41.8%	-420
Other 109 • +11.2% +11	Landlord /Tenant	27	▼	-25.0%	-9
	Misdemeanor	470	▼	-15.0%	-83
Protective Orders 31 ▲ +158.3% +19	Other	109	A	+11.2%	+11
	Protective Orders	31	A	+158.3%	+19

^{*} Compared to same time period as previous year

^{**} Case Type Categories are defined in the 2017 Virginia Judicial Workload Assessment

The data reported reflect the case management system. The case types reported may not necessitate judicial involvement.

Northumberland
District: 15 FIPS: 133

January 2024 thru November 2024 Dispositions (Compared to January 2023 thru November 2023)

GRAND TOTAL 1,587 ▼ -24.6% -518

Richmond County
District: 15 FIPS: 159

January 2024 thru November 2024 Dispositions (Compared to January 2023 thru November 2023)

2024 Overall GRAND TO	DTAL	Distribution of Caseload	aseload Change* Percentage (%) of Caselo		oad				
7 020	-235 -7.4%	Criminal Traffic	350 1,300	12% 44%	18.6% ▲ -24.6% ▼	+55 -424	Criminal Traffic	2023 9.3% 54.3%	2024 11.9% 44.2%
2024	J	Civil	1,283	44%	11.7% ▲	+134	Civil	36.2%	43.7%
2023	V	Civil Commitments	6	0%	0.0%	0	Civil Commitments	0.2%	0.2%
		GRAND TOTAL	2,939	100%	-7.4% ▼	-235	GRAND TOTAL	100%	100%

Dispositions by Division & Code

Division	Case Type Description	Code	Summary	Change	% Change	Absolute Change
Criminal	Misdemeanor	M	203	A	+26.1%	+42
Criminal	Felony	F	103	A	+58.5%	+38
	Capias	CA	24	▼	-33.3%	-12
	Show Cause	SC	13	▼	-35.0%	-7
	Civil Violation	CV	5	▼	-61.5%	-8
	Restricted Operators License	RL	2	A	_	+2
	Total		350	A	18.6%	+55
Traffic	Infraction	I	1,123	▼	-24.5%	-364
Hailic	Misdemeanor	M	174	▼	-23.7%	-54
	Felony	F	2	▼	-33.3%	-1
	Restricted Operators License	RL	1	A	-	+1
	Capias	CA	0	▼	-100.0%	-3
	Civil Violation	CV	0	▼	-100.0%	-1
	Show Cause	SC	0	▼	-100.0%	-2
	Total		1,300	▼	-24.6%	-424
Civil	Warrant in Debt	WD	1,121	A	+13.9%	+137
C.V	Garnishment	GA	72	▼	-8.9%	-7
	Unlawful Detainer	UD	33	▼	-8.3%	-3
	Other	OT	17	▼	-10.5%	-2
	Admin License	AL	16	A	+6.7%	+1
	Detinue	DT	6	A	-	+6
	Preliminary Protective Order	PP	6	A	+20.0%	+1
	Counter Claim	CC	3	A	-	+3
	Interrogatory	IN	3	A	+50.0%	+1
	Abstract	AJ	2	A	-	+2
	Show Cause	SC	2	↔	00.00/	-
	Impoundment	IM	1	▼	-80.0%	-4
	Motion for Judgment	MJ	1	_	100.00/	+1
	Protective Order	PO	0		-100.0%	-1
	Restricted Operators License	RL	0		-100.0%	-1
	Total		1,283	<u> </u>	11.7%	+134
Civil	Temporary Detention Order	TD	6	<u> </u>	+20.0%	+1
Commitments	Emergency Custody Order	EC	0	▼	-100.0%	-1
	Total		6		0.0%	0
	GRAND TOTAL		2,939	▼	-7.4%	-235

Category	Summary	Change	% Change	Absolute Change
Felony	105	A	+54.4%	+37
Garnishment	75	A	-7.4%	-6
General Civil	1,131	A	+14.1%	+140
Infraction/Civil Violation	1,128	▼	-24.9%	-373
Landlord /Tenant	33	▼	-8.3%	-3
Misdemeanor	380	A	-2.6%	-10
Other	81	_	-19.8%	-20
Protective Orders	6	\blacksquare		0

 $[\]ensuremath{^{*}}$ Compared to same time period as previous year

^{**} Case Type Categories are defined in the 2017 Virginia Judicial Workload Assessment

The data reported reflect the case management system. The case types reported may not necessitate judicial involvement.

January 2024 thru November 2024 Dispositions (Compared to January 2023 thru November 2023)


Richmond County District: 15 FIPS: 159

2,939 -7.4% -235 **GRAND TOTAL**

 ** Case Type Categories are defined in the 2017 Virginia Judicial Workload Assessment * Compared to same time period as previous year The data reported reflect the case management system. The case types reported may not necessitate judicial involvement.

SpotsylvaniaDistrict: 15 FIPS: 177

January 2024 thru November 2024 Dispositions (Compared to January 2023 thru November 2023)



Dispositions by Division & Code

Division	Case Type Description	Code	Summary	Change	% Change	Absolute Change
Criminal	Misdemeanor	M	2,207	A	+3.9%	+82
Criminai	Felony	F	928	▼	-7.4%	-74
	Capias	CA	285	▼	-9.2%	-29
	Civil Violation	CV	93	A	+6.9%	+6
	Show Cause	SC	59	▼	-1.7%	-1
	Total		3,572	▼	-0.4%	-16
Traffic	Infraction	I	10,291	A	+25.2%	+2,070
Hairie	Misdemeanor	M	2,903	A	+22.3%	+529
	Capias	CA	60	A	+42.9%	+18
	Felony	F	28	▼	-9.7%	-3
	Show Cause	SC	4	▼	-55.6%	-5
	Civil Violation	CV	2		+100.0%	+1
	Total		13,288	A	24.4%	+2,610
Civil	Warrant in Debt	WD	4,685	A	+27.7%	+1,016
CIVII	Garnishment	GA	2,043	A	+2.8%	+56
	Unlawful Detainer	UD	1,126	▼	-5.9%	-71
	Other	ОТ	243	A	+71.1%	+101
	Preliminary Protective Order	PP	186	▼	-2.1%	-4
	Admin License	AL	141	▼	-11.3%	-18
	Protective Order	PO	138	A	+8.7%	+11
	Show Cause	SC	113	A	+22.8%	+21
	Interrogatory	IN	99	A	+86.8%	+46
	Detinue	DT	65	▼	-30.9%	-29
	Motion for Judgment	MJ	61	A	+15.1%	+8
	Impoundment	IM	60	▼	-23.1%	-18
	Abstract	AJ	58	▼	-29.3%	-24
	Bond Forfeiture	BF	11	A	+175.0%	+7
	Counter Claim	CC	9	\Leftrightarrow		-
	Capias	CA	8	A	+300.0%	+6
	Tenants Assertion	TA	4	▼	-55.6%	-5
	Petition-Restore Arms	PR	3	▼	-40.0%	-2
	Overweight	OC	1	▼	-66.7%	-2
	Cross Claim	CR	0	▼	-100.0%	-1
	Restricted Operators License	RL	0	▼	-100.0%	-1
	Third Party Claim	TH	0	▼	-100.0%	-2
	Total		9,054	A	13.8%	+1,095
Civil	Temporary Detention Order	TD	214	▼	-13.7%	-34
ommitments	Emergency Custody Order	EC	82	▼	-23.4%	-25
	Mental Commitment	MC	46	▼	-31.3%	-21
	Other	ОТ	4	▼	-55.6%	-5
	Medical Emergency Custody Order	ME	1	A	-	+1
	Total		347	▼	-19.5%	-84
	GRAND TOTAL		26,261	A	15.9%	+3,605

The data reported reflect the case management system. The case types reported may not necessitate judicial involvement.

 $[\]ensuremath{^{*}}$ Compared to same time period as previous year

^{**} Case Type Categories are defined in the 2017 Virginia Judicial Workload Assessment

SpotsylvaniaDistrict: 15 FIPS: 177

Dispositions by Major Case Category**				
Category	Summary	Change	% Change	Absolute Change
Felony	956	▼	-7.5%	-77
Garnishment	2,142	A	+5.0%	+102
General Civil	4,839	A	+26.4%	+1,010
Infraction/Civil Violation	10,387	A	+25.0%	+2,075
Involuntary Civil Commitments	4	▼	-55.6%	-5
Landlord /Tenant	1,130	▼	-6.3%	-76
Misdemeanor	5,110	▼	+13.6%	+610
Other	1,369	A	-2.9%	-41
Protective Orders	324	A	+2.2%	+7
GRAND TOTAL	26,261	A	15.9%	+3,605

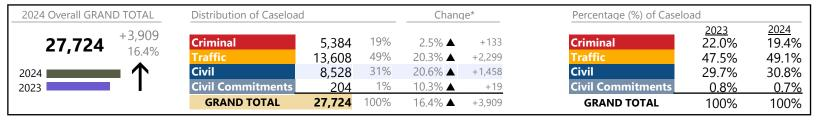
^{*} Compared to same time period as previous year

^{**} Case Type Categories are defined in the 2017 Virginia Judicial Workload Assessment

Stafford

January 2024 thru November 2024 Dispositions (Compared to January 2023 thru November 2023)

District: 15 FIPS: 179



Dispositions by Division & Code

Division	Case Type Description	Code	Summary	Change	% Change	Absolute Change
Criminal	Misdemeanor	M	2,911	A	+5.8%	+159
Criminal	Felony	F	1,472	▼	-12.8%	-217
	Capias	CA	719	A	+28.6%	+160
	Show Cause	SC	155	A	+23.0%	+29
	Civil Violation	CV	127	A	+1.6%	+2
	Total		5,384	A	2.5%	+133
Traffic	Infraction	I	10,248	A	+21.2%	+1,796
Harric	Misdemeanor	M	3,130	A	+19.9%	+519
	Felony	F	96	▼	-10.3%	-11
	Capias	CA	95	A	+4.4%	+4
	Civil Violation	CV	29	▼	-21.6%	-8
	Show Cause	SC	10	▼	-9.1%	-1
	Total		13,608	A	20.3%	+2,299
Civil	Warrant in Debt	WD	3,777	A	+36.5%	+1,009
CIVII	Garnishment	GA	2,026	A	+18.1%	+310
	Unlawful Detainer	UD	1,178	A	+9.4%	+101
	Admin License	AL	304	▼	-1.3%	-4
	Impoundment	IM	263	A	+7.8%	+19
	Other	ОТ	230	▼	-4.6%	-11
	Show Cause	SC	205	▼	-6.4%	-14
	Preliminary Protective Order	PP	158	A	+21.5%	+28
	Interrogatory	IN	84	▼	-30.0%	-36
	Bond Forfeiture	BF	76	A	+100.0%	+38
	Abstract	AJ	73	▼	-34.2%	-38
	Motion for Judgment	MJ	62	A	+106.7%	+32
	Protective Order	PO	42	A	+16.7%	+6
	Tenants Assertion	TA	15	A	+87.5%	+7
	Detinue	DT	12	▼	-20.0%	-3
	Capias	CA	5	\leftrightarrow		-
	Zoning Violation	ZO	5	A	-	+5
	Counter Claim	CC	4	\Leftrightarrow		-
	Petition to Require Blood Test	BT	3	A	-	+3
	Overweight	OC	2	A	-	+2
	Restricted Operators License	RL	2	A	-	+2
	Attachment	AT	1	A	-	+1
	Petition-Restore Arms	PR	1	A	-	+1
	Total		8,528	A	20.6%	+1,458
Civil	Temporary Detention Order	TD	128	A	+36.2%	+34
Commitments	Emergency Custody Order	EC	75	▼	-16.7%	-15
commitments	Mental Commitment	MC	1	A	_	+1
	Medical Emergency Temporary Detention Order	MT	0	▼	-100.0%	-1
	Total		204	A	10.3%	+19
	GRAND TOTAL		27,724	A	16.4%	+3,909

^{*} Compared to same time period as previous year

^{**} Case Type Categories are defined in the 2017 Virginia Judicial Workload Assessment

Stafford District: 15 FIPS: 179

Dispositions by Major Case Category**				
Category	Summary	Change	% Change	Absolute Change
Felony	1,568	▼	-12.7%	-228
Garnishment	2,110	▼	+14.9%	+274
General Civil	3,908	A	+36.1%	+1,037
Infraction/Civil Violation	10,406	A	+20.8%	+1,792
Landlord /Tenant	1,193	A	+10.0%	+108
Misdemeanor	6,048	A	+12.8%	+685
Other	2,291	A	+9.9%	+207
Protective Orders	200	A	+20.5%	+34
GRAND TOTAL	27,724	A	16.4%	+3,909

^{*} Compared to same time period as previous year

^{**} Case Type Categories are defined in the 2017 Virginia Judicial Workload Assessment

Westmoreland

January 2024 thru November 2024 Dispositions (Compared to January 2023 thru November 2023)

District: 15 FIPS: 193

2024 Overall GRAND	TOTAL	Distribution of Caseload	stribution of Caseload		Change* Percentage (%) of Caseload		Change*		
4,708	-34 -0.7%	Criminal Traffic	536 3,225	11% 69%	-2.0% ▼ -6.5% ▼	-11 -224	Criminal Traffic	<u>2023</u> 11.5% 72.7%	2024 11.4% 68.5%
2024		Civil Civil Commitments	904	19% 1%	26.4% ▲ 38.7% ▲	+189	Civil Civil Commitments	15.1%	19.2%
2023	•	GRAND TOTAL	4,708	100%	-0.7% ▼	-34	GRAND TOTAL	<u>0.7%</u> 100%	<u>0.9%</u> 100%

Dispositions by Division & Code

Division	Case Type Description	Code	Summary	Change	% Change	Absolute Change
Criminal	Misdemeanor	M	388	▼	-1.0%	-4
	Felony	F	106	▼	-5.4%	-6
	Capias	CA	28	A	+33.3%	+7
	Show Cause	SC	8	▼	-11.1%	-1
	Civil Violation	CV	6	▼	-53.8%	-7
	Total		536	▼	-2.0%	-11
Traffic	Infraction	I	2,640	▼	-9.7%	-283
	Misdemeanor	M	519	A	+13.8%	+63
	Capias	CA	29	▼	-12.1%	-4
	Show Cause	SC	18	▼	-18.2%	-4
	Felony	F	13	A	+44.4%	+4
	Civil Violation	CV	6	\Leftrightarrow		-
	Total		3,225	▼	-6.5%	-224
Civil	Warrant in Debt	WD	478	A	+79.0%	+211
	Garnishment	GA	145	▼	-23.3%	-44
	Unlawful Detainer	UD	93	A	+5.7%	+5
	Other	OT	54	A	+35.0%	+14
	Impoundment	IM	47	▼	-25.4%	-16
	Admin License	AL	42	A	+27.3%	+9
	Protective Order	PO	24	A	+60.0%	+9
	Preliminary Protective Order	PP	7	A	+75.0%	+3
	Interrogatory	IN	6	A	+100.0%	+3
	Show Cause	SC	3	A	+200.0%	+2
	Detinue	DT	2	▼	-33.3%	-1
	Abstract	AJ	1	▼	-83.3%	-5
	Motion for Judgment	MJ	1	▼	-50.0%	-1
	Tenants Assertion	TA	1	A	-	+1
	Petition-Restore Arms	PR	0	▼	-100.0%	-1
	Total		904	A	26.4%	+189
Civil	Temporary Detention Order	TD	39	A	+39.3%	+11
ommitments	Emergency Custody Order	EC	4		+33.3%	+1
	Total		43	A	38.7%	+12
	GRAND TOTAL		4,708	▼	-0.7%	-34

Dispositions by Major Case Category**

Category	Summary	Change	% Change	Absolute Change
Felony	119	A	-1.7%	-2
Garnishment	151	A	-21.4%	-41
General Civil	493	▼	+76.7%	+214
Infraction/Civil Violation	2,652	▼	-9.9%	-290
Landlord /Tenant	94	A	+6.8%	+6
Misdemeanor	907	A	+7.0%	+59
Other	261	A	+3.2%	+8
Protective Orders	31	A	+63.2%	+12
GRAND TOTAL	4,708	▼	-0.7%	-34

^{*} Compared to same time period as previous year

The data reported reflect the case management system. The case types reported may not necessitate judicial involvement.

 $^{^{\}star\star}$ Case Type Categories are defined in the 2017 Virginia Judicial Workload Assessment

Westmoreland
District: 15 FIPS: 193

Albemarle

January 2024 thru November 2024 Dispositions (Compared to January 2023 thru November 2023)

District: 16 FIPS: 003



Dispositions by Division & Code

Division	Case Type Description	Code	C	Change	% Change	Absolute Change
			Summary	Change	% Change	
Criminal	Misdemeanor Felony	M	1,284 460	A	+7.2% -4.2%	+86
	Capias	CA		•	+11.0%	-20 +25
	Show Cause	SC	252	<u> </u>		
	Civil Violation	CV	227 96	A	+14.1% +152.6%	+28 +58
	Total	CV	2,319		8.3%	+177
					-20.2%	-1,646
Traffic	Infraction	I M	6,500	· ·	-20.2%	
	Misdemeanor		1,582	· ·		-215 -2
	Capias	CA	64	V	-3.0%	
	Show Cause	SC	60	A	+76.5%	+26
	Felony	F	29	A	+3.6%	+1
	Civil Violation	CV	4		+300.0%	+3
	Total		8,239	▼	-18.2%	-1,833
Civil	Warrant in Debt	WD	2,136	A	+23.5%	+407
G.V	Garnishment	GA	1,438	A	+26.3%	+299
	Unlawful Detainer	UD	1,082	▼	-13.2%	-165
	Other	OT	247	▼	-5.0%	-13
	Detinue	DT	195	▼	-23.5%	-60
	Protective Order	PO	124	A	+0.8%	+1
	Preliminary Protective Order	PP	118	▼	-18.1%	-26
	Interrogatory	IN	69	▼	-37.8%	-42
	Admin License	AL	59	▼	-21.3%	-16
	Abstract	AJ	55	A	+83.3%	+25
	Show Cause	SC	44	▼	-40.5%	-30
	Impoundment	IM	17	▼	-41.4%	-12
	Motion for Judgment	MJ	14	▼	-6.7%	-1
	Zoning Violation	ZO	8	A	+60.0%	+3
	Counter Claim	CC	7	▼	-61.1%	-11
	Overweight	OC	5	A	-	+5
	Tenants Assertion	TA	4	▼	-50.0%	-4
	Bond Forfeiture	BF	2	A	+100.0%	+1
	Distress Seizure	DS	1	A	-	+1
	Petition to Require Blood Test	BT	1	A	-	+1
	Petition-Restore Arms	PR	1	▼	-66.7%	-2
	Capias	CA	0		-100.0%	-2
	Total		5,627	A	6.8%	+359
Civil	Temporary Detention Order	TD	134	▼	-15.7%	-25
Commitments	Emergency Custody Order	EC	78	A	+14.7%	+10
Communents	Mental Commitment	MC	2	A	-	+2
	Medical Emergency Temporary Detention Order	MT	1	A	_	+1
	Petition	PT	0	▼	-100.0%	-1
	Total		215	▼	-5.7%	-13
	GRAND TOTAL		16,400	▼	-7.4%	-1,310

The data reported reflect the case management system. The case types reported may not necessitate judicial involvement.

 $[\]ensuremath{^{*}}$ Compared to same time period as previous year

^{**} Case Type Categories are defined in the 2017 Virginia Judicial Workload Assessment

AlbemarleDistrict: 16 FIPS: 003

January 2024 thru November 2024 Dispositions (Compared to January 2023 thru November 2023)

Dispositions by Major Case Category**				
Category	Summary	Change	% Change	Absolute Change
Felony	489	▼	-3.7%	-19
Garnishment	1,507	▼	+20.6%	+257
General Civil	2,435	A	+17.0%	+354
Infraction/Civil Violation	6,605	A	-19.3%	-1,580
Involuntary Civil Commitments	0	▼	-100.0%	-1
Landlord /Tenant	1,086	▼	-13.5%	-169
Misdemeanor	2,874	A	-4.2%	-126
Other	1,162	A	-0.1%	-1
Protective Orders	242	▼	-9.4%	-25
GRAND TOTAL	16,400	▼	-7.4%	-1,310


^{*} Compared to same time period as previous year

^{**} Case Type Categories are defined in the 2017 Virginia Judicial Workload Assessment

Charlottesville

January 2024 thru November 2024 Dispositions (Compared to January 2023 thru November 2023)

District: 16 FIPS: 540



Dispositions by Division & Code

Division	Case Type Description	Code	Summary	Change	% Change	Absolute Change
Criminal	Misdemeanor	M	961	A	+6.3%	+57
Criminai	Felony	F	268	▼	-20.7%	-70
	Capias	CA	214	A	+4.9%	+10
	Show Cause	SC	146	A	+16.8%	+21
	Civil Violation	CV	28	▼	-17.6%	-6
	Total		1,617	A	0.7%	+12
Traffic	Infraction	I	2,005	▼	-21.8%	-558
Hairic	Misdemeanor	M	419	▼	-20.5%	-108
	Show Cause	SC	28	A	+27.3%	+6
	Capias	CA	26	▼	-16.1%	-5
	Felony	F	3	A	-	+3
	Civil Violation	CV	0	▼	-100.0%	-1
	Other	0	0	▼	-100.0%	-1
	Total		2,481	▼	-21.1%	-664
Civil	Warrant in Debt	WD	1,044	A	+37.5%	+285
C.V	Garnishment	GA	426	▼	-8.2%	-38
	Unlawful Detainer	UD	347	A	+13.4%	+41
	Other	OT	219	▼	+3.8%	+8
	Protective Order	PO	88	▼	-7.4%	-7
	Preliminary Protective Order	PP	84	▼	-17.6%	-18
	Admin License	AL	43	▼	-31.7%	-20
	Interrogatory	IN	20	▼	-23.1%	-6
	Abstract	AJ	19		+1,800.0%	+18
	Motion for Judgment	MJ	15	▼	-21.1%	-4
	Show Cause	SC	11	▼	-54.2%	-13
	Impoundment	IM	10		-23.1%	-3
	Detinue	DT	6		-64.7%	-11
	Tenants Assertion	TA	5	▼	-44.4%	-4
	Counter Claim	CC	1		-66.7%	-2
	Bond Forfeiture	BF	0	▼	-100.0%	-1
	Petition-Restore Arms	PR ZO	0	*	-100.0% -100.0%	-1
	Zoning Violation Total	20	2,338	<u> </u>	10.5%	-1 +223
C: :I -	Mental Commitment	MC	319		+39.9%	+91
Civil	Temporary Detention Order	TD	192	•	-19.3%	-46
Commitments	Emergency Custody Order	EC	154	Ť	-14.4%	-26
	Other	OT	98	.	+2.1%	+2
	Medical Emergency Temporary Detention Order	MT	4		+300.0%	+3
	Medical Emergency Custody Order	ME	0	-	-100.0%	-2
	Total		767	<u> </u>	3.0%	+22
	GRAND TOTAL		7,203	▼	-5.3%	-407

Category	Summary	Change	% Change	Absolute Change
Felony	271	A	-19.8%	-67
Garnishment	446	▼	-9.0%	-44
General Civil	1,118	▼	+30.5%	+261

 $[\]ensuremath{^{*}}$ Compared to same time period as previous year

^{**} Case Type Categories are defined in the 2017 Virginia Judicial Workload Assessment

The data reported reflect the case management system. The case types reported may not necessitate judicial involvement.

January 2024 thru November 2024 Dispositions (Compared to January 2023 thru November 2023)

Charl	ottesv	ille
District: 1	6 FIPS:	540

GRAND TOTAL	7.203	▼	-5.3%	-407
Protective Orders	172	▼	-12.7%	-25
Other	1,333	A	+3.7%	+47
Misdemeanor	1,380	▼	-3.6%	-52
Landlord /Tenant	352	▼	+11.7%	+37
Involuntary Civil Commitments	98	A	+2.1%	+2
Infraction/Civil Violation	2,033	▼	-21.8%	-566
Infraction/Civil Violation	2 033	V	-21.8%	

Culpeper
District: 16 FIPS: 047

January 2024 thru November 2024 Dispositions (Compared to January 2023 thru November 2023)

2024 Overall GRAND TOTAL Distribution of Caseload Change* Percentage (%) of Caseload 2024 <u>2023</u> +1,05113% -240 13.1% Criminal 1,573 -13.2% **▼** Criminal 16.6% 11,964 9.6% 62% 7,371 9.1% ▲ +613 61.9% 61.6% Civil Civil 2,958 25% 31.8% ▲ +714 20.6% 24.7% **Civil Commitments** 1% -36.7% **T** -36 **Civil Commitments** 0.9% 0.5% 2023 62 **GRAND TOTAL** 11,964 100% 9.6% ▲ +1,051 **GRAND TOTAL** 100% 100%

Dispositions by Division & Code

Case Type Description	Code	Summary	Change	% Change	Absolute Change
Misdemeanor	M	838	▼	-4.4%	-39
Felony	F	403	▼	-25.5%	-138
Show Cause	SC	156	▼	-8.8%	-15
Capias	CA	146	▼	-15.1%	-26
Civil Violation	CV	30	▼	-42.3%	-22
Total		1,573	▼	-13.2%	-240
Infraction	I	4,747	A	+9.5%	+412
Misdemeanor	M	2,064	A	+6.3%	+122
Show Cause	SC	263	A	+15.9%	+36
Capias	CA	211	A	+17.2%	+31
Felony	F	50	A	+16.3%	+7
Civil Violation	CV	33	A	+32.0%	+8
Restricted Operators License	RL	3	▼	-50.0%	-3
Total		7,371	A	9.1%	+613
Warrant in Debt	WD	1,429	A	+68.1%	+579
Garnishment	GA	752	A	+14.5%	+95
Unlawful Detainer	UD	303	A	+4.8%	+14
Other	OT	91	A	+56.9%	+33
Admin License	AL	63	▼	-6.0%	-4
Preliminary Protective Order	PP	58	A	+45.0%	+18
Impoundment	IM		▼	-3.6%	-2
Protective Order	PO		A		+14
Detinue	DT	41	▼		-24
Show Cause	SC		A		+1
Abstract	AJ		▼	-7.4%	-2
	IN		▼		-12
			_	+23.5%	+4
			A	-	+6
		5	▼		-3
			_		+1
		1	▼	-66.7%	-2
		1	A	-	+1
		•	A	-	+1
			•		-3
	BT				-1
					+714
Temporary Detention Order	TD	47	▼	-38.2%	-29
					-5
	MT	0	▼		-1
Mental Commitment	MC	0			-1
Total		62	▼	-36.7%	-36
GRAND TOTAL		11,964	A	9.6%	+1,051
	Misdemeanor Felony Show Cause Capias Civil Violation Total Infraction Misdemeanor Show Cause Capias Felony Civil Violation Restricted Operators License Total Warrant in Debt Garnishment Unlawful Detainer Other Admin License Preliminary Protective Order Impoundment Protective Order Detinue Show Cause Abstract Interrogatory Bond Forfeiture Overweight Motion for Judgment Petition-Restore Arms Capias Restricted Operators License Zoning Violation Counter Claim Petition to Require Blood Test Total Temporary Detention Order Emergency Custody Order Medical Emergency Temporary Detention Order Mental Commitment Total	Misdemeanor Felony Felony Show Cause Capias CA Civil Violation Total Infraction Infraction Misdemeanor Moshow Cause Capias Capias Capias Capias Capias Capias Capias Capias Capias Felony Ficivil Violation CV Restricted Operators License RL Total Warrant in Debt Garnishment Garnishment Unlawful Detainer Other Admin License AL Preliminary Protective Order Impoundment Impoundment Impoundment Impoundment Impoundment Impoundment Impoundment Impoundment Interrogatory Interroga	Misdemeanor M 838 Felony F 403 Show Cause SC 156 Capias CA 146 Civil Violation CV 30 Total 1,573 Infraction I 4,747 Misdemeanor M 2,064 Show Cause SC 263 Capias CA 211 Felony F 50 Civil Violation CV 33 Restricted Operators License RL 3 Total Total 7,371 Warrant in Debt WD 1,429 Garnishment GA 752 Unlawful Detainer UD 303 Other OT 91 Admin License AL 63 Preliminary Protective Order PP 58 Impoundment IM 54 Protective Order PP 58 Impoundment IM 54	Misdemeanor	Misdemeanor

Category	Summary	Change	% Change	Absolute Change
Felony	453	▼	-22.4%	-131
Garnishment	777	▼	+12.0%	+83

^{*} Compared to same time period as previous year

^{**} Case Type Categories are defined in the 2017 Virginia Judicial Workload Assessment

The data reported reflect the case management system. The case types reported may not necessitate judicial involvement.

January 2024 thru November 2024 Dispositions (Compared to January 2023 thru November 2023)

CulpeperDistrict: 16 FIPS: 047

General Civil 1,497 +59.3% +557 Infraction/Civil Violation 4,816 +9.2% +404 Landlord /Tenant 303 +4.8% +14 Misdemeanor 2,907 +2.9% +82 Other 1,107 +0.9% +10

 GRAND TOTAL
 104
 ▲
 +44.4%
 +32

 4
 9.6%
 +1,051

Protective Orders

^{*} Compared to same time period as previous year

Fluvanna

January 2024 thru November 2024 Dispositions (Compared to January 2023 thru November 2023)

District: 16 FIPS: 065



Dispositions by Division & Code

Division	Case Type Description	Code	Summary	Change	% Change	Absolute Change
Criminal	Misdemeanor	M	255	A	+20.9%	+44
Criminal	Felony	F	91	▼	-2.2%	-2
	Show Cause	SC	53	▼	-13.1%	-8
	Capias	CA	42	▼	-4.5%	-2
	Civil Violation	CV	22	▼	-18.5%	-5
	Total		463	A	6.2%	+27
Traffic	Infraction	I	1,674	▼	-41.0%	-1,163
Hairic	Misdemeanor	M	463	A	+17.2%	+68
	Show Cause	SC	87	A	+13.0%	+10
	Capias	CA	73	A	+180.8%	+47
	Felony	F	4	\Leftrightarrow		-
	Civil Violation	CV	1	\leftrightarrow		_
	Total		2,302	▼	-31.1%	-1,038
Civil	Warrant in Debt	WD	547	A	+66.3%	+218
CIVII	Garnishment	GA	204	A	+3.6%	+7
	Impoundment	IM	44	▼	-51.6%	-47
	Other	OT	31	▼	-3.1%	-1
	Preliminary Protective Order	PP	29	A	+93.3%	+14
	Unlawful Detainer	UD	21	▼	-47.5%	-19
	Interrogatory	IN	12	▼	-14.3%	-2
	Show Cause	SC	12	A	+140.0%	+7
	Admin License	AL	11	▼	-26.7%	-4
	Protective Order	PO	11	\Leftrightarrow		-
	Detinue	DT	5	▼	-28.6%	-2
	Motion for Judgment	MJ	2	A	-	+2
	Abstract	AJ	1	A	-	+1
	Petition-Restore Arms	PR	1	A	-	+1
	Overweight	OC	0	▼	-100.0%	-1
	Tenants Assertion	TA	0	▼	-100.0%	-1
	Total		931	A	22.8%	+173
Civil	Temporary Detention Order	TD	20	▼	-44.4%	-16
Commitments	Mental Commitment	MC	18	A	+28.6%	+4
——————————————————————————————————————	Emergency Custody Order	EC	8	▼	-33.3%	-4
	Medical Emergency Custody Order	ME	1		_	+1
	Total		47	▼	-24.2%	-15

Category	Summary	Change	% Change	Absolute Change
Felony	95	▼	-2.1%	-2
Garnishment	216	▼	+2.4%	+5
General Civil	560	A	+61.8%	+214
Infraction/Civil Violation	1,697	▼	-40.8%	-1,169
Landlord /Tenant	21	▼	-48.8%	-20
Misdemeanor	718	A	+18.5%	+112
Other	396	A	-1.7%	-7

 $[\]ensuremath{^{*}}$ Compared to same time period as previous year

^{**} Case Type Categories are defined in the 2017 Virginia Judicial Workload Assessment

The data reported reflect the case management system. The case types reported may not necessitate judicial involvement.

Fluvanna District: 16 FIPS: 065

January 2024 thru November 2024 Dispositions (Compared to January 2023 thru November 2023)

 Protective Orders
 40
 ▲
 +53.8%
 +14

 GRAND TOTAL
 3,743
 ▼
 -18.6%
 -853

Goochland

January 2024 thru November 2024 Dispositions (Compared to January 2023 thru November 2023)

District: 16 FIPS: 075

2024 Overall GRANI	D TOTAL	Distribution of Caseload			Chang	je*	Percentage (%) of Caselo	oad	
6,611	+159	Criminal Traffic	478 5,341	7% 81%	7.7% ▲ -2.1% ▼	+34	Criminal Traffic	2023 6.9% 84.5%	2024 7.2% 80.8%
2024	· 1	Civil	784	12%	41.8% ▲	+231	Civil	8.6%	11.9%
2023	 	Civil Commitments	8	0%	700.0% ▲	+7	Civil Commitments	0.0%	0.1%
		GRAND TOTAL	6,611	100%	2.5% ▲	+159	GRAND TOTAL	100%	100%

Dispositions by Division & Code

Division	Case Type Description	Code	Summary	Change	% Change	Absolute Change
Criminal	Misdemeanor	M	333	A	+6.7%	+21
Cililliai	Felony	F	81	A	+35.0%	+2
	Civil Violation	CV	36	A	+20.0%	+
	Show Cause	SC	18	A	+5.9%	+
	Capias	CA	10	▼	-60.0%	-1!
	Total		478	A	7.7%	+34
Traffic	Infraction	I	4,258	▼	-1.1%	-46
Hailic	Misdemeanor	M	1,067	▼	-5.3%	-6(
	Capias	CA	. 6	▼	-14.3%	-
	Show Cause	SC	4	▼	-55.6%	-!
	Felony	F	3	▼	-50.0%	-3
	Civil Violation	CV	2	A	+100.0%	+ 1
	Other	0	1	A	-	+1
	Total		5,341	▼	-2.1%	-113
Civil	Warrant in Debt	WD	415	A	+86.9%	+193
CIVII	Garnishment	GA	141	A	+8.5%	+11
	Admin License	AL	63	A	+1.6%	+1
	Unlawful Detainer	UD	57	A	+23.9%	+11
	Other	OT	31		-3.1%	= "
	Impoundment	IM	18	A	+80.0%	+{
	Preliminary Protective Order	PP	15	A	+7.1%	+ ′
	Motion for Judgment	MJ	11	A	+57.1%	+4
	Overweight	OC	9	A	+80.0%	+4
	Protective Order	PO	7	A	+40.0%	+2
	Detinue	DT	6	A	+50.0%	+2
	Show Cause	SC	6	\leftrightarrow		
	Interrogatory	IN	3	▼	-40.0%	-2
	Abstract	AJ	1	A	-	+ 1
	Tenants Assertion	TA	1	\leftrightarrow		
	Counter Claim	CC	0	▼	-100.0%	-3
	Third Party Claim	TH	0	▼	-100.0%	-1
	Total		784	A	41.8%	+231
Civil	Emergency Custody Order	EC	5	A	+400.0%	+4
ommitments	Tanananan Datantian Ondan	TD	3	A	-	+3
	Total		8		700.0%	+7
	TOTAL		0	_	700.070	

Category	Summary	Change	% Change	Absolute Change
Felony	84	▼	+27.3%	+18
Garnishment	144	▼	+6.7%	+9
General Civil	442	A	+84.2%	+202
Infraction/Civil Violation	4,306	A	-0.8%	-34
Landlord /Tenant	58	A	+23.4%	+11
Misdemeanor	1,400	A	-2.7%	-39
Other	155	A	-6.6%	-11

^{*} Compared to same time period as previous year

^{**} Case Type Categories are defined in the 2017 Virginia Judicial Workload Assessment

The data reported reflect the case management system. The case types reported may not necessitate judicial involvement.

District: 16 FIPS: 075

Goochland

January 2024 thru November 2024 Dispositions (Compared to January 2023 thru November 2023)

 Protective Orders
 22
 ▲
 +15.8%
 +3

 GRAND TOTAL
 6,611
 ▲
 2.5%
 +15.8%

12/11/2024 1:37:28PM

GRAND TOTAL

January 2024 thru November 2024 Dispositions (Compared to January 2023 thru November 2023)

Greene District: 16 FIPS: 079

100%

100%

2024 Overall GRAND TOTAL Distribution of Caseload Change* Percentage (%) of Caseload 2023 11.7% 2024 +1,608 9% 9.1% 6.2% ▲ Criminal 550 +32 Criminal 36.3% 4,552 75% 75.4% 42.9% ▲ +1,36771.9% Civil Civil 894 15% 29.8% ▲ +205 15.6% 14.8% **Civil Commitments** 1% 2023 10.8% **Civil Commitments** 0.8% 0.7%

36.3% ▲

+4

GRAND TOTAL

+1,608

41

100%

6,037

Dispositions by Division & Code

Division	Case Type Description	Code	Summary	Change	% Change	Absolute Change
Cuiroireal	Misdemeanor	M	354	A	+17.2%	+52
Criminal	Felony	F	87	▼	-13.0%	-13
	Civil Violation	CV	44	A	+10.0%	+4
	Capias	CA	37	▼	-17.8%	-8
	Show Cause	SC	26	▼	-7.1%	-2
	Restricted Operators License	RL	2	▼	-33.3%	-1
	Total		550	A	6.2%	+32
Traffic	Infraction	I	4,018	A	+46.2%	+1,270
Harric	Misdemeanor	M	518	A	+26.3%	+108
	Felony	F	6	\leftrightarrow		-
	Capias	CA	5	▼	-44.4%	-4
	Show Cause	SC	3	▼	-57.1%	-4
	Civil Violation	CV	1	▼	-75.0%	-3
	Restricted Operators License	RL	1	\leftrightarrow		
	Total		4,552	A	42.9%	+1,367
Civil	Warrant in Debt	WD	362	A	+61.6%	+138
Civii	Garnishment	GA	223	A	+7.7%	+16
	Unlawful Detainer	UD	76	▼	-7.3%	-6
	Other	ОТ	44	_	+69.2%	+18
	Admin License	AL	43	▼	-17.3%	-9
	Preliminary Protective Order	PP	39	A	+77.3%	+17
	Protective Order	PO	34	A	+70.0%	+14
	Impoundment	IM	20	A	+100.0%	+10
	Interrogatory	IN	16	A	+128.6%	+9
	Show Cause	SC	15	↔	10.007	-
	Abstract	AJ	11	<u> </u>	+10.0%	+1
	Tenants Assertion	TA	5	<u> </u>	+150.0%	+3
	Motion for Judgment	MJ	4	•	-20.0%	-1
	Detinue	DT	1	_	- - -	+1
	Zoning Violation	ZO	1	<u> </u>	-50.0%	-1
	Counter Claim	CC OC	0	*	-100.0% -100.0%	-2 -1
	Overweight	PR	0	<u> </u>	-100.0%	-1 -2
	Petition-Restore Arms Total	PK	<u>U_</u>	•	29.8%	+205
			894			
Civil	Temporary Detention Order	TD	28	V	-6.7%	-2
Commitmen	ts Emergency Custody Order	EC	13		+85.7%	+6
	Total		41	A	10.8%	+4
	GRAND TOTAL		6,037	A	36.3%	+1,608

Category	Summary	Change	% Change	Absolute Change
Felony	93	▼	-12.3%	-13
Garnishment	239	A	+11.7%	+25
General Civil	379	A	+62.0%	+145
Infraction/Civil Violation	4,063	▼	+45.5%	+1,270
Landlord /Tenant	81	A	-3.6%	-3
Misdemeanor	876	▼	+22.0%	+158

^{*} Compared to same time period as previous year

^{**} Case Type Categories are defined in the 2017 Virginia Judicial Workload Assessment

The data reported reflect the case management system. The case types reported may not necessitate judicial involvement.

January 2024 thru November 2024 Dispositions (Compared to January 2023 thru November 2023)

GreeneDistrict: 16 FIPS: 079

 Other
 233
 ▼
 -2.1%
 -5

 Protective Orders
 73
 ▲
 +73.8%
 +31

 GRAND TOTAL
 6,037
 ▲
 36.3%
 +1,608

The data reported reflect the case management system. The case types reported may not necessitate judicial involvement.

January 2024 thru November 2024 Dispositions (Compared to January 2023 thru November 2023)

Louisa District: 16 FIPS: 109

2024 Overall GRAND TOT	AL Distribution of Case	eload		Chang	je*	Percentage (%) of Casel	oad	
71/6	864 Criminal 8% Traffic	1,204 3,881	17% 54%	20.2% ▲ 5.7% ▲	+202 +210	Criminal Traffic	2023 16.0% 58.4%	2024 16.9% 54.3%
2024	Civil	1,977	28%	28.4% ▲	+437	Civil	24.5%	27.7%
2023	Civil Commitmen	ıts <u>83</u>	1%	22.1% ▲	+15	Civil Commitments	1.1%	1.2%
	GRAND TOTAL	7,145	100%	13.8% ▲	+864	GRAND TOTAL	100%	100%

Dispositions by Division & Code

Division	Case Type Description	Code	Summary	Change	% Change	Absolute Change
	Misdemeanor	M	717		+37.9%	+197
Criminal	Felony	F	264	•	-10.8%	-32
	Capias	CA	96		+21.5%	+17
	Civil Violation	CV	64	~	+56.1%	+23
	Show Cause	SC	63		-4.5%	-3
	Total	- 50	1,204	A	20.2%	+202
Traffic	Infraction	I	3,144	A	+5.2%	+155
Irailic	Misdemeanor	M	712	A	+9.5%	+62
	Felony	F	10	▼	-37.5%	-6
	Capias	CA	9	A	+12.5%	+1
	Show Cause	SC	6	▼	-14.3%	-1
	Civil Violation	CV	0	▼	-100.0%	-1
	Total		3,881	A	5.7%	+210
Civil	Warrant in Debt	WD	1,018	A	+61.8%	+389
CIVII	Garnishment	GA	393	A	+7.1%	+26
	Impoundment	IM	168	A	+7.7%	+12
	Unlawful Detainer	UD	130	▼	-17.2%	-27
	Other	OT	92	A	+22.7%	+17
	Admin License	AL	57	A	+1.8%	+1
	Preliminary Protective Order	PP	34	A	+21.4%	+6
	Protective Order	PO	17	A	+41.7%	+5
	Show Cause	SC	17	A	+54.5%	+6
	Detinue	DT	13	A	+44.4%	+4
	Motion for Judgment	MJ	11	A	+10.0%	+1
	Abstract	AJ	9	▼	-47.1%	-8
	Interrogatory	IN	9	A	+28.6%	+2
	Counter Claim	СС	6	<u> </u>	+200.0%	+4
	Tenants Assertion	TA	2	▼	-33.3%	-1
	Capias	CA	1		-	+1
	Overweight	ОС	0	<u>▼</u>	-100.0%	-1
	Total		1,977		28.4%	+437
Civil	Temporary Detention Order	TD	69	<u> </u>	+30.2%	+16
Commitments	Emergency Custody Order	EC	14	<u></u>	-6.7%	
	Total		83	A	22.1%	+15
	GRAND TOTAL		7,145	A	13.8%	+864

zispositions by major case category				
Category	Summary	Change	% Change	Absolute Change
Felony	274	▼	-12.2%	-38
Garnishment	402	A	+7.5%	+28
General Civil	1,059	A	+58.8%	+392
Infraction/Civil Violation	3,208	▼	+5.8%	+176
Landlord /Tenant	132	▼	-17.5%	-28
Misdemeanor	1,429	A	+22.1%	+259
Other	590	A	+12.2%	+64
Protective Orders	51	A	+27.5%	+11

^{*} Compared to same time period as previous year

^{**} Case Type Categories are defined in the 2017 Virginia Judicial Workload Assessment

The data reported reflect the case management system. The case types reported may not necessitate judicial involvement.

January 2024 thru November 2024 Dispositions (Compared to January 2023 thru November 2023)

Louisa
District: 16 FIPS: 109

+864

GRAND TOTAL 7,145 ▲ 13.8%

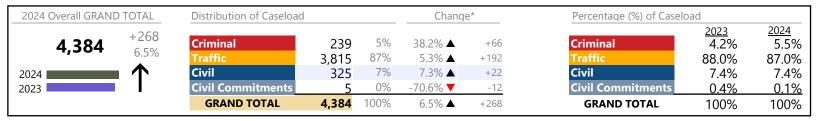
The data reported reflect the case management system. The case types reported may not necessitate judicial involvement.

12/11/2024 1:37:28PM Source: SCV-SQL-Information

Madison

January 2024 thru November 2024 Dispositions (Compared to January 2023 thru November 2023)

District: 16 FIPS: 113



Dispositions by Division & Code

Division	Case Type Description	Code	Summary	Change	% Change	Absolute Change
Criminal	Misdemeanor	M	130	A	+38.3%	+36
Criminal	Felony	F	51	A	+50.0%	+17
	Civil Violation	CV	25	A	+127.3%	+14
	Show Cause	SC	18	\Leftrightarrow		-
	Capias	CA	14	▼	-12.5%	-2
	Restricted Operators License	RL	1	A	-	+1
	Total		239	A	38.2%	+66
Traffic	Infraction	I	3,167	▼	-1.3%	-43
Hailic	Misdemeanor	M	581	A	+60.9%	+220
	Capias	CA	40	A	+90.5%	+19
	Show Cause	SC	19	▼	-32.1%	_G
	Restricted Operators License	RL	4	A	+300.0%	+3
	Felony	F	3	A	+50.0%	+1
	Civil Violation	CV	11		_	+1
	Total		3,815	A	5.3%	+192
Civil	Warrant in Debt	WD	201	A	+47.8%	+65
CIVII	Garnishment	GA	62	▼	-11.4%	3-
	Unlawful Detainer	UD	15	▼	-16.7%	-3
	Preliminary Protective Order	PP	10	A	+11.1%	+ 1
	Admin License	AL	9	▼	-47.1%	-8
	Other	OT	8	▼	-61.9%	-13
	Protective Order	PO	8	A	+60.0%	+3
	Counter Claim	CC	3	A	-	+3
	Impoundment	IM	3	▼	-66.7%	-6
	Detinue	DT	2	\Leftrightarrow		-
	Interrogatory	IN	2	▼	-71.4%	-5
	Overweight	OC	1	A	-	+1
	Show Cause	SC	1	▼	-66.7%	-2
	Abstract	AJ	0	▼	-100.0%	-1
	Capias	CA	0	▼	-100.0%	-4
	Tenants Assertion	TA	0		-100.0%	-1
	Total		325	A	7.3%	+22
Civil	Emergency Custody Order	EC	2	▼	-66.7%	-4
Commitments	Temporary Detention Order	TD	2	▼	-81.8%	-9
	Mental Commitment	MC	1	A	-	+1
	Total		5	▼	-70.6%	-12
						

Category	Summary	Change	% Change	Absolute Change
Felony	54	A	+50.0%	+18
Garnishment	64	▼	-16.9%	-13
General Civil	208	A	+45.5%	+65
Infraction/Civil Violation	3,194	A	-0.8%	-27
Landlord /Tenant	15	▼	-21.1%	-4
Misdemeanor	716	A	+57.0%	+260

^{*} Compared to same time period as previous year

^{**} Case Type Categories are defined in the 2017 Virginia Judicial Workload Assessment

The data reported reflect the case management system. The case types reported may not necessitate judicial involvement.

January 2024 thru November 2024 Dispositions (Compared to January 2023 thru November 2023)

District: 16 FIPS: 113

Other	115	A	-23.3%	-35
Protective Orders	18	A	+28.6%	+4
GRAND TOTAL	4,384	A	6.5%	+268

January 2024 thru November 2024 Dispositions (Compared to January 2023 thru November 2023)

Orange
District: 16 FIPS: 137

2024 Overall GRAND TOTAL Distribution of Caseload Change* Percentage (%) of Caseload 2024 +1,682 10% 9.9% 0.7% 🔺 +7 Criminal Criminal 993 11.8% 10,038 20.1% 66% 65.7% 6,590 21.2% +1,153 65.1% Civil Civil 2,380 24% 27.1% 🛦 +507 22.4% 23.7% **Civil Commitments** 1% 25.0% 🔺 +15 **Civil Commitments** 0.7% 2023 0.7% 75 **GRAND TOTAL** 10,038 100% 20.1% 🔺 +1,682 **GRAND TOTAL** 100% 100%

Dispositions by Division & Code

Division	Case Type Description Coo	e Summary	Change % Ch	
Criminal	Misdemeanor M	557		2.3% -13
Criminal	Felony	269		3.1% +59
	Show Cause	•		5.6% +21
	Capias	J_		1.2% -27
	Civil Violation CV			3.5% -33
	Total	993).7% +7
Traffic	Infraction I	5,141		1.4% +906
Hanne	Misdemeanor M	1,105		2.8% +125
	Other	305		2.3% +128
	Felony	17		5.6% -1
	Show Cause SC	· ·		3.3% +1
	Capias	•	-40	5.2% -6
	Civil Violation CV		\leftrightarrow	-
	Total	6,590	▲ 21	+1,153
Civil	Warrant in Debt	.,0=0		3.0% +429
CIVII	Garnishment GA			5.3% +64
	Unlawful Detainer UE	130		5.5% +12
	Detinue D1	, ,		1.5% +17
	Other 01	0 1		3.7% -14
	Admin License AL			5.9% -10
	Preliminary Protective Order PF	.5		9.5% +8
	Impoundment			2.4% +1
	Protective Order PC			2.0% +13
	Show Cause SC	= -	▲ +3`	1.3% +5
	Interrogatory		\leftrightarrow	-
	Abstract AJ).0% -9
	Motion for Judgment M.	9		3.6% +2
	Counter Claim CC	•	+100).0% +2
	Capias	-	\leftrightarrow	_
	Detinue Seizure DZ	1	A	- +1
	Petition-Restore Arms PR	•		0.0% -1
	Tenants Assertion TA	U		0.0% -1
	Third Party Claim Th	O	▼ -100	
	Zoning Violation ZO	0		0.0% -11
	Total	2,380		7.1% +507
Civil	Temporary Detention Order TD		+33	3.3% +15
Commitments	Emergency Custody Order EC		\leftrightarrow	_
Communication	Total	75	▲ 25	5.0% +15
	GRAND TOTAL	10,038	A 20	.1% +1,682

Category	Summary	Change	% Change	Absolute Change
Felony	286	A	+25.4%	+58
Garnishment	502	A	+14.6%	+64
General Civil	1,408	A	+45.9%	+443
Infraction/Civil Violation	5,483	A	+22.3%	+1,001
Landlord /Tenant	196	▼	+5.9%	+11

 $[\]ensuremath{^{*}}$ Compared to same time period as previous year

^{**} Case Type Categories are defined in the 2017 Virginia Judicial Workload Assessment

The data reported reflect the case management system. The case types reported may not necessitate judicial involvement.

CDCC	CCMC	CACELOAD	CTATICTICC	VE THE CENIEDVI	DISTRICT COURTS
CF33 -	GCIVIS	CASELUAD	21411211C2	OF THE GENERAL	- DISTRICT COOKTS

January 2024 thru November 2024 Dispositions (Compared to January 2023 thru November 2023)

Orange
District: 16 FIPS: 137

Misdemeanor	1,662	▼	+6.5%	+101
Other	414	▼	-3.9%	-17
Protective Orders	87	A	+31.8%	+21
GRAND TOTAL	10,038	A	20.1%	+1,682

Arlington

January 2024 thru November 2024 Dispositions (Compared to January 2023 thru November 2023)

District: 17 FIPS: 013



Dispositions by Division & Code

Division	Case Type Description	Code	Summary	Change	% Change	Absolute Change
Criminal	Misdemeanor	M	3,791	▼	-2.3%	-89
Criminal	Felony	F	2,055	A	+3.1%	+62
	Capias	CA	830	A	+2.6%	+21
	Civil Violation	CV	731	A	+106.5%	+377
	Show Cause	SC	145	V	-16.2%	-28
	Total		7,552	A	4.8%	+343
Traffic	Infraction	I	17,294	▼	-15.2%	-3,100
Hailic	Misdemeanor	M	3,540	▼	-9.5%	-370
	Other	0	618	A	+23.8%	+119
	Capias	CA	177	▼	-6.3%	-12
	Civil Violation	CV	97	▼	-11.0%	-12
	Felony	F	96	\leftrightarrow		-
	Show Cause	SC	87	▼	-13.0%	-13
	Total	-	21,909	▼	-13.4%	-3,388
Civil	Unlawful Detainer	UD	2,771	A	+5.5%	+144
CIVII	Warrant in Debt	WD	2,407	A	+31.2%	+573
	Garnishment	GA	1,048	A	+3.4%	+34
	Motion for Judgment	MJ	604	▼	-45.4%	-503
	Admin License	AL	279	A	+2.2%	+6
	Preliminary Protective Order	PP	164	▼	-8.4%	-15
	Protective Order	РО	130	▼	-2.3%	-3
	Other	ОТ	88	▼	-17.8%	-19
	Show Cause	SC	62	▼	-4.6%	-3
	Interrogatory	IN	36	\leftrightarrow		-
	Impoundment	IM	31	\Leftrightarrow		-
	Tenants Assertion	TA	24	\Leftrightarrow		-
	Counter Claim	CC	17	A	+41.7%	+5
	Bond Forfeiture	BF	15	A	+15.4%	+2
	Petition-Restore Arms	PR	5	<u> </u>	+150.0%	+3
	Third Party Claim	TH	4	\leftrightarrow	. 130.070	-
	Capias	CA	3	A	+50.0%	+1
	Detinue	DT	3	-	-57.1%	-4
	Petition to Require Blood Test	BT	1	<u> </u>	-	+1
	Restricted Operators License	RL	1	_	_	+1
	Overweight	OC	Ó	-	-100.0%	-1
	Total		7,693	A	3.0%	+222
Civil	Mental Commitment	MC	373	A	+13.0%	+43
	T D : (O)	TD	87	▼	-23.7%	-27
Commitments	Other	ОТ	77	▼	-21.4%	-21
	Emergency Custody Order	EC	57	▼	-25.0%	-19
	Petition	PT	27	<u> </u>	+80.0%	+12
	Medical Emergency Custody Order	ME	1	\leftrightarrow	00.070	-
	Medical Emergency Temporary Detention Order	MT	1	▼	-88.9%	-8
	Total		623	▼	-3.1%	-20

The data reported reflect the case management system. The case types reported may not necessitate judicial involvement.

^{*} Compared to same time period as previous year

^{**} Case Type Categories are defined in the 2017 Virginia Judicial Workload Assessment

ArlingtonDistrict: 17 FIPS: 013

January 2024 thru November 2024 Dispositions (Compared to January 2023 thru November 2023)


Dispositions by Major Case Category**				
Category	Summary	Change	% Change	Absolute Change
Felony	2,151	A	+3.0%	+62
Garnishment	1,084	A	+3.2%	+34
General Civil	3,040	A	+2.4%	+71
Infraction/Civil Violation	18,740	A	-12.3%	-2,617
Involuntary Civil Commitments	104	A	-8.0%	-9
Landlord /Tenant	2,795	A	+5.4%	+144
Misdemeanor	7,332	A	-5.9%	-458
Other	2,237	A	-2.3%	-52
Protective Orders	294	▼	-5.8%	-18
GRAND TOTAL	37,777	▼	-7.0%	-2,843

^{*} Compared to same time period as previous year

Falls Church

January 2024 thru November 2024 Dispositions (Compared to January 2023 thru November 2023)

District: 17 FIPS: 610



Dispositions by Division & Code

Division	Case Type Description	Code	S	Channa	0/ Change	Alexalista Classica
Division	_		Summary	Change	% Change	Absolute Change
Criminal	Misdemeanor	M	179	A	+19.3%	+29
Cililia	Capias	CA	47	A	+11.9%	+5
	Felony	F	43	▼	-21.8%	-12
	Show Cause	SC	7	A	+16.7%	+1
	Civil Violation	CV	1	▼	-50.0%	-1
	Total		277	A	8.6%	+22
Traffic	Infraction	I	1,722	▼	-5.3%	-97
Hairic	Misdemeanor	M	250	A	+31.6%	+60
	Other	0	49	▼	-27.9%	-19
	Civil Violation	CV	9	A	+50.0%	+3
	Capias	CA	5	▼	-37.5%	-3
	Felony	F	5	A	+25.0%	+1
	Show Cause	SC	4	▼	-63.6%	-7
	Total		2,044	▼	-2.9%	-62
Civil	Unlawful Detainer	UD	100	▼	-5.7%	-6
Civii	Warrant in Debt	WD	89	A	+30.9%	+21
	Garnishment	GA	42	▼	-22.2%	-12
	Admin License	AL	21	\leftrightarrow		-
	Preliminary Protective Order	PP	4	\Leftrightarrow		-
	Show Cause	SC	3	A	-	+3
	Impoundment	IM	2	A	+100.0%	+1
	Other	ОТ	2	▼	-50.0%	-2
	Tenants Assertion	TA	2	A	+100.0%	+1
	Counter Claim	CC	1	A	-	+1
	Protective Order	PO	1	▼	-80.0%	-4
	Bond Forfeiture	BF	0	▼	-100.0%	-3
	Interrogatory	IN	0	▼	-100.0%	-2
	Petition-Restore Arms	PR	0	▼	-100.0%	-1
	Total		267	▼	-1.1%	-3
	GRAND TOTAL		2,588	▼	-1.6%	-43

Category	Summary	Change	% Change	Absolute Change
Felony	48	_	-18.6%	-11
Garnishment	42	▼	-25.0%	-14
General Civil	89	▼	+29.0%	+20
Infraction/Civil Violation	1,781	▼	-6.0%	-114
Landlord /Tenant	102	A	-4.7%	-5
Misdemeanor	429	A	+26.2%	+89
Other	92	A	-4.2%	-4
Protective Orders	5	▼	-44.4%	-4
GRAND TOTAL	2,588	▼	-1.6%	-43

^{*} Compared to same time period as previous year

^{**} Case Type Categories are defined in the 2017 Virginia Judicial Workload Assessment

The data reported reflect the case management system. The case types reported may not necessitate judicial involvement.

Alexandria

January 2024 thru November 2024 Dispositions (Compared to January 2023 thru November 2023)

District: 18 FIPS: 510

2024 Overall GRAND TOTAL	Distribution of Caseload	d		Chanc	Change* Percentage (%) of Caseload		ad	
22,160 +1,118 5.3%	Criminal Traffic	4,032 9,043	18% 41%	8.8% ▲ 5.9% ▲	+325	Criminal Traffic	2023 17.6% 40.6%	2024 18.2% 40.8%
2024	Civil Civil Commitments	8,337 748	38%	3.0% ▲ 7.2% ▲	+241	Civil Civil Commitments	38.5% 3.3%	37.6% 3.4%
	GRAND TOTAL	22,160	100%	5.3% ▲	+1,118	GRAND TOTAL	100%	100%

Dispositions by Division & Code

Division	Case Type Description	Code	Summary	Change	% Change	Absolute Change
Criminal	Misdemeanor	M	2,551	A	+13.1%	+296
Criminal	Felony	F	1,019	A	+12.6%	+114
	Capias	CA	260	A	+13.0%	+30
	Show Cause	SC	132	▼	-14.3%	-22
	Civil Violation	CV	70	▼	-57.1%	-93
	Total		4,032	A	8.8%	+325
Traffic	Infraction	I	6,642	A	+15.1%	+873
Haine	Misdemeanor	M	1,487	A	+1.3%	+19
	Other	0	739	▼	-32.9%	-363
	Felony	F	58	▼	-26.6%	-21
	Show Cause	SC	47	▼	-35.6%	-26
	Civil Violation	CV	45	A	+136.8%	+26
	Capias	CA	25	▼	-19.4%	-6
	Total		9,043	A	5.9%	+502
Civil	Unlawful Detainer	UD	3,902	▼	-5.3%	-218
CIVII	Warrant in Debt	WD	2,516	A	+25.4%	+510
	Garnishment	GA	1,036	▼	-8.9%	-101
	Other	ОТ	262	▼	+15.4%	+35
	Protective Order	PO	217	A	+17.3%	+32
	Preliminary Protective Order	PP	166	▼	-2.4%	-4
	Bond Forfeiture	BF	84	▼	-15.2%	-15
	Interrogatory	IN	44	A	+10.0%	+4
	Admin License	AL	28	A	+21.7%	+5
	Tenants Assertion	TA	22	\leftrightarrow		-
	Abstract	AJ	18	▼	-37.9%	-11
	Motion for Judgment	MJ	17	▼	-5.6%	-1
	Counter Claim	CC	15	▼	-6.3%	-1
	Detinue	DT	6	A	+100.0%	+3
	Petition-Restore Arms	PR	2	A	-	+2
	Cross Claim	CR	1	A	-	+1
	Overweight	OC	1	A	-	+1
	Restricted Operators License	RL	0	▼	-100.0%	-1
	Total		8,337	A	3.0%	+241
Civil	Temporary Detention Order	TD	320	▼	-2.4%	-8
Commitments	Mental Commitment	MC	255	A	+4.9%	+12
	Emergency Custody Order	EC	116	A	+6.4%	+7
	Petition	PT	31	A	+106.7%	+16
	Other	OT	26	A	+766.7%	+23
	Total		748	A	7.2%	+50
	GRAND TOTAL		22,160	A	5.3%	+1,118

Category	Summary	Change	% Change	Absolute Change
Felony	1,077	▼	+9.5%	+93
Garnishment	1,080	A	-8.2%	-97
General Civil	2,551	A	+24.9%	+509
Infraction/Civil Violation	7,497	A	+6.3%	+444

 $[\]ensuremath{^{*}}$ Compared to same time period as previous year

^{**} Case Type Categories are defined in the 2017 Virginia Judicial Workload Assessment

The data reported reflect the case management system. The case types reported may not necessitate judicial involvement.

Ale	xandria
District: 18	FIPS: 510

GRAND TOTAL	22,160	A	5.3%	+1,118
Protective Orders	383	A	+7.9%	+28
Other	1,553	A	+0.4%	+6
Misdemeanor	4,038	▼	+8.4%	+314
Landlord /Tenant	3,924	▼	-5.3%	-218
Involuntary Civil Commitments	57	A	+216.7%	+39

^{*} Compared to same time period as previous year

^{**} Case Type Categories are defined in the 2017 Virginia Judicial Workload Assessment

January 2024 thru November 2024 Dispositions (Compared to January 2023 thru November 2023)

Fairfax District: 19 FIPS: 059

2024 Overall GRAND TOTAL Distribution of Caseload Change* Percentage (%) of Caseload 2023 12.0% 2024 12% 12.5% 217,602 17.5% ▲ Criminal 27,100 +4,041 Criminal 71% 70.7% 153,932 11.4% ▲ +15,795 71.9% Civil Civil 32,477 15% 17.6% ▲ +4,868 14.4% 14.9% **Civil Commitments** 2% 18.9% ▲ 2023 4,093 +650 **Civil Commitments** 1.8% 1.9% **GRAND TOTAL** 100% 217,602 13.2% ▲ +25,354 100% **GRAND TOTAL** 100%

Dispositions by Division & Code

Division	Case Type Description	Code	Summary	Change	% Change	Absolute Change
Criminal	Misdemeanor	M	14,413	A	+19.1%	+2,307
Criminai	Felony	F	9,189	A	+11.5%	+951
	Capias	CA	2,545	A	+36.2%	+676
	Show Cause	SC	641	A	+4.6%	+28
	Civil Violation	CV	308	A	+38.7%	+86
	Motion	MO	4	▼	-63.6%	-7
	Total		27,100	A	17.5%	+4,041
Traffic	Infraction	I	134,872	A	+13.9%	+16,440
Hanne	Misdemeanor	M	16,555	▼	-3.0%	-520
	Capias	CA	1,062	A	+2.8%	+29
	Show Cause	SC	543	▼	-6.1%	-35
	Felony	F	373	A	+0.5%	+2
	Civil Violation	CV	346	▼	-3.1%	-11
	Motion	MO	159	▼	-41.8%	-114
	Restricted Operators License	RL	20	A	+42.9%	+6
	Other	0	2	▼	-50.0%	-2
	Total		153,932	A	11.4%	+15,795
Civil	Warrant in Debt	WD	14,613	A	+35.9%	+3,864
CIVII	Unlawful Detainer	UD	7,818	A	+8.0%	+577
	Garnishment	GA	5,764	A	+12.7%	+650
	Admin License	AL	1,214	▼	-2.6%	-33
	Other	ОТ	493	A	+22.3%	+90
	Preliminary Protective Order	PP	478	▼	-5.2%	-26
	Protective Order	PO	402	A	+11.0%	+40
	Show Cause	SC	332	A	+2.8%	+9
	Interrogatory	IN	249	▼	-7.4%	-20
	Bond Forfeiture	BF	195	▼	-28.0%	-76
	Zoning Violation	ZO	181	▼	-13.8%	-29
	Motion for Judgment	MJ	138	A	+1.5%	+2
	Impoundment	IM	125	▼	-24.2%	-40
	Counter Claim	CC	101	▼	-17.2%	-21
	Abstract	AJ	99	▼	-41.1%	-69
	Overweight	OC	88	▼	-41.7%	-63
	Detinue	DT	80	A	+40.4%	+23
	Tenants Assertion	TA	63	▼	-19.2%	-15
	Capias	CA	22	V	-18.5%	-5
	Petition-Restore Arms	PR	13	A	+160.0%	+8
	Third Party Claim	TH	6	A	+200.0%	+4
	Cross Claim	CR	3	V	-40.0%	-2
	Total		32,477	A	17.6%	+4,868
Civil	Temporary Detention Order	TD	1,817	A	+14.0%	+223
	14 1 1 6 11 11	MC	1,786	A	+24.0%	+346
Commitments	Emergency Custody Order	EC	284	<u>−</u> ▼	-7.8%	-24
	Other	OT	146	A	+131.7%	+83
	Medical Emergency Temporary Detention Order	MT	43	_	+13.2%	+5
	Petition	PT	17	<u> </u>	. 13.270	+17
	Total		4,093		18.9%	+650

^{*} Compared to same time period as previous year

^{**} Case Type Categories are defined in the 2017 Virginia Judicial Workload Assessment


January 2024 thru November 2024 Dispositions (Compared to January 2023 thru November 2023)

District: 19 FIPS: 059

Dispositions by Major Case Category**				
Category	Summary	Change	% Change	Absolute Change
Felony	9,562	A	+11.1%	+953
Garnishment	6,013	A	+11.7%	+630
General Civil	14,885	A	+35.5%	+3,903
Infraction/Civil Violation	135,616	▼	+13.8%	+16,450
Involuntary Civil Commitments	163	A	+158.7%	+100
Landlord /Tenant	7,881	▼	+7.7%	+562
Misdemeanor	31,169	A	+6.0%	+1,764
Other	11,433	A	+9.4%	+978
Protective Orders	880	A	+1.6%	+14
GRAND TOTAL	217,602	A	13.2%	+25.354

Fairfax CityDistrict: 19 FIPS: 600

January 2024 thru November 2024 Dispositions (Compared to January 2023 thru November 2023)



Dispositions by Division & Code

Division	Case Type Description	Code	Summary	Change	% Change	Absolute Change
Criminal	Misdemeanor	M	598	A	+38.4%	+166
Criminal	Capias	CA	77	A	+42.6%	+23
	Show Cause	SC	15	A	+66.7%	+6
	Civil Violation	CV	1	▼	-66.7%	-2
	Felony	F	0	▼	-100.0%	-1
	Total		691	A	38.5%	+192
Traffic	Infraction	I	3,579	▼	-2.2%	-80
Haine	Misdemeanor	M	491	A	+24.0%	+95
	Civil Violation	CV	60	▼	-46.9%	-53
	Capias	CA	31	A	+34.8%	+8
	Show Cause	SC	15	▼	-28.6%	-6
	Other	0	0		-100.0%	-2
	Total		4,176	▼	-0.9%	-38
Civil	Admin License	AL	34	A	+30.8%	+8
CIVII	Zoning Violation	ZO	5	\leftrightarrow		-
	Bond Forfeiture	BF	2	A	+100.0%	+1
	Impoundment	IM	2	A	+100.0%	+1
	Protective Order	PO	2	A	-	+2
	Total		45	A	36.4%	+12
	GRAND TOTAL		4,912	A	3.5%	+166

Category	Summary	Change	% Change	Absolute Change
Felony	0	▼	-100.0%	-1
Infraction/Civil Violation	3,640	▼	-3.6%	-137
Misdemeanor	1,094	A	+31.3%	+261
Other	176	A	+30.4%	+41
Protective Orders	2	A	-	+2
GRAND TOTAL	4,912	A	3.5%	+166

^{*} Compared to same time period as previous year

Fauquier District: 20 FIPS: 061

January 2024 thru November 2024 Dispositions (Compared to January 2023 thru November 2023)

2024 2023 9.1% 8.6% 79.5% 81.4%



Dispositions by Division & Code

Felony	Division	Case Type Description	Code	Summary	Change	% Change	Absolute Change
Felony	Criminal	Misdemeanor	M	1,134	A	+8.4%	+88
Civil Violation	Criminai	Felony	F		A	+0.2%	+1
Capias		Civil Violation	CV		A	+43.1%	+62
Restricted Operators License RL 6		Show Cause		165	A		+63
Traffic			CA	155	A	+15.7%	+21
Traffic Infraction I 15,540 ▲ +3.8% +57 Misdemeanor M 2,355 Å +2.6% +6 Civil Wolation CV 51 Å +750.0% +4 Capias CA 38 Y -9.5% -4 Felony F 36 Y -7.7% Show Cause SC 24 Å +140.0% +1 Other O 2 Å -4 +4 Total 18,046 Å 4.0% +68 Civil Warrant in Debt WD 1,199 Å +42.7% +35 Garnishment GA 546 Å +7.7% +35 -43,78% +6 Civil Warrant in Debt WD 1,199 Å +42.7% +35 -43,78% +6 Civil Warrant in Debt WD 1,199 Å +42.7% +35 -48,48 +17.0% +		Restricted Operators License	RL	-		_	+6
Misdemeanor Civil Violation CV S1 A +750.0% Felony Felony Show Cause Other Oth		Total		2,068	<u> </u>		+241
Misdemeanor	Traffic	Infraction		15,540	A		+574
Capias CA 38 Y -9.5% Felony F 36 Y -7.7%	Trairie				A		+60
Felony					A		+45
Show Cause							-4
Other Total Tot		•			▼		-3
Total					A	+140.0%	+14
Civil Warrant in Debt Garnishment WD 1,199 ▲ +42.7% +35 Garnishment GA 546 Å +7.7% +3 Unlawful Detainer UD 248 Å +37.8% +6 Admin License AL 158 Å +17.0% +2 Preliminary Protective Order PP 55 ▼ -20.3% -1 Protective Order PP 55 ▼ -20.3% -1 Protective Order PP 55 ▼ -20.3% -1 Show Cause SC 51 Å +112.5% +2 Other OT 45 ▼ -48.9% -4 Interrogatory IN 37 Å +32.1% + Abstract AJ 26 Å +4.0% + Impoundment IM 18 ▼ -51.4% -1 Zoning Violation ZO 13 Å +30.0% + <t< td=""><td></td><td></td><td>0</td><td>_</td><td></td><td></td><td>+2</td></t<>			0	_			+2
Garnishment		Total		18,046			+688
Unlawful Detainer	Civil	Warrant in Debt			A		+359
Admin License	Civii	Garnishment	GA		A		+39
Preliminary Protective Order			UD		A		+68
Protective Order			AL		A		+23
Show Cause SC 51					▼		-14
Other OT 45 V -48.9% -4 Interrogatory IN 37 A +32.1% + Abstract AJ 26 A +4.0% + Impoundment IM 18 V -51.4% -1 Zoning Violation ZO 13 A +30.0% + Detinue DT 12 V -25.0% - Tenants Assertion TA 10 A +100.0% + Coverweight OC 8 ⊕ O + Motion for Judgment MJ 6 A +200.0% + Counter Claim CC 5 A +66.7% + Capias CA 4 A - - Bond Forfeiture BF 1 V -50.0% - Petition-Restore Arms PR 0 V -100.0% - Total 2,497 A					•		-2
Interrogatory							+27
Abstract				45			-43
Impoundment							+9
Zoning Violation ZO							+1
Detinue							-19
Tenants Assertion							+3
Overweight OC 8 → Motion for Judgment MJ 6 ▲ +200.0% + Counter Claim CC 5 ▲ +66.7% + Capias CA 4 ▲ + + Bond Forfeiture BF 1 ▼ -50.0% - Petition-Restore Arms PR 0 ▼ -100.0% - Restricted Operators License RL 0 ▼ -100.0% - Total 2,497 A 22.5% +45 Civil Temporary Detention Order TD 56 ▼ -11.1% - Emergency Custody Order EC 24 ▼ -20.0% - Total 80 ▼ -14.0% -1							-4
Motion for Judgment						+100.0%	+5
Counter Claim							-
Capias CA 4 ▲ - + Bond Forfeiture BF 1 ▼ -50.0% - Petition-Restore Arms PR 0 ▼ -100.0% - Restricted Operators License RL 0 ▼ -100.0% - Total 2,497 ▲ 22.5% +45 Civil Temporary Detention Order TD 56 ▼ -11.1% - Emergency Custody Order EC 24 ▼ -20.0% - Total 80 ▼ -14.0% -1							+4
Bond Forfeiture						+66.7%	+2
Petition-Restore Arms PR 0 ▼ -100.0%				4		-	+4
Restricted Operators License RL 0 ▼ -100.0% -1				1			-1
Civil Commitments Temporary Detention Order TD 56 ▼ -11.1% 11.1% Emergency Custody Order EC 24 ▼ -20.0% 14.0% -1							-2
Civil Commitments Temporary Detention Order TD 56 ▼ -11.1% 11.1% 12.0% 12.0% 14.0% <td></td> <td>KL</td> <td></td> <td></td> <td></td> <td>-1</td>			KL				-1
Emergency Custody Order EC 24 ▼ -20.0% - Total 80 ▼ -14.0% -1				•			
Total 80 ▼ -14.0% -1							-7
	Commitments		EC		· · · · · · · · · · · · · · · · · · ·		-6
GRAND TOTAL 22,691 ▲ 6.4% +1,37		lotal		80		-14.0%	-13
		GRAND TOTAL		22,691	A	6.4%	+1,374

Category	Summary	Change	% Change	Absolute Change
Felony	438	V	-0.5%	-2
Garnishment	583	A	+9.0%	+48
General Civil	1,228	A	+39.7%	+349

^{*} Compared to same time period as previous year

^{**} Case Type Categories are defined in the 2017 Virginia Judicial Workload Assessment

The data reported reflect the case management system. The case types reported may not necessitate judicial involvement.

January 2024 thru November 2024 Dispositions (Compared to January 2023 thru November 2023)


FauquierDistrict: 20 FIPS: 061

GRAND TOTAL	22,691	A	6.4%	+1,374
Protective Orders	110	▼	-12.7%	-16
Other	759	A	+12.3%	+83
Misdemeanor	3,508	A	+4.7%	+156
Landlord /Tenant	258	A	+39.5%	+73
Infraction/Civil Violation	15,807	A	+4.5%	+683
Infraction (Civil Violation	15 907		. 4 50/	

Loudoun

January 2024 thru November 2024 Dispositions (Compared to January 2023 thru November 2023)

District: 20 FIPS: 107



Dispositions by Division & Code

	GRAND TOTAL		55,634	▼	-0.1%	-29
	Total		791	▼	-5.3%	-44
	Medical Emergency Custody Order	ME	0	▼	-100.0%	-1
	Petition	PT	4	-	+100.0%	+2
	Medical Emergency Temporary Detention Order	MT	5	•	+66.7%	+2
	Other	OT	17	▼	-29.2%	-45 -7
Commitments	Emergency Custody Order	EC	84	•	-33.9%	-43
Civil	Temporary Detention Order Mental Commitment	MC	351 330	•	-3.6% +5.1%	-13 +16
		TD	15,203	<u> </u>		
	Total	IVE		<u>▼</u>	-8.2%	-1,365
	Interrogatory-Not Restricted Operators License	RL	0	•	-100.0%	- I - 1
	Cross Claim	CR IC	I	•	-100.0%	+1 -1
	Petition-Restore Arms	PR	2	A	+100.0%	+1
	Mechanic's Lien	ML	3	↔	. 100 00/	-
	Motion for Judgment	MJ	4	\leftrightarrow		-
	Third Party Claim	TH	5	A	+400.0%	+4
	Overweight	OC	7	↔	. 400 00/	- 4
	Detinue	DT	14	V	-6.7%	-1
	Tenants Assertion	TA	20	<u> </u>	+42.9%	+6
	Capias	CA	23	<u> </u>	+4.5%	+1
	Bond Forfeiture	BF	27	<u> </u>	+28.6%	+6
	Counter Claim	CC	28	A	+16.7%	+4
	Abstract	AJ	33	▼	-40.0%	-22
	Impoundment	IM	40	A	+37.9%	+11
	Other	OT	119	A	-4.8%	-6
	Protective Order	PO	180	A	+9.1%	+15
	Preliminary Protective Order	PP	200	A	+7.0%	+13
	Show Cause	SC	255	A	+11.8%	+27
	Interrogatory	IN	255	A	+5.8%	+14
	Admin License	AL	388	A	+83.9%	+177
	Unlawful Detainer	UD	1,515	A	+8.5%	+119
Civii	Garnishment	GA	2,622	▼	-39.0%	-1,679
Civil	Warrant in Debt	WD	9,462	▼	-0.6%	-54
	Total		33,485	<u> </u>	2.5%	+825
	Restricted Operators License	RL	2	▼	-50.0%	-2
	Other	0	2	A	-	+2
	Civil Violation	CV	10		-	+10
	Show Cause	SC	36	A	+24.1%	+7
	Felony	F	67	\leftrightarrow		-
	Capias	CA	106	A	+24.7%	+21
Hailic	Misdemeanor	M	4,193	A	+11.2%	+422
Traffic	Infraction	I	29,069	A	+1.3%	+365
	Total		6,155	A	9.9%	+555
	Civil Violation	CV	289	▼	-8.0%	-25
	Show Cause	SC	345	A	+20.2%	+58
	Capias	CA	513	A	+2.4%	+12
Crimina	Felony	F	1,656	A	+6.4%	+100
Criminal	Misdemeanor	M	3,352	A	+13.9%	+410
			Summary	Change	% Change	Absolute Change

^{*} Compared to same time period as previous year

^{**} Case Type Categories are defined in the 2017 Virginia Judicial Workload Assessment

The data reported reflect the case management system. The case types reported may not necessitate judicial involvement.

Loudoun District: 20 FIPS: 107

January 2024 thru November 2024 Dispositions (Compared to January 2023 thru November 2023)

Summary	Change	% Change	Absolute Change
1,723	A	+6.2%	+100
2,877	▼	-36.7%	-1,665
9,514	A	-0.5%	-48
29,377	A	+1.2%	+352
21	A	-19.2%	-5
1,535	A	+8.9%	+125
7,547	▼	+12.3%	+829
2,660	A	+10.6%	+255
380		+8.0%	+28
55,634	▼	-0.1%	-29
	1,723 2,877 9,514 29,377 21 1,535 7,547 2,660 380	1,723	1,723

 $[\]ensuremath{^{*}}$ Compared to same time period as previous year

January 2024 thru November 2024 Dispositions (Compared to January 2023 thru November 2023)

Rappahannock
District: 20 FIPS: 157

2024 Overall GRAND TOTAL Distribution of Caseload Change* Percentage (%) of Caseload 2023 6.3% 2024 +337 8% 44.9% ▲ +115 Criminal 8.4% Criminal 371 4,420 8.3% 87% 87.0% 3,844 6.0% ▲ +217 88.8% Civil Civil 201 5% 4.1% ▲ +8 4.7% 4.5% 2024 ▮ **Civil Commitments** 0% -42.9% **T** 2023 **Civil Commitments** 0.2% 0.1% -3 **GRAND TOTAL** 4,420 100% 8.3% 🛦 +337 **GRAND TOTAL** 100% 100%

Dispositions by Division & Code

Division	Case Type Description	Code	Summary	Change	% Change	Absolute Change
Criminal	Misdemeanor	M	186	A	+36.8%	+50
Criminai	Felony	F	121	A	+120.0%	+66
	Capias	CA	28	A	+12.0%	+3
	Show Cause	SC	26	▼	-3.7%	-1
	Civil Violation	CV	10	▼	-23.1%	-3
	Total		371	A	44.9%	+115
Traffic	Infraction	I	3,240	A	+3.9%	+122
Haine	Misdemeanor	M	582	A	+19.5%	+95
	Capias	CA	9	▼	-10.0%	-1
	Felony	F	8	A	+100.0%	+4
	Show Cause	SC	4	▼	-20.0%	-1
	Restricted Operators License	RL	1	▼	-50.0%	-1
	Other	0	0	▼	-100.0%	-1
	Total		3,844	A	6.0%	+217
Civil	Warrant in Debt	WD	91	A	+97.8%	+45
CIVII	Admin License	AL	40	A	+2.6%	+1
	Garnishment	GA	32	A	+3.2%	+1
	Impoundment	IM	18	▼	-48.6%	-17
	Unlawful Detainer	UD	8	▼	-27.3%	-3
	Preliminary Protective Order	PP	4	▼	-60.0%	-6
	Abstract	AJ	2	A	-	+2
	Detinue	DT	2	A	-	+2
	Protective Order	PO	2	▼	-80.0%	-8
	Counter Claim	CC	1	\leftrightarrow		-
	Other	OT	1		-90.0%	-9
	Total		201	A	4.1%	+8
Civil	Temporary Detention Order	TD	4	\leftrightarrow		
Commitments	Emergency Custody Order	EC	0	▼	-100.0%	-2
	Mental Commitment	MC	0	▼	-100.0%	-1
	Total		4	▼	-42.9%	-3
	GRAND TOTAL		4,420	A	8.3%	+337

Summary	Change	% Change	Absolute Change
129	A	+118.6%	+70
32	A	+3.2%	+1
93	A	+93.8%	+45
3,250	▼	+3.8%	+118
8	▼	-27.3%	-3
769	A	+23.0%	+144
133	_	-15.3%	-24
6	▼	-70.0%	-14
4,420	A	8.3%	+337
	129 32 93 3,250 8 769 133 6	129	129

^{*} Compared to same time period as previous year

^{**} Case Type Categories are defined in the 2017 Virginia Judicial Workload Assessment

The data reported reflect the case management system. The case types reported may not necessitate judicial involvement.

January 2024 thru November 2024 Dispositions (Compared to January 2023 thru November 2023)

Henry
District: 21 FIPS: 089

2024 Overall GRAND TOTAL Distribution of Caseload Change* Percentage (%) of Caseload 2023 15.1% 2024 +1,840 15% 14.8% ▲ 14.5% Criminal 1,644 +212 Criminal 11,314 19.4% 57% 56.9% 6,434 25.6% ▲ +1,313 54.1% Civil Civil 3,001 27% 12.3% +328 28.2% 26.5% **Civil Commitments** 2% 235 -5.2% **▼** -13 **Civil Commitments** 2023 2.6% 2.1% **GRAND TOTAL** 11,314 100% +1,840 19.4% ▲ **GRAND TOTAL** 100% 100%

Dispositions by Division & Code

Division	Case Type Description	Code	Summary	Change	% Change	Absolute Change
Criminal	Misdemeanor	M	879	A	+2.7%	+23
Criminal	Felony	F	508	A	+43.5%	+154
	Civil Violation	CV	119	A	+54.5%	+42
	Capias	CA	91	▼	-3.2%	-3
	Show Cause	SC	47	▼	-7.8%	-4
	Total		1,644	A .	14.8%	+212
Traffic	Infraction	I	4,684	A	+28.5%	+1,038
Hairic	Misdemeanor	M	1,649	A	+21.7%	+294
	Show Cause	SC	41	\leftrightarrow		-
	Felony	F	31	A	+3.3%	+1
	Capias	CA	21	▼	-47.5%	-19
	Civil Violation	CV	8	▼	-11.1%	-1
	Total		6,434	A	25.6%	+1,313
Civil	Warrant in Debt	WD	1,367	A	+57.5%	+499
CIVII	Garnishment	GA	704	▼	-7.2%	-55
	Unlawful Detainer	UD	424	▼	-9.8%	-46
	Detinue	DT	126	A	+13.5%	+15
	Other	OT	110	▼	-20.9%	-29
	Protective Order	PO	75	▼	-17.6%	-16
	Preliminary Protective Order	PP	69	▼	-21.6%	-19
	Bond Forfeiture	BF	45	\Leftrightarrow		-
	Admin License	AL	40	▼	-24.5%	-13
	Impoundment	IM	8	▼	-27.3%	-3
	Overweight	OC	8	A	+166.7%	+5
	Tenants Assertion	TA	8	A	+100.0%	+4
	Abstract	AJ	7	▼	-12.5%	-1
	Interrogatory	IN	5	▼	-64.3%	-9
	Show Cause	SC	3	A	+200.0%	+2
	Petition-Restore Arms	PR	2	\leftrightarrow		-
	Counter Claim	CC	0	▼	-100.0%	-2
	Distress Seizure	DS	0	▼	-100.0%	-1
	Motion for Judgment	MJ	0	▼	-100.0%	-1
	Petition to Require Blood Test	ВТ	0	▼	-100.0%	-1
	Third Party Claim	TH	0	▼	-100.0%	-1
	Total		3,001	A	12.3%	+328
Civil	Temporary Detention Order	TD	124	▼	-1.6%	-2
Commitments	Emergency Custody Order	EC	77	▼	-3.8%	-3
Commitments	Mental Commitment	MC	34	▼	-19.0%	-8
	Total		235	▼	-5.2%	-13
	GRAND TOTAL		11,314	A	19.4%	+1,840

Dispositions by Major Case Category**

Category	Summary	Change	% Change	Absolute Change
Felony	539	A	+40.4%	+155
Garnishment	709	▼	-8.3%	-64
General Civil	1,501	▼	+51.8%	+512
Infraction/Civil Violation	4,819	A	+29.0%	+1,084

^{*} Compared to same time period as previous year

The data reported reflect the case management system. The case types reported may not necessitate judicial involvement.

^{**} Case Type Categories are defined in the 2017 Virginia Judicial Workload Assessment

CPSS - GCMS CASELOAD STATISTICS OF THE GENERAL DISTRICT COURTS January 2024 thru November 2024 Dispositions (Compared to January 2023 thru November 2023) District:						
Landlord /Tenant	432	<u> </u>	-8.9%	-42		
Misdemeanor	2,528	A	+14.3%	+317		
Other	642	▼	-11.9%	-87		
Protective Orders	144	▼	-19.6%	-35		
GRAND TOTAL	11,314	A	19.4%	+1,840		

12/11/2024 1:37:28PM

Martinsville

January 2024 thru November 2024 Dispositions (Compared to January 2023 thru November 2023)

District: 21 FIPS: 690



Dispositions by Division & Code

Division	Case Type Description	Code	Summary	Change	% Change	Absolute Change
Criminal	Misdemeanor	M	398	▼	-19.4%	-96
Cililina	Felony	F	193	▼	-32.0%	-91
	Capias	CA	58	▼	-1.7%	-1
	Show Cause	SC	53	A	+23.3%	+10
	Civil Violation	CV	7	A	+16.7%	+1
	Total		709	▼	-20.0%	-177
	Infraction	I	1,655	▼	-25.8%	-575
Haine	Misdemeanor	M	587	▼	-15.7%	-109
	Show Cause	SC	36	▼	-2.7%	-1
	Capias	CA	26	A	+44.4%	+8
	Felony	F	12	A	+20.0%	+2
	Civil Violation	CV	7		-12.5%	-1
	Total		2,323	▼	-22.5%	-676
Civil	Warrant in Debt	WD	451	A	+87.1%	+210
CIVII	Unlawful Detainer	UD	355	A	+7.6%	+25
	Garnishment	GA	276	▼	-28.7%	-111
	Other	ОТ	49	A	+28.9%	+11
	Admin License	AL	40	A	+37.9%	+11
	Bond Forfeiture	BF	18	▼	-30.8%	-8
	Preliminary Protective Order	PP	15	\leftrightarrow		-
	Protective Order	PO	14	A	+27.3%	+3
	Impoundment	IM	11	\Leftrightarrow		-
	Detinue	DT	4	▼	-20.0%	-1
	Interrogatory	IN	4	\leftrightarrow		-
	Abstract	AJ	3	▼	-25.0%	-1
	Show Cause	SC	3	A	+200.0%	+2
	Tenants Assertion	TA	1	▼	-50.0%	-1
,	Counter Claim	СС	0	▼	-100.0%	-1
	Total		1,244	A	12.6%	+139
Civil	Emergency Custody Order	EC	82	▼	-28.7%	-33
Commitments	Temporary Detention Order	TD	67	▼	-1.5%	-1
	Mental Commitment	MC	60	A	+11.1%	+6
	Other	ОТ	1			+1
	Total		210	▼	-11.4%	-27
GRAND TOTAL			4,486	▼	-14.2%	-741

Dispositions by major case category				
Category	Summary	Change	% Change	Absolute Change
Felony	205	▼	-30.3%	-89
Garnishment	280	▼	-28.4%	-111
General Civil	458	A	+83.9%	+209
Infraction/Civil Violation	1,669	▼	-25.6%	-575
Involuntary Civil Commitments	1	A	-	+1
Landlord /Tenant	356	▼	+7.2%	+24
Misdemeanor	985	▼	-17.2%	-205
Other	503	A	+0.4%	+2

 $[\]ensuremath{^{*}}$ Compared to same time period as previous year

^{**} Case Type Categories are defined in the 2017 Virginia Judicial Workload Assessment

The data reported reflect the case management system. The case types reported may not necessitate judicial involvement.

January 2024 thru November 2024 Dispositions (Compared to January 2023 thru November 2023)

Martinsville
District: 21 FIPS: 690

 Protective Orders
 29
 ▲
 +11.5%
 +

 GRAND TOTAL
 4,486
 ▼
 -14.2%
 -74

Patrick

January 2024 thru November 2024 Dispositions (Compared to January 2023 thru November 2023)

District: 21 FIPS: 141

2024 Overall GRAND	TOTAL	Distribution of Caseload	Distribution of Caseload Change* Percenta		Percentage (%) of Caselo	entage (%) of Caseload			
3,078	+311	Criminal Traffic	488 2,089	16% 68%	5.2% ▲ 12.5% ▲	+24 +232	Criminal Traffic	2023 16.8% 67.1%	2024 15.9% 67.9%
2024	lack	Civil	481	16%	20.9% ▲	+83	Civil	14.4%	15.6%
2023	ı	Civil Commitments	20	1%	-58.3% ▼	-28	Civil Commitments	1.7%	0.6%
		GRAND TOTAL	3,078	100%	11.2% ▲	+311	GRAND TOTAL	100%	100%

Dispositions by Division & Code

Division	Case Type Description	Code	Summary	Change	% Change	Absolute Change
Criminal	Misdemeanor	M	304	A	+10.1%	+28
Criminal	Felony	F	126	A	+12.5%	+14
	Capias	CA	30	▼	-6.3%	-2
	Show Cause	SC	17	▼	-43.3%	-13
	Civil Violation	CV	11	▼	-21.4%	-3
	Total		488	A	5.2%	+24
Traffic	Infraction	I	1,642	A	+15.5%	+220
Harric	Misdemeanor	M	431	A	+2.6%	+11
	Felony	F	10	A	+42.9%	+3
	Capias	CA	3	▼	-50.0%	-3
	Show Cause	SC	3		+50.0%	+1
	Total		2,089	A	12.5%	+232
Civil	Warrant in Debt	WD	242	A	+60.3%	+91
CIVII	Garnishment	GA	92	▼	-5.2%	-5
	Other	ОТ	35	A	+94.4%	+17
	Unlawful Detainer	UD	29	▼	-46.3%	-25
	Preliminary Protective Order	PP	27	A	+58.8%	+10
	Protective Order	PO	19	A	+58.3%	+7
	Admin License	AL	12	A	+71.4%	+5
	Detinue	DT	8	A	+300.0%	+6
	Bond Forfeiture	BF	6	▼	-62.5%	-10
	Abstract	AJ	4	A	-	+4
	Impoundment	IM	3	A	-	+3
	Counter Claim	CC	2	A	-	+2
	Overweight	OC	1	▼	-93.8%	-15
	Petition-Restore Arms	PR	1	A	-	+1
	Capias	CA	0	▼	-100.0%	-2
	Interrogatory	IN	0	▼	-100.0%	-2
	Motion for Judgment	MJ	0		-100.0%	-1
	Show Cause	SC	0	<u>▼</u>	-100.0%	-3
	Total		481	A	20.9%	+83
Civil	Temporary Detention Order	TD	18	▼	-48.6%	-17
Commitments	Emergency Custody Order	EC	2	<u> </u>	-84.6%	
	Total		20	▼	-58.3%	-28
	GRAND TOTAL		3,078	A	11.2%	+311

Category	Summary	Change	% Change	Absolute Change
Felony	136	A	+14.3%	+17
Garnishment	92	▼	-7.1%	-7
General Civil	253	A	+64.3%	+99
Infraction/Civil Violation	1,654	▼	+13.9%	+202
Landlord /Tenant	29	▼	-46.3%	-25
Misdemeanor	735	A	+5.6%	+39
Other	133	_	-18.9%	-31
Protective Orders	46	A	+58.6%	+17

^{*} Compared to same time period as previous year

^{**} Case Type Categories are defined in the 2017 Virginia Judicial Workload Assessment

The data reported reflect the case management system. The case types reported may not necessitate judicial involvement.

January 2024 thru November 2024 Dispositions (Compared to January 2023 thru November 2023)


Patrick
District: 21 FIPS: 141

12/11/2024 1:37:28PM

Danville

January 2024 thru November 2024 Dispositions (Compared to January 2023 thru November 2023)

District: 22 FIPS: 590



Dispositions by Division & Code

Division	Case Type Description	Code	Summary	Change	% Change	Absolute Change
Criminal	Misdemeanor	M	2,324	A	+2.2%	+49
Criminai	Felony	F	879	A	+2.9%	+25
	Capias	CA	398	A	+3.4%	+13
	Show Cause	SC	83	▼	-7.8%	-7
	Civil Violation	CV	68	A	+9.7%	+6
	Restricted Operators License	RL	4	▼	-69.2%	-9
	Motion	MO	2	A	+100.0%	+1
	Total		3,758	A	2.1%	+78
Traffic	Infraction	I	3,256	▼	-0.2%	-7
Hairic	Misdemeanor	M	1,234	A	+3.0%	+36
	Capias	CA	62	▼	-18.4%	-14
	Felony	F	21	▼	-25.0%	-7
	Civil Violation	CV	2	A	-	+2
	Restricted Operators License	RL	2	▼	-77.8%	-7
	Other	0	1	A	-	+1
	Show Cause	SC	1	▼	-90.0%	-9
	Total		4,579	▼	-0.1%	-5
Civil	Warrant in Debt	WD	1,712	A	+45.0%	+531
CIVII	Unlawful Detainer	UD	1,040	▼	-13.4%	-161
	Garnishment	GA	875	▼	-8.9%	-85
	Detinue	DT	363	▼	-39.7%	-239
	Other	OT	300	▼	+3.1%	+9
	Preliminary Protective Order	PP	110	A	+29.4%	+25
	Protective Order	PO	109	A	+43.4%	+33
	Admin License	AL	47	▼	-9.6%	-5
	Bond Forfeiture	BF	26	▼	-38.1%	-16
	Impoundment	IM	7	▼	-22.2%	-2
	Tenants Assertion	TA	7	\leftrightarrow		-
	Abstract	AJ	6	▼	-60.0%	-9
	Interrogatory	IN	2	▼	-66.7%	-4
	Motion for Judgment	MJ	2	\leftrightarrow		-
	Counter Claim	CC	<u>-</u>	▼	-66.7%	-2
	Petition-Restore Arms	PR	1	▼	-80.0%	-4
	Mechanic's Lien	ML	Ö	▼	-100.0%	-1
	Show Cause	SC	Ö	▼	-100.0%	-4
	Total		4,608	A	1.5%	+66
Civil	Mental Commitment	МС	514	A	+8.7%	+41
Commitments	Temporary Detention Order	TD	254	A	+17.6%	+38
	Other	OT	219	A	+23.0%	+41
	Emergency Custody Order	EC	107	▼	-20.7%	-28
	Petition	PT	11	A	+37.5%	+3
	Medical Emergency Temporary Detention Order	MT	3	\Leftrightarrow		-
	Medical Emergency Custody Order	ME	0	▼	-100.0%	-1
	Total		1,108	A	9.3%	+94
	GRAND TOTAL		14,053	A	1.7%	+233

^{*} Compared to same time period as previous year

^{**} Case Type Categories are defined in the 2017 Virginia Judicial Workload Assessment

Danville District: 22 FIPS: 590

January 2024 thru November 2024 Dispositions (Compared to January 2023 thru November 2023)

Dispositions by Major Case Category**				
Category	Summary	Change	% Change	Absolute Change
Felony	900	▼	+2.0%	+18
Garnishment	877	▼	-9.2%	-89
General Civil	2,084	▼	+15.4%	+278
Infraction/Civil Violation	3,327	A	+0.1%	+2
Involuntary Civil Commitments	230	A	+23.7%	+44
Landlord /Tenant	1,047	▼	-13.3%	-161
Misdemeanor	3,564	▼	+2.0%	+69
Other	1,805	▼	+0.8%	+14
Protective Orders	219	A	+36.0%	+58
GRAND TOTAL	14,053	A	1.7%	+233

^{*} Compared to same time period as previous year

January 2024 thru November 2024 Dispositions (Compared to January 2023 thru November 2023)

Franklin County
District: 22 FIPS: 067

2024 Overall GRAND TOTAL Distribution of Caseload Percentage (%) of Caseload Change* 2024 17.2% 2023 17.3% +1,780 17% +294 Criminal 17.2% ▲ Criminal 2,006 11,659 18.0% 60.0% 60% 6,998 17.9% ▲ +1,06360.1% Civil Civil 2,474 21% 21.8% +442 20.6% 21.2% **Civil Commitments** 2% -9.5% **T** 2023 181 -19 **Civil Commitments** 2.0% 1.6% **GRAND TOTAL** 11,659 100% +1,780 18.0% ▲ **GRAND TOTAL** 100% 100%

Dispositions by Division & Code

Division	Case Type Description	Code	Summary	Change	% Change	Absolute Change
Criminal	Misdemeanor	M	1,328	A	+26.8%	+281
	Felony	CA	411	A	+2.8%	+11
	Capias Civil Violation	CV	151 64	A	+4.9%	+7 +8
	Show Cause	SC	52	A	-20.0%	-13
	Total	30	2,006	<u> </u>	17.2%	+294
Traffic	Infraction	I	5,821	A	+17.2%	+854
	Misdemeanor	M	1,097	A	+24.0%	+212
	Capias	CA F	59	A	+15.7%	+8
	Felony Civil Violation		16	¥	-42.9% -25.0%	-12 -1
	Show Cause	CV SC	3	•	-25.0%	-1 +2
	Total	30			17.9%	+1,063
			· · · · · · · · · · · · · · · · · · ·			
Civil	Warrant in Debt	WD	1,212		+55.6%	+433
	Garnishment	GA	595		-0.3%	-2
	Unlawful Detainer	UD OT	201	▼	-26.4% +14.7%	-72 +16
	Other Admin License	AL	125	× ×	+14.7%	+10
	Detinue	DT	61 61	A	+1.7%	+4
	Preliminary Protective Order	PP	61		+56.4%	+22
	Interrogatory	IN	49		+44.1%	+15
	Show Cause	SC	24	1	+100.0%	+12
	Impoundment	IM	22	_	+29.4%	+5
	Bond Forfeiture	BF	21		-4.5%	-1
	Abstract	AJ	16	À	+220.0%	+11
	Protective Order	PO	12	_	+9.1%	+1
	Counter Claim	CC	4		-33.3%	-2
	Overweight	OC	4	A	-	+4
	Petition-Restore Arms	PR	3	A	+50.0%	+1
	Capias	CA	1	A	-	+1
	Motion for Judgment	MJ	1	A	-	+1
	Tenants Assertion	TA	1	▼	-87.5%	-7
	Third Party Claim	TH	0	▼	-100.0%	-1
	Total		2,474	A	21.8%	+442
Civil	Temporary Detention Order	TD	105	A	+4.0%	+4
Commitments	Emergency Custody Order	EC	70	▼	-15.7%	-13
Commitments	Mental Commitment	MC	5	▼	-66.7%	-10
	Medical Emergency Temporary Detention Order	MT	1	A	-	+1
	Petition	PT	0	▼	-100.0%	-1
	Total		181	▼	-9.5%	-19
	GRAND TOTAL		11,659	A	18.0%	+1,780

Category	Summary	Change	% Change	Absolute Change
Felony	427	▼	-0.2%	-1
Garnishment	644	A	+2.1%	+13
General Civil	1,280	A	+51.1%	+433

^{*} Compared to same time period as previous year

^{**} Case Type Categories are defined in the 2017 Virginia Judicial Workload Assessment

The data reported reflect the case management system. The case types reported may not necessitate judicial involvement.

January 2024 thru November 2024 Dispositions (Compared to January 2023 thru November 2023)

Franklin County
District: 22 FIPS: 067

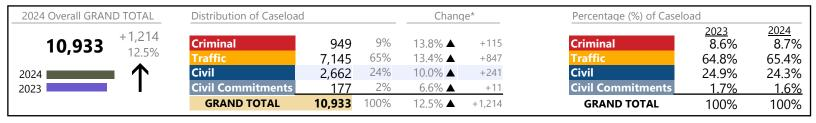
+1,780
+23
+34
+493
-79
-1
+865

* Compared to same time period as previous year

** Case Type Categories are defined in the 2017 Virginia Judicial Workload Assessment

PittsylvaniaDistrict: 22 FIPS: 143

January 2024 thru November 2024 Dispositions (Compared to January 2023 thru November 2023)



Dispositions by Division & Code

Division	Case Type Description	Code	Summary	Change	% Change	Absolute Change
Criminal	Misdemeanor	M	627	A	+16.8%	+90
Criminal	Felony	F	187	A	+5.1%	+9
	Capias	CA	79	A	+33.9%	+20
	Show Cause	SC	32	A	+18.5%	+5
	Civil Violation	CV	24	▼	-27.3%	-9
	Total		949	A	13.8%	+115
Traffic	Infraction	I	5,882	A	+9.7%	+518
Haine	Misdemeanor	M	1,219	A	+37.7%	+334
	Capias	CA	24	▼	-29.4%	-10
	Felony	F	15	A	+36.4%	+4
	Show Cause	SC	4	\Leftrightarrow		-
	Civil Violation	CV	1		_	+1
	Total		7,145	A	13.4%	+847
Civil	Warrant in Debt	WD	1,447	A	+24.1%	+281
CIVII	Garnishment	GA	692	A	+2.7%	+18
	Unlawful Detainer	UD	239	▼	-24.4%	-77
	Other	OT	111	A	+9.9%	+10
	Preliminary Protective Order	PP	41	A	+28.1%	+9
	Abstract	AJ	23	▼	-28.1%	-9
	Detinue	DT	16	A	+23.1%	+3
	Protective Order	PO	16	▼	-5.9%	-1
	Admin License	AL	14	▼	-36.4%	-8
	Interrogatory	IN	13	▼	-18.8%	-3
	Impoundment	IM	12	A	+200.0%	+8
	Bond Forfeiture	BF	11	A	+10.0%	+1
	Show Cause	SC	11	A	+175.0%	+7
	Counter Claim	CC	4	A	+300.0%	+3
	Tenants Assertion	TA	4	A	+33.3%	+1
	Overweight	OC	3	A	+50.0%	+1
	Petition-Restore Arms	PR	2	▼	-66.7%	-4
	Motion for Judgment	MJ	1	▼	-50.0%	-1
	Petition to Require Blood Test	BT	1	A	-	+1
	Third Party Claim	TH	1	A	-	+1
	Total		2,662	A	10.0%	+241
Civil	Temporary Detention Order	TD	112	A	+27.3%	+24
Commitments	Emergency Custody Order	EC	61	▼	-17.6%	-13
Committeents	Mental Commitment	MC	2	\leftrightarrow		-
	Other	OT	1	\leftrightarrow		-
	Petition	PT	1	A	-	+1
	Medical Emergency Temporary Detention Order	MT	0		-100.0%	-1
	Total		177	A	6.6%	+11
	GRAND TOTAL		10,933	A	12.5%	+1,214

Category	Summary	Change	% Change	Absolute Change
Felony	202	A	+6.9%	+13
Garnishment	705	▼	+2.2%	+15

^{*} Compared to same time period as previous year

^{**} Case Type Categories are defined in the 2017 Virginia Judicial Workload Assessment

The data reported reflect the case management system. The case types reported may not necessitate judicial involvement.

PittsylvaniaDistrict: 22 FIPS: 143


January	2024 thru	November	2024	Dispositions	(Compared to	January	2023 thru	November 2023)
---------	-----------	----------	------	--------------	--------------	---------	-----------	----------------

General Civil	1,474	▼	+23.7%	+282
Infraction/Civil Violation	5,910	A	+9.5%	+511
Involuntary Civil Commitments	2	A	+100.0%	+1
Landlord /Tenant	243	A	-23.8%	-76
Misdemeanor	1,846	A	+29.8%	+424
Other	494	A	+7.9%	+36
Protective Orders	57	A	+16.3%	+8
GRAND TOTAL	10,933	A	12.5%	+1,214

Roanoke

January 2024 thru November 2024 Dispositions (Compared to January 2023 thru November 2023)

District: 23 FIPS: 770



Dispositions by Division & Code

Division	Case Type Description	Code	Summary	Change	% Change	Absolute Change
Criminal	Misdemeanor	M	3,148	A	+3.7%	+111
Criminal	Felony	F	1,086	▼	-6.9%	-80
	Capias	CA	112		+1.8%	+2
	Show Cause	SC	104	A	+4.0%	+4
	Civil Violation	CV	23	▼	-37.8%	-14
	Motion	MO	2	▼	-71.4%	-5
	Restricted Operators License	RL	1	\leftrightarrow		
	Total		4,476	A	0.4%	+18
Traffic	Infraction	I	10,749	A	+2.5%	+260
Hailic	Misdemeanor	M	3,363	A	+7.7%	+241
	Felony	F	112	▼	-5.1%	-6
	Show Cause	SC	59	▼	-21.3%	-16
	Civil Violation	CV	36	▼	-10.0%	-4
	Capias	CA	17	A	+21.4%	+3
	Motion	MO	16	A	+33.3%	+4
	Restricted Operators License	RL	11	▼	-60.7%	-17
	Other	0	1	▼	-50.0%	-1
	Total		14,364	A	3.3%	+464
Civil	Warrant in Debt	WD	3,410	A	+12.0%	+366
CIVII	Unlawful Detainer	UD	2,413	A	+1.2%	+29
	Garnishment	GA	2,163	▼	-8.3%	-197
	Other	ОТ	445	▼	-17.4%	-94
	Detinue	DT	354	▼	-24.7%	-116
	Preliminary Protective Order	PP	315	▼	-2.5%	-8
	Protective Order	PO	276	A	+29.6%	+63
	Interrogatory	IN	190	A	+42.9%	+57
	Show Cause	SC	124	▼	-0.8%	-1
	Admin License	AL	74	A	+1.4%	+1
	Bond Forfeiture	BF	66	▼	-27.5%	-25
	Tenants Assertion	TA	44	▼	-6.4%	-3
	Abstract	AJ	38	▼	-28.3%	-15
	Counter Claim	CC	21	A	+110.0%	+11
	Impoundment	IM	13	▼	-38.1%	-8
	Capias	CA	7	▼	-53.3%	-8
	Motion for Judgment	MJ	6	A	+50.0%	+2
	Petition-Restore Arms	PR	6		+200.0%	+4
	Total		9,965	<u> </u>	0.6%	+58
Civil	Temporary Detention Order	TD	657	A	+10.8%	+64
Commitments	Mental Commitment	MC	259	▼	-22.9%	-77
Commitment	Emergency Custody Order	EC	164	▼	-22.3%	-47
	Medical Emergency Temporary Detention Order	MT	128	▼	-14.7%	-22
	Other	OT	45	▼	-6.3%	-3
	Total		1,253	▼	-6.4%	-85
	GRAND TOTAL		30,058	A	1.5%	+455

^{*} Compared to same time period as previous year

^{**} Case Type Categories are defined in the 2017 Virginia Judicial Workload Assessment

Roanoke District: 23 FIPS: 770

January 2024 thru November 2024 Dispositions (Compared to January 2023 thru November 2023)

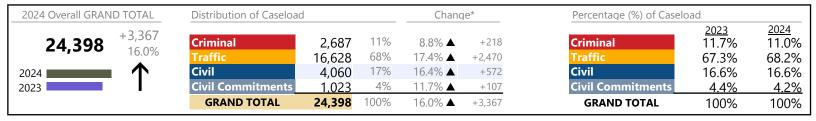
Dispositions by Major Case Category**				
Category	Summary	Change	% Change	Absolute Change
Felony	1,198	▼	-6.7%	-86
Garnishment	2,353	A	-5.6%	-140
General Civil	3,816	A	+7.3%	+261
Infraction/Civil Violation	10,809	▼	+2.3%	+241
Involuntary Civil Commitments	45	▼	-6.3%	-3
Landlord /Tenant	2,457	▼	+1.1%	+26
Misdemeanor	6,523	▼	+5.4%	+335
Other	2,266	▼	-9.4%	-234
Protective Orders	591	A	+10.3%	+55
GRAND TOTAL	30,058	A	1.5%	+455

^{*} Compared to same time period as previous year

^{**} Case Type Categories are defined in the 2017 Virginia Judicial Workload Assessment

January 2024 thru November 2024 Dispositions (Compared to January 2023 thru November 2023)

Roanoke County
District: 23 FIPS: 161



Dispositions by Division & Code

Division	Case Type Description	Code	Summary	Change	% Change	Absolute Change
Criminal	Misdemeanor	M	1,799	A	+14.1%	+222
Criminai	Felony	F	623	▼	-2.5%	-16
	Capias	CA	160	A	+11.9%	+17
	Show Cause	SC	82	A	+3.8%	+3
	Civil Violation	CV	23	▼	-25.8%	-8
	Total		2,687	A	8.8%	+218
Traffic	Infraction	I	12,616	A	+17.4%	+1,872
Hairic	Misdemeanor	M	3,710	A	+19.6%	+609
	Show Cause	SC	103	▼	-17.6%	-22
	Capias	CA	99	A	+13.8%	+12
	Civil Violation	CV	48	A	+29.7%	+11
	Felony	F	43	▼	-17.3%	-9
	Restricted Operators License	RL	8	▼	-33.3%	-4
	Other	0	1	A	-	+1
	Total	-	16,628	A	17.4%	+2,470
Civil	Warrant in Debt	WD	1,839	A	+37.1%	+498
CIVII	Garnishment	GA	867	A	+10.0%	+79
	Unlawful Detainer	UD	637	▼	-5.8%	-39
	Other	ОТ	141	A	+9.3%	+12
	Preliminary Protective Order	PP	105	A	+54.4%	+37
	Admin License	AL	103	▼	-16.9%	-21
	Interrogatory	IN	90	A	+50.0%	+30
	Protective Order	PO	80	A	+19.4%	+13
	Bond Forfeiture	BF	59	▼	-21.3%	-16
	Show Cause	SC	50	A	+2.0%	+1
	Abstract	AJ	32	A	+18.5%	+5
	Impoundment	IM	23	V	-50.0%	-23
	Detinue	DT	12	▼	-14.3%	-2
	Counter Claim	CC	7	A	+75.0%	+3
	Tenants Assertion	TA	6	V	-40.0%	-4
,	Petition-Restore Arms	PR	5	A	+66.7%	+2
	Third Party Claim	TH	2	A	-	+2
	Cross Claim	CR	1	A	-	+1
	Motion for Judgment	MJ	1	▼	-66.7%	-2
	Capias	CA	0	· · · · · · · · · · · · · · · · · · ·	-100.0%	-2
	Overweight	oc	0	·	-100.0%	-2
ľ	Total		4,060	A	16.4%	+572
Civil	Mental Commitment	MC	582	A	+2.1%	+12
	Temporary Detention Order	TD	227	A	+42.8%	+68
ommitments	Other	ОТ	134	A	+17.5%	+20
	Emergency Custody Order	EC	79	A	+8.2%	+6
	Medical Emergency Temporary Detention Order	MT	1	A	-	+1
	Total		1,023	A	11.7%	+107
			•		16.0%	

^{*} Compared to same time period as previous year

^{**} Case Type Categories are defined in the 2017 Virginia Judicial Workload Assessment

January 2024 thru November 2024 Dispositions (Compared to January 2023 thru November 2023)

Roanoke County
District: 23 FIPS: 161

Dispositions by Major Case Category**				
Category	Summary	Change	% Change	Absolute Change
Felony	666	▼	-3.6%	-25
Garnishment	957	A	+12.9%	+109
General Civil	1,879	A	+36.3%	+500
Infraction/Civil Violation	12,688	A	+17.3%	+1,874
Involuntary Civil Commitments	134	A	+17.5%	+20
Landlord /Tenant	643	▼	-6.3%	-43
Misdemeanor	5,517	A	+17.6%	+827
Other	1,729	A	+3.3%	+55
Protective Orders	185	A	+37.0%	+50
GRAND TOTAL	24,398	A	16.0%	+3,367

^{*} Compared to same time period as previous year

^{**} Case Type Categories are defined in the 2017 Virginia Judicial Workload Assessment

Salem District: 23 FIPS: 775

January 2024 thru November 2024 Dispositions (Compared to January 2023 thru November 2023)

2024 Overall GRANI	O TOTAL	Distribution of Caseload			Chang	e*	Percentage (%) of Caseload		
8,177	+646	Criminal	1,502	18%	14.5% 🛦	+190	Criminal	2023 17.4%	2024 18.4%
2024	1	Traffic Civil	4,186 1,782	51% 22%	7.0% ▲ 14.2% ▲	+274 +222	Traffic Civil	51.9% 20.7%	51.2% 21.8%
2023	ı	Civil Commitments GRAND TOTAL	707 8,177	9% 100%	-5.4% ▼ 8.6% ▲	-40 +646	Civil Commitments GRAND TOTAL	9.9% 100%	8.6% 100%

Dispositions by Division & Code

Division	Case Type Description	Code	Summary	Change	% Change	Absolute Change
Criminal	Misdemeanor	M	1,027	A	+22.6%	+189
Criminai	Felony	F	305	A	+1.0%	+3
	Capias	CA	76	▼	-2.6%	-2
	Show Cause	SC	61	▼	-6.2%	-4
	Civil Violation	CV	33	A	+13.8%	+4
	Total		1,502	A	14.5%	+190
Traffic	Infraction	I	3,284	A	+3.1%	+98
Hanne	Misdemeanor	M	841	A	+28.4%	+186
	Show Cause	SC	32	▼	-20.0%	-8
	Felony	F	15	A	+15.4%	+2
	Capias	CA	14	\leftrightarrow		-
	Civil Violation	CV	0	▼	-100.0%	-1
	Restricted Operators License	RL	0	▼	-100.0%	-3
	Total		4,186	A	7.0%	+274
Civil	Warrant in Debt	WD	740	A	+61.6%	+282
CIVII	Unlawful Detainer	UD	356	▼	-22.4%	-103
	Garnishment	GA	296	▼	-0.7%	-2
	Other	OT	83	\leftrightarrow		-
	Detinue	DT	76	▼	-3.8%	-3
	Admin License	AL	69	A	+21.1%	+12
	Preliminary Protective Order	PP	37	A	+48.0%	+12
	Interrogatory	IN	31	A	+72.2%	+13
	Protective Order	PO	25	\leftrightarrow		-
	Show Cause	SC	24	A	+118.2%	+13
	Impoundment	IM	17	A	+54.5%	+6
	Abstract	AJ	11	▼	-42.1%	-8
	Bond Forfeiture	BF	9	A	+50.0%	+3
	Tenants Assertion	TA	3	▼	-57.1%	-4
	Motion for Judgment	MJ	2	A	_	+2
	Petition-Restore Arms	PR	2	▼	-33.3%	-1
	Petition to Require Blood Test	BT	1	A	-	+1
	Capias	CA	0		-100.0%	-1
	Total		1,782	A	14.2%	+222
Civil	Mental Commitment	MC	438	▼	-2.9%	-13
Commitments	Temporary Detention Order	TD	176	▼	-12.9%	-26
	Emergency Custody Order	EC	45	▼	-6.3%	-3
	Other	OT	34	A	+30.8%	+8
	Medical Emergency Temporary Detention Order	MT	13	▼	-35.0%	-7
	Medical Emergency Custody Order	ME	11	A	_	+1
	Total		707	▼	-5.4%	-40

Dispositions by Major Case Category**

GRAND TOTAL

Category	Summary	Change	% Change	Absolute Change
Felony	320	A	+1.6%	+5
Garnishment General Civil	327 827	A	+3.5% +51.2%	+11 +280

8,177

 \blacktriangle

The data reported reflect the case management system. The case types reported may not necessitate judicial involvement.

+646

8.6%

^{*} Compared to same time period as previous year

^{**} Case Type Categories are defined in the 2017 Virginia Judicial Workload Assessment

January 2024 thru November 2024 Dispositions (Compared to January 2023 thru November 2023)

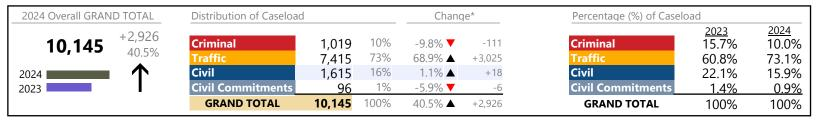
Salem
District: 23 FIPS: 775

Infraction/Civil Violation	3,317	▼	+3.1%	+101
Involuntary Civil Commitments	34	A	+30.8%	+8
Landlord /Tenant	359	▼	-23.0%	-107
Misdemeanor	1,868	▼	+24.9%	+372
Other	1,063	A	-3.3%	-36
Protective Orders	62	A	+24.0%	+12
GRAND TOTAL	8,177	A	8.6%	+646

Amherst

January 2024 thru November 2024 Dispositions (Compared to January 2023 thru November 2023)

District: 24 FIPS: 009



Dispositions by Division & Code

Division	Case Type Description	Code	Summary	Change	% Change	Absolute Change
Criminal	Misdemeanor	M	542	▼	-6.9%	-40
Criminai	Felony	F	242	▼	-18.5%	-55
	Show Cause	SC	122	A	+10.9%	+12
	Capias	CA	101	▼	-15.8%	-19
	Motion	MO	6	▼	-53.8%	-7
	Civil Violation	CV	4	▼	-50.0%	-4
	Restricted Operators License	RL	2	A	-	+2
	Total		1,019	▼	-9.8%	-111
Traffic	Infraction	I	6,083	A	+66.7%	+2,433
Haine	Misdemeanor	M	1,217	A	+93.2%	+587
	Capias	CA	44	A	+25.7%	+9
	Show Cause	SC	43	▼	-2.3%	-1
	Felony	F	14	A	+40.0%	+4
	Civil Violation	CV	8	▼	-33.3%	-4
	Motion	MO	5	▼	-37.5%	-3
	Restricted Operators License	RL	1	\leftrightarrow		-
	Total		7,415	A	68.9%	+3,025
Civil	Warrant in Debt	WD	736	A	+49.3%	+243
CIVII	Garnishment	GA	375	▼	-15.2%	-67
	Unlawful Detainer	UD	163	▼	-43.6%	-126
	Other	OT	79	▼	-9.2%	-8
	Preliminary Protective Order	PP	52	▼	-1.9%	-1
	Detinue	DT	40	A	+8.1%	+3
	Protective Order	PO	40	▼	-2.4%	-1
	Interrogatory	IN	38	A	+5.6%	+2
	Admin License	AL	35	▼	-27.1%	-13
	Show Cause	SC	24	A	+14.3%	+3
	Bond Forfeiture	BF	12	▼	-40.0%	-8
	Abstract	AJ	7	▼	-56.3%	-9
	Motion for Judgment	MJ	5	A	+400.0%	+4
	Impoundment	IM	4	▼	-33.3%	-2
	Capias	CA	3	▼	-40.0%	-2
	Petition-Restore Arms	PR	1	\leftrightarrow		-
	Tenants Assertion	TA	1		4 40/	-
	Total		1,615		1.1%	+18
Civil	Temporary Detention Order	TD	74	V	-16.9%	-15
Commitments	Emergency Custody Order	EC	21	A	+90.9%	+10
	Mental Commitment	MC	1	⇔		-
	Petition	PT	0		-100.0%	
	Total		96	▼	-5.9%	-6
	GRAND TOTAL		10,145	A	40.5%	+2,926

Category	Summary	Change	% Change	Absolute Change
Felony	256	A	-16.6%	-51
Garnishment	413	▼	-13.6%	-65
General Civil	797	A	+46.0%	+251

 $[\]ensuremath{^{*}}$ Compared to same time period as previous year

^{**} Case Type Categories are defined in the 2017 Virginia Judicial Workload Assessment

The data reported reflect the case management system. The case types reported may not necessitate judicial involvement.

January 2024 thru November 2024 Dispositions (Compared to January 2023 thru November 2023)

Amherst
District: 24 FIPS: 009

Infraction/Civil Violation 6,095 +66.1% +2,425 **Involuntary Civil Commitments** 0 -100.0% -1 Landlord /Tenant 164 -126 -43.4% Misdemeanor 1,762 +45.3% +549 Other 566 -54 -8.7%

The data reported reflect the case management system. The case types reported may not necessitate judicial involvement.

Protective Orders

^{*} Compared to same time period as previous year

Bedford

January 2024 thru November 2024 Dispositions (Compared to January 2023 thru November 2023)

District: 24 FIPS: 019
of Caseload



Dispositions by Division & Code

Division	Case Type Description	Code	Summary	Change	% Change	Absolute Change
Criminal	Misdemeanor	M	1,072	▼	-3.9%	-43
Criminal	Felony	F	507	A	+19.3%	+82
	Capias	CA	171	▼	-0.6%	-1
	Show Cause	SC	147	▼	-29.7%	-62
	Civil Violation	CV	32	▼	-66.3%	-63
	Total		1,929	▼	-4.3%	-87
Traffic	Infraction	I	3,321	▼	-4.5%	-158
Hailic	Misdemeanor	M	907	A	+5.7%	+49
	Show Cause	SC	189	A	+5.6%	+10
	Capias	CA	159	▼	-0.6%	-1
	Felony	F	21	▼	-22.2%	-6
	Civil Violation	CV	5	A	+150.0%	+3
	Restricted Operators License	RL	1	\leftrightarrow		-
	Total		4,603	<u> </u>	-2.2%	-103
Civil	Warrant in Debt	WD	1,631	A	+42.3%	+485
Civii	Garnishment	GA	729	A	+20.3%	+123
	Unlawful Detainer	UD	226	▼	-13.1%	-34
	Other	OT	128	▼	-26.0%	-45
	Preliminary Protective Order	PP	124	A	+12.7%	+14
	Protective Order	PO	99	A	+13.8%	+12
	Interrogatory	IN	66	A	+11.9%	+7
	Impoundment	IM	62	A	+29.2%	+14
	Detinue	DT	45	▼	-29.7%	-19
	Admin License	AL	24	▼	-42.9%	-18
	Show Cause	SC	24	▼	-44.2%	-19
	Abstract	AJ	16	▼	-36.0%	-9
	Bond Forfeiture	BF	13	A	+1,200.0%	+12
	Capias	CA	4	▼	-33.3%	-2
	Counter Claim	CC	4	▼	-50.0%	-4
	Tenants Assertion	TA	3	▼	-25.0%	-1
	Petition-Restore Arms	PR	2	A	+100.0%	+1
	Overweight	oc	0	▼	-100.0%	-1
	Restricted Operators License	RL	0	▼	-100.0%	-1
	Third Party Claim	TH	0		-100.0%	-2
	Total		3,200		19.1%	+513
Civil	Temporary Detention Order	TD	104	A	+42.5%	+31
Commitments	Emergency Custody Order	EC	72	A	+22.0%	+13
	Medical Emergency Temporary Detention Order	MT	0	▼	-100.0%	-1
	Total		176	A	32.3%	+43
	GRAND TOTAL		9,908	A	3.8%	+366

Category	Summary	Change	% Change	Absolute Change
Felony	528	▼	+16.8%	+76
Garnishment	795	A	+19.5%	+130
General Civil	1,690	A	+36.7%	+454
Infraction/Civil Violation	3,358	▼	-6.1%	-219

 $[\]ensuremath{^{*}}$ Compared to same time period as previous year

 $^{^{\}star\star}$ Case Type Categories are defined in the 2017 Virginia Judicial Workload Assessment

The data reported reflect the case management system. The case types reported may not necessitate judicial involvement.

CPSS - GCMS CASELOAD STATISTICS OF THE GENERAL DISTRI	ICT COURTS
---	------------

January 2024 thru November 2024 Dispositions (Compared to January 2023 thru November 2023) District: 24 FIPS: 019 Landlord /Tenant 229 -35 -13.3% Misdemeanor 1,980 +0.3% +5 Other 1,105 -6.0% -71 **Protective Orders** 223 +13.2% +26 9,908 **GRAND TOTAL** 3.8% +366

12/11/2024 1:37:28PM

Bedford

Campbell District: 24 FIPS: 031

January 2024 thru November 2024 Dispositions (Compared to January 2023 thru November 2023)

2024 Overall GRAND TOTAL Distribution of Caseload Change* Percentage (%) of Caseload 2024 2023 +1,20114% +49 13.5% Criminal 1,429 3.6% ▲ Criminal 14.8% 10,553 12.8% 54% 53.9% 5,684 29.1% +1,280 47.1% Civil Civil 3,328 32% -4.4% **▼** -152 37.2% 31.5% 27.3% 🛦 +24 **Civil Commitments** 1% **Civil Commitments** 0.9% 2023 112 <u>1.1%</u> **GRAND TOTAL** 10,553 100% 12.8% +1,201 100% **GRAND TOTAL** 100%

Dispositions by Division & Code

Division	Case Type Description	Code	Summary	Change	% Change	Absolute Change
Criminal	Misdemeanor	M	752	▼	-5.9%	-47
Criminal	Felony	F	364	A	+20.1%	+61
	Capias	CA	133	A	+11.8%	+14
	Show Cause	SC	127	A	+2.4%	+3
	Civil Violation	CV	38	A	+192.3%	+25
	Restricted Operators License	RL	15	▼	-28.6%	-6
	Motion	МО	0		-100.0%	-1
	Total		1,429	A	3.6%	+49
Traffic	Infraction	I	4,603	A	+27.5%	+993
Haine	Misdemeanor	M	898	A	+31.9%	+217
	Show Cause	SC	76	A	+76.7%	+33
	Capias	CA	63	A	+46.5%	+20
	Felony	F	24	A	+20.0%	+4
	Civil Violation	CV	10	A	+900.0%	+9
	Restricted Operators License	RL	8	A	+60.0%	+3
	Motion	МО	2	A	+100.0%	+1
	Total		5,684	A	29.1%	+1,280
Civil	Warrant in Debt	WD	1,777	▼	-1.0%	-18
Civii	Garnishment	GA	550	A	+12.5%	+61
	Unlawful Detainer	UD	516	▼	-21.0%	-137
	Other	OT	122	A	-14.7%	-21
	Preliminary Protective Order	PP	82	▼	-21.9%	-23
	Admin License	AL	45	A	+18.4%	+7
	Detinue	DT	41	▼	-6.8%	-3
	Impoundment	IM	40		+48.1%	+13
	Interrogatory	IN	40	▼	-14.9%	-7
	Protective Order	PO	38	▼	-38.7%	-24
	Bond Forfeiture	BF	22	A	+10.0%	+2
	Show Cause	SC	21	A	+16.7%	+3
	Abstract	AJ	17	▼	-22.7%	-5
	Counter Claim	CC	5		+400.0%	+4
	Petition-Restore Arms	PR	4	\leftrightarrow		-
	Capias	CA	3	A	+50.0%	+1
	Tenants Assertion	TA	3	▼	-50.0%	-3
	Cross Claim	CR	1	A	-	+1
	Third Party Claim	TH	1	\leftrightarrow		-
	Motion for Judgment	MJ	0	▼	-100.0%	-2
	Overweight	OC	0	▼	-100.0%	-1
	Total		3,328	▼	-4.4%	-152
Civil	Temporary Detention Order	TD	70	A	+66.7%	+28
	Francisco de Cueta de Oudan	EC	41	▼	-10.9%	-5
Commitments	Medical Emergency Temporary Detention Order	MT	1	A	-	+1
	Total		112	A	27.3%	+24
	GRAND TOTAL		10,553	A	12.8%	+1,201

 $[\]ensuremath{^{*}}$ Compared to same time period as previous year

^{**} Case Type Categories are defined in the 2017 Virginia Judicial Workload Assessment

Campbell
District: 24 FIPS: 031


January 2024 thru November 2024 Dispositions (Compared to January 2023 thru November 2023)

Dispositions by Major Case Category**				
Category	Summary	Change	% Change	Absolute Change
Felony	388	A	+20.1%	+65
Garnishment	590	▼	+10.1%	+54
General Civil	1,837	▼	-1.0%	-19
Infraction/Civil Violation	4,651	A	+28.3%	+1,026
Landlord /Tenant	519	▼	-21.2%	-140
Misdemeanor	1,673	A	+11.1%	+167
Other	775	A	+14.0%	+95
Protective Orders	120		-28.1%	-47
GRAND TOTAL	10,553		12.8%	+1,201

^{*} Compared to same time period as previous year

Lynchburg District: 24 FIPS: 680

January 2024 thru November 2024 Dispositions (Compared to January 2023 thru November 2023)



Dispositions by Division & Code

Division	Case Type Description	Code	Summary	Change	% Change	Absolute Change
Criminal	Misdemeanor	M	2,630	▼	-6.9%	-194
Criminal	Felony	F	1,272	▼	-3.4%	-45
	Capias	CA	541	▼	-15.6%	-100
	Show Cause	SC	393	▼	-16.9%	-80
	Civil Violation	CV	44	A	+4.8%	+2
	Motion	MO	37	▼	-2.6%	-1
	Total		4,917	▼	-7.8%	-418
Traffic	Infraction	I	4,442	▼	-23.7%	-1,381
Hanne	Misdemeanor	M	1,767	▼	-9.2%	-180
	Capias	CA	117	A	+15.8%	+16
	Show Cause	SC	111	▼	-14.6%	-19
	Felony	F	38	A	+18.8%	+6
	Civil Violation	CV	4	▼	-42.9%	-3
	Restricted Operators License	RL	4	▼	-69.2%	-9
	Motion	MO	2	▼	-33.3%	-1
	Other	0	1	▼	-66.7%	-2
	Total		6,486	▼	-19.5%	-1,573
Civil	Warrant in Debt	WD	3,155	A	+27.1%	+673
CIVII	Unlawful Detainer	UD	1,511	▼	-4.1%	-64
	Garnishment	GA	1,342	A	+11.0%	+133
	Detinue	DT	451	▼	-5.5%	-26
	Other	OT	383	▼	-9.9%	-42
	Preliminary Protective Order	PP	245	A	+5.6%	+13
	Protective Order	PO	159	▼	-1.9%	-3
	Interrogatory	IN	154	A	+0.7%	+1
	Bond Forfeiture	BF	114	A	+17.5%	+17
	Impoundment	IM	104	▼	-21.8%	-29
	Admin License	AL	75	▼	-17.6%	-16
	Show Cause	SC	75	A	+5.6%	+4
	Abstract	AJ	74	A	+72.1%	+31
	Capias	CA	23	A	+109.1%	+12
	Tenants Assertion	TA	15	A	+15.4%	+2
	Motion for Judgment	MJ	12	A	+9.1%	+1
	Counter Claim	CC	6	▼	-50.0%	-6
	Petition-Restore Arms	PR	6	A	+20.0%	+1
	Third Party Claim	TH	2	A	+100.0%	+1
	Cross Claim	CR	1	A	-	+1
	Distress Seizure	DS	1	A	-	+1
	Total		7,908	A	9.8%	+705
Civil	Mental Commitment	МС	406	A	+14.4%	+51
Commitments	Temporary Detention Order	TD	310	▼	-12.9%	-46
	Emergency Custody Order	EC	224	▼	-13.8%	-36
	Petition	PT	5	A	+400.0%	+4
	Medical Emergency Temporary Detention Order	MT	4	▼	-42.9%	-3
	Medical Emergency Custody Order	ME	11	▼	-66.7%	-2
	Total		950	▼	-3.3%	-32
	GRAND TOTAL		20,261	▼	-6.1%	-1,318

^{*} Compared to same time period as previous year

^{**} Case Type Categories are defined in the 2017 Virginia Judicial Workload Assessment

January 2024 thru November 2024 Dispositions (Compared to January 2023 thru November 2023)

LynchburgDistrict: 24 FIPS: 680


Dispositions by Major Case Category**				
Category	Summary	Change	% Change	Absolute Change
Felony	1,310	A	-2.9%	-39
Garnishment	1,496	A	+9.8%	+134
General Civil	3,655	A	+20.7%	+627
Infraction/Civil Violation	4,491	▼	-23.6%	-1,384
Involuntary Civil Commitments	5	A	+400.0%	+4
Landlord /Tenant	1,526	A	-3.9%	-62
Misdemeanor	4,401	▼	-8.0%	-383
Other	2,973	A	-7.0%	-225
Protective Orders	404	A	+2.5%	+10
GRAND TOTAL	20,261	▼	-6.1%	-1,318

^{*} Compared to same time period as previous year

Nelson

January 2024 thru November 2024 Dispositions (Compared to January 2023 thru November 2023)

District: 24 FIPS: 125



Dispositions by Division & Code

Division	Case Type Description	Code	Summary	Change	% Change	Absolute Change
Criminal	Misdemeanor	M	336	A	+9.4%	+29
Criminal	Felony	F	137	A	+17.1%	+20
	Show Cause	SC	36	A	+63.6%	+14
	Capias	CA	28	A	+33.3%	+7
	Civil Violation	CV	8	▼	-20.0%	-2
	Total		545	A	14.3%	+68
Traffic	Infraction	I	3,268	A	+20.2%	+549
Hallic	Misdemeanor	M	521	▼	-16.5%	-103
	Capias	CA	14	▼	-6.7%	-1
	Show Cause	SC	11	▼	-21.4%	-3
	Felony	F	7	A	+40.0%	+2
	Civil Violation	CV	3	A	+200.0%	+2
	Restricted Operators License	RL	1	▼	-50.0%	-1
	Total		3,825	A	13.2%	+445
Civil	Warrant in Debt	WD	239	A	+21.3%	+42
CIVII	Garnishment	GA	114	▼	-7.3%	-9
	Other	OT	29	▼	-27.5%	-11
	Unlawful Detainer	UD	28	A	+7.7%	+2
	Preliminary Protective Order	PP	24	▼	-29.4%	-10
	Protective Order	PO	18	▼	-18.2%	-4
	Admin License	AL	13	▼	-64.9%	-24
	Abstract	AJ	4	▼	-42.9%	-3
	Detinue	DT	4	A	+33.3%	+1
	Impoundment	IM	4	A	+300.0%	+3
	Bond Forfeiture	BF	3	A	+200.0%	+2
	Motion for Judgment	MJ	3	A	+200.0%	+2
	Interrogatory	IN	2	▼	-33.3%	-1
	Overweight	oc	2	A	+100.0%	+1
	Show Cause	SC	1	\leftrightarrow		-
	Counter Claim	CC	0	▼	-100.0%	-1
	Petition-Restore Arms	PR	0	▼	-100.0%	-1
	Total		488	▼	-2.2%	-11
Civil	Temporary Detention Order	TD	48	A	+26.3%	+10
Commitments	Francisco de Cueta du Oudea	EC	26	A	+8.3%	+2
communents 	Total		74	A	19.4%	+12
	GRAND TOTAL		4,932	A	11.6%	+514

Category	Summary	Change	% Change	Absolute Change
Felony	144	A	+18.0%	+22
Garnishment	116	▼	-7.9%	-10
General Civil	246	A	+21.2%	+43
Infraction/Civil Violation	3,281	A	+20.1%	+550
Landlord /Tenant	28	A	+7.7%	+2
Misdemeanor	858	▼	-8.0%	-75
Other	217	A	-1.8%	-4

^{*} Compared to same time period as previous year

^{**} Case Type Categories are defined in the 2017 Virginia Judicial Workload Assessment

The data reported reflect the case management system. The case types reported may not necessitate judicial involvement.

CPSS -	GCMS	CASELOAD	STATISTICS	OF THE	GENERAL	DISTRICT COURTS	
C I 3 3	CIVIS	CASLLOAD	217121162	O: :::E	OFIATIOAL	DISTINICT COOKIS	

January 2024 thru November 2024 Dispositions (Compared to January 2023 thru November 2023)

Nelson

District: 24 FIPS: 125

Protective Orders 42 -25.0% 4,932 **GRAND TOTAL** 11.6%

Alleghany
District: 25 FIPS: 005

January 2024 thru November 2024 Dispositions (Compared to January 2023 thru November 2023)

2024 Overall GRAND TOTAL Distribution of Caseload Percentage (%) of Caseload Change* 2023 13.7% 2024 +1,103 12% 12.4% +35 Criminal Criminal 3.2% ▲ 1,112 14.0% 71% +960 70.6% 6,326 17.9% ▲ 68.3% Civil Civil 1,184 13% 7.6% ▲ +84 14.0% 13.2% **Civil Commitments** 4% 2023 341 7.6% 🔺 +24 **Civil Commitments** 4.0% 3.8% **GRAND TOTAL** 100% 8,963 14.0% 🛦 +1,103 **GRAND TOTAL** 100% 100%

Dispositions by Division & Code

Division	Case Type Description	Code	Summary	Change	% Change	Absolute Change
Criminal	Misdemeanor	M	579	▼	-7.4%	-46
Criminai	Felony	F	433	A	+23.4%	+82
	Capias	CA	58	▼	-6.5%	-4
	Civil Violation	CV	22	A	+69.2%	+9
	Show Cause	SC	20	▼	-23.1%	-6
	Total		1,112	A	3.2%	+35
Traffic	Infraction	I	5,260	A	+18.4%	+816
Haine	Misdemeanor	M	961	A	+12.8%	+109
	Capias	CA	76	A	+33.3%	+19
	Show Cause	SC	18	A	+157.1%	+11
	Felony	F	6	A	+100.0%	+3
	Civil Violation	CV	5	A	+66.7%	+2
	Total		6,326	A	17.9%	+960
Civil	Warrant in Debt	WD	495	A	+32.4%	+121
CIVII	Garnishment	GA	258	▼	-4.1%	-11
	Unlawful Detainer	UD	159	▼	-10.7%	-19
	Other	OT	86	▼	-4.4%	-4
	Detinue	DT	45	▼	-29.7%	-19
	Preliminary Protective Order	PP	42	A	+7.7%	+3
	Protective Order	PO	35	A	+12.9%	+4
	Admin License	AL	27	▼	-12.9%	-4
	Overweight	OC	9	A	-	+9
	Interrogatory	IN	8	A	+33.3%	+2
	Show Cause	SC	8	A	+60.0%	+3
	Abstract	AJ	3	A	+50.0%	+1
	Counter Claim	CC	3	A	+200.0%	+2
	Impoundment	IM	3	▼	-40.0%	-2
	Petition-Restore Arms	PR	2	A	+100.0%	+1
	Bond Forfeiture	BF	1	A	-	+1
	Capias	CA	0	▼	-100.0%	-2
	Tenants Assertion	TA	0	▼	-100.0%	-2
	Total		1,184	A	7.6%	+84
Civil	Mental Commitment	MC	109	▼	-7.6%	-9
commitments	Other	OT	88	A	+29.4%	+20
.omminent	Temporary Detention Order	TD	81	A	+3.8%	+3
	Emergency Custody Order	EC	58	A	+11.5%	+6
	Medical Emergency Temporary Detention Order	MT	5	A	+400.0%	+4
	Total		341	A	7.6%	+24
	CDAND TOTAL		0.063		1.4.00/	1 102

Dispositions by Major Case Category**

GRAND TOTAL

Category	Summary	Change	% Change	Absolute Change
Felony	439	A	+24.0%	+85
Garnishment	266	A	-3.3%	-9
General Civil	544	A	+22.8%	+101
Infraction/Civil Violation	5,296	A	+18.7%	+836
Involuntary Civil Commitments	88	A	+29.4%	+20

8,963

14.0%

+1,103

^{*} Compared to same time period as previous year

^{**} Case Type Categories are defined in the 2017 Virginia Judicial Workload Assessment

The data reported reflect the case management system. The case types reported may not necessitate judicial involvement.

January 2024 thru November 2024 Dispositions (Compared to January 2023 thru November 2023)

Alleghany
District: 25 FIPS: 005

Landlord /Tenant	159	▼	-11.7%	-21
Misdemeanor	1,540	A	+4.3%	+63
Other	554	A	+3.9%	+21
Protective Orders	77	A	+10.0%	+7
GRAND TOTAL	8.963	A	14.0%	+1,103

^{*} Compared to same time period as previous year ** Case Type Categories are defined in the 2017 Virginia Judicial Workload Assessment The data reported reflect the case management system. The case types reported may not necessitate judicial involvement.

Augusta District: 25 FIPS: 015

3.8%

100%

January 2024 thru November 2024 Dispositions (Compared to January 2023 thru November 2023)

Percentage (%) of Caseload 2024 12.0% 2023 13.4% Criminal 67.9% 71.4% 12.8% 13.9%

4.8%

100%

Civil

Civil Commitments

GRAND TOTAL

2024 Overall GRAND TOTAL						
18,575	+3,036 19.5%					
2024 2023	· 1					

Distribution of Caseload			je*
2,227	12%	7.1% ▲	+147
13,265	71%	25.7% ▲	+2,709
2,377	13%	9.8% ▲	+213
706	4%	-4.5% ▼	-33
18,575	100%	19.5% ▲	+3,036
	2,227 13,265 2,377 706	2,227 12% 13,265 71% 2,377 13% 706 4%	2,227 12% 7.1% ▲ 13,265 71% 25.7% ▲ 2,377 13% 9.8% ▲ 706 4% -4.5% ▼

Dispositions by Division & Code

Division	Case Type Description	Code	Summary	Change	% Change	Absolute Change
Criminal	Misdemeanor	M	1,124	A	+14.0%	+138
Criminal	Felony	F	626	A	+7.9%	+46
	Capias	CA	239	▼	-12.8%	-35
	Show Cause	SC	158	▼	-10.2%	-18
	Civil Violation	CV	79	A	+23.4%	+15
	Restricted Operators License	RL	1	A	_	+1
	Total		2,227	A	7.1%	+147
Traffic	Infraction	I	11,117	A	+27.5%	+2,399
	Misdemeanor	M	1,956	A	+16.4%	+275
	Capias	CA	104	A	+20.9%	+18
	Show Cause	SC	43	\leftrightarrow		-
	Felony	F	31	A	+40.9%	+9
	Other	0	10	A	-	+10
	Civil Violation	CV	4	▼	-33.3%	-2
	Total		13,265	A	25.7%	+2,709
Civil	Warrant in Debt	WD	1,062	A	+18.0%	+162
0.0	Garnishment	GA	502	A	+3.3%	+16
	Unlawful Detainer	UD	357	A	+1.7%	+6
	Other	OT	141	▼	+11.9%	+15
	Admin License	AL	83	A	+53.7%	+29
	Preliminary Protective Order	PP	82	A	+13.9%	+10
	Detinue	DT	32	A	+6.7%	+2
	Protective Order	PO	22	▼	-21.4%	-6
	Abstract	AJ	18	▼	-33.3%	-9
	Interrogatory	IN	18	▼	-35.7%	-10
	Show Cause	SC	15	A	+15.4%	+2
	Zoning Violation	ZO	14	A	-	+14
	Impoundment	IM	10	▼	-58.3%	-14
	Motion for Judgment	MJ	10	▼	-9.1%	-1
	Petition-Restore Arms	PR	5	\leftrightarrow		-
	Counter Claim	CC	3	A	+50.0%	+1
	Bond Forfeiture	BF	1	A	-	+1
	Detinue Seizure	DZ	1	A	-	+1
	Tenants Assertion	TA	1	▼	-50.0%	-1
	Capias	CA	0	▼	-100.0%	-3
	Overweight	OC	0	▼	-100.0%	-1
	Restricted Operators License	RL	0	▼	-100.0%	-1
	Total		2,377	A	9.8%	+213
Civil	Mental Commitment	MC	294	▼	-9.8%	-32
Commitments	Temporary Detention Order	TD	188	A	+5.0%	+9
Committeerits	Emergency Custody Order	EC	161	A	+2.5%	+4
	Other	OT	28	▼	-39.1%	-18
	Petition	PT	24	▼	-11.1%	-3
	Medical Emergency Temporary Detention Order	MT	9	A	+200.0%	+6
	Medical Emergency Custody Order	ME	2	A	+100.0%	+1
	Total		706	▼	-4.5%	-33
	GRAND TOTAL		18,575	A	19.5%	+3,036

^{*} Compared to same time period as previous year

^{**} Case Type Categories are defined in the 2017 Virginia Judicial Workload Assessment

Augusta
District: 25 FIPS: 015

January 2024 thru November 2024 Dispositions (Compared to January 2023 thru November 2023)

Dispositions by Major Case Category**				
Category	Summary	Change	% Change	Absolute Change
Felony	657	A	+9.1%	+55
Garnishment	520	▼	+1.2%	+6
General Civil	1,116	A	+15.9%	+153
Infraction/Civil Violation	11,210	A	+27.5%	+2,421
Involuntary Civil Commitments	52	▼	-28.8%	-21
Landlord /Tenant	358	▼	+1.4%	+5
Misdemeanor	3,095	A	+16.0%	+427
Other	1,463	A	-0.9%	-14
Protective Orders	104	▼	+4.0%	+4
GRAND TOTAL	18,575	A	19.5%	+3,036

^{*} Compared to same time period as previous year

^{**} Case Type Categories are defined in the 2017 Virginia Judicial Workload Assessment

January 2024 thru November 2024 Dispositions (Compared to January 2023 thru November 2023)

District: 25 FIPS: 017

Bath

2024 Overall GRAND TOTAL Distribution of Caseload Percentage (%) of Caseload Change* 2023 7.6% 2024 +1008% 9.9% ▲ +20 Criminal 8.0% Criminal 223 2,779 3.7% 87% 86.8% 2,413 1.7% ▲ +40 88.6% Civil Civil 135 5% 70.9% ▲ +56 2.9% 4.9% **Civil Commitments** 0% 2023 -66.7% **T** -16 **Civil Commitments** 0.9% 0.3% **GRAND TOTAL** 2,779 100% 3.7% ▲ +100 **GRAND TOTAL** 100% 100%

Dispositions by Division & Code

Division	Case Type Description	Code	Summary	Change	% Change	Absolute Change
Criminal	Misdemeanor	M	189	A	+11.8%	+20
Criminal	Felony	F	13	A	+8.3%	+1
	Capias	CA	8	A	+60.0%	+3
	Civil Violation	CV	8	▼	-20.0%	-2
	Show Cause	SC	5	▼	-28.6%	-2
	Total		223	A	9.9%	+20
Traffic	Infraction	I	2,205	A	+0.3%	+6
Hailic	Misdemeanor	M	201	A	+16.9%	+29
	Capias	CA	3	A	+200.0%	+2
	Show Cause	SC	2	A	+100.0%	+1
	Felony	F	1	A	-	+1
	Other	0	1		-	+1
	Total		2,413	A	1.7%	+40
Civil	Warrant in Debt	WD	70	A	+169.2%	+44
CIVII	Garnishment	GA	19	▼	-9.5%	-2
	Other	OT	10	\Leftrightarrow		-
	Impoundment	IM	7	A	+133.3%	+4
	Unlawful Detainer	UD	6	A	+50.0%	+2
	Admin License	AL	5	▼	-16.7%	-1
	Protective Order	PO	5	A	+400.0%	+4
	Preliminary Protective Order	PP	4	\leftrightarrow		-
	Detinue	DT	3	A	+200.0%	+2
	Interrogatory	IN	2	A	+100.0%	+1
	Capias	CA	1	A	-	+1
	Overweight	OC	1	\Leftrightarrow		-
	Petition-Restore Arms	PR	1	↔		-
	Show Cause	SC	1		-	+1
	Total		135		70.9%	+56
Civil	Emergency Custody Order	EC	5	▼	-54.5%	-6
Commitment	Temporary Detention Order	TD	3		-76.9%	-10
	Total		8	▼	-66.7%	-16
	GRAND TOTAL		2,779	A	3.7%	+100
						

Category	Summary	Change	% Change	Absolute Change
Felony	14	A	+16.7%	+2
Garnishment	21	A	-4.5%	-1
General Civil	77	A	+148.4%	+46
Infraction/Civil Violation	2,215	A	+0.2%	+5
Landlord /Tenant	6	A	+50.0%	+2
Misdemeanor	390	A	+14.4%	+49
Other	47	A	-13.0%	-7
Protective Orders	9	A	+80.0%	+4
GRAND TOTAL	2,779	A	3.7%	+100

^{*} Compared to same time period as previous year

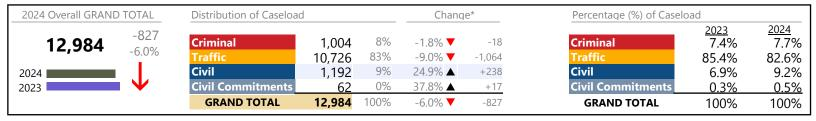
^{**} Case Type Categories are defined in the 2017 Virginia Judicial Workload Assessment

The data reported reflect the case management system. The case types reported may not necessitate judicial involvement.

Botetourt

January 2024 thru November 2024 Dispositions (Compared to January 2023 thru November 2023)

District: 25 FIPS: 023



Dispositions by Division & Code

Division	Case Type Description	Code	Summary	Change	% Change	Absolute Change
Criminal	Misdemeanor	M	693	A	+8.3%	+53
Criminal	Felony	F	164	▼	-27.1%	-61
	Show Cause	SC	50	A	+6.4%	+3
	Capias	CA	49	▼	-27.9%	-19
	Civil Violation	CV	46	A	+12.2%	+5
	Motion	MO	1	A	-	+1
	Restricted Operators License	RL	1	\leftrightarrow		_
	Total		1,004		-1.8%	-18
Traffic	Infraction	I	8,950	▼	-9.8%	-972
Hailic	Misdemeanor	M	1,700	▼	-5.5%	-98
	Show Cause	SC	38	▼	-5.0%	-2
	Capias	CA	32	A	+255.6%	+23
	Felony	F	5	▼	-72.2%	-13
	Civil Violation	CV	1	\leftrightarrow		-
	Restricted Operators License	RL	0		-100.0%	-2
	Total		10,726	▼	-9.0%	-1,064
Civil	Warrant in Debt	WD	629	A	+49.1%	+207
	Garnishment	GA	212	▼	-1.4%	-3
	Unlawful Detainer	UD	95	A	+37.7%	+26
	Admin License	AL	56	A	+14.3%	+7
	Other	OT	53	A	+23.3%	+10
	Overweight	OC	31	•	-32.6%	-15
	Preliminary Protective Order	PP	25	A	+19.0%	+4
	Protective Order	PO	24	A	+33.3%	+6
	Impoundment	IM	18	<u> </u>	+20.0%	+3
	Interrogatory	IN	17	V	-10.5%	-2
	Show Cause	SC	10	A	-	+10
	Bond Forfeiture	BF	6	<u> </u>	+200.0%	+4
	Detinue	DT	5		-44.4%	-4
	Motor Carrier	MC	5	Y	-44.4%	-4
	Counter Claim Tenants Assertion	CC	2	A	-33.3%	+2
		TA AJ	2	▼	-90.9%	-10
	Abstract Petition to Require Blood Test	BT	1	,	-90.9%	-10 +1
	Petition-Restore Arms	PR	0	A	-100.0%	-3
	Total	PK	1,192		24.9%	+238
C: ·I	Temporary Detention Order	TD	40		+90.5%	+19
Civil	Emergency Custody Order	EC	21	•	+16.7%	+3
Commitments	Mental Commitment	MC	1	-	-83.3%	-5
	Total	1416	62		37.8%	+17
	IUlai				37.070	

Category	Summary	Change	% Change	Absolute Change
Felony	169	▼	-30.5%	-74
Garnishment	229	▼	-2.1%	-5
General Civil	643	▼	+45.8%	+202

^{*} Compared to same time period as previous year

^{**} Case Type Categories are defined in the 2017 Virginia Judicial Workload Assessment

The data reported reflect the case management system. The case types reported may not necessitate judicial involvement.

January 2024 thru November 2024 Dispositions (Compared to January 2023 thru November 2023)

Botetourt District: 25 FIPS: 023

Infraction/Civil Violation	9,033	▼	-9.8%	-986
Landlord /Tenant	97	A	+34.7%	+25
Misdemeanor	2,394	▼	-1.9%	-47
Other	370	A	+14.9%	+48
Protective Orders	49	A	+25.6%	+10
GRAND TOTAL	12,984	▼	-6.0%	-827

^{*} Compared to same time period as previous year ** Case Type Categories are defined in the 2017 Virginia Judicial Workload Assessment

Buena Vista

FIPS: 530

District: 25

January 2024 thru November 2024 Dispositions (Compared to January 2023 thru November 2023)



Dispositions by Division & Code

Criminal Misdemeanor M 168 ▲ Felony F 53 ▼ Capias CA 18 ▼ Show Cause SC 12 ▲ Civil Violation CV 6 ↔	% Change +11.3% -44.2% -10.0%	Absolute Change +17 -42
Felony F 53 ▼ Capias CA 18 ▼ Show Cause SC 12 ▲	-44.2%	
Capias CA 18 Show Cause SC 12		42
Show Cause SC 12	-10.0%	-42
		-2
	+20.0%	+2
		-
Total 257 ▼	-8.9%	-25
Traffic Infraction I 566	-45.3%	-469
Misdemeanor M 197 ▲	+3.7%	+7
Capias CA 45	+18.4%	+7
Show Cause SC 8	+700.0%	+7
Felony F 4 ▲	+33.3%	+1
Civil Violation CV 1 ↔		-
Other ○ 0 ▼	-100.0%	-1
Total 821 ▼	-35.3%	-448
Civil Warrant in Debt WD 135	+98.5%	+67
Garnishment GA 68 ▼	-18.1%	-15
Unlawful Detainer UD 58 ▼	-21.6%	-16
Other OT 19	-17.4%	-4
Admin License AL 13	+8.3%	+1
Preliminary Protective Order PP 8	+33.3%	+2
Protective Order PO 6	+200.0%	+4
Abstract AJ 2	-	+2
Impoundment IM 2	-	+2
Show Cause SC 2	+100.0%	+1
Bond Forfeiture BF 1 ↔		-
Capias CA 1	-	+1
Detinue DT 1	-	+1
Interrogatory IN 1	-	+1
Tenants Assertion TA 1 ↔		_
Total 318 ▲	17.3%	+47
Civil Temporary Detention Order TD 12 ▼	-36.8%	-7
Commitments Emergency Custody Order EC 3 ▼	-50.0%	-3
Total 15 ▼	-40.0%	-10
	-23.6%	-436

Category	Summary	Change	% Change	Absolute Change
Felony	57	▼	-41.8%	-41
Garnishment	69	A	-16.9%	-14
General Civil	136	A	+100.0%	+68
Infraction/Civil Violation	573	▼	-45.1%	-470
Landlord /Tenant	59	▼	-21.3%	-16
Misdemeanor	365	A	+7.0%	+24
Other	138	A	+5.3%	+7
Protective Orders	14	A	+75.0%	+6

^{*} Compared to same time period as previous year

^{**} Case Type Categories are defined in the 2017 Virginia Judicial Workload Assessment

The data reported reflect the case management system. The case types reported may not necessitate judicial involvement.

Buena Vista District: 25 FIPS: 530

January 2024 thru November 2024 Dispositions (Compared to January 2023 thru November 2023)

1,411 -23.6% -436 **GRAND TOTAL**

* Compared to same time period as previous year ** Case Type Categories are defined in the 2017 Virginia Judicial Workload Assessment

January 2024 thru November 2024 Dispositions (Compared to January 2023 thru November 2023)

Craig
District: 25 FIPS: 045

2024 Overall GRAND TOTAL Distribution of Caseload Percentage (%) of Caseload Change* 2024 +11215% -1 Criminal Criminal 146 -0.7% **▼** 16.8% 14.8% 987 12.8% 67% 66.7% 658 11.5% ▲ +68 67.4% Civil Civil 179 18% 34.6% ▲ +46 15.2% 18.1% 2024 ■ **Civil Commitments** 0% -20.0% **▼** 2023 **Civil Commitments** 0.6% 0.4% 4 **GRAND TOTAL** 100% 987 12.8% +112 **GRAND TOTAL** 100% 100%

Dispositions by Division & Code

Division	Case Type Description	Code	Summary	Change	% Change	Absolute Change
Criminal	Misdemeanor	M	102	A	+2.0%	+2
Criminal	Felony	F	28	A	+3.7%	+1
	Show Cause	SC	14	A	+180.0%	+9
	Civil Violation	CV	2	\Leftrightarrow		-
	Capias	CA	0	▼	-100.0%	-13
	Total		146	▼	-0.7%	-1
Traffic	Infraction	I	570	A	+18.5%	+89
Hairic	Misdemeanor	M	81	▼	-13.8%	-13
	Capias	CA	4	▼	-60.0%	-6
	Show Cause	SC	3	A	+50.0%	+1
	Restricted Operators License	RL	0		-100.0%	-3
	Total		658	A	11.5%	+68
Civil	Warrant in Debt	WD	98	A	+48.5%	+32
CIVII	Garnishment	GA	25	A	+13.6%	+3
	Unlawful Detainer	UD	21	A	+16.7%	+3
	Admin License	AL	7	▼	-22.2%	-2
	Other	ОТ	6	▼	-40.0%	-4
	Tenants Assertion	TA	6	A	+500.0%	+5
	Interrogatory	IN	5	A	-	+5
	Detinue	DT	3	A	-	+3
	Preliminary Protective Order	PP	3	A	+200.0%	+2
	Protective Order	PO	3	A	+200.0%	+2
	Impoundment	IM	2	▼	-50.0%	-2
	Petition-Restore Arms	PR	0	▼	-100.0%	-1
	Total		179	A	34.6%	+46
Civil	Emergency Custody Order	EC	2	\leftrightarrow		-
Commitments	Temporary Detention Order	TD	2	▼	-33.3%	-1
	Total		4	▼	-20.0%	-1
	GRAND TOTAL		987	A	12.8%	+112

Dispositions by Major Case Category**

Category	Summary	Change	% Change	Absolute Change
Felony	28	A	+3.7%	+1
Garnishment	30	A	+36.4%	+8
General Civil	102	A	+50.0%	+34
Infraction/Civil Violation	572	A	+18.4%	+89
Landlord /Tenant	27	A	+42.1%	+8
Misdemeanor	183	▼	-7.1%	-14
Other	39	▼	-31.6%	-18
Protective Orders	6	A .	+200.0%	+4
GRAND TOTAL	987	A	12.8%	+112


^{*} Compared to same time period as previous year

^{**} Case Type Categories are defined in the 2017 Virginia Judicial Workload Assessment

Highland

January 2024 thru November 2024 Dispositions (Compared to January 2023 thru November 2023)

District: 25 FIPS: 091



Dispositions by Division & Code

Division	Case Type Description	Code	Summary	Change	% Change	Absolute Change
Criminal	Misdemeanor	M	47	A	+62.1%	+18
Criminal	Felony	F	3	A	+50.0%	+1
	Capias	CA	2	A	+100.0%	+1
	Show Cause	SC	2	A	+100.0%	+1
	Civil Violation	CV	1	▼	-50.0%	-1
	Total		55	A	57.1%	+20
Traffic	Infraction	I	580	A	+1.2%	+7
Hailic	Misdemeanor	M	53	▼	-5.4%	-3
	Capias	CA	2	A	+100.0%	+1
	Felony	F	0	▼	-100.0%	-1
	Restricted Operators License	RL	0	▼	-100.0%	-1
	Total		635	A	0.5%	+3
Civil	Warrant in Debt	WD	40	A	+37.9%	+11
CIVII	Garnishment	GA	8	▼	-27.3%	-3
	Unlawful Detainer	UD	7	A	+133.3%	+4
	Admin License	AL	2	A	-	+2
	Other	OT	2	A	+100.0%	+1
	Preliminary Protective Order	PP	2	\leftrightarrow		-
	Protective Order	PO	2	A	+100.0%	+1
	Abstract	AJ	1	A	-	+1
	Counter Claim	CC	1	A	-	+1
	Show Cause	SC	1	A	-	+1
	Detinue	DT	0	▼	-100.0%	-1
	Total		66	A	37.5%	+18
Civil	Temporary Detention Order	TD	1	▼	-66.7%	-2
ommitments	Emergency Custody Order	EC	0	▼	-100.0%	-1
omminume nts	Total		1	▼	-75.0%	-3
	GRAND TOTAL		757	A	5.3%	+38

Dispositions by Major Case Category**

Category	Summary	Change	% Change	Absolute Change
Felony	3	▼		0
Garnishment	8	▼	-27.3%	-3
General Civil	40	▼	+33.3%	+10
Infraction/Civil Violation	581	▼	+1.0%	+6
Landlord /Tenant	7	A	+133.3%	+4
Misdemeanor	100	▼	+16.3%	+14
Other	14	A	+75.0%	+6
Protective Orders	4	A	+33.3%	+1
GRAND TOTAL	757	A	5.3%	+38

^{*} Compared to same time period as previous year

^{**} Case Type Categories are defined in the 2017 Virginia Judicial Workload Assessment

Rockbridge
District: 25 FIPS: 163

January 2024 thru November 2024 Dispositions (Compared to January 2023 thru November 2023)

2024 Overall GRAND TOTAL Distribution of Caseload Change* Percentage (%) of Caseload 2023 12.7% 2024 -132 14% +96 Criminal 13.9% Criminal 1,314 7.9% ▲ 9,423 -1.4% 73% 6,858 -3.7% **▼** -260 74.5% 72.8% Civil Civil 1,160 12% 4.0% ▲ +45 11.7% 12.3% 2024 ■ **Civil Commitments** 1% -12.5% **▼** 2023 91 -13 **Civil Commitments** 1.1% 1.0% **GRAND TOTAL** 9,423 100% -132 -1.4% **▼ GRAND TOTAL** 100% 100%

Dispositions by Division & Code

e Absolute Change	% Change	Change	Summary	Code	Case Type Description	Division
é +85	+12.5%	A	766	M	Misdemeanor	Crimainal
	+3.7%	A	363	F	Felony	Criminal
	-1.7%	▼	119	CA	Capias	
-4	-9.8%	▼	37	SC	Show Cause	
+6	+26.1%	A	29	CV	Civil Violation	
6 -2	-100.0%	▼	0	MO	Motion	
+96	7.9%	A	1,314		Total	
+442	+9.2%	A	5,226	I	Infraction	Traffic
-629	-28.8%	▼	1,558	M	Misdemeanor	Hailic
-40	-46.5%	▼	46	CA	Capias	
-9	-36.0%	▼	16	F	Felony	
	-71.4%	▼	10	SC	Show Cause	
+2	-	A	2	CV	Civil Violation	
	-100.0%	▼	0	0	Other	
-260	-3.7%	▼	6,858		Total	
	+22.3%	A	504	WD	Warrant in Debt	Civil
	-7.8%	▼	261	GA	Garnishment	CIVII
	-19.5%	▼	107	UD	Unlawful Detainer	
	+41.7%	▼	85	OT	Other	
	-45.1%	▼	62	DT	Detinue	
	+52.0%	A	38	PP	Preliminary Protective Order	
	+43.5%	A	33	AL	Admin License	
	+16.7%	A	21	PO	Protective Order	
	+36.4%	A	15	SC	Show Cause	
	+133.3%	A	7	IM	Impoundment	
	-16.7%	▼	5	AJ	Abstract	
	-44.4%	▼	5	IN	Interrogatory	
- +3	-	A	3	CC	Counter Claim	
	-25.0%	▼	3	ОС	Overweight	
+3	-	A	3	PR	Petition-Restore Arms	
	+50.0%	A	3	TA	Tenants Assertion	
	-71.4%	▼	2	BF	Bond Forfeiture	
-2	-50.0%	▼	2	ZO	Zoning Violation	
-		\Leftrightarrow	1	MJ	Motion for Judgment	
				CA		
						Civil
		▼		EC		
-13	-12.5%	▼	91		Total	
ъ́ −132	-1.4%	▼	9,423		GRAND TOTAL	
, , , , ,		V V V V		TD	Capias Total Temporary Detention Order Emergency Custody Order Total	Civil Commitments

Category	Summary	Change	% Change	Absolute Change
Felony	379	▼	+1.1%	+4
Garnishment	266	▼	-8.9%	-26
General Civil	571	A	+7.9%	+42
Infraction/Civil Violation	5,260	A	+9.3%	+448

 $[\]ensuremath{^{*}}$ Compared to same time period as previous year

^{**} Case Type Categories are defined in the 2017 Virginia Judicial Workload Assessment

The data reported reflect the case management system. The case types reported may not necessitate judicial involvement.

CPSS - GCMS CASELOAD STATISTICS OF THE GENERAL DISTRICT COUR	CPSS -	- GCMS CASEL	OAD STATISTICS	OF THE GENERAL	DISTRICT COURTS
--	--------	--------------	----------------	----------------	-----------------

January 2024 thru November 2024 Dispositions (Compared to January 2023 thru November 2023)

Roc	kbridge
District: 25	FIPS: 163

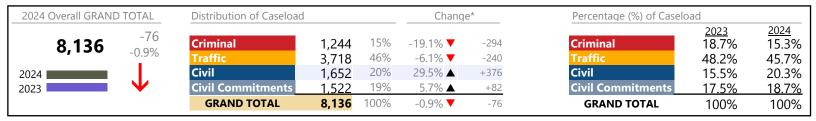
Source: SCV-SQL-Information

Landlord /Tenant	110	A	-18.5%	-25
Misdemeanor	2,326	▼	-19.0%	-546
Other	452	A	-9.1%	-45
Protective Orders	59	A	+37.2%	+16
GRAND TOTAL	9,423	▼	-1.4%	-132

Staunton

January 2024 thru November 2024 Dispositions (Compared to January 2023 thru November 2023)

District: 25 FIPS: 790



Dispositions by Division & Code

Division	Case Type Description	Code	Summary	Change	% Change	Absolute Change
Criminal	Misdemeanor	M	627	▼	-8.2%	-56
Criminal	Felony	F	339	▼	-37.7%	-205
	Capias	CA	152	▼	-24.8%	-50
	Show Cause	SC	68	A	+3.0%	+2
	Civil Violation	CV	54	A	+74.2%	+23
	Motion	MO	2	▼	-81.8%	-9
	Restricted Operators License	RL	2		+100.0%	+1
	Total		1,244	▼	-19.1%	-294
Traffic	Infraction	I	2,946	▼	-6.0%	-189
Hairic	Misdemeanor	M	562	▼	-5.2%	-31
	Capias	CA	151	A	+3.4%	+5
	Other	0	25	▼	-52.8%	-28
	Show Cause	SC	24	A	+100.0%	+12
	Felony	F	7	▼	-46.2%	-6
	Restricted Operators License	RL	2	A	+100.0%	+1
	Motion	MO	1	▼	-50.0%	-1
	Civil Violation	CV	0	▼	-100.0%	-3
	Total		3,718	▼	-6.1%	-240
Civil	Warrant in Debt	WD	670	A	+75.9%	+289
Civii	Garnishment	GA	410	A	+9.0%	+34
	Unlawful Detainer	UD	226	A	+4.1%	+9
	Other	OT	73	A	+40.4%	+21
	Preliminary Protective Order	PP	53	A	+82.8%	+24
	Protective Order	PO	40	A	+48.1%	+13
	Detinue	DT	38	A	+5.6%	+2
	Show Cause	SC	32	\Leftrightarrow		-
	Interrogatory	IN	31	▼	-38.0%	-19
	Abstract	AJ	29	A	+26.1%	+6
	Admin License	AL	24	A	+4.3%	+1
	Impoundment	IM	8	A	+14.3%	+1
	Motion for Judgment	MJ	5	▼	-37.5%	-3
	Bond Forfeiture	BF	4	A	+300.0%	+3
	Counter Claim	CC	4	A	+300.0%	+3
	Petition-Restore Arms	PR	2	\leftrightarrow		-
	Tenants Assertion	TA	2	A	-	+2
	Capias	CA	1	▼	-90.0%	-9
	Cross Claim	CR	0	▼	-100.0%	-1
	Total		1,652	A	29.5%	+376
Civil	Mental Commitment	MC	991	A	+15.0%	+129
Commitments	Other	ОТ	317	▼	-2.5%	-8
	Temporary Detention Order	TD	118	▼	-20.8%	-31
	Emergency Custody Order	EC	57	▼	-21.9%	-16
	Petition	PT	39	_	+25.8%	+8
	Total		1,522	A	5.7%	+82
	GRAND TOTAL		8,136	▼	-0.9%	-76

^{*} Compared to same time period as previous year

^{**} Case Type Categories are defined in the 2017 Virginia Judicial Workload Assessment

The data reported reflect the case management system. The case types reported may not necessitate judicial involvement.

StauntonDistrict: 25 FIPS: 790


January 2024 thru November 2024 Dispositions (Compared to January 2023 thru November 2023)

Dispositions by Major Case Category**				
Category	Summary	Change	% Change	Absolute Change
Felony	346	▼	-37.9%	-211
Garnishment	441	▼	+3.5%	+15
General Civil	719	A	+67.6%	+290
Infraction/Civil Violation	3,025	▼	-6.1%	-197
Involuntary Civil Commitments	356	A		0
Landlord /Tenant	228	A	+5.1%	+11
Misdemeanor	1,193	A	-6.7%	-85
Other	1,735	A	+3.8%	+64
Protective Orders	93	A	+66.1%	+37
GRAND TOTAL	8,136	▼	-0.9%	-76

^{*} Compared to same time period as previous year

WaynesboroDistrict: 25 FIPS: 820

January 2024 thru November 2024 Dispositions (Compared to January 2023 thru November 2023)



Dispositions by Division & Code

Division	Case Type Description	Code	Summary	Change	% Change	Absolute Change
Criminal	Misdemeanor	M	502	A	+12.1%	+54
Criminai	Felony	F	299	A	+4.5%	+13
	Capias	CA	113	▼	-32.3%	-54
	Show Cause	SC	48	A	+26.3%	+10
	Civil Violation	CV	8	▼	-11.1%	-1
	Total		970	A	2.3%	+22
Traffic	Infraction	I	901	A	+32.3%	+220
Haine	Misdemeanor	M	376	A	+14.6%	+48
	Capias	CA	90	A	+60.7%	+34
	Show Cause	SC	27	▼	-41.3%	-19
	Civil Violation	CV	10	A	+25.0%	+2
	Felony	F	10	▼	-23.1%	-3
	Restricted Operators License	RL	3	▼	-70.0%	-7
	Total		1,417	A	24.1%	+275
Civil	Warrant in Debt	WD	1,802	A	+5.7%	+97
CIVII	Garnishment	GA	595	A	+27.7%	+129
	Unlawful Detainer	UD	335	▼	-8.2%	-30
	Detinue	DT	153	▼	-10.5%	-18
	Other	OT	84	▼	-4.5%	-4
	Preliminary Protective Order	PP	56	▼	-3.4%	-2
	Show Cause	SC	31	A	+14.8%	+4
	Admin License	AL	28	A	+21.7%	+5
	Interrogatory	IN	28	▼	-9.7%	-3
	Abstract	AJ	20	A	+81.8%	+9
	Protective Order	PO	20	A	+11.1%	+2
	Motion for Judgment	MJ	8	A	+14.3%	+1
	Detinue Seizure	DZ	4	A	-	+4
	Capias	CA	3	A	+50.0%	+1
	Impoundment	IM	3	▼	-66.7%	-6
	Counter Claim	CC	2	\Leftrightarrow		-
	Tenants Assertion	TA	1	▼	-50.0%	-1
	Bond Forfeiture	BF	0	▼	-100.0%	-1
	Petition-Restore Arms	PR	0	▼	-100.0%	-1
	Total		3,173	A	6.2%	+186
Civil	Temporary Detention Order	TD	99	▼	-1.0%	-1
Commitments	Emergency Custody Order	EC	43	A	+22.9%	+8
Commitments	Total		142	A	5.2%	+7
	GRAND TOTAL		5,702	A	9.4%	+490

Category	Summary	Change	% Change	Absolute Change
Felony	309	▼	+3.3%	+10
Garnishment	623	A	+25.4%	+126
General Civil	1,970	A	+4.4%	+83
Infraction/Civil Violation	919	A	+31.7%	+221
Landlord /Tenant	336	▼	-8.4%	-31
Misdemeanor	881	▼	+12.1%	+95

^{*} Compared to same time period as previous year

^{**} Case Type Categories are defined in the 2017 Virginia Judicial Workload Assessment

The data reported reflect the case management system. The case types reported may not necessitate judicial involvement.

WaynesboroDistrict: 25 FIPS: 820

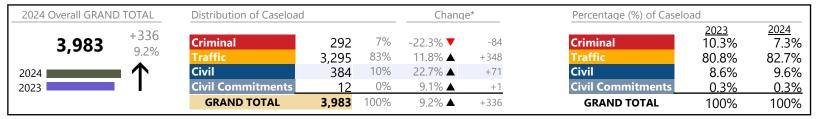
January 2024 thru November 2024 Dispositions (Compared to January 2023 thru November 2023)

Other Protective Orders	588 76	A	-2.3%	-14 0
GRAND TOTAL	5,702	A	9.4%	+490

January 2024 thru November 2024 Dispositions (Compared to January 2023 thru November 2023)

Clarke

District: 26 FIPS: 043



Dispositions by Division & Code

Division	Case Type Description	Code	Summary	Change	% Change	Absolute Change
			, , , , , , , , , , , , , , , , , , ,	Change		
Criminal	Misdemeanor	M F	189	<u> </u>	-27.6%	-72 -16
	Felony Show Cause	SC	34	X	-32.0% +7.7%	-16 +2
	Civil Violation	CV	28	A	+14.3%	+2
	Capias	CA	16	_	+ 14.3% -6.3%	+2 -1
	Motion	MO	15	V	+50.0%	- I +2
			6 4	A	-20.0%	+2 -1
	Restricted Operators License Total	RL	292	<u>▼</u>	-20.0% - 22.3%	-84
Traffic	Infraction	I	2,819		+14.9%	+365
	Misdemeanor	M	461	V	-3.6%	-17
	Show Cause	SC	6	_	+50.0%	+2
	Capias	CA	4		-33.3%	-2 -1
	Felony	F	4	Y	-20.0%	
	Motion	MO	1	<u> </u>	- 44.00/	+1
	Total		3,295		11.8%	+348
Civil	Warrant in Debt	WD	193	A	+35.0%	+50
0.0	Garnishment	GA	68	▼	-10.5%	3-
	Admin License	AL	63	A	+65.8%	+25
	Unlawful Detainer	UD	27	▼	-6.9%	-2
	Other	ОТ	8	▼	-27.3%	-3
	Impoundment	IM	7	A	+40.0%	+2
	Preliminary Protective Order	PP	5	A	+150.0%	+3
	Protective Order	PO	5	A	+400.0%	+4
	Bond Forfeiture	BF	3	\leftrightarrow		
	Restricted Operators License	RL	2	A	-	+2
	Abstract	AJ	1	<u> </u>	_	+1
	Detinue	DT	1	▼	-50.0%	-1
	Motion for Judgment	MJ	1	A	-	+1
	Interrogatory	IN	0	▼	-100.0%	-2
	Show Cause	SC	0	▼	-100.0%	-1
	Total		384	<u> </u>	22.7%	+71
Civil	Temporary Detention Order	TD	9	▼	-10.0%	-1
ommitments	Emergency Custody Order	EC	3	A	+200.0%	+2
	Total		12	A	9.1%	+1

Category	Summary	Change	% Change	Absolute Change
Felony	38	▼	-30.9%	-17
Garnishment	68	▼	-12.8%	-10
General Civil	198	A	+32.9%	+49
Infraction/Civil Violation	2,835	A	+14.9%	+367
Landlord /Tenant	27	▼	-6.9%	-2
Misdemeanor	656	A	-11.8%	-88
Other	151	A	+24.8%	+30
Protective Orders	10	A	+233.3%	+7

^{*} Compared to same time period as previous year

^{**} Case Type Categories are defined in the 2017 Virginia Judicial Workload Assessment

The data reported reflect the case management system. The case types reported may not necessitate judicial involvement.

January 2024 thru November 2024 Dispositions (Compared to January 2023 thru November 2023)

Clarke
District: 26 FIPS: 043

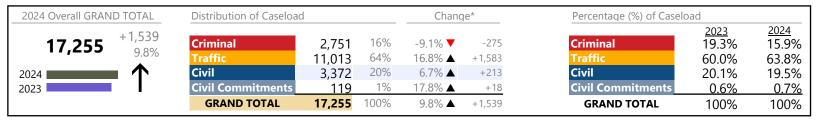
GRAND TOTAL 3,983 ▲ 9.2% +336

The data reported reflect the case management system. The case types reported may not necessitate judicial involvement. 12/11/2024 1:37:28PM

Frederick

January 2024 thru November 2024 Dispositions (Compared to January 2023 thru November 2023)

District: 26 FIPS: 069



Dispositions by Division & Code

Division	Case Type Description	Code	Summary	Change	% Change	Absolute Change
Criminal	Misdemeanor	M	1,510	A	+7.2%	+102
	Felony	F	543	▼	-41.6%	-387
	Capias	CA	330	A	+8.9%	+27
	Show Cause	SC	292	A	+1.0%	+3
	Civil Violation	CV	76	▼	-20.8%	-20
	Total		2,751	▼	-9.1%	-275
Traffic	Infraction	I	8,546	A	+18.7%	+1,348
Harric	Misdemeanor	M	2,246	A	+11.7%	+236
	Capias	CA	114	▼	-8.8%	-11
	Show Cause	SC	62	A	+12.7%	+7
	Felony	F	41	A	+7.9%	+3
	Civil Violation	CV	3	\leftrightarrow		-
	Other	0	1	\leftrightarrow		-
	Total		11,013	A	16.8%	+1,583
Civil	Warrant in Debt	WD	1,578	A	+23.1%	+296
Civii	Garnishment	GA	939	A	+4.6%	+41
	Unlawful Detainer	UD	224	▼	-12.5%	-32
	Admin License	AL	148	▼	-22.9%	-44
	Other	OT	87	lacktriangledown	+35.9%	+23
	Motor Carrier	MC	69	▼	-24.2%	-22
	Overweight	OC	63	▼	-37.0%	-37
	Preliminary Protective Order	PP	58	A	+34.9%	+15
	Protective Order	PO	57	A	+16.3%	+8
	Show Cause	SC	44	A	+10.0%	+4
	Abstract	AJ	26	▼	-33.3%	-13
	Bond Forfeiture	BF	23	\leftrightarrow		-
	Interrogatory	IN	22	A	+83.3%	+10
	Impoundment	IM	19	▼	-61.2%	-30
	Detinue	DT	8	▼	-11.1%	-1
	Petition-Restore Arms	PR	5	A	+400.0%	+4
	Capias	CA	1	\Leftrightarrow		-
	Tenants Assertion	TA	1	▼	-50.0%	-1
	Counter Claim	CC	0	▼	-100.0%	-1
	Motion for Judgment	MJ	0	▼	-100.0%	-3
	Restricted Operators License	RL	0	▼	-100.0%	-4
	Total		3,372	A	6.7%	+213
		TD	78	A	+14.7%	+10
Civil	Temporary Detention Order					
Commitments	Emergency Custody Order	EC	40	A	+21.2%	+7
Commitments				A		
Commitments	Emergency Custody Order	EC				+7

Category	Summary	Change	% Change	Absolute Change
Felony	584	▼	-39.7%	-384
Garnishment	961	A	+5.6%	+51
General Civil	1,595	A	+21.7%	+284

 $[\]ensuremath{^{*}}$ Compared to same time period as previous year

^{**} Case Type Categories are defined in the 2017 Virginia Judicial Workload Assessment

The data reported reflect the case management system. The case types reported may not necessitate judicial involvement.

GRAND TOTAL

January 2024 thru November 2024 Dispositions (Compared to January 2023 thru November 2023)

Fr	ederick
District: 26	FIPS: 069

9.8%

Infraction/Civil Violation	8,758	+16.9%	+1,269
Landlord /Tenant	225	▼ -12.8%	-33
Misdemeanor	3,756	+9.8%	+334
Other	1,261	-0.4%	-5
Protective Orders	115	+25.0%	+23

17,255

January 2024 thru November 2024 Dispositions (Compared to January 2023 thru November 2023)

Page District: 26 FIPS: 139

2024 Overall GRAND TOTAL Distribution of Caseload Change* Percentage (%) of Caseload 2023 21.6% 2024 +304 14% -421 Criminal 824 -33.8% **T** Criminal 13.6% 6,061 5.3% 67% 4,039 21.5% +715 57.7% 66.6% Civil Civil -1.0% **▼** 1,125 19% -11 19.7% 18.6% 2024 **Civil Commitments** 1% 40.4% ▲ 2023 +21 **Civil Commitments** 0.9% 1.2% 73 **GRAND TOTAL** 6,061 100% 5.3% ▲ +304 **GRAND TOTAL** 100% 100%

Dispositions by Division & Code

Felony	Division	Case Type Description	Code	Summary	Change	% Change	Absolute Change
Felony	Criminal	Misdemeanor	M	379	▼	-43.9%	-297
Capias	Criminal	Felony	F		▼	-23.2%	-94
Civil Violation		Show Cause	SC	64	▼	-8.6%	-6
Motion Restricted Operators License RL 0 ▼ -100.0% -2		Capias	CA	45	▼	-33.8%	-23
Restricted Operators License RL 0 V -100.0% -2 Total 824 V -33.8% -421 Infraction 1 3,279 △ +31.7% +785 Misdemeanor M 719 V -7.5% -55 Show Cause SC 22 V -8.3% -2 Capias CA 12 V -36.8% -7 Felony F 7 V -41.7% -5 Restricted Operators License RL 0 V -100.0% -2 Total 4,039 △ 21.5% +711 Civil Warrant in Debt WD 490 △ +111.1% +45 Garnishment GA 335 V -0.9% -3 Unlawful Detainer UD 84 V -15.2% -15 Other Other OT 50 △ -10.7% -6 Preliminary Protective Order PP 33 △ +65.5% +13 Detinue DT 28 △ +40.0% +8 Interrogatory IN 23 V -64.6% -44 Admin License AL 19 V -13.6% -3 Admin License AL 19 V -13.6% -3 Admin License AL 19 V -13.6% -3 Admin License SC 11 V -71.1% -22 Impoundment IM 8 △ +700.0% +7 Counter Claim CC 3 △ +700.0% +7 Counter Claim CC 3 △ +50.0% +1 Detition Tap OV -100.0% -7 Tenants Assertion TA O V -100.0% -7 Tenants Assertion TA O V -100.0% -7 Total 1,125 V -1.0% -11 Civil Commitments Image Tap T		Civil Violation	CV		A	+4.3%	+1
Traffic		Motion	MO	1	\Leftrightarrow		-
Traffic		Restricted Operators License	RL	0		-100.0%	-2
Misdemeanor		Total		824	▼	-33.8%	-421
Show Cause	Traffic		I	3,279	A		+789
Capias	Hailic	Misdemeanor	M		▼		-58
Felony		Show Cause	SC	22	▼		-2
Restricted Operators License RL 0 ▼ -100.0% -2 Total 4,039 ▲ 21.5% +715 Civil Garnishment GA 335 ▼ -0.9% -3 Unlawful Detainer UD 84 ▼ -15.2% -15 Other OT 50 ▲ -10.7% -6 Preliminary Protective Order PP 33 ▲ +65.0% +11 Detinue DT 28 ▲ +40.0% +8 Interrogatory IN 23 ▼ -64.6% -44 Protective Order PO 23 ▲ +27.8% +5 Admin License AL 19 ▼ -13.6% -3 Abstract AJ 13 ▲ +30.0% +3 Show Cause SC 11 ▼ -71.1% -27 Impoundment IM 8 ▲ +700.0% +7 Overweight OC 4 ▲ - +4 Counter Claim CC 3 ▲ +50.0% +1 Motion for Judgment MJ 1 ⊕ Petition-Restore Arms PR 0 ▼ -100.0% -7 Tenants Assertion TA 0 ▼ -100.0% -7 Tenants Assertion Th 0 ▼ -100.0% -7 Total 1,125 ▼ -1.0% -11 Civil Commitments Temporary Detention Order EC 26 ▲ +8.3% +20 Medical Emergency Temporary Detention Order MT 0 ▼ -100.0% -7 Medical Emergency Temporary Detention Order MT 0 ▼ -100.0% -7 Medical Emergency Temporary Detention Order MT 0 ▼ -100.0% -7 Medical Emergency Temporary Detention Order MT 0 ▼ -100.0% -7 Medical Emergency Temporary Detention Order MT 0 ▼ -100.0% -7 Temporary Detention Order EC 26 ▲ +8.3% +20 Medical Emergency Temporary Detention Order MT 0 ▼ -100.0% -7 Temporary Detention Order MT 0 ▼ -100.0% -7 Temporary Detention Order EC 26 ▲ +8.3% +20 Motion Female		Capias	CA	12	▼		-7
Total Warrant in Debt WD 490			F	7	▼		-5
Civil Warrant in Debt		Restricted Operators License	RL	0	▼	-100.0%	-2
Garnishment GA 335 V -0.9% -20		Total		4,039	A	21.5%	+715
Carmistment	Civil	Warrant in Debt	WD	490	A		+49
Other OT 50 ▲ -10.7% -6 Preliminary Protective Order PP 33 ▲ +65.0% +11 Detinue DT 28 ▲ +40.0% +8 Interrogatory IN 23 ▼ -64.6% -42 Protective Order PO 23 ▲ +27.8% +5 Admin License AL 19 ▼ -13.6% -3 Abstract AJ 13 ▲ +30.0% +3 Show Cause SC 11 ▼ -71.1% -27 Impoundment IM 8 ▲ +700.0% +4 Overweight OC 4 ▲ -7 +4 Counter Claim CC 3 ▲ +50.0% +1 Motion for Judgment MJ 1 ● -4 Petition-Restore Arms PR 0 ▼ -100.0% -7 Restricted Operators License RL	Civii	Garnishment	GA	335	▼	-0.9%	-3
Preliminary Protective Order PP 33 ▲ +65.0% +13 Detinue DT 28 ▲ +40.0% +8 Interrogatory IN 23 ▼ -64.6% -42 Protective Order PO 23 ▲ +27.8% +5 Admin License AL 19 ▼ -13.6% -2 Abstract AJ 13 ▲ +30.0% +3 Show Cause SC 11 ▼ -71.1% -27 Impoundment IM 8 ▲ +700.0% +7 Counter Claim CC 3 ▲ +50.0% +1 Motion for Judgment MJ 1 → - Motion-Restore Arms PR 0 ▼ -100.0% -2 Restricted Operators License RL 0 ▼ -100.0% -7 Tenants Assertion TA 0 ▼ -100.0% -7 Third Party Claim		Unlawful Detainer	UD		▼	-15.2%	-15
Detinue			OT		A		-6
Interrogatory			PP		A		+13
Protective Order					A		+8
Admin License AL 19 ▼ -13.6% -3 Abstract AJ 13					▼		-42
Abstract Show Cause SC 111 ▼ -71.1% -27 Impoundment IM 8		,			A		+5
Show Cause SC 11 ▼ -71.1% -27 Impoundment IM 8					▼		-3
Impoundment					A		+3
Overweight Counter Claim OC 4 ▲ - +24 Counter Claim A +50.0% +1 Motion for Judgment Petition-Restore Arms Restricted Operators License Restricted Operators License RL O PR 0 ▼ -100.0% -2 Restricted Operators License Tants Assertion Tant Third Party Claim TA 0 ▼ -100.0% -1 Total Tot					▼		-27
Counter Claim					A	+700.0%	+7
Motion for Judgment MJ 1 → Petition-Restore Arms PR 0 ▼ -100.0% -2 Restricted Operators License RL 0 ▼ -100.0% -1 Tenants Assertion TA 0 ▼ -100.0% -1 Third Party Claim TH 0 ▼ -100.0% -1 Total 1,125 ▼ -1.0% -1 Civil Temporary Detention Order TD 47 Δ +74.1% +20 Emergency Custody Order EC 26 Δ +8.3% +2 Medical Emergency Temporary Detention Order MT 0 ▼ -100.0% -1					A	-	+4
Petition-Restore Arms				3	A	+50.0%	+1
Restricted Operators License				1			-
Tenants Assertion TA 0 ▼ -100.0% -1 Third Party Claim TH 0 ▼ -100.0% -1 Total 1,125 ▼ -1.0% -1 Civil Commitments Temporary Detention Order TD 47 ▲ +74.1% +20 Emergency Custody Order EC 26 ▲ +8.3% +2 Medical Emergency Temporary Detention Order MT 0 ▼ -100.0% -1							-2
Third Party Claim TH 0 ▼ -100.0% -1 Civil Commitments Temporary Detention Order TD 47 ▲ +74.1% +20 Emergency Custody Order Mdcical Emergency Temporary Detention Order EC 26 ▲ +8.3% +2 Medical Emergency Temporary Detention Order MT 0 ▼ -100.0% -1		·					
Civil Commitments Total 1,125 ▼ -1.0% -11 Commitments Temporary Detention Order TD 47 ▲ +74.1% +20 Commitments Emergency Custody Order EC 26 ▲ +8.3% +20 Medical Emergency Temporary Detention Order MT 0 ▼ -100.0% -1							
Civil CommitmentsTemporary Detention OrderTD47▲+74.1%+20CommitmentsEmergency Custody OrderEC26▲+8.3%+2Medical Emergency Temporary Detention OrderMT0▼-100.0%-1			TH				
Commitments Emergency Custody Order EC 26 +8.3% +2 Medical Emergency Temporary Detention Order MT 0 -100.0% -1				1,125	▼		-11
Commitments Emergency Custody Order EC 26 ▲ +8.3% +2 Medical Emergency Temporary Detention Order MT 0 ▼ -100.0% -1	Civil				A		+20
Medical Emergency Temporary Detention Order WI 0 -100.0% -					A		+2
Total 73 ▲ 40.4% +21		Medical Emergency Temporary Detention Order	MT			-100.0%	-1
		Total		73	A	40.4%	+21

Dispositions by Major Case Category**

Category	Summary	Change	% Change	Absolute Change
Felony	318	▼	-23.7%	-99
Garnishment	358	▼	-11.2%	-45
General Civil	522	A	+12.3%	+57
Infraction/Civil Violation	3,307	A	+31.6%	+794

6,061

 \blacktriangle

The data reported reflect the case management system. The case types reported may not necessitate judicial involvement.

GRAND TOTAL

5.3%

+304

 $[\]ensuremath{^{*}}$ Compared to same time period as previous year

 $^{^{\}star\star}$ Case Type Categories are defined in the 2017 Virginia Judicial Workload Assessment

CDCC	CCNIC CACELOAD	CTATICTICS OF T		DISTRICT COURTS
LP33 -	GUIVIN CANFI CALL	STATISTICS OF	I MF (3FNFKAI	DISTRICT COURTS

January 2024 thru November 2024 Dispositions (Compared to January 2023 thru November 2023)

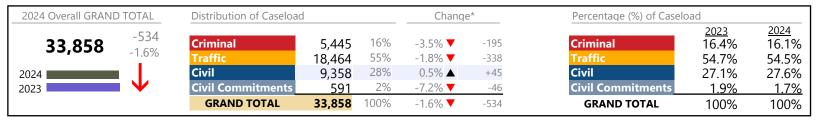
District: 26 FIPS: 139

Page

GRAND TOTAL	6,061	A	5.3%	+304
Protective Orders	56	A	+47.4%	+18
Other	318	A	-12.4%	-45
Misdemeanor	1,098	▼	-24.7%	-360
Landlord /Tenant	84	•	-16.0%	-16

RockinghamDistrict: 26 FIPS: 165

January 2024 thru November 2024 Dispositions (Compared to January 2023 thru November 2023)



Dispositions by Division & Code

Division	Case Type Description	Code	Summary	Change	% Change	Absolute Change
Criminal	Misdemeanor	M	2,985	A	+2.0%	+58
Criminal	Felony	F	1,562	▼	-9.3%	-160
· ·	Capias	CA	424	▼	-18.0%	-93
	Show Cause	SC	336	▼	-3.4%	-12
	Civil Violation	CV	138	A	+10.4%	+13
	Restricted Operators License	RL	0	▼	-100.0%	-1
	Total		5,445	▼	-3.5%	-195
Traffic	Infraction	I	13,691	▼	-5.1%	-738
Harric	Misdemeanor	M	4,284	A	+1.8%	+76
	Civil Violation	CV	298	A	+4,157.1%	+291
	Felony	F	64	A	+23.1%	+12
	Capias	CA	61	A	+41.9%	+18
	Show Cause	SC	58	A	+11.5%	+6
	Restricted Operators License	RL	8	▼	-20.0%	-2
	Other	0	0	▼	-100.0%	-1
	Total		18,464	▼	-1.8%	-338
Civil	Warrant in Debt	WD	5,466	A	+11.6%	+566
Civii	Garnishment	GA	1,211	▼	-13.1%	-182
	Unlawful Detainer	UD	926	▼	-25.2%	-312
	Admin License	AL	297	A	+23.2%	+56
	Other	OT	235	A	+10.8%	+23
	Impoundment	IM	229	A	+50.7%	+77
	Detinue	DT	199	A	+10.6%	+19
	Preliminary Protective Order	PP	165	▼	-10.3%	-19
	Interrogatory	IN	149	▼	-15.8%	-28
	Bond Forfeiture	BF	138	▼	-4.8%	-7
	Protective Order	PO	132	▼	-20.0%	-33
	Show Cause	SC	108	▼	-41.3%	-76
	Abstract	AJ	58	▼	-38.3%	-36
	Motion for Judgment	MJ	25	A	+38.9%	+7
	Capias	CA	6	▼	-40.0%	-4
	Overweight	OC	6	A	+500.0%	+5
	Petition-Restore Arms	PR	3	\Leftrightarrow		-
	Tenants Assertion	TA	3	▼	-57.1%	-4
	Counter Claim	CC	1	▼	-87.5%	-7
	Cross Claim	CR	1	A	-	+1
	Restricted Operators License	RL	0		-100.0%	-1
	Total		9,358	A	0.5%	+45
Civil	Temporary Detention Order	TD	236	▼	-6.0%	-15
Commitments	Mental Commitment	MC	154	▼	-8.9%	-15
Commitments	Emergency Custody Order	EC	123	▼	-9.6%	-13
	Petition	PT	50	▼	-19.4%	-12
	Other	OT	22	A	+22.2%	+4
	Medical Emergency Temporary Detention Order	MT	5	A	+400.0%	+4
	Medical Emergency Custody Order	ME	1	A	-	+1
	Total		591	▼	-7.2%	-46
	GRAND TOTAL		33,858	▼	-1.6%	-534

^{*} Compared to same time period as previous year

^{**} Case Type Categories are defined in the 2017 Virginia Judicial Workload Assessment

The data reported reflect the case management system. The case types reported may not necessitate judicial involvement.

RockinghamDistrict: 26 FIPS: 165

January 2024 thru November 2024 Dispositions (Compared to January 2023 thru November 2023)

Dispositions by Major Case Category**				
Category	Summary	Change	% Change	Absolute Change
Felony	1,626	A	-8.3%	-148
Garnishment	1,360	▼	-13.4%	-210
General Civil	5,738	A	+11.7%	+601
Infraction/Civil Violation	14,133	A	-3.0%	-430
Involuntary Civil Commitments	72	A	-10.0%	-8
Landlord /Tenant	929	▼	-25.4%	-316
Misdemeanor	7,277	▼	+1.8%	+130
Other	2,426	A	-4.0%	-101
Protective Orders	297	▼	-14.9%	-52
GRAND TOTAL	33,858	▼	-1.6%	-534

^{*} Compared to same time period as previous year

Shenandoah

FIPS: 171

District: 26

January 2024 thru November 2024 Dispositions (Compared to January 2023 thru November 2023)

2024 Overall GRAND TOTAL Distribution of Caseload Percentage (%) of Caseload Change* 2023 12.7% 2024 +1,147 10% -170 Criminal 10.1% Criminal 1,242 -12.0% **▼** 12,290 10.3% 75% 74.7% 9,176 16.0% ▲ +1,26771.0% Civil Civil 1,811 15% 3.1% ▲ +55 15.8% 14.7% **Civil Commitments** 0% -7.6% **▼ Civil Commitments** 0.6% 0.5% 2023 61 +1,147 **GRAND TOTAL** 12,290 100% 10.3% ▲ **GRAND TOTAL** 100% 100%

Dispositions by Division & Code

Division	Case Type Description	Code	Summary	Change	% Change	Absolute Change
Criminal	Misdemeanor	M	619	▼	-14.5%	-10!
Crimina	Felony	F	311	▼	-22.6%	-9
	Show Cause	SC	143	A	+66.3%	+5
	Capias	CA	102	▼	-25.0%	-3-
	Civil Violation	CV	55	A	+3.8%	+,
	Motion	MO	12	A	+9.1%	+
	Total		1,242	▼	-12.0%	-170
Traffic	Infraction	I	7,269	A	+23.9%	+1,400
Haine	Misdemeanor	M	1,790	▼	-7.0%	-13
	Capias	CA	55	A	+5.8%	+
	Show Cause	SC	34	▼	-12.8%	-
	Felony	F	25	A	+8.7%	+
	Civil Violation	CV	2	A	+100.0%	+
	Motion	MO	1	A	-	+
	Total		9,176	A	16.0%	+1,26
Civil	Warrant in Debt	WD	849	A	+13.7%	+10
Civii	Garnishment	GA	516	A	+4.9%	+2
	Unlawful Detainer	UD	167	▼	-4.6%	-
	Other	OT	62	A	-12.7%	-
	Admin License	AL	61	▼	-6.2%	-
	Show Cause	SC	32	A	+23.1%	+
	Preliminary Protective Order	PP	25	▼	-30.6%	-1
	Abstract	AJ	20	▼	-60.0%	-3
	Bond Forfeiture	BF	17	▼	-26.1%	-
	Protective Order	PO	16	▼	-20.0%	
	Interrogatory	IN	13	▼	-35.0%	
	Impoundment	IM	12	A	+33.3%	+
	Detinue	DT	11	A	+10.0%	+
	Overweight	OC	6	A	+200.0%	+
	Motion for Judgment	MJ	2	\Leftrightarrow		
	Capias	CA	1	▼	-75.0%	-3
	Tenants Assertion	TA	1	A	-	+
	Counter Claim	CC	0	▼	-100.0%	-{
	Restricted Operators License	RL	0	▼	-100.0%	-1
	Total		1,811	A .	3.1%	+5!
Civil	Temporary Detention Order	TD	33	▼	-21.4%	-(
ommitmen	Emergency Custody Order	EC	28		+16.7%	+4
	Total		61	▼	-7.6%	-5

Dispositions by Major Case Category**

GRAND TOTAL

Category	Summary	Change	% Change	Absolute Change
Felony	336	▼	-20.9%	-89
Garnishment	529	▼	+3.3%	+17
General Civil	872	A	+14.3%	+109
Infraction/Civil Violation	7,332	A	+23.7%	+1,407
Landlord /Tenant	168	A	-4.0%	-7

12,290

10.3%

+1,147

 $[\]ensuremath{^{*}}$ Compared to same time period as previous year

^{**} Case Type Categories are defined in the 2017 Virginia Judicial Workload Assessment

The data reported reflect the case management system. The case types reported may not necessitate judicial involvement.

CPSS - GCMS CASELOAD STATISTICS OF THE GENERAL DISTRICT COUR	CPSS -	- GCMS CASELO	AD STATISTICS	OF THE GENERAL	. DISTRICT COURTS
--	--------	---------------	---------------	----------------	-------------------

January 2024 thru November 2024 Dispositions (Compared to January 2023 thru November 2023)

Shen	andoah
District: 26	FIPS: 171

Misdemeanor	2,409	▼	-9.1%	-241
Other	603	A	-5.3%	-34
Protective Orders	41	▼	-26.8%	-15
GRAND TOTAL	12,290	A	10.3%	+1,147


The data reported reflect the case management system. The case types reported may not necessitate judicial involvement.

^{*} Compared to same time period as previous year ** Case Type Categories are defined in the 2017 Virginia Judicial Workload Assessment

Warren

January 2024 thru November 2024 Dispositions (Compared to January 2023 thru November 2023)

District: 26 FIPS: 187



Dispositions by Division & Code

Division	Case Type Description	Code	Summary	Change	% Change	Absolute Change
Criminal	Misdemeanor	M	1,223	A	+8.0%	+91
Criminal	Felony	F	555	A	+3.9%	+21
	Capias	CA	174	▼	-9.4%	-18
	Show Cause	SC	159	▼	-22.4%	-46
	Civil Violation	CV	65	A	+1.6%	+1
	Restricted Operators License	RL	0	▼	-100.0%	-1
	Total		2,176	A	2.3%	+48
Traffic	Infraction	I	3,751	▼	-5.4%	-214
Hairic	Misdemeanor	M	1,236	A	+10.7%	+119
	Civil Violation	CV	79	A	+3,850.0%	+77
	Capias	CA	40	▼	-25.9%	-14
	Show Cause	SC	35	▼	-25.5%	-12
	Felony	F	21	▼	-12.5%	-3
	Other	0	11	A	_	+1
	Total		5,163	▼	-0.9%	-46
Civil	Warrant in Debt	WD	1,017	A	+29.9%	+234
CIVII	Garnishment	GA	651	A	+16.0%	+90
	Unlawful Detainer	UD	189	▼	-14.5%	-32
l l	Impoundment	IM	130	A	+19.3%	+21
l l	Admin License	AL	102	A	+21.4%	+18
	Other	OT	62	A	+21.6%	+11
	Detinue	DT	50	A	+11.1%	+5
	Show Cause	SC	37	A	+94.7%	+18
	Preliminary Protective Order	PP	34	A	+6.3%	+2
	Interrogatory	IN	31	A	+138.5%	+18
l l	Protective Order	PO	25	▼	-10.7%	-3
	Abstract	AJ	17	▼	-66.7%	-34
	Bond Forfeiture	BF	9	A	+80.0%	+4
	Overweight	OC	5	A	+150.0%	+3
	Tenants Assertion	TA	4	A	+300.0%	+3
l l	Counter Claim	CC	2	▼	-60.0%	-3
	Motion for Judgment	MJ	1	▼	-50.0%	-1
	Petition-Restore Arms	PR	1	▼	-50.0%	-1
	Capias	CA	0	▼	-100.0%	-2
	Restricted Operators License	RL	0	▼	-100.0%	-1
	Third Party Claim	TH	0	▼	-100.0%	-2
	Total		2,367		17.2%	+348
Civil	Temporary Detention Order	TD	74	▼	-22.1%	-21
Commitments	Emergency Custody Order	EC	44		+22.2%	+8
	Total		118	▼	-9.9%	-13
	GRAND TOTAL		9,824	A	3.6%	+337

Dispositions by Major Case Category**

Category	Summary	Change	% Change	Absolute Change
Felony	576	▼	+3.2%	+18
Garnishment	682	A	+18.8%	+108
General Civil	1,082	▼	+28.7%	+241

^{*} Compared to same time period as previous year

The data reported reflect the case management system. The case types reported may not necessitate judicial involvement.

^{**} Case Type Categories are defined in the 2017 Virginia Judicial Workload Assessment

CPSS - GCMS CASELOAD STATISTICS OF THE GENERAL DISTRICT COUR	CPSS -	- GCMS CASELO	AD STATISTICS	OF THE GENERAL	. DISTRICT COURTS
--	--------	---------------	---------------	----------------	-------------------

January 2024 thru November 2024 Dispositions (Compared to January 2023 thru November 2023)

		Warren
	District: 26	FIPS: 187
_	-3.3%	-132
A	-13.1%	-29
▼	+9.2%	+208

Infraction/Civil Violation	3,901	_	-3.3%	-132
Landlord /Tenant	193	A	-13.1%	-29
Misdemeanor	2,459	▼	+9.2%	+208
Other	872	▼	-8.0%	-76
Protective Orders	59	▼	-1.7%	-1
GRAND TOTAL	9,824	A	3.6%	+337

12/11/2024 1:37:28PM

Winchester

January 2024 thru November 2024 Dispositions (Compared to January 2023 thru November 2023)

District: 26 FIPS: 840

2024 Overall GRAND	O TOTAL	Distribution of Caseload	d		Change*		Percentage (%) of Caselo	Percentage (%) of Caseload	
10,842	+961 9.7%	Criminal Traffic	2,588 4,327	24% 40%	14.2% ▲ 9.2% ▲	+322	Criminal Traffic	2023 22.9% 40.1%	2024 23.9% 39.9%
2024	\uparrow	Civil Commitments	3,529 398	33% 4%	5.6% ▲ 29.2% ▲	+186	Civil Commitments	33.8% 3.1%	32.5% 32.7%
		GRAND TOTAL	10,842	100%	9.7% ▲	+961	GRAND TOTAL	100%	100%

Dispositions by Division & Code

Division	Case Type Description	Code	Summary	Change	% Change	Absolute Change
Criminal	Misdemeanor	M	1,497	A	+12.4%	+165
Criminal	Felony	F	535	A	+22.4%	+98
	Capias	CA	294	A	+8.5%	+23
	Show Cause	SC	229	A	+25.1%	+40
	Civil Violation	CV	33	▼	-23.3%	-1(
	Total		2,588	A	14.2%	+322
Traffic	Infraction	I	3,028	A	+7.7%	+217
Harric	Misdemeanor	M	997	A	+15.9%	+137
	Other	0	215	A	+9.7%	+19
	Capias	CA	39	▼	-25.0%	-13
	Show Cause	SC	27	▼	-18.2%	-(
	Felony	F	21	A	+90.9%	+1(
	Civil Violation	CV	0	▼	-100.0%	
	Total		4,327	A	9.2%	+363
Civil	Warrant in Debt	WD	1,457	A	+16.7%	+209
Civii	Garnishment	GA	1,213	A	+2.4%	+29
	Unlawful Detainer	UD	299	▼	-12.3%	-42
	Admin License	AL	160	A	+44.1%	+49
	Abstract	AJ	89	A	+30.9%	+2
	Other	OT	70	▼	-10.3%	-8
	Detinue	DT	58	▼	-44.8%	-47
	Protective Order	PO	49	▼	-3.9%	-7
	Preliminary Protective Order	PP	40	A	+42.9%	+1
	Impoundment	IM	22	A	+37.5%	+(
	Bond Forfeiture	BF	21	▼	-19.2%	- 5
	Interrogatory	IN	19	A	+26.7%	+4
	Show Cause	SC	18	▼	-53.8%	-21
	Zoning Violation	ZO	10	▼	-50.0%	-1(
	Motion for Judgment	MJ	2	A	-	+2
	Counter Claim	CC	1	A	-	+
	Petition-Restore Arms	PR	1	▼	-66.7%	-2
	Capias	CA	0	▼	-100.0%	-4
	Tenants Assertion	TA	0	▼	-100.0%	-!
	Third Party Claim	TH	0	▼	-100.0%	-1
	Total		3,529	A	5.6%	+186
Civil	Mental Commitment	МС	227	A	+18.8%	+36
ommitment	Temporary Detention Order	TD	83	A	+48.2%	+27
minitine nt	Emergency Custody Order	EC	63	A	+40.0%	+18
	Other	OT	22	A	+57.1%	+8
	Medical Emergency Temporary Detention Order	MT	3	A	+50.0%	+1
	Total		398	A	29.2%	+90
				-	-	

Dispositions by Major Case Category**

Category	Summary	Change	% Change	Absolute Change
Felony	556	A	+24.1%	+108
Garnishment	1,232	A	+2.8%	+33

10,842

GRAND TOTAL

The data reported reflect the case management system. The case types reported may not necessitate judicial involvement.

+961

9.7%

^{*} Compared to same time period as previous year

^{**} Case Type Categories are defined in the 2017 Virginia Judicial Workload Assessment

January 2024 thru November 2024 Dispositions (Compared to January 2023 thru November 2023)

Win	chester
Dictrict: 26	EIDC: 840

General Civil	1,524	A	+11.7%	+160
Infraction/Civil Violation	3,276	▼	+7.4%	+225
Involuntary Civil Commitments	22	A	+57.1%	+8
Landlord /Tenant	299	▼	-13.6%	-47
Misdemeanor	2,504	▼	+13.2%	+292
Other	1,340	A	+14.7%	+172
Protective Orders	89	A	+12.7%	+10
GRAND TOTAL	10,842		9.7%	+961

The data reported reflect the case management system. The case types reported may not necessitate judicial involvement.

^{*} Compared to same time period as previous year

January 2024 thru November 2024 Dispositions (Compared to January 2023 thru November 2023)

Bland

District: 27 FIPS: 021

2024 Overall GRAND TOTAL	Distribution of Caseload	d		Change*		Percentage (%) of Caselo	Percentage (%) of Caseload	
6,532 -1,158	Criminal	409 5,806	6% 89%	10.5% ▲ -18.1% ▼	+39	Criminal Traffic	2023 4.8% 92.2%	2024 6.3% 88.9%
2024	Civil	308	5%	41.9% ▲	+91	Civil	2.8%	4.7%
2023	Civil Commitments	6,532	100%	-18.2% ▼ -15.1% ▼	-1,158	Civil Commitments GRAND TOTAL	<u>0.1%</u> 100%	<u>0.1%</u> 100%

Dispositions by Division & Code

Division	Case Type Description	Code	Summary	Change	% Change	Absolute Change
Criminal	Misdemeanor	M	225	A	+31.6%	+54
Criminal	Felony	F	135	▼	-16.1%	-26
	Show Cause	SC	31	A	+34.8%	+8
	Capias	CA	11	\Leftrightarrow		-
	Civil Violation	CV	7	A	+75.0%	+3
	Total		409	A	10.5%	+39
Traffic	Infraction	I	4,756	▼	-17.1%	-979
Hailic	Misdemeanor	M	1,036	▼	-22.9%	-308
	Civil Violation	CV	11	A	+83.3%	+5
	Capias	CA	1	\Leftrightarrow		-
	Felony	F	1	\Leftrightarrow		-
	Show Cause	SC	11	▼	-80.0%	-4
	Total		5,806	▼	-18.1%	-1,286
Civil	Warrant in Debt	WD	151	A	+122.1%	+83
CIVII	Garnishment	GA	39	A	+21.9%	+7
	Overweight	OC	28	A	+86.7%	+13
	Motor Carrier	MC	26	A	+8.3%	+2
	Bond Forfeiture	BF	16	A	+6.7%	+1
	Admin License	AL	13	▼	-62.9%	-22
	Unlawful Detainer	UD	11	A	+120.0%	+6
	Other	OT	10	▼	-9.1%	-1
	Preliminary Protective Order	PP	7	A	+75.0%	+3
	Detinue	DT	3	A	+50.0%	+1
	Protective Order	PO	2	A	-	+2
	Abstract	AJ	1	▼	-66.7%	-2
	Show Cause	SC	1	A	-	+1
	Counter Claim	CC	0	▼	-100.0%	-1
	Impoundment	IM	0	▼	-100.0%	-1
	Tenants Assertion	TA	0		-100.0%	-1
	Total		308	A	41.9%	+91
Civil	Temporary Detention Order	TD	7	A	+16.7%	+1
Commitments	Emergency Custody Order	EC	2	▼	-60.0%	-3
	Total		9	▼	-18.2%	-2
	GRAND TOTAL		6,532	▼	-15.1%	-1,158

Category	Summary	Change	% Change	Absolute Change
Felony	136	▼	-16.0%	-26
Garnishment	39	A	+21.9%	+7
General Civil	154	A	+120.0%	+84
Infraction/Civil Violation	4,828	A	-16.5%	-956
Landlord /Tenant	11	A	+83.3%	+5
Misdemeanor	1,261	A	-16.8%	-254
Other	94	A	-19.7%	-23
Protective Orders	9	A	+125.0%	+5

^{*} Compared to same time period as previous year

^{**} Case Type Categories are defined in the 2017 Virginia Judicial Workload Assessment

The data reported reflect the case management system. The case types reported may not necessitate judicial involvement.

January 2024 thru November 2024 Dispositions (Compared to January 2023 thru November 2023)

Bland District: 27 FIPS: 021

GRAND TOTAL

6,532

-15.1%

-1,158

January 2024 thru November 2024 Dispositions (Compared to January 2023 thru November 2023)

Carroll
District: 27 FIPS: 035

2024 Overall GRAND TOTAL Distribution of Caseload Percentage (%) of Caseload Change* 2023 4.7% 2024 +133 4% -13.3% **▼** -119 Criminal 4.1% Criminal 778 19,106 0.7% 90% 90.0% 89.5% 17,109 0.2% +34 Civil Civil 1,148 6% 23.4% +218 4.9% 6.0% **Civil Commitments** 0% 2023 0.0% 0 **Civil Commitments** 0.4% 0.4% 71 **GRAND TOTAL** 19,106 100% +133 0.7% 🛦 **GRAND TOTAL** 100% 100%

Dispositions by Division & Code

Division	Case Type Description	Code	Summary	Change	% Change	Absolute Change
Criminal	Misdemeanor	M	428	▼	-20.3%	-109
Criminai	Felony	F	259	▼	-3.0%	-8
	Capias	CA	53	A	+17.8%	+8
	Show Cause	SC	25	A	+38.9%	+7
	Civil Violation	CV	13	▼	-56.7%	-17
	Total		778	▼	-13.3%	-119
Traffic	Infraction	I	14,913	▼	-0.5%	-73
Trairie	Misdemeanor	M	2,151	A	+5.8%	+117
	Felony	F	17	▼	-37.0%	-10
	Show Cause	SC	15	A	+7.1%	+1
	Capias	CA	13		-7.1%	-1
	Total		17,109	A	0.2%	+34
Civil	Warrant in Debt	WD	562	A	+72.4%	+236
CIVII	Garnishment	GA	285	A	+9.6%	+25
	Unlawful Detainer	UD	71	▼	-41.3%	-50
	Other	OT	53	A	+39.5%	+15
	Impoundment	IM	42	▼	-26.3%	-15
	Preliminary Protective Order	PP	33	A	+26.9%	+7
	Protective Order	PO	28	A	+64.7%	+11
	Bond Forfeiture	BF	22	▼	-12.0%	-3
	Admin License	AL	21	A	+50.0%	+7
	Detinue	DT	10	▼	-16.7%	-2
	Overweight	OC	10	▼	-33.3%	-5
	Abstract	AJ	5	▼	-44.4%	-4
	Show Cause	SC	3	▼	-25.0%	-1
	Counter Claim	CC	1	A	-	+1
	Interrogatory	IN	1	▼	-50.0%	-1
	Petition-Restore Arms	PR	1	▼	-66.7%	-2
	Tenants Assertion	TA	0	▼	-100.0%	-1
	Total		1,148	A	23.4%	+218
Civil	Temporary Detention Order	TD	42	A	+5.0%	+2
Commitments	Emergency Custody Order	EC	29	▼	-6.5%	-2
	Total		71		0.0%	0
	GRAND TOTAL		19,106	A	0.7%	+133

Dispositions by Major Case Category**

Category	Summary	Change	% Change	Absolute Change
Felony	276	▼	-6.1%	-18
Garnishment	286	▼	+9.2%	+24
General Civil	574	▼	+67.8%	+232
Infraction/Civil Violation	14,936	▼	-0.6%	-95
Landlord /Tenant	71	▼	-41.8%	-51
Misdemeanor	2,579	▼	+0.3%	+8
Other	323	A	+4.9%	+15
Protective Orders	61	A	+41.9%	+18

 $[\]ensuremath{^{*}}$ Compared to same time period as previous year

The data reported reflect the case management system. The case types reported may not necessitate judicial involvement.

^{**} Case Type Categories are defined in the 2017 Virginia Judicial Workload Assessment

January 2024 thru November 2024 Dispositions (Compared to January 2023 thru November 2023)

Carroll District: 27 FIPS: 035

19,106 0.7% +133 **GRAND TOTAL**

* Compared to same time period as previous year ** Case Type Categories are defined in the 2017 Virginia Judicial Workload Assessment The data reported reflect the case management system. The case types reported may not necessitate judicial involvement.

GRAND TOTAL

January 2024 thru November 2024 Dispositions (Compared to January 2023 thru November 2023)

2,412

Floyd District: 27 FIPS: 063

100%

100%

2024 Overall GRAND TOTAL Distribution of Caseload Percentage (%) of Caseload Change* 2023 11.0% 2024 13% 12.5% +28 Criminal Criminal 302 10.2% -3.2% 67% -122 1,626 -7.0% **▼** 70.1% 67.4% Civil Civil 459 19% 9.0% ▲ +38 16.9% 19.0% 2024 ■ **Civil Commitments** 1% -49.0% **▼** 2023 25 -24 **Civil Commitments** 2.0% 1.0%

-3.2% **▼**

-80

GRAND TOTAL

100%

Dispositions by Division & Code

Division	Case Type Description	Code	Summary	Change	% Change	Absolute Change
Criminal	Misdemeanor	M	200	A	+15.6%	+27
Criminai	Felony	F	63	A	+26.0%	+13
	Civil Violation	CV	17	▼	-56.4%	-22
	Capias	CA	12	A	+140.0%	+7
	Show Cause	SC	10	A	+42.9%	+3
	Total		302	A	10.2%	+28
Traffic	Infraction	I	1,398	▼	-5.0%	-73
Haine	Misdemeanor	M	209	▼	-9.5%	-22
	Show Cause	SC	9	▼	-52.6%	-10
	Capias	CA	8	\leftrightarrow		-
	Felony	F	2	▼	-89.5%	-17
	Total		1,626	▼	-7.0%	-122
Civil	Warrant in Debt	WD	264	A	+26.3%	+55
CIVII	Garnishment	GA	80	▼	-2.4%	-2
	Unlawful Detainer	UD	32	▼	-8.6%	-3
	Other	OT	20	▼	+5.3%	+1
	Preliminary Protective Order	PP	18	A	+38.5%	+5
	Protective Order	PO	11	A	+22.2%	+2
	Interrogatory	IN	9	A	+28.6%	+2
	Show Cause	SC	7	▼	-30.0%	-3
	Impoundment	IM	6	A	+50.0%	+2
	Detinue	DT	5	A	+25.0%	+1
	Admin License	AL	4	▼	-84.6%	-22
	Abstract	AJ	1	▼	-50.0%	-1
	Capias	CA	1	A	-	+1
	Petition-Restore Arms	PR	1	A	-	+1
	Counter Claim	CC	0	▼	-100.0%	-1
	Total		459		9.0%	+38
Civil	Temporary Detention Order	TD	16	▼	-46.7%	-14
Commitments	Emergency Custody Order	EC	9		-52.6%	-10
	Total		25	▼	-49.0%	-24
	GRAND TOTAL		2,412	▼	-3.2%	-80

GRAND TOTAL	2,412	▼	-3.2%	-80
Protective Orders	29	A	+31.8%	+7
Other	101	A	-30.3%	-44
Misdemeanor	409	A	+1.2%	+5
Landlord /Tenant	32	▼	-8.6%	-3
Infraction/Civil Violation	1,415	▼	-6.3%	-95
General Civil	272	A	+24.8%	+54
Garnishment	89	A		0
Felony	65	▼	-5.8%	-4
Category	Summary	Change	% Change	Absolute Change

^{*} Compared to same time period as previous year

^{**} Case Type Categories are defined in the 2017 Virginia Judicial Workload Assessment

January 2024 thru November 2024 Dispositions (Compared to January 2023 thru November 2023)

Galax

District: 27 FIPS: 640

2024 Overall GRAND TOTAL Distribution of Caseload			Change*		Percentage (%) of Caselo	Percentage (%) of Caseload			
3,518	-41 -1.2%	Criminal Traffic	910 1,605	26% 46%	13.2% ▲ -9.8% ▼	+106 -174	Criminal Traffic	2023 22.6% 50.0%	2024 25.9% 45.6%
2024		Civil Commitments	852	24% 4%	25.7% ▲ -49.3% ▼	+174 -147	Civil Civil Commitments	19.1%	24.2%
2023	•	GRAND TOTAL	151 3,518	100%	-49.5% ▼ -1.2% ▼	-41	GRAND TOTAL	8.4% 100%	4.3% 100%

Dispositions by Division & Code

Division	Case Type Description	Code	Summary	Change	% Change	Absolute Change
Criminal	Misdemeanor	M	523	A	+9.6%	+46
Criminal	Felony	F	201	A	+12.9%	+23
	Capias	CA	97	A	+7.8%	+7
	Show Cause	SC	76	A	+65.2%	+30
	Civil Violation	CV	13	\Leftrightarrow		-
	Total		910	A	13.2%	+106
Traffic	Infraction	I	1,318	▼	-3.2%	-43
Hairic	Misdemeanor	M	283	▼	-27.8%	-109
	Felony	F	2	▼	-77.8%	-7
	Capias	CA	1	▼	-87.5%	-7
	Show Cause	SC	1	▼	-85.7%	-6
	Civil Violation	CV	0	<u> </u>	-100.0%	-2
	Total		1,605	▼	-9.8%	-174
Civil	Warrant in Debt	WD	329	A	+32.1%	+80
CIVII	Garnishment	GA	216	A	+23.4%	+41
	Impoundment	IM	77	A	+37.5%	+21
	Detinue	DT	69	A	+32.7%	+17
	Other	OT	51	A	+27.5%	+11
	Unlawful Detainer	UD	41	▼	-4.7%	-2
	Admin License	AL	21	A	+23.5%	+4
	Preliminary Protective Order	PP	17	\leftrightarrow		-
	Protective Order	PO	15	A	+15.4%	+2
	Bond Forfeiture	BF	5	▼	-58.3%	-7
	Show Cause	SC	5	A	-	+5
	Interrogatory	IN	3	A	+200.0%	+2
	Abstract	AJ	2	A	-	+2
	Petition-Restore Arms	PR	1	▼	-50.0%	-1
	Tenants Assertion	TA	0	▼	-100.0%	-1
	Total		852	A	25.7%	+174
Civil	Mental Commitment	MC	89	▼	-59.9%	-133
Commitments	Emergency Custody Order	EC	28	A	+16.7%	+4
Communication	Temporary Detention Order	TD	27	▼	-42.6%	-20
	Medical Emergency Temporary Detention Order	MT	4	▼	-20.0%	-1
	Other	ОТ	3		_	+3
	Total		151	▼	-49.3%	-147

Dispositions by Major Case Category**

GRAND TOTAL

Category	Summary	Change	% Change	Absolute Change
Felony	203	▼	+8.6%	+16
Garnishment	219	A	+24.4%	+43
General Civil	411	A	+33.0%	+102
Infraction/Civil Violation	1,331	▼	-3.3%	-45
Involuntary Civil Commitments	3	A	-	+3
Landlord /Tenant	41	▼	-6.8%	-3
Misdemeanor	806	▼	-7.2%	-63

3,518

-1.2%

^{*} Compared to same time period as previous year

^{**} Case Type Categories are defined in the 2017 Virginia Judicial Workload Assessment

CPSS - GCMS CASELOAD STATISTICS OF THE GENERAL I January 2024 thru November 2024 Dispositions (Compared to January 2024 thru November 2024 Dispositions)			District: 27	Galax FIPS: 640
Other	472	A	-16.9%	-96
Protective Orders	32	A	+6.7%	+2

GRAND TOTAL

3,518

12/11/2024 1:37:28PM

-1.2%

January 2024 thru November 2024 Dispositions (Compared to January 2023 thru November 2023)

District: 27 FIPS: 071

Giles

2024 Overall GRAND TOTAL Distributio		Distribution of Caseload	ion of Caseload		Chang	e*	Percentage (%) of Caselo	Percentage (%) of Caseload	
5,669	-455 -7.4%	Criminal Traffic	492 4.344	9% 77%	12.6% ▲ -12.6% ▼	+55 -625	Criminal Traffic	2023 7.1% 81.1%	2024 8.7% 76.6%
2024 2023	\downarrow	Civil Commitments	784 49	14% 1%	14.5% ▲ 48.5% ▲	+99 +16	Civil Civil Commitments	11.2% 0.5%	13.8% 0.9%
		GRAND TOTAL	5,669	100%	-7.4% ▼	-455	GRAND TOTAL	100%	100%

Dispositions by Division & Code

Division	Case Type Description	Code	Summary	Change	% Change	Absolute Change
Criminal	Misdemeanor	M	302	A	+16.2%	+42
Criminal	Felony	F	100	A	+25.0%	+20
	Show Cause	SC	42	▼	-16.0%	-8
	Civil Violation	CV	26	A	+23.8%	+5
	Capias	CA	22	▼	-15.4%	-4
	Total		492	A	12.6%	+55
Traffic	Infraction	I	3,876	▼	-13.6%	-611
Hailic	Misdemeanor	M	453	▼	-1.7%	3-
	Show Cause	SC	8	A	+14.3%	+1
	Capias	CA	3	▼	-50.0%	-3
	Felony	F	3	▼	-57.1%	-4
	Restricted Operators License	RL	1	\Leftrightarrow		-
	Total	-	4,344	▼	-12.6%	-625
Civil	Warrant in Debt	WD	432	A	+47.9%	+140
CIVII	Garnishment	GA	178	A	+6.6%	+11
	Unlawful Detainer	UD	93	▼	-18.4%	-21
	Preliminary Protective Order	PP	22	▼	-38.9%	-14
	Other	OT	16	A	-27.3%	-6
	Admin License	AL	11	▼	-35.3%	-6
	Protective Order	PO	11	▼	-35.3%	-6
	Bond Forfeiture	BF	10	A	+100.0%	+5
	Abstract	AJ	6	\leftrightarrow		-
	Impoundment	IM	2	A	+100.0%	+1
	Overweight	OC	2	A	+100.0%	+1
	Detinue	DT	1	▼	-80.0%	-4
	Interrogatory	IN	0	▼	-100.0%	-1
	Petition-Restore Arms	PR	0	▼	-100.0%	-1
	Total		784	A	14.5%	+99
Civil	Temporary Detention Order	TD	37	A	+42.3%	+11
Commitments	Emergency Custody Order	EC	9	A	+28.6%	+2
communents —	Other	OT	3	A	-	+3
	Total		49	A	48.5%	+16
<u> </u>	GRAND TOTAL		5,669		-7.4%	-455

Category	Summary	Change	% Change	Absolute Change
Felony	103	▼	+18.4%	+16
Garnishment	178	▼	+6.0%	+10
General Civil	435	A	+46.0%	+137
Infraction/Civil Violation	3,904	A	-13.4%	-605
Involuntary Civil Commitments	3	A	-	+3
Landlord /Tenant	93	▼	-18.4%	-21
Misdemeanor	756	A	+4.7%	+34
Other	164	A	-5.2%	-9
Protective Orders	33	▼	-37.7%	-20

^{*} Compared to same time period as previous year

^{**} Case Type Categories are defined in the 2017 Virginia Judicial Workload Assessment

The data reported reflect the case management system. The case types reported may not necessitate judicial involvement.

January 2024 thru November 2024 Dispositions (Compared to January 2023 thru November 2023)

GilesDistrict: 27 FIPS: 071

GRAND TOTAL 5,669 ▼ -7.4% -455

12/11/2024 1:37:28PM

GraysonDistrict: 27 FIPS: 077

January 2024 thru November 2024 Dispositions (Compared to January 2023 thru November 2023)

2024 Overall GRAND TOTAL Distribution of Caseload		Change*		Percentage (%) of Case	Percentage (%) of Caseload					
	4 = 0.0	-192	.	400	250/	22.20/ -	115		<u>2023</u>	<u>2024</u>
	1,583	-10.8%	Criminal	400	25%	-22.3% ▼	-115	Criminal	29.0%	25.3%
	•	- 10.076	Traffic	577	36%	-5.3% ▼	-32	Traffic	34.3%	36.4%
2024			Civil	580	37%	-4.9% ▼	-30	Civil	34.4%	36.6%
2023		• •	Civil Commitments	26	2%	-36.6% ▼	-15	Civil Commitments	2.3%	1.6%
			GRAND TOTAL	1,583	100%	-10.8% ▼	-192	GRAND TOTAL	100%	100%

Dispositions by Division & Code

Division	Case Type Description	Code	Summary	Change	% Change	Absolute Change
Criminal	Misdemeanor	M	215	▼	-22.9%	-64
Criminai	Felony	F	138	▼	-20.7%	-3
	Capias	CA	26	▼	-25.7%	_
	Show Cause	SC	18	▼	-21.7%	-
	Civil Violation	CV	3	▼	-25.0%	-
	Total		400	▼	-22.3%	-11
Traffic	Infraction	I	414	▼	-0.7%	-
Hailic	Misdemeanor	M	159	▼	-12.6%	-2
	Felony	F	4	▼	-33.3%	-
	Capias	CA	0	▼	-100.0%	-
	Show Cause	SC	0	▼	-100.0%	-
	Total		577	▼	-5.3%	-3
Civil	Warrant in Debt	WD	365	▼	-11.8%	-4
	Garnishment	GA	94	\Leftrightarrow		
	Unlawful Detainer	UD	30	▼	-16.7%	-
	Preliminary Protective Order	PP	24	A	+200.0%	+1
	Other	OT	19	A	+171.4%	+1
	Protective Order	PO	18	A	+260.0%	+1
	Bond Forfeiture	BF	8	\Leftrightarrow		
	Detinue	DT	8	\Leftrightarrow		
	Impoundment	IM	7	▼	-30.0%	-
	Admin License	AL	3	▼	-57.1%	-
	Abstract	AJ	2	▼	-71.4%	-
	Restricted Operators License	RL	1	A	-	+
	Show Cause	SC	1	\Leftrightarrow		
	Petition-Restore Arms	PR	0	▼	-100.0%	-
	Tenants Assertion	TA	0	▼	-100.0%	-
	Total		580	▼	-4.9%	-3
Civil	Temporary Detention Order	TD	14	▼	-36.4%	-
ommitments	Emergency Custody Order	EC	8	▼	-38.5%	-
Jimilitine iits	Mental Commitment	MC	4		-33.3%	-
	Total		26	▼	-36.6%	-1
-	GRAND TOTAL		1,583	▼	-10.8%	-19

Category	Summary	Change	% Change	Absolute Change
Felony	142	▼	-21.1%	-38
Garnishment	94	\Leftrightarrow		0
General Civil	376	A	-11.7%	-50
Infraction/Civil Violation	417	▼	-1.0%	-4
Landlord /Tenant	30	▼	-18.9%	-7
Misdemeanor	375	A	-18.7%	-86
Other	107	▼	-25.2%	-36
Protective Orders	42	A	+223.1%	+29
GRAND TOTAL	1,583	▼	-10.8%	-192

^{*} Compared to same time period as previous year

^{**} Case Type Categories are defined in the 2017 Virginia Judicial Workload Assessment


The data reported reflect the case management system. The case types reported may not necessitate judicial involvement.

GraysonDistrict: 27 FIPS: 077

January 2024 thru November 2024 Dispositions (Compared to January 2023 thru November 2023)

MontgomeryDistrict: 27 FIPS: 121

January 2024 thru November 2024 Dispositions (Compared to January 2023 thru November 2023)



Dispositions by Division & Code

Division	Case Type Description	Code	Summary	Change	% Change	Absolute Change
Criminal	Misdemeanor	M	2,304	A	+13.7%	+277
Criminai	Felony	F	960	A	+15.2%	+127
	Capias	CA	255	A	+5.4%	+13
	Show Cause	SC	151	▼	-17.0%	-31
	Civil Violation	CV	92	▼	-8.9%	-9
	Total		3,762	A	11.1%	+377
Traffic	Infraction	I	9,610	A	+0.4%	+35
Hairic	Misdemeanor	M	1,785	A	+8.9%	+146
	Capias	CA	29	A	+61.1%	+11
	Felony	F	26	▼	-29.7%	-11
	Show Cause	SC	18	▼	-35.7%	-10
	Other	0	14	A	+7.7%	+1
	Civil Violation	CV	7	A	+40.0%	+2
	Restricted Operators License	RL	6	▼	-70.0%	-14
	Total		11,495	A	1.4%	+160
Civil	Warrant in Debt	WD	1,582	A	+25.7%	+323
CIVII	Garnishment	GA	1,283	A	+11.1%	+128
	Unlawful Detainer	UD	658	▼	-20.1%	-166
	Admin License	AL	267	A	+35.5%	+70
	Other	ОТ	168			_
	Preliminary Protective Order	PP	90	A	+4.7%	+4
	Abstract	AJ	86	A	+95.5%	+42
	Bond Forfeiture	BF	83	A	+40.7%	+24
	Protective Order	РО	63	▼	-19.2%	-15
	Interrogatory	IN	43	A	+26.5%	+9
	Impoundment	IM	42	A	+82.6%	+19
	Detinue	DT	37	V	-46.4%	-32
	Show Cause	SC	29	A	+45.0%	+9
	Counter Claim	CC	4	A	+100.0%	+2
	Tenants Assertion	TA	4	▼	-75.0%	-12
	Capias	CA	2	A	+100.0%	+1
	Motion for Judgment	MJ	1		-80.0%	-4
	Overweight	OC	Ö	▼	-100.0%	-1
	Petition-Restore Arms	PR	0	V	-100.0%	-5
	Restricted Operators License	RL	Ö	<u>,</u>	-100.0%	-1
	Third Party Claim	TH	Ö	· ▼	-100.0%	-1
	Total		4,442	A	9.7%	+394
Civil	Mental Commitment	МС	344	A	+12.8%	+39
	Temporary Detention Order	TD	193	▼	-23.1%	-58
Commitments	Emergency Custody Order	EC	88	▼	-16.2%	-17
	Other	ОТ	65	▼	-12.2%	-9
	Medical Emergency Temporary Detention Order	MT	20	A	+42.9%	+6
	Medical Emergency Custody Order	ME	0		-100.0%	-1
	Total		710	▼	-5.3%	-40

 $[\]ensuremath{^{*}}$ Compared to same time period as previous year

^{**} Case Type Categories are defined in the 2017 Virginia Judicial Workload Assessment

The data reported reflect the case management system. The case types reported may not necessitate judicial involvement.

MontgomeryDistrict: 27 FIPS: 121

January 2024 thru November 2024 Dispositions (Compared to January 2023 thru November 2023)

Dispositions by Major Case Category**				
Category	Summary	Change	% Change	Absolute Change
Felony	986	▼	+13.3%	+116
Garnishment	1,326	A	+11.5%	+137
General Civil	1,636	▼	+21.1%	+285
Infraction/Civil Violation	9,723	▼	+0.3%	+28
Involuntary Civil Commitments	65	▼	-12.2%	-9
Landlord /Tenant	662	▼	-21.2%	-178
Misdemeanor	4,095	▼	+11.1%	+408
Other	1,763	A	+7.0%	+115
Protective Orders	153	▼	-6.7%	-11
GRAND TOTAL	20,409	A	4.6%	+891

^{*} Compared to same time period as previous year

January 2024 thru November 2024 Dispositions (Compared to January 2023 thru November 2023)

Pulaski

District: 27 FIPS: 155



Dispositions by Division & Code

Division	Case Type Description	Code	Summary	Change	% Change	Absolute Change
Criminal	Misdemeanor	M	1,540	A	+10.7%	+149
Criminal	Felony	F	446	▼	-15.5%	-82
	Capias	CA	167	▼	-22.3%	-48
	Show Cause	SC	167	▼	-31.0%	-75
	Civil Violation	CV	30	▼	-16.7%	-6
	Motion	MO	0	▼	-100.0%	-1
	Total		2,350	▼	-2.6%	-63
Traffic	Infraction	I	8,873	A	+11.1%	+884
Haine	Misdemeanor	M	1,381	A	+6.8%	+88
	Felony	F	12	▼	-7.7%	-1
	Show Cause	SC	8	▼	-11.1%	-1
	Capias	CA	4	▼	-60.0%	-6
	Other	0	2	A	-	+2
	Civil Violation	CV	1	A	-	+1
	Restricted Operators License	RL	1	▼	-85.7%	-6
	Total	-	10,282	A	10.3%	+961
Civil	Warrant in Debt	WD	1,042	A	+36.7%	+280
CIVII	Garnishment	GA	388	A	+3.5%	+13
	Unlawful Detainer	UD	384	A	+0.5%	+2
	Other	OT	138	_	-17.9%	-30
	Preliminary Protective Order	PP	79	▼	-12.2%	-11
	Detinue	DT	74	A	+34.5%	+19
	Protective Order	PO	63	▼	-14.9%	-11
	Bond Forfeiture	BF	33	▼	-37.7%	-20
	Admin License	AL	28	A	+12.0%	+3
	Interrogatory	IN	9	▼	-57.1%	-12
	Impoundment	IM	7	A	+133.3%	+4
	Abstract	AJ	5	A	+66.7%	+2
	Motion for Judgment	MJ	5	A	-	+5
	Show Cause	SC	5	▼	-83.3%	-25
	Petition-Restore Arms	PR	3	▼	-40.0%	-2
	Capias	CA	0	▼	-100.0%	-3
	Overweight	OC	0	▼	-100.0%	-1
	Tenants Assertion	TA	0	▼	-100.0%	-4
	Total	_	2,263	A	10.2%	+209
Civil	Temporary Detention Order	TD	142	A	+25.7%	+29
Commitments	Emergency Custody Order	EC	93	▼	-7.9%	-8
Communents	Mental Commitment	MC	81	▼	-31.9%	-38
	Other	OT	9	▼	-30.8%	-4
	Medical Emergency Temporary Detention Order	MT	5	A	+150.0%	+3
	Medical Emergency Custody Order	ME	0	▼	-100.0%	-1
	Total		330	▼	-5.4%	-19
	GRAND TOTAL		15,225	A	7.7%	+1,088

^{*} Compared to same time period as previous year

^{**} Case Type Categories are defined in the 2017 Virginia Judicial Workload Assessment

January 2024 thru November 2024 Dispositions (Compared to January 2023 thru November 2023)

Pulaski
District: 27 FIPS: 155

Dispositions by Major Case Category**				
Category	Summary	Change	% Change	Absolute Change
Felony	458	▼	-15.3%	-83
Garnishment	397	▼	+0.3%	+1
General Civil	1,136	A	+37.0%	+307
Infraction/Civil Violation	8,906	A	+11.0%	+880
Involuntary Civil Commitments	9	▼	-30.8%	-4
Landlord /Tenant	384	▼	-0.5%	-2
Misdemeanor	2,922	▼	+8.6%	+231
Other	871	▼	-20.2%	-220
Protective Orders	142	▼	-13.4%	-22
GRAND TOTAL	15,225	A	7.7%	+1,088

Radford

January 2024 thru November 2024 Dispositions (Compared to January 2023 thru November 2023)

District: 27 FIPS: 750

6) of Caseload

2023
23.19/
20.59/



Dispositions by Division & Code

- 10 001111011101110111011011011011011011011						
Division	Case Type Description	Code	Summary	Change	% Change	Absolute Change
Criminal	Misdemeanor	M	574	A	+5.1%	+28
Criminal	Felony	F	67	▼	-11.8%	-9
	Show Cause	SC	52	▼	-43.5%	-40
	Civil Violation	CV	32	\Leftrightarrow		-
	Capias	CA	28	A	+180.0%	+18
	Restricted Operators License	RL	0	▼	-100.0%	-1
	Total		753	▼	-0.5%	-4
Traffic	Infraction	I	1,481	A	+19.0%	+236
Hailic	Misdemeanor	M	308	▼	-2.5%	-8
	Other	0	9	A	-	+9
	Show Cause	SC	7	A	+250.0%	+5
	Capias	CA	4	A	-	+4
	Civil Violation	CV	1	▼	-66.7%	-2
	Felony	F	0	▼	-100.0%	-4
	Restricted Operators License	RL	0	▼	-100.0%	-8
	Total		1,810	A	14.7%	+232
Civil	Warrant in Debt	WD	367	A	+37.5%	+100
Civii	Unlawful Detainer	UD	222	▼	-11.6%	-29
	Garnishment	GA	137	▼	-6.8%	-10
	Other	OT	45	A	+9.8%	+4
	Admin License	AL	37	▼	-35.1%	-20
	Preliminary Protective Order	PP	35	▼	-16.7%	-7
	Protective Order	PO	32	▼	-3.0%	-1
	Bond Forfeiture	BF	5	A	+150.0%	+3
	Capias	CA	4	A	-	+4
	Show Cause	SC	4	▼	-42.9%	-3
	Interrogatory	IN	3	▼	-25.0%	-1
	Detinue	DT	2	A	-	+2
	Tenants Assertion	TA	1	\Leftrightarrow		-
	Abstract	AJ	0	▼	-100.0%	-1
	Total		894	A	4.8%	+41
Civil	Temporary Detention Order	TD	105	A	+81.0%	+47
	Mental Commitment	MC	58	A	-	+58
	Emergency Custody Order	EC	56	A	+124.0%	+31
ommitments						
commitments	Other	ОТ	0	▼	-100.0%	-1
Commitments			0 219	*	-100.0% 160.7%	-1 + 135

Category	Summary	Change	% Change	Absolute Change
Felony	67	▼	-16.3%	-13
Garnishment	140	▼	-7.3%	-11
General Civil	371	A	+38.4%	+103
Infraction/Civil Violation	1,523	A	+19.0%	+243
Involuntary Civil Commitments	0	▼	-100.0%	-1
Landlord /Tenant	223	▼	-11.5%	-29

^{*} Compared to same time period as previous year

^{**} Case Type Categories are defined in the 2017 Virginia Judicial Workload Assessment

The data reported reflect the case management system. The case types reported may not necessitate judicial involvement.

January 2024 thru November 2024 Dispositions (Compared to January 2023 thru November 2023)

RadfordDistrict: 27 FIPS: 750

 Misdemeanor
 882
 ▼
 +1.3%
 +11

 Other
 403
 ▲
 +37.1%
 +109

 Protective Orders
 67
 ▼
 -10.7%
 -8

 GRAND TOTAL
 3,676
 ▲
 12.3%
 +404

^{*} Compared to same time period as previous year

January 2024 thru November 2024 Dispositions (Compared to January 2023 thru November 2023)

Wythe FIPS: 197 District: 27

2024 Overall GRAND	O TOTAL	Distribution of Caseloa	d		Change*		Percentage (%) of Caselo	Percentage (%) of Caseload	
14,858	-447 -2.9%	Criminal Traffic	1,972 10,798	13% 73%	29.2% ▲ -9.8% ▼	+446	Criminal Traffic	2023 10.0% 78.2%	2024 13.3% 72.7%
2024		Civil	1,847	12%	14.3% ▲	+231	Civil	10.6%	12.4%
2023	•	GRAND TOTAL	241 14,858	100%	23.6% ▲ -2.9% ▼	+46 -447	Civil Commitments GRAND TOTAL	<u>1.3%</u> 100%	<u>1.6%</u> 100%

Dispositions by Division & Code

Division	Case Type Description	Code	Summary	Change	% Change	Absolute Change
Crimainal	Misdemeanor	M	1,327	A	+45.7%	+416
Criminal	Felony	F	384	A	+6.1%	+22
	Capias	CA	157	A	+9.0%	+13
	Show Cause	SC	68	A	+4.6%	+3
	Civil Violation	CV	35	▼	-18.6%	-8
	Restricted Operators License	RL	1	\leftrightarrow		-
	Total		1,972	A	29.2%	+446
Traffic	Infraction	I	8,821	▼	-13.9%	-1,429
Hailic	Misdemeanor	M	1,877	A	+14.7%	+241
	Capias	CA	31	A	+10.7%	+3
	Felony	F	25	A	+38.9%	+7
	Civil Violation	CV	22	A	+46.7%	+7
	Show Cause	SC	20	\leftrightarrow		-
	Restricted Operators License	RL	2	A	+100.0%	+1
	Total		10,798	▼	-9.8%	-1,170
Civil	Warrant in Debt	WD	949	A	+50.4%	+318
CIVII	Garnishment	GA	453	A	+2.7%	+12
	Unlawful Detainer	UD	117	▼	-33.5%	-59
	Other	OT	100	▼	-15.3%	-18
	Preliminary Protective Order	PP	49	▼	-15.5%	-9
	Protective Order	PO	48	▼	-11.1%	-6
	Admin License	AL	37	A	+15.6%	+5
	Detinue	DT	34	▼	-10.5%	-4
	Bond Forfeiture	BF	24	▼	-25.0%	-8
	Abstract	AJ	14	A	+180.0%	+9
	Show Cause	SC	8	\Leftrightarrow		-
	Motion for Judgment	MJ	4	\leftrightarrow		-
	Interrogatory	IN	3	▼	-25.0%	-1
	Petition-Restore Arms	PR	3	▼	-50.0%	-3
	Tenants Assertion	TA	3	\leftrightarrow		-
	Cross Claim	CR	1	A	-	+1
	Counter Claim	CC	0	▼	-100.0%	-1
	Impoundment	IM	0	▼	-100.0%	-5
	Total		1,847	A	14.3%	+231
Civil	Emergency Custody Order	EC	121	A	+44.0%	+37
Commitments	Temporary Detention Order	TD	120		+8.1%	+9
Communication	Total		241	A	23.6%	+46
	GRAND TOTAL		14,858	▼	-2.9%	-447

Category	Summary	Change	% Change	Absolute Change
Felony	409	A	+7.6%	+29
Garnishment	456	▼	+2.5%	+11
General Civil	991	▼	+44.9%	+307
Infraction/Civil Violation	8,878	A	-13.9%	-1,430
Landlord /Tenant	120	▼	-33.0%	-59
Misdemeanor	3,207	A	+25.8%	+658

^{*} Compared to same time period as previous year

^{**} Case Type Categories are defined in the 2017 Virginia Judicial Workload Assessment

The data reported reflect the case management system. The case types reported may not necessitate judicial involvement.

January 2024 thru November 2024 Dispositions (Compared to January 2023 thru November 2023)

Wythe
District: 27 FIPS: 197

Other Protective Orders	700 97	•	+8.0%	+52 -15
GRAND TOTAL	14,858	▼	-2.9%	-447

The data reported reflect the case management system. The case types reported may not necessitate judicial involvement.

January 2024 thru November 2024 Dispositions (Compared to January 2023 thru November 2023)

Bristol

District: 28 FIPS: 520

2024 Overall GRANI	D TOTAL	Distribution of Caseload	d		Chang	le*	Percentage (%) of Caselo	oad	
10,264	+238 2.4%	Criminal Traffic	2,231 6.215	22% 61%	16.1% ▲ -0.3% ▼	+309	Criminal Traffic	<u>2023</u> 19.2% 62.2%	2024 21.7% 60.6%
2024	lack	Civil	1,405	14%	1.2% ▲	+16	Civil	13.9%	13.7%
2023	l	Civil Commitments	413	4%	-14.3% ▼	-69	Civil Commitments	4.8%	4.0%
		GRAND TOTAL	10,264	100%	2.4% ▲	+238	GRAND TOTAL	100%	100%

Dispositions by Division & Code

Division	Case Type Description	Code	Summary	Change	% Change	Absolute Change
Criminal	Misdemeanor	M	1,200	A	+18.1%	+184
Criminal	Felony	F	637	A	+19.3%	+103
	Capias	CA	328	A	+11.9%	+35
	Civil Violation	CV	39	▼	-7.1%	-3
	Show Cause	SC	27	▼	-27.0%	-10
	Total		2,231	A	16.1%	+309
Traffic	Infraction	I	4,881	▼	-5.8%	-298
Haine	Misdemeanor	M	1,233	A	+26.1%	+255
	Capias	CA	36	▼	-25.0%	-12
	Civil Violation	CV	36	A	+620.0%	+31
	Felony	F	24	A	+20.0%	+4
	Show Cause	SC	5_		+66.7%	+2
	Total		6,215	▼	-0.3%	-18
Civil	Warrant in Debt	WD	542	A	+44.5%	+167
Civii	Garnishment	GA	253	A	+15.5%	+34
	Unlawful Detainer	UD	243	▼	-32.7%	-118
	Other	OT	91	▼	-21.6%	-25
	Preliminary Protective Order	PP	79	A	+6.8%	+5
	Protective Order	PO	68	\leftrightarrow		-
	Admin License	AL	41	A	+7.9%	+3
	Bond Forfeiture	BF	38	▼	-52.5%	-42
	Show Cause	SC	20	A	+100.0%	+10
	Detinue	DT	16	▼	-11.1%	-2
	Abstract	AJ	6	A	+50.0%	+2
	Impoundment	IM	4	▼	-77.8%	-14
	Tenants Assertion	TA	2	A	-	+2
	Overweight	OC	1	▼	-75.0%	-3
	Restricted Operators License	RL	1	\leftrightarrow		
	Counter Claim	CC	0	▼	-100.0%	-1
	Interrogatory	IN	0	▼	-100.0%	-2
	Total		1,405		1.2%	+16
Civil	Mental Commitment	MC	365	▼	-6.6%	-26
Commitments	Temporary Detention Order	TD	25	▼	-60.3%	-38
	Emergency Custody Order	EC	22	▼	-12.0%	-3
	Other	ОТ	1	▼	-66.7%	-2
	Total		413	▼	-14.3%	-69
	GRAND TOTAL		10,264	A	2.4%	+238

Felony 661 ▲ +19.3% +107 Garnishment 253 ▼ +14.5% +32 General Civil 561 ▲ +41.7% +165 Infraction/Civil Violation 4,957 ▲ -5.2% -273 Involuntary Civil Commitments 1 ▼ -66.7% -2					
Garnishment 253 ▼ +14.5% +32 General Civil 561 ▲ +41.7% +165 Infraction/Civil Violation 4,957 ▲ -5.2% -273 Involuntary Civil Commitments 1 ▼ -66.7% -2	Category	Summary	Change	% Change	Absolute Change
General Civil 561 ▲ +41.7% +165 Infraction/Civil Violation 4,957 ▲ -5.2% -273 Involuntary Civil Commitments 1 ▼ -66.7% -2	Felony	661	A	+19.3%	+107
Infraction/Civil Violation 4,957 \blacktriangle -5.2% -273 Involuntary Civil Commitments 1 \blacktriangledown -66.7% -2	Garnishment	253	▼	+14.5%	+32
Involuntary Civil Commitments 1 ▼ -66.7% -2	General Civil	561	A	+41.7%	+165
	Infraction/Civil Violation	4,957	A	-5.2%	-273
Landlord /Tenant 245 ▲ -32.1% -116	Involuntary Civil Commitments	1	▼	-66.7%	-2
	Landlord /Tenant	245	A	-32.1%	-116

^{*} Compared to same time period as previous year

^{**} Case Type Categories are defined in the 2017 Virginia Judicial Workload Assessment

CPSS - GCMS CASELOAD STATISTICS OF	THE GENERAL DISTRICT COURTS
------------------------------------	-----------------------------

January 2024 thru November 2024 Dispositions (Compared to January 2023 thru November 2023)

District: 28 FIPS: 520

Misdemeanor	2,434	A	+22.0%	+439
Other	1,005	▼	-10.6%	-119
Protective Orders	147	A	+3.5%	+5
GRAND TOTAL	10,264	A	2.4%	+238

January 2024 thru November 2024 Dispositions (Compared to January 2023 thru November 2023)

Smyth
District: 28 FIPS: 173

2024 Overall GRAND TOTAL Distribution of Caseload Change* Percentage (%) of Caseload 2023 7.4% 2024 +2,996 8% 7.8% 1,652 23.6% 🔺 **Criminal** +315 Criminal 21,134 16.5% 78% 16,579 16.6% ▲ +2,365 78.4% 78.4% Civil Civil 1,792 8% 23.2% +337 8.0% 8.5% **Civil Commitments** 5% -1.9% **T** 2023 -21 **Civil Commitments** 6.2% 5.3% <u>1,111</u> **GRAND TOTAL** 21,134 100% +2,996 16.5% ▲ **GRAND TOTAL** 100% 100%

Dispositions by Division & Code

Division	Case Type Description	Code	Summary	Change	% Change	Absolute Change
Criminal	Misdemeanor	M	958	A	+11.1%	+96
Criminal	Felony	F	395	A	+59.9%	+148
	Capias	CA	213	A	+29.1%	+48
	Show Cause	SC	58	A	+41.5%	+17
	Civil Violation	CV	28	A	+27.3%	+6
	Total		1,652	A	23.6%	+315
Traffic	Infraction	I	11,880	A	+5.9%	+665
Hairic	Misdemeanor	M	4,486	A	+58.5%	+1,655
	Capias	CA	132	A	+18.9%	+21
	Show Cause	SC	57	A	+29.5%	+13
	Felony	F	14	A	+40.0%	+4
	Civil Violation	CV	10		+233.3%	+7
	Total		16,579	A	16.6%	+2,365
Civil	Warrant in Debt	WD	759	A	+51.5%	+258
CIVII	Garnishment	GA	523	A	+7.4%	+36
	Other	OT	153	A	+40.4%	+44
	Unlawful Detainer	UD	140	▼	-28.6%	-56
	Protective Order	PO	73	A	+65.9%	+29
	Preliminary Protective Order	PP	72	A	+28.6%	+16
	Admin License	AL	19	A	+90.0%	+9
	Detinue	DT	18	▼	-5.3%	-1
	Show Cause	SC	8	A	+166.7%	+5
	Bond Forfeiture	BF	7	A	-	+7
	Abstract	AJ	6		-40.0%	-4
	Impoundment	IM	4	▼	-55.6%	-5
	Overweight	OC	3	A	+50.0%	+1
	Interrogatory	IN	2	A	+100.0%	+1
	Restricted Operators License	RL	2	A	+100.0%	+1
	Tenants Assertion	TA	2	A	+100.0%	+1
	Petition-Restore Arms	PR	1	▼	-80.0%	-4
	Motion for Judgment	MJ	0		-100.0%	
	Total		1,792	A	23.2%	+337
Civil	Mental Commitment	MC	890	A	+1.7%	+15
Commitments	Emergency Custody Order	EC	78	A	+23.8%	+15
Committee	Temporary Detention Order	TD	74	▼	-28.8%	-30
	Other	OT	67	▼	-23.9%	-21
	Medical Emergency Temporary Detention Order	MT	2	A	+100.0%	+1
	Petition	PT	0	▼	-100.0%	-1
	Total		1,111	▼	-1.9%	-21
	GRAND TOTAL		21,134	A	16.5%	+2,996

Dispositions by Major Case Category**

Category	Summary	Change	% Change	Absolute Change
Felony	409	A	+59.1%	+152
Garnishment	525	A	+7.6%	+37
General Civil	782	▼	+47.8%	+253
Infraction/Civil Violation	11,921	A	+6.0%	+679

 $[\]ensuremath{^{*}}$ Compared to same time period as previous year

The data reported reflect the case management system. The case types reported may not necessitate judicial involvement.

^{**} Case Type Categories are defined in the 2017 Virginia Judicial Workload Assessment

January 2024 thru November 2024 Dispositions (Compared to J			District: 28	Smyth FIPS: 173
Involuntary Civil Commitments	67	•	-24.7%	-22
Landlord /Tenant	142	•	-27.9%	-55
Misdemeanor	5,446	A	+47.4%	+1,752
Other	1,697	A	+10.1%	+155
Protective Orders	145	A	+45.0%	+45
GRAND TOTAL	21,134	A	16.5%	+2,996

12/11/2024 1:37:28PM

 $^{^{\}star\star}$ Case Type Categories are defined in the 2017 Virginia Judicial Workload Assessment * Compared to same time period as previous year The data reported reflect the case management system. The case types reported may not necessitate judicial involvement.

Washington District: 28 FIPS: 191

January 2024 thru November 2024 Dispositions (Compared to January 2023 thru November 2023)

2024 Overall GRAND TOTAL	Distribution of Caseloa	d		Chanc	ge*	Percentage (%) of Caselo	oad	
18,248 -2,084 -10.2%	Criminal	2,397	13%	2.7% ▲	+62	Criminal	2023 11.5%	2024 13.1%
-10.276	Traffic	13,392	73%	-14.2% ▼	-2,225	Traffic	76.8%	73.4%
2024	Civil	2,297	13%	11.4% ▲	+235	Civil	10.1%	12.6%
2023	Civil Commitments	162	1%	-49.1% T	-156	Civil Commitments	1.6%	0.9%
	GRAND TOTAL	18,248	100%	-10.2% ▼	-2,084	GRAND TOTAL	100%	100%

Dispositions by Division & Code

Dispositions by D	IVISION & Code					
Division	Case Type Description	Code	Summary	Change	% Change	Absolute Change
Criminal	Misdemeanor	M	1,230	A	+5.9%	+68
Criminal	Felony	F	773	A	+9.2%	+65
	Capias	CA	259	▼	-14.5%	-44
	Show Cause	SC	108	▼	-18.8%	-25
	Civil Violation	CV	27	▼	-6.9%	-2
	Total		2,397	A	2.7%	+62
Traffic	Infraction	I	11,801	▼	-14.0%	-1,928
Trairie	Misdemeanor	M	1,514	▼	-17.4%	-319
	Felony	F	33	A	+13.8%	+4
	Capias	CA	30	A	+130.8%	+17
	Show Cause	SC	14	A	+75.0%	+6
	Civil Violation	CV	0	▼	-100.0%	-4
	Restricted Operators License	RL	0	▼	-100.0%	-1
	Total		13,392	▼	-14.2%	-2,225
Civil	Warrant in Debt	WD	.,00=	A	+49.2%	+350
CIVII	Garnishment	GA	631	▼	-1.1%	-7
	Unlawful Detainer	UD	169	▼	-31.9%	-79
	Other	OT	166	A	-6.2%	-11
	Preliminary Protective Order	PP	86	\Leftrightarrow		-
	Protective Order	PO	66	▼	-18.5%	-15
	Detinue	DT	33	A	+73.7%	+14
	Admin License	AL	31	A	+24.0%	+6
	Impoundment	IM	24	A	+50.0%	+8
	Abstract	AJ	12	▼	-66.7%	-24
	Bond Forfeiture	BF	4	▼	-33.3%	-2
	Show Cause	SC	4	A	+33.3%	+1
	Interrogatory	IN	2	▼	-50.0%	-2
	Overweight	OC	2	▼	-33.3%	-1
	Petition-Restore Arms	PR	2	\Leftrightarrow		_
	Capias	CA	1	A	-	+1
	Restricted Operators License	RL	1	▼	-50.0%	-1
	Tenants Assertion	TA	1	▼	-66.7%	-2
	Motion for Judgment	MJ	0	▼	-100.0%	-1
	Total		2,297	A	11.4%	+235
Civil	Temporary Detention Order	TD	87	▼	-47.0%	-77
Commitments	Emergency Custody Order	EC	75	▼	-50.3%	-76
Commitments	Medical Emergency Temporary Detention Order	MT	0	▼	-100.0%	-3
	Total		162	▼	-49.1%	-156
	GRAND TOTAL		18,248	▼	-10.2%	-2,084

Category	Summary	Change	% Change	Absolute Change
Felony	806	A	+9.4%	+69
Garnishment	633	▼	-1.4%	-9
General Civil	1,104	A	+49.2%	+364
Infraction/Civil Violation	11,830	▼	-14.1%	-1,935
Landlord /Tenant	170	▼	-32.3%	-81

^{*} Compared to same time period as previous year

^{**} Case Type Categories are defined in the 2017 Virginia Judicial Workload Assessment

The data reported reflect the case management system. The case types reported may not necessitate judicial involvement.

Wasl	nington
District: 28	FIPS: 191

January 2024 thru November 2024 Dispositions (Compared to January 2023 thru November 2023)

Misdemeanor	2,745	▼	-8.4%	-253
Other	808	A	-21.7%	-224
Protective Orders	152	▼	-9.0%	-15
GRAND TOTAL	18,248	▼	-10.2%	-2,084

The data reported reflect the case management system. The case types reported may not necessitate judicial involvement.

^{*} Compared to same time period as previous year

^{**} Case Type Categories are defined in the 2017 Virginia Judicial Workload Assessment

Buchanan

District: 29 FIPS: 027

January 2024 thru November 2024 Dispositions (Compared to January 2023 thru November 2023)

2024 Overall GRAND	O TOTAL	Distribution of Caseload			Chang	e*	Percentage (%) of Caselo	oad	
5,064	+422 9.1%	Criminal Traffic	1,020 2.911	20% 57%	5.5% ▲ 22.6% ▲	+53 +536	Criminal Traffic	2023 20.8% 51.2%	2024 20.1% 57.5%
2024 2023	\uparrow	Civil Commitments	1,110	22% 0%	-10.7% ▼ -59.6% ▼	-133 -34	Civil Commitments	26.8% 1.2%	21.9% 0.5%
	-	GRAND TOTAL	5,064	100%	9.1% ▲	+422	GRAND TOTAL	100%	100%

Dispositions by Division & Code

Division	Case Type Description	Code	Summary	Change	% Change	Absolute Change
Criminal	Misdemeanor	M	514	▼	-3.4%	-18
Criminal	Show Cause	SC	191	A	+223.7%	+132
	Felony	F	169	▼	-26.2%	-60
	Capias	CA	124	A	+3.3%	+4
	Civil Violation	CV	22	▼	-18.5%	-5
	Total		1,020	A	5.5%	+53
Traffic	Infraction	I	1,868	A	+1.4%	+25
Haine	Show Cause	SC	571	A	+548.9%	+483
	Misdemeanor	M	376	▼	-1.1%	-4
	Capias	CA	89	A	+61.8%	+34
	Felony	F	6	▼	-25.0%	-2
	Civil Violation	CV	1	A	-	+1
	Restricted Operators License	RL	0	▼	-100.0%	-1
	Total		2,911	A	22.6%	+536
Civil	Warrant in Debt	WD	654	▼	-3.7%	-25
CIVII	Garnishment	GA	209	▼	-26.9%	-77
	Other	OT	84	A	+6.3%	+5
	Preliminary Protective Order	PP	42	▼	-4.5%	-2
	Protective Order	PO	31	▼	-20.5%	-8
	Unlawful Detainer	UD	20	▼	-31.0%	-9
	Bond Forfeiture	BF	17	▼	-48.5%	-16
	Impoundment	IM	15	A	+50.0%	+5
	Detinue	DT	13	A	+62.5%	+5
	Abstract	AJ	8	▼	-11.1%	-1
	Admin License	AL	7	▼	-50.0%	-7
	Overweight	OC	4	A	+33.3%	+1
	Motion for Judgment	MJ	3	A	-	+3
	Show Cause	SC	2	▼	-80.0%	-8
	Tenants Assertion	TA	1			+1
	Total		1,110	▼	-10.7%	-133
Civil	Temporary Detention Order	TD	14	▼	-60.0%	-21
Commitments	Emergency Custody Order	EC	9	▼	-59.1%	-13
	Total		23	▼	-59.6%	-34
	GRAND TOTAL		5,064	A	9.1%	+422
	GRAND TOTAL		5,064	A	9.1%	

Category	Summary	Change	% Change	Absolute Change
Felony	175	▼	-26.2%	-62
Garnishment	209	▼	-26.9%	-77
General Civil	678	A	-1.9%	-13
Infraction/Civil Violation	1,895	A	+1.2%	+22
Landlord /Tenant	21	A	-27.6%	-8
Misdemeanor	890	▼	-2.5%	-23
Other	1,123	A	+111.9%	+593
Protective Orders	73	▼	-12.0%	-10

^{*} Compared to same time period as previous year

^{**} Case Type Categories are defined in the 2017 Virginia Judicial Workload Assessment

The data reported reflect the case management system. The case types reported may not necessitate judicial involvement.

Buchanan District: 29 FIPS: 027

January 2024 thru November 2024 Dispositions (Compared to January 2023 thru November 2023)

5,064 **GRAND TOTAL** 9.1% +422

* Compared to same time period as previous year ** Case Type Categories are defined in the 2017 Virginia Judicial Workload Assessment

Dickenson

FIPS: 051

District: 29

January 2024 thru November 2024 Dispositions (Compared to January 2023 thru November 2023)

2024 Overall GRAND TOTAL Distribution of Caseload Percentage (%) of Caseload Change* 2023 24.5% 2024 32% Criminal +50 Criminal 31.5% 663 8.2% 🛦 2,103 -16.0% 32% 663 -43.9% **T** -519 47.2% 31.5% Civil Civil 623 30% 14.1% ▲ +77 21.8% 29.6% -4.9% **▼ Civil Commitments** 7% 2023 -8 **Civil Commitments** 6.5% 7.3% 154 **GRAND TOTAL** 2,103 100% -16.0% **T** -400 **GRAND TOTAL** 100% 100%

Dispositions by Division & Code

Division	Case Type Description	Code	Summary	Change	% Change	Absolute Change
Criminal	Misdemeanor	M	346	▼	-4.4%	-16
Criminal	Felony	F	204	A	+29.1%	+46
	Capias	CA	86	A	+22.9%	+16
	Show Cause	SC	20	A	+66.7%	+8
	Civil Violation	CV	5	▼	-50.0%	-5
	Restricted Operators License	RL	2	A	+100.0%	+1
	Total		663	A	8.2%	+50
Traffic	Infraction	I	517	▼	-45.7%	-435
Hairic	Misdemeanor	M	128	▼	-36.0%	-72
	Capias	CA	17	▼	-32.0%	-8
	Felony	F	1	▼	-66.7%	-2
	Show Cause	SC	0		-100.0%	-2
	Total		663	▼	-43.9%	-519
Civil	Warrant in Debt	WD	300	A	+39.5%	+85
CIVII	Garnishment	GA	154	A	+41.3%	+45
	Other	OT	41	▼	-32.8%	-20
	Show Cause	SC	40	A	+150.0%	+24
	Unlawful Detainer	UD	26	▼	-23.5%	-8
	Protective Order	PO	20	▼	-35.5%	-11
	Preliminary Protective Order	PP	16	▼	-15.8%	-3
	Impoundment	IM	14	▼	-61.1%	-22
	Detinue	DT	5	▼	-61.5%	-8
	Admin License	AL	3	▼	-72.7%	-8
	Interrogatory	IN	1	\leftrightarrow		-
	Overweight	OC	1		-	+1
	Petition-Restore Arms	PR	1	A	-	+1
	Restricted Operators License	RL	1	A	-	+1
	Total		623	A	14.1%	+77
Civil	Mental Commitment	MC	96	A	+28.0%	+21
Commitments	Temporary Detention Order	TD	37	▼	-31.5%	-17
Communication	Emergency Custody Order	EC	17	▼	-39.3%	-11
	Other	OT	4	▼	-20.0%	-1
	Total		154	▼	-4.9%	-8
	GRAND TOTAL		2,103	▼	-16.0%	-400

Dispositions by Major Case Category**

Category	Summary	Change	% Change	Absolute Change
Felony	205	▼	+27.3%	+44
Garnishment	155	A	+40.9%	+45
General Civil	312	A	+28.4%	+69
Infraction/Civil Violation	523	A	-45.6%	-439
Involuntary Civil Commitments	4	▼	-20.0%	-1
Landlord /Tenant	26	▼	-23.5%	-8
Misdemeanor	477	_	-15.3%	-86
Other	365	▼	-2.7%	-10
Protective Orders	36	▼	-28.0%	-14

 $[\]ensuremath{^{*}}$ Compared to same time period as previous year

12/11/2024 1:37:28PM

^{**} Case Type Categories are defined in the 2017 Virginia Judicial Workload Assessment

The data reported reflect the case management system. The case types reported may not necessitate judicial involvement.

DickensonDistrict: 29 FIPS: 051

January 2024 thru November 2024 Dispositions (Compared to January 2023 thru November 2023)

GRAND TOTAL 2,103 ▼ -16.0% -400

The data reported reflect the case management system. The case types reported may not necessitate judicial involvement. 12/11/2024 1:37:28PM

GRAND TOTAL

January 2024 thru November 2024 Dispositions (Compared to January 2023 thru November 2023)

317

100%

5,779

Russell District: 29 FIPS: 167

5.5%

100%

6.6%

100%

2024 Overall GRAND TOTAL Distribution of Caseload Percentage (%) of Caseload Change* 2024 23.7% 2023 22.4% 24% -39 Criminal Criminal 1,370 -2.8% **▼** -8.1% 44% -703 44.5% 2,570 -21.5% **T** 52.0% Civil Civil 26% 27.7% 🛦 +330 19.0% 26.3% 2024 ■ 1,522 **Civil Commitments** 5% -23.8% **▼**

-8.1% **▼**

-99

-511

Civil Commitments

GRAND TOTAL

Dispositions by Division & Code

2023

Division	Case Type Description	Code	Summary	Change	% Change	Absolute Change
	Misdemeanor	М	580		+17.2%	+85
Criminal	Felony	F	377	—	-18.2%	-84
	Show Cause	SC	267	<u> </u>	-11.9%	-36
	Capias	CA	127	▼	-6.6%	-9
	Civil Violation	CV	19	<u> </u>	+35.7%	+5
	Total		1,370	▼	-2.8%	-39
Tueffic	Infraction	I	1,304	▼	-28.6%	-523
Traffic	Show Cause	SC	782	▼	-15.6%	-145
	Misdemeanor	M	380	▼	-3.3%	-13
	Capias	CA	78	▼	-23.5%	-24
	Felony	F	18	A	+50.0%	+6
	Civil Violation	CV	4	▼	-55.6%	-5
	Restricted Operators License	RL	3	\Leftrightarrow		-
	Motion	MO	1	A	-	+1
	Total		2,570	▼	-21.5%	-703
Civil	Warrant in Debt	WD	871	A	+48.1%	+283
CIVII	Garnishment	GA	312	A	+18.2%	+48
	Other	OT	104	A	+10.6%	+10
	Preliminary Protective Order	PP	58	A	+16.0%	+8
	Unlawful Detainer	UD	52	▼	-23.5%	-16
	Bond Forfeiture	BF	48	▼	-17.2%	-10
	Protective Order	PO	23	A	+27.8%	+5
	Overweight	OC	11	▼	-21.4%	-3
	Admin License	AL	10	A	+42.9%	+3
	Detinue	DT	10	A	+11.1%	+1
	Impoundment	IM	10	A	+66.7%	+4
	Abstract	AJ	5	▼	-44.4%	-4
	Petition-Restore Arms	PR	3	A	+200.0%	+2
	Interrogatory	IN	2	\leftrightarrow		-
	Motion for Judgment	MJ	1	<u> </u>	-	+1
	Show Cause	SC	1	▼	-66.7%	-2
	Tenants Assertion	TA	1		400.00/	+1
	Counter Claim	CC	0	<u> </u>	-100.0%	-1
	Total		1,522	<u> </u>	27.7%	+330
Civil	Mental Commitment	MC	234	▼	-29.3%	-97
Commitments	Temporary Detention Order	TD	44	▼	-10.2%	-5
	Emergency Custody Order	EC	30	A	+3.4%	+1
	Other	ОТ	9		+28.6%	+2
	Total		317	▼	-23.8%	-99
	GRAND TOTAL		5,779	▼	-8.1%	-511

Category	Summary	Change	% Change	Absolute Change
Felony	395	A	-16.5%	-78
Garnishment	314	A	+18.0%	+48
General Civil	896	A	+49.1%	+295
Infraction/Civil Violation	1,338	▼	-28.2%	-526

^{*} Compared to same time period as previous year

^{**} Case Type Categories are defined in the 2017 Virginia Judicial Workload Assessment

The data reported reflect the case management system. The case types reported may not necessitate judicial involvement.

January 2024 thru November 2024 Dispositions (Compared to January 2023 thru November 2023)				FIPS: 167
Involuntary Civil Commitments	9	A	+28.6%	+2
Landlord /Tenant	53	<u> </u>	-22.1%	-15
Misdemeanor	963	A	+8.1%	+72
Other	1,730	A	-15.7%	-322

81 **5,779**

12/11/2024 1:37:28PM

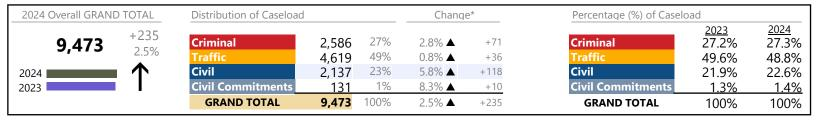
Protective Orders

GRAND TOTAL

Tazewell

January 2024 thru November 2024 Dispositions (Compared to January 2023 thru November 2023)

District: 29 FIPS: 185



Dispositions by Division & Code

Division	Case Type Description	Code	Summary	Change	% Change	Absolute Change
Criminal	Misdemeanor	M	1,634	A	+7.5%	+114
Criminai	Felony	F	540	A	+1.1%	+6
	Capias	CA	267	▼	-13.9%	-43
	Civil Violation	CV	97	▼	-3.0%	-3
	Show Cause	SC	46	▼	-9.8%	-5
	Restricted Operators License	RL	2		_	+2
	Total		2,586	A	2.8%	+71
Traffic	Infraction	I	3,649	▼	-0.2%	-6
Hailic	Misdemeanor	M	868	A	+3.3%	+28
	Capias	CA	71	A	+22.4%	+13
	Felony	F	18	A	+5.9%	+1
	Show Cause	SC	7	▼	-30.0%	-3
	Civil Violation	CV	4	A	+300.0%	+3
	Restricted Operators License	RL	2	\leftrightarrow		
	Total		4,619	A	0.8%	+36
Civil	Warrant in Debt	WD	860	A	+24.6%	+170
Civii	Garnishment	GA	500	A	+4.2%	+20
	Unlawful Detainer	UD	223	A	+0.5%	+1
	Other	OT	199	▼	+1.5%	+3
	Bond Forfeiture	BF	80	▼	-25.2%	-27
	Preliminary Protective Order	PP	76	A	+16.9%	+11
	Detinue	DT	72	V	-32.7%	-35
	Protective Order	РО	37		+68.2%	+15
	Impoundment	IM	33		-35.3%	-18
	Admin License	AL	25	▼	-26.5%	-9
	Abstract	AJ	10	↔	F2.00/	- -7
	Interrogatory	IN SC	6		-53.8% -33.3%	
	Show Cause Petition-Restore Arms	PR	6	Y	-33.3% +400.0%	-3 +4
	Motion for Judgment	MJ	5 3	A	-25.0%	+4 -1
	Counter Claim	CC	3	· ·	-80.0%	- I -4
	Tenants Assertion	TA	1	¥	-66.7%	-2
	Total	IA	2,137	<u> </u>	5.8%	+118
C) ()		TD			-3.7%	-3
Civil	Temporary Detention Order Emergency Custody Order	EC	79 50		-3.7% +38.9%	-3 +14
Commitments	Medical Emergency Temporary Detention Order	MT	50	A	+30.9%	+14
	Mental Commitment	MC	1	•	-66.7%	-2
	Total	IVIC	131	<u> </u>	8.3%	+10
	GRAND TOTAL		9,473	A	2.5%	+235

Category	Summary	Change	% Change	Absolute Change
Felony	558	A	+1.3%	+7
Garnishment	506	▼	+2.6%	+13
General Civil	949	A	+16.4%	+134
Infraction/Civil Violation	3,750	A	-0.2%	-6
Landlord /Tenant	224	▼	-0.4%	-1

 $[\]ensuremath{^{*}}$ Compared to same time period as previous year

^{**} Case Type Categories are defined in the 2017 Virginia Judicial Workload Assessment

The data reported reflect the case management system. The case types reported may not necessitate judicial involvement.

CPSS - GCMS CASELOAD STATISTICS OF THE GENERAL DISTRICT COUR	CPSS -	- GCMS CASELO	AD STATISTICS	OF THE GENERAL	. DISTRICT COURTS
--	--------	---------------	---------------	----------------	-------------------

January 2024 thru November 2024 Dispositions (Compared to January 2023 thru November 2023)

Т	azewell
District: 29	FIPS: 185

Misdemeanor	2,506	A	+6.1%	+144
Other	867	_	-8.6%	-82
Protective Orders	113	A	+29.9%	+26
GRAND TOTAL	9,473	A	2.5%	+235

12/11/2024 1:37:28PM

January 2024 thru November 2024 Dispositions (Compared to January 2023 thru November 2023)

District: 30 FIPS: 105

Lee

2024 Overall GRAND TOTAL Distribution of Caseload Percentage (%) of Caseload Change* 2023 24.4% 2024 -127 20% 20.4% -234 Criminal Criminal 1,032 -18.5% **T** 5,057 -2.4% 60% 60.0% 3,034 -3.1% **▼** -96 60.4% Civil Civil 937 19% 28.5% ▲ +208 14.1% 18.5% 2024 ■ **Civil Commitments** 1% -8.5% **T** 2023 54 **Civil Commitments** 1.1% 1.1% **GRAND TOTAL** 5,057 100% -2.4% **T** -127 **GRAND TOTAL** 100% 100%

Dispositions by Division & Code

Division	Case Type Description	Code	Summary	Change	% Change	Absolute Change
Criminal	Misdemeanor	M	641	▼	-7.5%	-52
Criminal	Felony	F	258	▼	-28.1%	-101
	Capias	CA	83	▼	-25.9%	-29
	Show Cause	SC	36	▼	-42.9%	-27
	Civil Violation	CV	13	▼	-65.8%	-25
	Restricted Operators License	RL	1	\leftrightarrow		_
	Total		1,032	▼	-18.5%	-234
Traffic	Infraction	I	2,474	▼	-3.9%	-100
Haine	Misdemeanor	M	502	A	+3.5%	+17
	Capias	CA	29	▼	-19.4%	-7
	Show Cause	SC	17	▼	-32.0%	-8
	Felony	F	9	A	+12.5%	+1
	Restricted Operators License	RL	2	\leftrightarrow		-
	Civil Violation	CV	1			+1
	Total		3,034	▼	-3.1%	-96
Civil	Warrant in Debt	WD	390	A	+62.5%	+150
CIVII	Garnishment	GA	200	A	+14.3%	+25
	Other	OT	116	A	+28.9%	+26
	Unlawful Detainer	UD	75	▼	-1.3%	-1
	Preliminary Protective Order	PP	67	A	+42.6%	+20
	Protective Order	PO	54	A	+22.7%	+10
	Detinue	DT	9	▼	-25.0%	-3
	Admin License	AL	5	A	+400.0%	+4
	Impoundment	IM	5	\leftrightarrow		-
	Overweight	OC	5	▼	-58.3%	-7
	Interrogatory	IN	3	A	+200.0%	+2
	Show Cause	SC	3	▼	-78.6%	-11
	Motion for Judgment	MJ	2	\Leftrightarrow		-
	Restricted Operators License	RL	2	A	-	+2
	Capias	CA	1	\leftrightarrow		-
	Abstract	AJ	0	▼	-100.0%	-4
	Petition-Restore Arms	PR	0	▼	-100.0%	-4
	Tenants Assertion	TA	0	▼	-100.0%	-1
	Total		937	A	28.5%	+208
Civil	Emergency Custody Order	EC	34	A	+3.0%	+1
Commitments	Temporary Detention Order	TD	20	▼	-20.0%	-5
	Medical Emergency Custody Order	ME	0		-100.0%	-1
	Total		54	▼	-8.5%	-5
	GRAND TOTAL		5,057	▼	-2.4%	-127

Category	Summary	Change	% Change	Absolute Change
Felony	267	▼	-27.2%	-100
Garnishment	203	A	+15.3%	+27
General Civil	406	▼	+53.8%	+142
Infraction/Civil Violation	2,493	A	-5.0%	-131
Landlord /Tenant	75	▼	-2.6%	-2

 $[\]ensuremath{^{*}}$ Compared to same time period as previous year

^{**} Case Type Categories are defined in the 2017 Virginia Judicial Workload Assessment

The data reported reflect the case management system. The case types reported may not necessitate judicial involvement.

CDSS -	GCMS	CASFINAN	STATISTICS	OF THE	GENERAL	DISTRICT COURTS
CI 33 -		CASELVAD	21417177	OI IIIL	OFIAFIX	DISTINCT COOKIS

January 2024 thru November 2024 Dispositions (Compared to January 2023 thru November 2023)

District: 30 FIPS: 105

Lee

Misdemeanor	1,148	A	-2.8%	-33
Other	344	A	-14.9%	-60
Protective Orders	121	A	+33.0%	+30
GRAND TOTAL	5,057	▼	-2.4%	-127

The data reported reflect the case management system. The case types reported may not necessitate judicial involvement.

Scott

January 2024 thru November 2024 Dispositions (Compared to January 2023 thru November 2023)

District: 30 FIPS: 169

2024 Overall GRAND TOTAL	Distribution of Caseload				e*	Percentage (%) of Caselo	Percentage (%) of Caseload	
7,177 +720 _{11.2%}	Criminal Traffic	1,141 5,257	16% 73%	-14.1% ▼ 16.9% ▲	-188 +761	Criminal Traffic	2023 20.6% 69.6%	2024 15.9% 73.2%
2024	Civil	742	10%	21.8% ▲	+133	Civil	9.4%	10.3%
2023	Civil Commitments	37	1%	60.9% ▲	+14	Civil Commitments	0.4%	0.5%
	GRAND TOTAL	7,177	100%	11.2% ▲	+720	GRAND TOTAL	100%	100%

Dispositions by Division & Code

Division	Case Type Description	Code	Summary	Change	% Change	Absolute Change
Criminal	Misdemeanor	M	649	▼	-8.6%	-61
Criminai	Felony	F	334	▼	-19.3%	-80
	Capias	CA	89	▼	-24.6%	-29
	Show Cause	SC	38	▼	-29.6%	-16
	Civil Violation	CV	31	\leftrightarrow		-
	Restricted Operators License	RL	0	▼	-100.0%	-2
	Total		1,141	▼	-14.1%	-188
Traffic	Infraction	I	4,326		+22.3%	+790
Hailic	Misdemeanor	M	872	A	+0.6%	+5
	Capias	CA	26	▼	-36.6%	-15
	Show Cause	SC	20	▼	-25.9%	-7
	Felony	F	9	▼	-47.1%	-8
	Civil Violation	CV	4	▼	-50.0%	-4
	Total		5,257	A	16.9%	+761
Civil	Warrant in Debt	WD	362	A	+58.1%	+133
Civii	Garnishment	GA	228	A	+37.3%	+62
	Other	ОТ	46	▼	-30.3%	-20
	Unlawful Detainer	UD	32	▼	-42.9%	-24
	Preliminary Protective Order	PP	30	▼	-16.7%	-6
	Admin License	AL	12	A	+50.0%	+4
	Protective Order	PO	12	▼	-20.0%	-3
	Detinue	DT	10	A	+100.0%	+5
	Restricted Operators License	RL	4	▼	-33.3%	-2
	Abstract	AJ	3	A	+200.0%	+2
	Impoundment	IM	1	▼	-87.5%	-7
	Overweight	oc	1	▼	-66.7%	-2
	Petition-Restore Arms	PR	1	A	-	+1
	Emergency Substantial Risk Order	SR	0	▼	-100.0%	-1
	Interrogatory	IN	0	▼	-100.0%	-5
	Motion for Judgment	MJ	0	▼	-100.0%	-1
	Show Cause	SC	0	▼	-100.0%	-3
	Total		742	A	21.8%	+133
Civil	Emergency Custody Order	EC	20	A	+42.9%	+6
Commitments	Temporary Detention Order	TD	16	A	+77.8%	+7
Commitments	Mental Commitment	MC	1	A	-	+1
	Total		37	A	60.9%	+14
	GRAND TOTAL		7,177	A	11.2%	+720

Category	Summary	Change	% Change	Absolute Change
Felony	343	▼	-20.4%	-88
Garnishment	228	▼	+33.3%	+57
General Civil	377	A	+55.8%	+135
Infraction/Civil Violation	4,362	▼	+21.9%	+784
Landlord /Tenant	32	▼	-42.9%	-24
Misdemeanor	1,525	▼	-3.8%	-60

^{*} Compared to same time period as previous year

^{**} Case Type Categories are defined in the 2017 Virginia Judicial Workload Assessment

The data reported reflect the case management system. The case types reported may not necessitate judicial involvement.

January 2024 thru November 2024 Dispositions (Compared to January 2023 thru November 2023)

Scott
District: 30 FIPS: 169

New to Workload Study	0	▼	-100.0%	-1
Other	268	A	-21.6%	-74
Protective Orders	42	▼.	-17.6%	-9
GRAND TOTAL	7,177	A	11.2%	+720

Wise District: 30 FIPS: 195

January 2024 thru November 2024 Dispositions (Compared to January 2023 thru November 2023)

2024 Overall GRAND TOTAL Distribution of Caseload Change* Percentage (%) of Caseload 2023 28.0% 2024 +352 24% 24.0% -335 Criminal 2,595 -11.4% **T** Criminal 10,811 3.4% 52.8% 53% 5,712 8.2% 🛦 +434 50.5% Civil Civil 2,421 22% 13.1% ▲ +281 20.5% 22.4% Civil Commitments 1% -25.2% **T** -28 **Civil Commitments** 0.8% 2023 83 1.1% **GRAND TOTAL** 100% 10,811 3.4% ▲ +352 **GRAND TOTAL** 100% 100%

Dispositions by Division & Code

Division	Case Type Description	Code	Summary	Change	% Change	Absolute Change
Criminal	Misdemeanor	M	1,659	▼	-5.3%	-92
Criminal	Felony	F	384	▼	-29.3%	-159
	Capias	CA	329	▼	-17.5%	-70
	Show Cause	SC	194	▼	-3.0%	-6
	Civil Violation	CV	29	▼	-21.6%	3-
	Total		2,595	▼	-11.4%	-335
Traffic	Infraction	I	4,201	A	+11.2%	+424
Harric	Misdemeanor	M	1,358	A	+2.4%	+32
	Show Cause	SC	73	▼	-15.1%	-13
	Capias	CA	62	▼	-12.7%	_g
	Felony	F	16	\Leftrightarrow		-
	Civil Violation	CV	2	\leftrightarrow		_
	Total		5,712	A	8.2%	+434
Civil	Warrant in Debt	WD	961	A	+49.2%	+317
Civii	Garnishment	GA	674	A	+7.2%	+45
	Other	ОТ	253	▼	-11.5%	-33
	Unlawful Detainer	UD	234	▼	-12.0%	-32
	Preliminary Protective Order	PP	91	A	+5.8%	+5
	Protective Order	PO	81	A	+50.0%	+27
	Show Cause	SC	28	▼	-12.5%	-4
	Detinue	DT	24	▼	-29.4%	-10
	Admin License	AL	21	A	+75.0%	+9
	Impoundment	IM	17	▼	-50.0%	-17
	Bond Forfeiture	BF	8	▼	-57.9%	-11
	Abstract	AJ	6	A	-	+6
	Interrogatory	IN	6	A	-	+6
	Motion for Judgment	MJ	5	▼	-28.6%	-2
	Tenants Assertion	TA	5	A	+150.0%	+3
	Overweight	OC	3	▼	-72.7%	-8
	Restricted Operators License	RL	3	▼	-25.0%	-1
	Capias	CA	1	▼	-94.1%	-16
	Petition-Restore Arms	PR	0		-100.0%	-3
	Total		2,421	A	13.1%	+281
Civil	Emergency Custody Order	EC	46	▼	-19.3%	-11
ommitmen ⁱ	Temporary Detention Order	TD	34	▼	-8.1%	-3
	Medical Emergency Custody Order	ME	1	A	-	+1
	Medical Emergency Temporary Detention Order	MT	11	A	-	+1
	Other	OT	1	A	-	+1
	Mental Commitment	MC	0	▼	-100.0%	-16
	Petition	PT	0	▼	-100.0%	-1
	Total		83	▼	-25.2%	-28
				· · · · · · · · · · · · · · · · · · ·		

Dispositions by Major Case Category**

GRAND TOTAL

Category	Summary	Change	% Change	Absolute Change
Felony	400	▼	-28.4%	-159
Garnishment	680	A	+8.1%	+51

10,811

The data reported reflect the case management system. The case types reported may not necessitate judicial involvement.

+352

3.4%

 $[\]ensuremath{^{*}}$ Compared to same time period as previous year

^{**} Case Type Categories are defined in the 2017 Virginia Judicial Workload Assessment

January 2024 thru November 2024 Dispositions (Compared to January 2023 thru November 2023)

Wise District: 30 FIPS: 195

General Civil 1,027 +37.1% +278 Infraction/Civil Violation 4,235 +10.7% +408 **Involuntary Civil Commitments** 1 0 Landlord /Tenant 239 -29 -10.8% Misdemeanor 3,020 -2.0% -61 Other 1,037 -13.9% -168 **Protective Orders** 172 +22.9% +32 10,811 +352 **GRAND TOTAL** 3.4%

The data reported reflect the case management system. The case types reported may not necessitate judicial involvement.

^{*} Compared to same time period as previous year

GRAND TOTAL

Prince William

FIPS: 153

100%

District: 31

100%

GRAND TOTAL

January 2024 thru November 2024 Dispositions (Compared to January 2023 thru November 2023)

100%

112,672

Distribution of Caseload Change* Percentage (%) of Caseload 2023 15.7% 2024 16% 18.9% ▲ Criminal 16.4% Criminal 18,482 +2,941 58% 65,721 13.5% ▲ +7,812 58.7% 58.3% Civil Civil 27,447 24% 12.9% ▲ +3,134 24.6% 24.4% **Civil Commitments** 1% 1,022 7.2% 🛦 +69 **Civil Commitments** 1.0% 0.9%

+13,956

14.1% ▲

Dispositions by Division & Code

2024 Overall GRAND TOTAL

112,672

2023

+13,956

Division	Case Type Description	Code	Summary	Change	% Change	Absolute Change
Criminal	Misdemeanor	M	9,238	A	+14.2%	+1,148
Criminal	Felony	F	4,327	A	+14.0%	+532
	Capias	CA	3,504	A	+41.7%	+1,031
	Show Cause	SC	861	A	+19.7%	+142
	Civil Violation	CV	552	A	+19.0%	+88
	Total		18,482	A	18.9%	+2,941
Traffic	Infraction	I	53,649	A	+13.9%	+6,536
Traine	Misdemeanor	M	11,234	A	+10.5%	+1,065
	Capias	CA	256	A	+37.6%	+70
	Civil Violation	CV	216	A	+105.7%	+111
	Felony	F	181	▼	-7.7%	-15
	Other	0	111	A	+85.0%	+51
	Show Cause	SC	55	▼	-1.8%	-1
	Restricted Operators License	RL	19	▼	-20.8%	-5
	Total		65,721	A	13.5%	+7,812
Civil	Warrant in Debt	WD	12,098	A	+33.0%	+2,999
C. V	Garnishment	GA	6,985	A	+4.3%	+288
	Unlawful Detainer	UD	4,413	A	+1.4%	+62
	Admin License	AL	822	▼	-8.2%	-73
	Other	OT	524	▼	-5.1%	-28
	Zoning Violation	ZO	486	▼	-12.3%	-68
	Preliminary Protective Order	PP	431	A	+3.6%	+15
	Show Cause	SC	421	▼	-10.8%	-51
	Protective Order	PO	351	A	+5.1%	+17
	Interrogatory	IN	302	▼	-11.2%	-38
	Abstract	AJ	245	A	+21.9%	+44
	Impoundment	IM	148	A	+7.2%	+10
	Overweight	oc	50	▼	-21.9%	-14
	Detinue	DT	39	▼	-30.4%	-17
	Counter Claim	CC	34	▼	-8.1%	-3
	Tenants Assertion	TA	34	A	+6.3%	+2
	Motion for Judgment	MJ	17	▼	-26.1%	-6
	Capias	CA	12	▼	-45.5%	-10
	Bond Forfeiture	BF	10	A	+100.0%	+5
	Motor Carrier	MC	10	▼	-9.1%	-1
	Petition-Restore Arms	PR	7	\leftrightarrow		-
	Third Party Claim	TH	5	A	+150.0%	+3
	Petition to Require Blood Test	BT	2	A	-	+2
	Restricted Operators License	RL	1	▼	-75.0%	-3
	Mechanic's Lien	ML	0		-100.0%	-1
	Total		27,447		12.9%	+3,134
Civil	Temporary Detention Order	TD	487	A	+7.5%	+34
Commitments	Mental Commitment	MC	411	A	+23.1%	+77
	Emergency Custody Order	EC	105	▼	-28.1%	-41
	Petition	PT	15	A	+200.0%	+10
	Medical Emergency Custody Order	ME	2	▼	-66.7%	-4
	Medical Emergency Temporary Detention Order	MT	2	▼	-71.4%	-5
	Other	ОТ	0	▼	-100.0%	-2
	Total		1,022		7.2%	+69
	GRAND TOTAL		112,672	A	14.1%	+13,956

 $[\]ensuremath{^{*}}$ Compared to same time period as previous year

^{**} Case Type Categories are defined in the 2017 Virginia Judicial Workload Assessment

The data reported reflect the case management system. The case types reported may not necessitate judicial involvement.

January 2024 thru November 2024 Dispositions (Compared to January 2023 thru November 2023)

Prince WilliamDistrict: 31 FIPS: 153

Category	Summary	Change	% Change	Absolute Change
Felony	4,508	A	+13.0%	+517
Garnishment	7,287	▼	+3.6%	+250
General Civil	12,475	▼	+31.5%	+2,985
Infraction/Civil Violation	54,588	A	+14.2%	+6,771
Involuntary Civil Commitments	15	A	+114.3%	+8
Landlord /Tenant	4,447	A	+1.5%	+64
Misdemeanor	20,978	▼	+11.3%	+2,137
Other	7,592	A	+18.6%	+1,192
Protective Orders	782	A	+4.3%	+32
GRAND TOTAL	112.672		14.1%	+13,956

Accomack

FIPS: 001

District: 32

January 2024 thru November 2024 Dispositions (Compared to January 2023 thru November 2023)

2024 Overall GRAND TOTAL Distribution of Caseload Percentage (%) of Caseload Change* 2023 8.7% 2024 +1,467 8% 7.8% 1.4% ▲ +15 Criminal Criminal 1,078 13,739 12.0% 72% 71.9% 9,880 19.1% ▲ +1,582 67.6% Civil Civil 2,704 20% -4.6% **▼** -129 23.1% 19.7% **Civil Commitments** 1% -1.3% **▼** 2023 **Civil Commitments** 0.6% 0.6% 77 **GRAND TOTAL** 13,739 100% 12.0% +1,467**GRAND TOTAL** 100% 100%

Dispositions by Division & Code

Division	Case Type Description	Code	Summary	Change	% Change	Absolute Change
Cuiroinal	Misdemeanor	M	732	A	+17.1%	+107
Criminal	Felony	F	197	▼	-27.8%	-76
	Show Cause	SC	74	A	+1.4%	+1
	Capias	CA	57	▼	-17.4%	-12
	Civil Violation	CV	18	▼	-21.7%	-5
	Total		1,078	A	1.4%	+15
Traffic	Infraction	I	7,338	A	+12.9%	+836
Haine	Misdemeanor	M	2,444	A	+42.8%	+733
	Capias	CA	57	A	+7.5%	+4
	Felony	F	21	A	+61.5%	+8
	Show Cause	SC	18	A	+5.9%	+1
	Civil Violation	CV	2	\leftrightarrow		_
	Total		9,880	A	19.1%	+1,582
Civil	Warrant in Debt	WD	1,104	▼	-5.6%	-66
Civii	Garnishment	GA	1,048	A	+0.9%	+9
	Unlawful Detainer	UD	164	▼	-19.2%	-39
	Other	OT	125	A	+6.8%	+8
	Detinue	DT	91	A	+13.8%	+11
	Preliminary Protective Order	PP	46	▼	-6.1%	-3
	Protective Order	PO	37	▼	-30.2%	-16
	Admin License	AL	26	A	+8.3%	+2
	Abstract	AJ	24	▼	-17.2%	-5
	Impoundment	IM	14	A	+100.0%	+7
	Overweight	OC	10	▼	-79.6%	-39
	Counter Claim	CC	3	▼	-50.0%	-3
	Interrogatory	IN	3	A	+50.0%	+1
	Capias	CA	2	A	-	+2
	Motion for Judgment	MJ	2	A	-	+2
	Tenants Assertion	TA	2	\leftrightarrow		-
	Restricted Operators License	RL	1	▼	-50.0%	-1
	Show Cause	SC	1	\Leftrightarrow		-
	Third Party Claim	TH	1		-	+1
	Total		2,704	▼	-4.6%	-129
Civil	Temporary Detention Order	TD	54	▼	-6.9%	-4
Commitments	Emergency Custody Order	EC	22	A	+15.8%	+3
	Mental Commitment	MC	1_	\leftrightarrow		_
	Total		77	▼	-1.3%	-1
	GRAND TOTAL		13,739	A	12.0%	+1,467

Category	Summary	Change	% Change	Absolute Change
Felony	218	A	-23.8%	-68
Garnishment	1,051	A	+1.0%	+10
General Civil	1,204	A	-4.2%	-53
Infraction/Civil Violation	7,368	▼	+12.0%	+792
Landlord /Tenant	166	▼	-19.0%	-39
Misdemeanor	3,177	A	+35.9%	+839

^{*} Compared to same time period as previous year

^{**} Case Type Categories are defined in the 2017 Virginia Judicial Workload Assessment

The data reported reflect the case management system. The case types reported may not necessitate judicial involvement.

Accomack
District: 32 FIPS: 001

January 2024 thru November 2024 Dispositions (Compared to January 2023 thru November 2023)

Other	472	A	+1.1%	+5
Protective Orders	83	▼	-18.6%	-19
GRAND TOTAL	13,739	A	12.0%	+1,467

The data reported reflect the case management system. The case types reported may not necessitate judicial involvement.

Northampton District: 32 FIPS: 131

January 2024 thru November 2024 Dispositions (Compared to January 2023 thru November 2023)

2024 Overall GRAND TOTAL Distribution of Caseload Change* Percentage (%) of Caseload 2023 2.5% 2024 +1,576 2.2% 2% Criminal -6.8% **▼** -46 Criminal 28,112 626 5.9% 26,730 95% 6.9% ▲ +1,72094.2% 95.1% Civil Civil 738 3% -9.2% **▼** -75 2.6% 3.1% **Civil Commitments** 0% -56.1% **T** -23 **Civil Commitments** 0.2% 0.1% 2023 18 **GRAND TOTAL** 28,112 100% 5.9% ▲ +1,576 **GRAND TOTAL** 100% 100%

Dispositions by Division & Code

Division	Case Type Description	Code	Summary	Change	% Change	Absolute Change
Criminal	Misdemeanor	M	396	▼	-6.4%	-27
Criminai	Felony	F	157	A	+3.3%	+5
	Show Cause	SC	31	▼	-31.1%	-14
	Civil Violation	CV	23	A	+228.6%	+16
	Capias	CA	19	▼	-57.8%	-26
	Total		626	▼	-6.8%	-46
Traffic	Infraction	I	22,305	A	+6.9%	+1,434
Hailic	Misdemeanor	M	4,279	A	+6.9%	+275
	Capias	CA	107	▼	-4.5%	-5
	Show Cause	SC	27	A	+107.7%	+14
	Felony	F	12	A	+20.0%	+2
	Total		26,730	A	6.9%	+1,720
Civil	Warrant in Debt	WD	340	A	+1.8%	+6
CIVII	Garnishment	GA	220	▼	-15.7%	-41
	Unlawful Detainer	UD	63	▼	-4.5%	-3
	Other	ОТ	47	▼	-33.8%	-24
	Admin License	AL	19	A	+5.6%	+1
	Preliminary Protective Order	PP	17	A	+41.7%	+5
	Protective Order	PO	14	A	+27.3%	+3
	Detinue	DT	6	A	+20.0%	+1
	Abstract	AJ	5	▼	-72.2%	-13
	Impoundment	IM	5	▼	-50.0%	-5
	Interrogatory	IN	2	▼	-50.0%	-2
	Bond Forfeiture	BF	0	▼	-100.0%	-1
	Overweight	OC	0	▼	-100.0%	-1
	Show Cause	SC	0	▼	-100.0%	-1
	Total		738	▼	-9.2%	-75
Civil Commitments	Temporary Detention Order	TD	12	▼	-60.0%	-18
	Emergency Custody Order	EC	6	▼	-40.0%	-4
	Other	OT	0	▼	-100.0%	-1
	Total		18	▼	-56.1%	-23
	GRAND TOTAL		28,112		5.9%	+1,576

Dispositions by Major Case Category**

GRAND TOTAL	28,112	A	5.9%	+1,576
Protective Orders	31	A	+34.8%	+8
Other	276	▼	-25.6%	-95
Misdemeanor	4,675	A	+5.6%	+248
Landlord /Tenant	63	▼	-4.5%	-3
Involuntary Civil Commitments	0	▼	-100.0%	-1
Infraction/Civil Violation	22,328	A	+6.9%	+1,449
General Civil	348	▼	+1.8%	+6
Garnishment	222	▼	-16.2%	-43
Felony	169	A	+4.3%	+7
Category	Summary	Change	% Change	Absolute Change

^{*} Compared to same time period as previous year

^{**} Case Type Categories are defined in the 2017 Virginia Judicial Workload Assessment

The data reported reflect the case management system. The case types reported may not necessitate judicial involvement.

Northampton
District: 32 FIPS: 131

January 2024 thru November 2024 Dispositions (Compared to January 2023 thru November 2023)