
Virginia

January 2025 thru June 2025 Filings (Compared to January 2024 thru June 2024)



Filings by Division & Code

Division	Case Type Description	Code	Summary	Change	% Change	Absolute Change
Adult	Misdemeanor	CM	24,979	▼	-0.8%	-193
Addit	Show Cause	SC	22,873	A	+19.0%	+3,647
	Civil Support	VS	19,920	▼	-3.3%	-686
	Other	OT	18,825	▼	-2.6%	-512
	Felony	CF	8,924	A	+8.4%	+688
	Family Abuse - Protective Order	FP	8,423	A	+0.4%	+35
	Capias	CA	6,666	A	+13.2%	+775
	Remand Support	RS	1,445	▼	-19.9%	-360
	Motion - Protective Order	MP	1,163	A	+2.6%	+30
	Non-Family Abuse Protective Order	AP	697	▼	-2.0%	-14
	Violation of Protective Order	PV	576	A	+14.3%	+72
	Protective Order	PC	151	_	+48.0%	+49
	Restricted License for Non-Support	SL	147	_	+72.9%	+62
	Violation Family Abuse Protective Order	PS	42	_	+7.7%	+3
	Bond Forfeiture	BF	25	-	-50.0%	-25
	Criminal Support	CS	10	. · · · · · · · · · · · · · · · · · · ·	-9.1%	-23
		EC		▼	-42.9%	-3
	Emergency Custody Order	MC	4			
	Mental Commitment		2	<u> </u>	+100.0%	+1
	Return of Desposit (Bondsman)	RD	I		-50.0%	-1
	Emergency Substantial Risk Order	SR	0	•	-100.0%	-1
	Total		114,873		3.2%	+3,566
Juvenile	Custody Visitation	CV	54,901	▼	-6.4%	-3,739
Javenne	Misdemeanor	DM	11,339	▼	-2.0%	-228
	Traffic	T	5,284	A	+1.3%	+66
	Felony	DF	3,982	A	+4.7%	+178
	Abuse and Neglect	AN	2,787	A	+6.3%	+164
	Status	ST	2,360	▼	-16.6%	-470
	Permanency Planning	PH	2,325	A	+6.7%	+146
	Remand Custody	RC	2,081	▼	-16.3%	-406
	Foster Care Review	FC	1,972	A	+1.6%	+32
	Remand Visitation	RV	1,785	▼	-21.5%	-488
	Truancy	TR	1,752	V	-2.7%	-49
	Paternity	PT	1,617	▼	-11.9%	-218
	Initial Foster Care	IF	1,180	<u> </u>	+3.0%	+34
	Special Immigrant Juvenile Status	SI	1,129	_	+55.5%	+403
	Terminate Parental Rights	TP	1,086	A	+4.4%	+46
	Show Cause	SC	943		+10.6%	+90
	Motion - Protective Order	MP		<u></u>	-4.9%	-47
			918	<u> </u>		
	Non-Family Abuse Protective Order	AP	704		-26.4%	-252
	Temporary Detention Order	TD	700		-5.0%	-37
	Child In Need of Services	CS	600	•	-22.0%	-169
	Mental Commitment	MC	511		+6.2%	+30
	Civil Violation	CI	492	V	-4.5%	-23
	Voluntary Continuing Services and Support	-	347	A	+7.4%	+24
	Emergency Custody Order	EC	296	▼	-11.6%	-39
	Entrustment	ET	241	A	+9.0%	+20
				_	22 50/	120
	Other	ОТ	238	•	-33.5%	
			238 205	*	-33.5% -2.4%	
	Other	OT	205	*		
	Other Relief of Custody	OT CR		*	-2.4%	-120 -5 -21 -62

^{*} Compared to same time period as previous year

The data reported reflect the case management system. The case types reported may not necessitate judicial involvement.

^{**} Case Type Categories are defined in the 2017 Virginia Judicial Workload Assessment

Virginia

January 2025 thru June 2025 Filings (Compared to January 2024 thru June 2024)

			Summary	Change	% Change	Absolute Change
uvenile	Emancipation	EP	17	▼	-29.2%	-7
iverine	Protective Order	PC	7	A	+133.3%	+4
	Violation Family Abuse Protective Order	PS	7	A	+16.7%	+
	Juvenile Support	JS	5	▼	-28.6%	-
	Restoration of Parental Rights	RR	3	▼	-62.5%	-
	Violation of Protective Order	PV	3	A	+200.0%	+
	Restricted Operators License	RL	2	\leftrightarrow		
	Qualified Residential Treatment	QR	0	▼	-100.0%	-
	Total		102,173	▼	-4.8%	-5,15
	GRAND TOTAL		217,046	▼	-0.7%	-1,58

Filings by Major Case Category**

Category	Summary	Change	% Change	Absolute Change
Adult Criminal	52,694	A	+1.9%	+968
Child Dependency	10,272	▼	+4.5%	+438
Child in Need of Services/Supervision	2,463	▼	-7.8%	-209
Custody and Visitation	56,520	▼	-6.6%	-3,966
Delinquency	16,294	A	-0.1%	-15
Juvenile Miscellaneous	2,381	▼	-16.8%	-481
New to Workload Study	1,621	▼	+30.5%	+379
Other	25,887	▼	-7.0%	-1,936
Protective Orders	12,004	▼	-2.0%	-251
Support	31,624	A	+12.1%	+3,421
Traffic	5,286	A	+1.3%	+66
GRAND TOTAL	217,046	▼	-0.7%	-1,586

The data reported reflect the case management system. The case types reported may not necessitate judicial involvement.

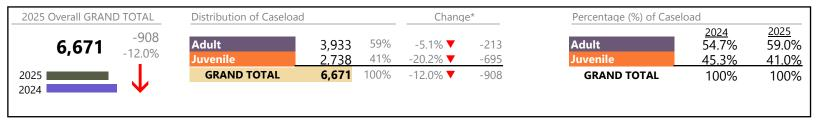
^{*} Compared to same time period as previous year

 $^{^{\}star\star}$ Case Type Categories are defined in the 2017 Virginia Judicial Workload Assessment

Chesapeake

January 2025 thru June 2025 Filings (Compared to January 2024 thru June 2024)

District: 1 FIPS: 550



Filings by Division & Code

Division	Case Type Description	Code	Summary	Change	% Change	Absolute Change
Adult	Misdemeanor	CM	945	▼	-4.3%	-42
Addit	Show Cause	SC	725	▼	-6.3%	-49
	Other	OT	586	▼	-6.7%	-42
	Civil Support	VS	571	▼	-19.8%	-141
	Felony	CF	261	A	+25.5%	+53
	Family Abuse - Protective Order	FP	257	A	+3.6%	+9
	Capias	CA	229	A	+38.8%	+64
	Remand Support	RS	219	▼	-20.4%	-56
	Non-Family Abuse Protective Order	AP	82	▼	-10.9%	-10
	Motion - Protective Order	MP	32	▼	-5.9%	-2
	Violation Family Abuse Protective Order	PS	21	A	+61.5%	+8
	Violation of Protective Order	PV	4	▼	-50.0%	-4
	Restricted License for Non-Support	SL	1		-50.0%	-1
	Total		3,933	▼	-5.1%	-213
Juvenile	Custody Visitation	CV	1,773	▼	-23.5%	-546
Javenne	Misdemeanor	DM	214	A	+5.9%	+12
	Remand Custody	RC	192	▼	-9.9%	-21
	Felony	DF	116	▼	-20.5%	-30
	Remand Visitation	RV	81	▼	-31.9%	-38
	Traffic	Т	64	▼	-5.9%	-4
	Non-Family Abuse Protective Order	AP	58	▼	-4.9%	-3
	Truancy	TR	37	▼	-45.6%	-31
	Paternity	PT	35	▼	-32.7%	-17
	Abuse and Neglect	AN	31	A	+82.4%	+14
	Show Cause	SC	21	▼	+10.5%	+2
	Foster Care Review	FC	18	A	+5.9%	+1
	Child In Need of Services	CS	11	A	+37.5%	+3
	Other	OT	11	▼	-65.6%	-21
	Permanency Planning	PH	10	▼	-37.5%	-6
	Relief of Custody	CR	9	\leftrightarrow		-
	Terminate Parental Rights	TP	9	A	+125.0%	+5
	Initial Foster Care	IF	8	A	+100.0%	+4
	Motion - Protective Order	MP	7	▼	-22.2%	-2
	Special Immigrant Juvenile Status	SI	7	A	+75.0%	+3
	Emergency Custody Order	EC	5	▼	-37.5%	-3
	Status	ST	5	<u> </u>	-58.3%	-7
	Temporary Detention Order	TD	4	▼	-50.0%	-4
	Violation Family Abuse Protective Order	PS	4	A	+300.0%	+3
	Civil Violation	CI	3	\leftrightarrow		-
	Voluntary Continuing Services and Support		3	\leftrightarrow		-
	Emancipation	EP	1	<u> </u>	-	+1
	Mental Commitment	MC	1		-88.9%	-8
	Entrustment	ET	0		-100.0%	-2
	Total		2,738	V	-20.2%	-695
	GRAND TOTAL		6,671	▼	-12.0%	-908

^{*} Compared to same time period as previous year

^{**} Case Type Categories are defined in the 2017 Virginia Judicial Workload Assessment

January 2025 thru June 2025 Filings (Compared to January 2024 thru June 2024)

ChesapeakeDistrict: 1 FIPS: 550

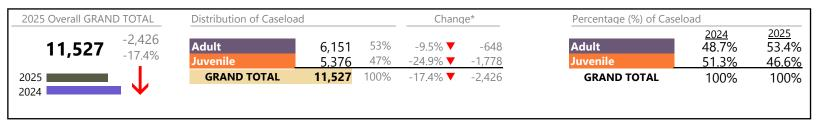
Filings by Major Case Category**				
Category	Summary	Change	% Change	Absolute Change
Adult Criminal	1,981	A	+2.0%	+38
Child Dependency	88	A	+22.2%	+16
Child in Need of Services/Supervision	48	▼	-37.7%	-29
Custody and Visitation	1,808	▼	-23.7%	-563
Delinquency	355	A	-3.3%	-12
Juvenile Miscellaneous	6	A	-50.0%	-6
New to Workload Study	10	A	+42.9%	+3
Other	1,099	▼	-14.9%	-193
Protective Orders	436	▼	-1.8%	-8
Support	776	▼	-16.2%	-150
Traffic	64	▼	-5.9%	-4
GRAND TOTAL	6,671		-12.0%	-908

^{*} Compared to same time period as previous year

 $^{^{\}star\star}$ Case Type Categories are defined in the 2017 Virginia Judicial Workload Assessment

January 2025 thru June 2025 Filings (Compared to January 2024 thru June 2024)

Virginia Beach
District: 2 FIPS: 810



Filings by Division & Code

Filings by Divisio	ii & Code					
Division	Case Type Description	Code	Summary	Change	% Change	Absolute Change
Adult	Show Cause	SC	1,288	A	+1.0%	+13
Addit	Civil Support	VS	1,176	▼	-14.1%	-193
	Misdemeanor	CM	1,173	▼	-11.6%	-154
	Other	OT	1,105	A	+3.2%	+34
	Family Abuse - Protective Order	FP	460	A	+4.8%	+21
	Capias	CA	317	▼	+12.8%	+36
	Remand Support	RS	256	▼	-53.5%	-294
	Felony	CF	239	▼	-33.8%	-122
	Motion - Protective Order	MP	57	▼	-14.9%	-10
	Non-Family Abuse Protective Order	AP	40	A	+33.3%	+10
	Violation of Protective Order	PV	33	A	+106.3%	+17
	Restricted License for Non-Support	SL	4	_	+33.3%	+1
	Bond Forfeiture	BF	1	_ ▼	-87.5%	-7
	Criminal Support	CS	1		-	+1
	Violation Family Abuse Protective Order	PS	1	_	_	+1
	Mental Commitment	MC	0		-100.0%	-1
	Return of Desposit (Bondsman)	RD	0	·	-100.0%	-1
	Total	ILD.	6,151	▼	-9.5%	-648
Juvenile	Custody Visitation	CV	2,710	▼	-25.7%	-938
Juvenne	Misdemeanor	DM	594	A	+17.6%	+89
	Remand Visitation	RV	360	▼	-53.5%	-415
	Remand Custody	RC	353	▼	-55.1%	-434
	Traffic	Т	276	▼	-2.8%	-8
	Motion - Protective Order	MP	191	A	+13.0%	+22
	Abuse and Neglect	AN	171	A	+2.4%	+4
	Felony	DF	142	▼	-17.4%	-30
	Permanency Planning	PH	89	<u> </u>	+9.9%	+8
	Foster Care Review	FC	78	▼	-2.5%	-2
	Initial Foster Care	IF	58	A	+75.8%	+25
	Show Cause	SC	57		-14.9%	-10
	Status	ST	55	▼	+1.9%	+1
	Non-Family Abuse Protective Order	AP	54	· ·	-8.5%	-5
	Paternity	PT	50	· ·	-54.5%	-60
	Truancy	TR	31	· ▼	-27.9%	-12
	Terminate Parental Rights	TP	18	Ť	-28.0%	-7
	Special Immigrant Juvenile Status	SI	15	× ×	+114.3%	+8
	Child In Need of Services	CS	12	•	-36.8%	+o -7
		FP		•	+66.7%	-7 +4
	Family Abuse - Protective Order Voluntary Continuing Services and Support Agreen		10			+4
			10	<u> </u>	+233.3%	
	Other	OT	9	Y	-43.8%	-7
	Relief of Custody	CR	9	A	+50.0%	+3
	Mental Commitment	MC	8	A	-	+8
	Capias	CA	5	\leftrightarrow		-
	Emancipation	EP	4		07.50/	-
	Civil Violation	CI	3	V	-87.5%	-21
	Temporary Detention Order	TD	2	A	+100.0%	+1
	Child at Risk	RI	1	<u> </u>		+1
	Entrustment	ET	1	<u>▼</u>	-75.0%	<u>-3</u>
	Total		5,376		-24.9%	-1,778
	GRAND TOTAL		11,527	▼	-17.4%	-2,426

^{*} Compared to same time period as previous year

^{**} Case Type Categories are defined in the 2017 Virginia Judicial Workload Assessment

The data reported reflect the case management system. The case types reported may not necessitate judicial involvement.

January 2025 thru June 2025 Filings (Compared to January 2024 thru June 2024)

Virginia Beach
District: 2 FIPS: 810

Category	Summary	Change	% Change	Absolute Change
Adult Criminal	2,611	A	-11.8%	-348
Child Dependency	435	A	+9.0%	+36
Child in Need of Services/Supervision	52	▼	-35.8%	-29
Custody and Visitation	2,760	▼	-26.6%	-998
Delinquency	789	A	+8.1%	+59
Juvenile Miscellaneous	59	▼	+1.7%	+1
New to Workload Study	18	A	-41.9%	-13
Other	2,093	A	-34.6%	-1,109
Protective Orders	812	A	+5.5%	+42
Support	1,622	_	-3.5%	-59
Traffic	276	▼	-2.8%	-8
GRAND TOTAL	11,527	▼	-17.4%	-2,426


^{*} Compared to same time period as previous year

^{**} Case Type Categories are defined in the 2017 Virginia Judicial Workload Assessment

Portsmouth

January 2025 thru June 2025 Filings (Compared to January 2024 thru June 2024)

District: 3 FIPS: 740



Filings by Division & Code

Division	Case Type Description	Code	Summary	Change	% Change	Absolute Change
Adult	Misdemeanor	CM	627	▼	-0.6%	-4
Aduit	Show Cause	SC	612	A	-3.3%	-21
	Other	ОТ	523	A	+7.4%	+36
	Civil Support	VS	452	▼	-9.2%	-46
	Capias	CA	205	A	+20.6%	+35
	Family Abuse - Protective Order	FP	162	▼	-7.4%	-13
	Felony	CF	151	A	+25.8%	+31
	Remand Support	RS	25	▼	-35.9%	-14
	Motion - Protective Order	MP	22	▼	-4.3%	-1
	Non-Family Abuse Protective Order	AP	17	▼	-55.3%	-21
	Restricted License for Non-Support	SL	3	▼	-25.0%	-1
	Violation of Protective Order	PV	3	A	+50.0%	+1
	Bond Forfeiture	BF	1	\Leftrightarrow		-
	Criminal Support	CS	1	A	-	+1
	Total		2,804	▼	-0.6%	-17
Juvenile	Custody Visitation	CV	1,188	▼	-8.8%	-114
Javenne	Misdemeanor	DM	161	A	+8.1%	+12
	Felony	DF	73	A	+58.7%	+27
	Paternity	PT	62	A	+3.3%	+2
	Remand Custody	RC	37	▼	-24.5%	-12
	Remand Visitation	RV	30	▼	-38.8%	-19
	Status	ST	26	A	+36.8%	+7
	Initial Foster Care	IF	18	A	+350.0%	+14
	Traffic	Т	17	▼	-19.0%	-4
	Abuse and Neglect	AN	15	A	+200.0%	+10
	Foster Care Review	FC	13	A	+116.7%	+7
	Non-Family Abuse Protective Order	AP	13	▼	-48.0%	-12
	Permanency Planning	PH	7	▼	-41.7%	-5
	Emergency Custody Order	EC	6	▼	-25.0%	-2
	Family Abuse - Protective Order	FP	6	▼	-45.5%	-5
	Show Cause	SC	6	▼	-14.3%	-1
	Temporary Detention Order	TD	5	A	+66.7%	+2
	Mental Commitment	MC	4	A	+33.3%	+1
	Voluntary Continuing Services and Suppo	ort Agreen VA	4	A	+100.0%	+2
	Child In Need of Services	CS	2	▼	-60.0%	-3
	Special Immigrant Juvenile Status	SI	2	A	-	+2
	Civil Violation	CI	1	▼	-50.0%	-1
	Other	ОТ	1	A	-	+1
	Truancy	TR	1	A	_	+1
	Motion - Protective Order	MP	0	▼	-100.0%	-2
	Relief of Custody	CR	0	▼	-100.0%	-1
	Terminate Parental Rights	TP	Ö	▼	-100.0%	-17
	Total	-	1,698	▼	-6.1%	-110
	GRAND TOTAL		4,502	▼	-2.7%	-127

^{*} Compared to same time period as previous year

^{**} Case Type Categories are defined in the 2017 Virginia Judicial Workload Assessment

January 2025 thru June 2025 Filings (Compared to January 2024 thru June 2024)

PortsmouthDistrict: 3 FIPS: 740

Filings by Major Case Category**				
Category	Summary	Change	% Change	Absolute Change
Adult Criminal	1,369	A	+1.6%	+21
Child Dependency	57	A	+21.3%	+10
Child in Need of Services/Supervision	3	A	-40.0%	-2
Custody and Visitation	1,250	▼	-8.2%	-112
Delinquency	240	A	+18.8%	+38
Juvenile Miscellaneous	26	A	+36.8%	+7
New to Workload Study	3	A	+50.0%	+1
Other	631	A	-1.1%	-7
Protective Orders	220	▼	-19.7%	-54
Support	686	A	-3.5%	-25
Traffic	17	▼	-19.0%	-4
GRAND TOTAL	4,502	▼	-2.7%	-127


^{*} Compared to same time period as previous year

^{**} Case Type Categories are defined in the 2017 Virginia Judicial Workload Assessment

January 2025 thru June 2025 Filings (Compared to January 2024 thru June 2024)

District: 4 FIPS: 710

Norfolk



Filings by Division & Code

Division	Case Type Description	Code	Summary	Change	% Change	Absolute Change
Adult	Misdemeanor	CM	1,539	A	+30.0%	+355
Addit	Other	OT	1,312	A	+20.6%	+224
	Show Cause	SC	805	A	+29.4%	+183
	Civil Support	VS	799	▼	-11.8%	-107
	Capias	CA	337	A	+23.9%	+65
	Family Abuse - Protective Order	FP	312	▼	-9.0%	-31
	Felony	CF	282	A	+14.6%	+36
	Remand Support	RS	34	A	+9.7%	+3
	Non-Family Abuse Protective Order	AP	21	▼	-25.0%	-7
	Motion - Protective Order	MP	19	▼	-9.5%	-2
	Violation of Protective Order	PV	18	A	+200.0%	+12
	Protective Order	PC	6	▼	-60.0%	-9
	Violation Family Abuse Protective Order	PS	0		-100.0%	-1
	Total		5,484	A	15.1%	+721
Juvenile	Custody Visitation	CV	1,861	▼	-6.3%	-125
Juvernie	Misdemeanor	DM	255	▼	-10.2%	-29
	Abuse and Neglect	AN	189	A	+1.1%	+2
	Felony	DF	176	A	+17.3%	+26
	Permanency Planning	PH	129	A	+9.3%	+11
	Mental Commitment	MC	113	A	+27.0%	+24
	Status	ST	87	A	+22.5%	+16
	Initial Foster Care	IF	84	A	+50.0%	+28
	Foster Care Review	FC	76	▼	-11.6%	-10
	Paternity	PT	57	▼	-18.6%	-13
	Show Cause	SC	49	A	+63.3%	+19
	Remand Custody	RC	46	▼	-6.1%	-3
	Remand Visitation	RV	45	▼	-4.3%	-2
	Traffic	Т	43	▼	-8.5%	-4
	Other	ОТ	38	▼	-20.8%	-10
	Temporary Detention Order	TD	30	A	+114.3%	+16
	Child In Need of Services	CS	23	▼	-17.9%	-5
	Emergency Custody Order	EC	22	V	-8.3%	-2
	Special Immigrant Juvenile Status	SI	18		+1,700.0%	+17
	Non-Family Abuse Protective Order	AP	16	▼	-81.2%	-69
	Motion - Protective Order	MP	15	<u> </u>	-16.7%	-3
	Relief of Custody	CR	12		-42.9%	-9
	Terminate Parental Rights	TP	12	Y	-69.2%	-27
	Truancy	TR	10	<u> </u>	+900.0%	+9
	Voluntary Continuing Services and Supp		7		+40.0%	+2
	Family Abuse - Protective Order	FP	6	_	-14.3%	-1
	Capias	CA	1	V	-50.0%	-1
	Emancipation	EP	2 424		4.001	+1
	Total		3,421		-4.0%	-142
	GRAND TOTAL		8,905	A	7.0%	+579

^{*} Compared to same time period as previous year

^{**} Case Type Categories are defined in the 2017 Virginia Judicial Workload Assessment

January 2025 thru June 2025 Filings (Compared to January 2024 thru June 2024)

Norfolk
District: 4 FIPS: 710


Filings by Major Case Category**				
Category	Summary	Change	% Change	Absolute Change
Adult Criminal	2,600	A	+22.0%	+468
Child Dependency	509	▼	-0.6%	-3
Child in Need of Services/Supervision	60	A	+36.4%	+16
Custody and Visitation	1,918	▼	-6.7%	-138
Delinquency	454	A	+0.7%	+3
Juvenile Miscellaneous	88	A	+23.9%	+17
New to Workload Study	18	A	+1,700.0%	+17
Other	1,640	A	+18.0%	+250
Protective Orders	389	▼	-22.5%	-113
Support	1,186	A	+5.9%	+66
Traffic	43	▼	-8.5%	-4
GRAND TOTAL	8.905	A	7.0%	+579

^{*} Compared to same time period as previous year

^{**} Case Type Categories are defined in the 2017 Virginia Judicial Workload Assessment

January 2025 thru June 2025 Filings (Compared to January 2024 thru June 2024)

Franklin City
District: 5 FIPS: 620



Filings by Division & Code

Division	Case Type Description	Code	Summary	Chango	% Change	Absolute Change
	Misdemeanor			Change		
Adult	Show Cause	CM SC	76 72	*	-27.6%	-29
		VS	72	A	+80.0% +44.4%	+32 +16
	Civil Support		52	A		
	Other	OT CF	44		-32.3%	-21 -1
	Felony		28	V	-3.4% +71.4%	
	Capias	CA FP	24	A	+71.4% +15.4%	+10
	Family Abuse - Protective Order		15	<u> </u>	+15.4%	+2
	Non-Family Abuse Protective Order	AP		A	100.00/	+1
	Motion - Protective Order	MP	0	•	-100.0%	-1
	Remand Support	RS	0	<u> </u>	-100.0%	-4
	Total		312	A	1.6%	+5
Juvenile	Custody Visitation	CV	98	▼	-3.9%	-4
Javenne	Misdemeanor	DM	52	A	+48.6%	+17
	Truancy	TR	26	A	+30.0%	+6
	Felony	DF	15	A	+150.0%	+9
	Terminate Parental Rights	TP	10	A	+25.0%	+2
	Abuse and Neglect	AN	9	A	+28.6%	+2
	Permanency Planning	PH	8	\leftrightarrow		-
	Status	ST	7	▼	-30.0%	-3
	Emergency Custody Order	EC	4	A	+100.0%	+2
	Paternity	PT	4	A	+100.0%	+2
	Voluntary Continuing Services and Suppor	rt Agreen VA	4	A	+300.0%	+3
	Non-Family Abuse Protective Order	AP	3	▼	-25.0%	-1
	Temporary Detention Order	TD	3	A	+50.0%	+1
	Civil Violation	CI	2	▼	-60.0%	-3
	Foster Care Review	FC	2	▼	-71.4%	-5
	Traffic	Т	2	▼	-60.0%	-3
	Child In Need of Services	CS	1	A	-	+1
	Mental Commitment	MC	1	A	-	+1
	Show Cause	SC	1			-
	Initial Foster Care	IF	0	▼	-100.0%	-1
	Other	OT	0	▼	-100.0%	-1
	Relief of Custody	CR	0	▼	-100.0%	-1
	Remand Custody	RC	0	▼	-100.0%	-5
	Remand Visitation	RV	0	▼	-100.0%	-5
	Total		252	A	5.9%	+14
	GRAND TOTAL		564	A	3.5%	+19

Category	Summary	Change	% Change	Absolute Change
Adult Criminal	174	A	-3.9%	-7
Child Dependency	33	A		0
Child in Need of Services/Supervision	27	A	+28.6%	+6
Custody and Visitation	102	A	-1.9%	-2
Delinquency	68	A	+65.9%	+27
Juvenile Miscellaneous	7	▼	-30.0%	-3
New to Workload Study	2	▼	-60.0%	-3

^{*} Compared to same time period as previous year

^{**} Case Type Categories are defined in the 2017 Virginia Judicial Workload Assessment

The data reported reflect the case management system. The case types reported may not necessitate judicial involvement.

CPSS - JCMS CASELOAD STATISTICS OF THE JUVENILE & DOMESTIC RELATIONS DISTRICT COURTS January 2025 thru June 2025 Filings (Compared to January 2024 thru June 2024)			nklin City 5 FIPS: 620
Other	52	-38.1%	-32
Protective Orders	19	+5.6%	+1
Support	78	+81.4%	+35
Traffic	2	-60.0%	-3

564

CPSS - JCMS CASELOAD STATISTICS OF THE JUVENILE & DOMESTIC RELATIONS DISTRICT COURTS

GRAND TOTAL

The data reported reflect the case management system. The case types reported may not necessitate judicial involvement.


3.5%

^{*} Compared to same time period as previous year

^{**} Case Type Categories are defined in the 2017 Virginia Judicial Workload Assessment

January 2025 thru June 2025 Filings (Compared to January 2024 thru June 2024)

Isle of WightDistrict: 5 FIPS: 093



Filings by Division & Code

Misdemeanor							
Civil Support	Division	Case Type Description	Code	Summary	Change	% Change	Absolute Change
Clivi Support	\\ dult	Misdemeanor	CM	116	A	+16.0%	+16
Other OT 54 ▼ −19.4% −13 Family Abuse - Protective Order FP 48 • −19 ↑ +16.0% +4 −19.6% −19 ↑ +16.0% +4 −19.6%	Addit	Civil Support	VS	103	A	+7.3%	+7
Family Abuse - Protective Order		Show Cause	SC	100	▼	-2.0%	-2
Felony		Other	OT	54	▼	-19.4%	-13
Capias		Family Abuse - Protective Order	FP	48	\leftrightarrow		-
Motion - Protective Order MP 7 3-36.4% -4		Felony	CF	29	A	+16.0%	+4
Remand Support RS 5		Capias	CA	28	▼	+16.7%	
Non-Family Abuse Protective Order		Motion - Protective Order	MP	7	▼	-36.4%	
Violation of Protective Order		Remand Support	RS	5	▼	-64.3%	-9
Protective Order PC 1		Non-Family Abuse Protective Order	AP	4	▼	-42.9%	
Restricted License for Non-Support SL 1		Violation of Protective Order	PV	2	A	-	+2
Violation Family Abuse Protective Order		Protective Order	PC	1	A	-	+1
Total 499		Restricted License for Non-Support	SL	1	A	-	+1
District Custody Visitation CV 291		Violation Family Abuse Protective Order	PS	1	\leftrightarrow		-
Misdemeanor DM 40				499	A	0.8%	+4
Miscemeanor	luvenile		CV	291	A		
Felony Truancy Truancy TR Truancy TR Truancy TR Truancy TR TR Truancy Tr	Javenne	Misdemeanor	DM		A		
Truancy TR 14 ▲ +16.7% +2 Remand Custody RC 11 ▼ -38.9% -7 Remand Visitation RV 11 ▼ -38.9% -7 Show Cause SC 10 ▲ +400.0% +8 Paternity PT 8 ▼ -27.3% -3 Foster Care Review FC 6 ▲ +100.0% +3 Permanency Planning PH 4 ▲ +33.3% +1 Abuse and Neglect AN 3 ▲ +50.0% +1 Temporary Detention Order TD 3 ▼ -25.0% -1 Capias CA 2 ▲ - +2 Initial Foster Care IF 2 ▲ +100.0% +1 Non-Family Abuse Protective Order AP 2 ▲ +100.0% +1 Status ST 2 △ +100.0% +1 Status ST 2 △ +100.0% -1 Relief of Custody		Traffic	T	26	A	+52.9%	
Remand Custody RC 11 ▼ -38.9% -7 Remand Visitation RV 11 ▼ -38.9% -7 Show Cause SC 10 ▲ +400.0% +8 Paternity PT 8 ▼ -27.3% -3 Foster Care Review FC 6 ▲ +100.0% +3 Permanency Planning PH 4 ▲ +33.3% +1 Abuse and Neglect AN 3 ▲ +50.0% +1 Temporary Detention Order TD 3 ▼ -25.0% -1 Capias CA 2 ▲ +2 Initial Foster Care IF 2 ▲ +100.0% +1 Non-Family Abuse Protective Order AP 2 ▲ +100.0% +1 Status ST 2 → +100.0% +1 Status ST 2 → +2 +100.0% +1 Relief of Custody CR 0 ▼ -50.0% -1 Relief of Custody CR 0 ▼ -100.0% -4 Yoluntary Continuing Services and Support Agreen VA 0		Felony	DF		A	+112.5%	
Remand Visitation RV 11 V -38.9% -7 Show Cause SC 10 △ +400.0% +8 Paternity PT 8 V -27.3% -3 Foster Care Review FC 6 △ +100.0% +3 Permanency Planning PH 4 △ +33.3% +1 Abuse and Neglect AN 3 △ +50.0% +1 Temporary Detention Order TD 3 V -25.0% -1 Capias CA 2 △ -25.0% -1 Capias CA 2 △ +100.0% +1 Capias CA 2 △ +100.0% +1 Non-Family Abuse Protective Order AP 2 △ +100.0% +1 Status ST 2 △ +100.0% +1 Status ST 2 △ +100.0% -1 Emergency Custody Order EC 1 V -50.0% -1 Relief of Custody			TR	14	A		
Show Cause		Remand Custody	RC	11	▼	-38.9%	
Paternity PT 8 ▼ -27.3% -3 Foster Care Review FC 6 ▲ +100.0% +3 Permanency Planning PH 4 ▲ +33.3% +1 Abuse and Neglect AN 3 ▲ +50.0% +1 Temporary Detention Order TD 3 ▼ -25.0% -1 Capias CA 2 ▲ - +2 Initial Foster Care IF 2 ▲ +100.0% +1 Non-Family Abuse Protective Order AP 2 ▲ +100.0% +1 Status ST 2 → -50.0% -1 Emergency Custody Order EC 1 ▼ -50.0% -1 Relief of Custody CR 0 ▼ -100.0% -1 Terminate Parental Rights TP 0 ▼ -100.0% -4 Voluntary Continuing Services and Support Agreen VA 453 ▲ 21.1% +79		Remand Visitation	RV	11	▼	-38.9%	
Foster Care Review FC 6		Show Cause	SC	10	A	+400.0%	
Permanency Planning PH 4 ▲ +33.3% +1 Abuse and Neglect AN 3 ▲ +50.0% +1 Temporary Detention Order TD 3 ▼ -25.0% -1 Capias CA 2 ▲ - +2 -25.0% -1 Capias IF 2 ▲ +100.0% +1 Non-Family Abuse Protective Order AP 2 ▲ +100.0% +1 Status ST 2 → +100.0% +1 Emergency Custody Order EC 1 ▼ -50.0% -1 Relief of Custody CR 0 ▼ -100.0% -1 Terminate Parental Rights TP 0 ▼ -100.0% -4 Voluntary Continuing Services and Support Agreen VA 0 ▼ -100.0% -3 Total 453 ▲ 21.1% +79			PT	8	▼	-27.3%	
Abuse and Neglect AN 3		Foster Care Review	FC	6	A	+100.0%	+3
Temporary Detention Order TD 3 ▼ -25.0% -1 Capias CA 2 ▲ - +2 Initial Foster Care IF 2 ▲ +100.0% +1 Non-Family Abuse Protective Order AP 2 ▲ +100.0% +1 Status ST 2 ⊕ - -50.0% -1 Emergency Custody Order EC 1 ▼ -50.0% -1 Relief of Custody CR 0 ▼ -100.0% -1 Terminate Parental Rights TP 0 ▼ -100.0% -4 Voluntary Continuing Services and Support Agreen VA 0 ▼ -100.0% -3 Total 453 ▲ 21.1% +79			PH	4	A	+33.3%	+1
Capias CA 2 ▲ - +2 Initial Foster Care IF 2 ▲ +100.0% +1 Non-Family Abuse Protective Order AP 2 ▲ +100.0% +1 Status ST 2 ↔ -50.0% -1 Emergency Custody Order EC 1 ▼ -50.0% -1 Relief of Custody CR 0 ▼ -100.0% -1 Terminate Parental Rights TP 0 ▼ -100.0% -4 Voluntary Continuing Services and Support Agreem VA 0 ▼ -100.0% -3 Total 453 ▲ 21.1% +79		Abuse and Neglect	AN	3	A	+50.0%	+1
Initial Foster Care		Temporary Detention Order	TD	3	▼	-25.0%	-1
Non-Family Abuse Protective Order AP 2 ▲ +100.0% +1 Status ST 2 ⊕ Emergency Custody Order EC 1 ▼ -50.0% -1 Relief of Custody CR 0 ▼ -100.0% -1 Terminate Parental Rights TP 0 ▼ -100.0% -4 Voluntary Continuing Services and Support Agreen VA 0 ▼ -100.0% -3 Total 453 ▲ 21.1% +79		Capias	CA	2	A	-	+2
Non-Family Abuse Protective Order AP 2 ▲ +100.0% +1 Status ST 2 ↔		Initial Foster Care	IF	2	A	+100.0%	+1
Status ST Emergency Custody Order EC 1 ▼ -50.0% -1 Relief of Custody CR 0 ▼ -100.0% -1 Terminate Parental Rights TP 0 ▼ -100.0% -4 Voluntary Continuing Services and Support Agreen VA 0 ▼ -100.0% -3 Total 453 ▲ 21.1% +79		Non-Family Abuse Protective Order	AP		A	+100.0%	+1
Emergency Custody Order EC 1 ▼ -50.0% -1 Relief of Custody CR 0 ▼ -100.0% -1 Terminate Parental Rights TP 0 ▼ -100.0% -4 Voluntary Continuing Services and Support Agreen VA 0 ▼ -100.0% -3 Total 453 ▲ 21.1% +79			ST		\leftrightarrow		-
Relief of Custody CR 0 ▼ -100.0% -1 Terminate Parental Rights TP 0 ▼ -100.0% -4 Voluntary Continuing Services and Support Agreen VA 0 ▼ -100.0% -3 Total 453 ▲ 21.1% +79		Emergency Custody Order	EC	1	▼	-50.0%	-1
Terminate Parental Rights TP 0 ▼ -100.0% -4 Voluntary Continuing Services and Support Agreen VA 0 ▼ -100.0% -3 Total 453 ▲ 21.1% +79			CR	0	▼	-100.0%	-1
Voluntary Continuing Services and Support Agreen VA 0 ▼ -100.0% -3 Total 453 ▲ 21.1% +79			TP		▼	-100.0%	-4
Total 453 ▲ 21.1% +79			t Agreen VA			-100.0%	3
GRAND TOTAL 952 ▲ 9.6% +83			-	453	A		+79
		GRAND TOTAL		952		9.6%	+83

Category	Summary	Change	% Change	Absolute Change
Adult Criminal	244	A	+13.0%	+28
Child Dependency	15	▼	-11.8%	-2
Child in Need of Services/Supervision	14	A	+16.7%	+2
Custody and Visitation	299	▼	+18.2%	+46
Delinquency	69	A	+130.0%	+39
Juvenile Miscellaneous	2	\leftrightarrow		0

^{*} Compared to same time period as previous year

^{**} Case Type Categories are defined in the 2017 Virginia Judicial Workload Assessment

The data reported reflect the case management system. The case types reported may not necessitate judicial involvement.

January 2025 thru June 2025 Filings (Compared to January 2024 thru June 2024)

Isle of WightDistrict: 5 FIPS: 093

Other	85	▼	-30.9%	-38
Protective Orders	61	_	-9.0%	-6
Support	137	A	+3.8%	+5
Traffic	26	A	+52.9%	+9
GRAND TOTAL	952	A	9.6%	+83


^{*} Compared to same time period as previous year

 $^{^{\}star\star}$ Case Type Categories are defined in the 2017 Virginia Judicial Workload Assessment

January 2025 thru June 2025 Filings (Compared to January 2024 thru June 2024)

Southampton

District: 5 FIPS: 175



Filings by Division & Code

Division	Case Type Description	Code	Summary	Change	% Change	Absolute Change
	Show Cause	SC		change	+32.7%	
Adult	Other	OT	65 40	_	+32.7% -20.0%	+16 -10
	Misdemeanor	CM	32	· ·	-28.9%	-10
	Civil Support	VS	32 29	· ·	-34.1%	-15 -15
	Family Abuse - Protective Order	FP	18	<u> </u>	-21.7%	-13
	Felony	CF	18	· ·	-10.0%	-2
	Capias	CA	16	× ×	+60.0%	+6
	Remand Support	RS	9	—	-10.0%	-1
	Motion - Protective Order	MP	2	Ť	-66.7%	-4
	Non-Family Abuse Protective Order	AP	2	× ×	+100.0%	+1
	Violation of Protective Order	PV	0	—	-100.0%	-4
	Total		231	▼	-11.8%	-31
Juvenile	Custody Visitation	CV	110	A	+6.8%	+7
Juvenne	Traffic	Т	19	A	+18.8%	+3
	Misdemeanor	DM	13	▼	-38.1%	-8
	Remand Custody	RC	12	▼	-36.8%	-7
	Remand Visitation	RV	12	▼	-36.8%	-7
	Felony	DF	10	A	+900.0%	+9
	Truancy	TR	4	A	-	+4
	Emergency Custody Order	EC	3	▼	-25.0%	-1
	Show Cause	SC	3	A	+200.0%	+2
	Temporary Detention Order	TD	3	▼	-50.0%	-3
	Motion - Protective Order	MP	2	A	-	+2
	Non-Family Abuse Protective Order	AP	2	▼	-33.3%	-1
	Voluntary Continuing Services and Suppor	rt Agreen VA	2	A	-	+2
	Civil Violation	CI	1	A	-	+1
	Foster Care Review	FC	1	▼	-50.0%	-1
	Paternity	PT	1	▼	-50.0%	-1
	Permanency Planning	PH	1	\leftrightarrow		-
	Status	ST	1	\leftrightarrow		-
	Initial Foster Care	IF	0	▼	-100.0%	-1
	Other	OT	0	▼	-100.0%	-2
	Restoration of Parental Rights	RR	0	▼	-100.0%	-1
	Total		200	▼	-1.5%	-3
	GRAND TOTAL		431	▼	-7.3%	-34

Filings by Major Case Category**

Category	Summary	Change	% Change	Absolute Change
Adult Criminal	112	▼	-4.3%	-5
Child Dependency	4	A		0
Child in Need of Services/Supervision	4	A	-	+4
Custody and Visitation	111	▼	+5.7%	+6
Delinquency	26	A	+13.0%	+3
Juvenile Miscellaneous	1	\Leftrightarrow		0
New to Workload Study	1	A	-	+1
Other	79	▼	-28.8%	-32

^{*} Compared to same time period as previous year

^{**} Case Type Categories are defined in the 2017 Virginia Judicial Workload Assessment

The data reported reflect the case management system. The case types reported may not necessitate judicial involvement.

CPSS - JCMS C	ASELOAD STATISTICS	OF THE JUVENILE & DOMESTIC	RELATIONS DISTRICT COURTS
---------------	--------------------	----------------------------	----------------------------------

January 2025 thru June 2025 Filings (Compared to January 2024 thru June 2024)

SouthamptonDistrict: 5 FIPS: 175

Traffic	19	A	+18.8%	+3
Support	48	A	-21.2% -12.7%	-7 -7
Protective Orders	26	A	-21.2%	

^{*} Compared to same time period as previous year

^{**} Case Type Categories are defined in the 2017 Virginia Judicial Workload Assessment

January 2025 thru June 2025 Filings (Compared to January 2024 thru June 2024)

Suffolk

District: 5 FIPS: 800



Filings by Division & Code

Division	Case Type Description	Code	Summary	Change	% Change	Absolute Change
Adult	Show Cause	SC	392	A	-2.2%	-9
Addit	Civil Support	VS	345	▼	-13.3%	-53
	Misdemeanor	CM	298	A	+2.8%	+8
	Other	OT	242	▼	-3.6%	-9
	Family Abuse - Protective Order	FP	132	\leftrightarrow		-
	Felony	CF	99	A	+4.2%	+4
	Capias	CA	91	A	+68.5%	+37
	Remand Support	RS	67	A	+19.6%	+11
	Motion - Protective Order	MP	10	▼	-33.3%	-5
	Non-Family Abuse Protective Order	AP	10	A	+233.3%	+7
	Restricted License for Non-Support	SL	2	A	+100.0%	+1
	Violation of Protective Order	PV	0	▼	-100.0%	-3
	Total		1,688	▼	-0.6%	-11
Juvenile	Custody Visitation	CV	814	A	+8.8%	+66
Juvernie	Misdemeanor	DM	107	A	+2.9%	+3
	Remand Visitation	RV	91	A	+12.3%	+10
	Remand Custody	RC	87	A	+11.5%	+9
	Felony	DF	82	A	+241.7%	+58
	Status	ST	49	A		-
	Traffic	T	28	A	+7.7%	+2
	Permanency Planning	PH	23	A	+130.0%	+13
	Temporary Detention Order	TD	21	A	+16.7%	+3
	Paternity	PT	17	▼	-15.0%	-3
	Abuse and Neglect	AN	10	\Leftrightarrow		-
	Non-Family Abuse Protective Order	AP	10	▼	-58.3%	-14
	Emergency Custody Order	EC	9	▼	-59.1%	-13
	Foster Care Review	FC	8	▼	-55.6%	-10
	Show Cause	SC	7	▼	+16.7%	+1
	Initial Foster Care	IF	6	▼	-53.8%	-7
	Mental Commitment	MC	4	A	+100.0%	+2
	Terminate Parental Rights	TP	4	\leftrightarrow		-
	Capias	CA	2	▼	-60.0%	-3
	Other	OT	2	▼	-77.8%	-7
	Voluntary Continuing Services and Support	t Agreen VA	2	A	-	+2
	Child at Risk	RI	1	A	-	+1
	Family Abuse - Protective Order	FP	1	▼	-50.0%	-1
	Relief of Custody	CR	1	▼	-75.0%	-3
	Child In Need of Services	CS	Ö	▼	-100.0%	-2
	Total		1,386	A	8.4%	+107
	GRAND TOTAL		3,074		3.2%	+96

Category	Summary	Change	% Change	Absolute Change
Adult Criminal	690	▼	-2.0%	-14
Child Dependency	55	A	-6.8%	-4
Child in Need of Services/Supervision	0	▼	-100.0%	-4
Custody and Visitation	831	▼	+8.2%	+63

^{*} Compared to same time period as previous year

^{**} Case Type Categories are defined in the 2017 Virginia Judicial Workload Assessment

The data reported reflect the case management system. The case types reported may not necessitate judicial involvement.

CPSS - JCMS CASELOAD STATISTICS OF THE JUVENILE & DOMESTIC RELATIONS DISTRICT COURTS
January 2025 they lung 2025 Filings (Commendate January 2024 they lung 2024)

CPSS - JCMS CASELOAD STATISTICS OF THE JUVENILE & DON January 2025 thru June 2025 Filings (Compared to January 2024 thr	Suffolk District: 5 FIPS: 800			
Delinquency	198	A	+44.5%	+61
Juvenile Miscellaneous	49	A		0
Other	523	▼	+1.2%	+6
Protective Orders	163	A	-7.4%	-13
Support	537	A	-0.2%	-1
Traffic	28	A	+7.7%	+2
GRAND TOTAL	3,074	A	3.2%	+96

The data reported reflect the case management system. The case types reported may not necessitate judicial involvement.


^{*} Compared to same time period as previous year

^{**} Case Type Categories are defined in the 2017 Virginia Judicial Workload Assessment

Brunswick

January 2025 thru June 2025 Filings (Compared to January 2024 thru June 2024)

District: 6 FIPS: 025



Filings by Division & Code

Division Case Type Description Code Summary Change % Change Abstract						
Civil Support	% Change	Change	Summary	Code	Case Type Description	Division
Civil Support	+93.9%	A	64	SC	Show Cause	\ dult
Misdemeanor	+40.5%	A	59	VS	Civil Support	Addit
Capias	+26.7%	▼	57	OT	Other	
Family Abuse - Protective Order FP 18	+25.6%	A	54	CM	Misdemeanor	
Felony	+100.0%	A		CA	Capias	
Non-Family Abuse Protective Order AP	+28.6%	A	18	FP	Family Abuse - Protective Order	
Motion - Protective Order Remand Support RS 1		A	16	CF		
Remand Support RS		▼	4	AP	Non-Family Abuse Protective Order	
Emergency Substantial Risk Order Violation of Protective Order PV 0 V -100.0%	+100.0%	A	2	MP		
Violation of Protective Order PV 0 V -100.0%	-	A	1	RS		
Total 307		▼	0	SR		
Custody Visitation	-100.0%		0	PV	Violation of Protective Order	
Misdemeanor Traffic Traffic Traffic AN Abuse and Neglect Felony Non-Family Abuse Protective Order Civil Violation Foster Care Review Emergency Custody Order Terminate Parental Rights Capias Child In Need of Services Remand Custody Remand Visitation Show Cause Truancy Initial Foster Care Paternity Permanency Planning Misdemeanor DM 47 47 47 47 47 47 47 47 47 4	44.8%	A	307		Total	
Misdeffeation		▼				luvenile
Abuse and Neglect Felony DF 14 Non-Family Abuse Protective Order AP Civil Violation Foster Care Review FC Emergency Custody Order EC Terminate Parental Rights TP Capias CA Child In Need of Services Remand Custody Remand Visitation RV Show Cause Truancy Initial Foster Care Paternity Permanency Planning PH D 4 +7.7% -4.8% +7.7% -4.8% +7.7% -4.8% +7.7% -4.8% +7.7% -4.8% +7.7% -4.8% +7.7% -4.8% +7.7% -4.8% +7.7% -4.8% +7.7% -4.8% +7.7% -4.8% +7.7% -4.8% +7.7% -4.8% +7.7% -4.8% +7.7% -4.00.0% -4		A		DM		Javenne
Felony		A		T		
Non-Family Abuse Protective Order AP 4 Civil Violation CI 3 ▲ +200.0% Foster Care Review FC 3 ↔ Emergency Custody Order EC 2 ▲ +100.0% Terminate Parental Rights TP 2 ▲ - Capias CA 1 ▲ - Child In Need of Services CS 1 ▲ - Remand Custody RC 1 ↔ Remand Visitation RV 1 ↔ Show Cause SC 1 ↔ Truancy TR 1 ↔ Initial Foster Care IF 0 ▼ -100.0% Paternity PT 0 ▼ -100.0% Permanency Planning PH 0 ▼ -100.0%		▼		AN		
Civil Violation CI 3 ▲ +200.0% Foster Care Review FC 3 ↔ Emergency Custody Order EC 2 ▲ +100.0% Terminate Parental Rights TP 2 ▲ - Capias CA 1 ▲ - Child In Need of Services CS 1 △ - Remand Custody RC 1 ↔ Remand Visitation RV 1 ↔ Show Cause SC 1 ↔ Truancy TR 1 ↔ Initial Foster Care IF 0 ▼ -100.0% Paternity PT 0 ▼ -100.0% Permanency Planning PH 0 ▼ -100.0%	+7.7%	A	14			
Foster Care Review		\leftrightarrow	4			
Emergency Custody Order Terminate Parental Rights TP 2 Capias CA 1 Child In Need of Services CS 1 Remand Custody RC Remand Visitation RV Show Cause Truancy Initial Foster Care Paternity Permanency Planning PH 100.0% + 100.0% + 100.0% + 100.0% - 100.0% - 100.0%	+200.0%	A	_	CI		
Terminate Parental Rights TP 2 ▲ - Capias CA 1 ▲ - Child In Need of Services CS 1 ▲ - Remand Custody RC 1 ↔ Remand Visitation RV 1 ↔ Show Cause SC 1 ↔ Truancy TR 1 ↔ Initial Foster Care IF 0 ▼ -100.0% Paternity PT 0 ▼ -100.0% Permanency Planning PH 0 ▼ -100.0%		\leftrightarrow		FC		
Capias CA 1 ▲ - Child In Need of Services CS 1 ▲ - Remand Custody RC 1 ↔ Remand Visitation RV 1 ↔ Show Cause SC 1 ↔ Truancy TR 1 ↔ Initial Foster Care IF 0 ▼ -100.0% Paternity PT 0 ▼ -100.0% Permanency Planning PH 0 ▼ -100.0%	+100.0%	A	2			
Child In Need of Services CS 1 ▲ - Remand Custody RC 1 ↔ Remand Visitation RV 1 ↔ Show Cause SC 1 ↔ Truancy TR 1 ↔ Initial Foster Care IF 0 ▼ -100.0% Paternity PT 0 ▼ -100.0% Permanency Planning PH 0 ▼ -100.0%	-	A	2			
Remand Custody RC 1 ↔ Remand Visitation RV 1 ↔ Show Cause SC 1 ↔ Truancy TR 1 ↔ Initial Foster Care IF 0 ▼ -100.0% Paternity PT 0 ▼ -100.0% Permanency Planning PH 0 ▼ -100.0%	-	A	1			
Remand Visitation RV 1 ↔ Show Cause SC 1 ↔ Truancy TR 1 ↔ Initial Foster Care IF 0 ▼ -100.0% Paternity PT 0 ▼ -100.0% Permanency Planning PH 0 ▼ -100.0%	-	A	1			
Show Cause SC 1 → Truancy TR 1 → Initial Foster Care IF 0 ▼ -100.0% Paternity PT 0 ▼ -100.0% Permanency Planning PH 0 ▼ -100.0%		\Leftrightarrow	1	RC		
Truancy TR 1 → Initial Foster Care IF 0 ▼ -100.0% Paternity PT 0 ▼ -100.0% Permanency Planning PH 0 ▼ -100.0%		\leftrightarrow	1			
Initial Foster Care IF 0 ▼ -100.0% Paternity PT 0 ▼ -100.0% Permanency Planning PH 0 ▼ -100.0%		\leftrightarrow	1			
Paternity PT 0 ▼ -100.0% Permanency Planning PH 0 ▼ -100.0%		\Leftrightarrow	1			
Permanency Planning PH 0 ▼ -100.0%						
		▼	0			
Total 250 ▲ 14.7%				PH		
	14.7%	A	250		Total	
GRAND TOTAL 557 ▲ 29.5%	29.5%	A	557		GRAND TOTAL	
		+93.9% +40.5% +26.7% +25.6% +100.0% +28.6% +45.5% -20.0% +100.0% -100.0% -100.0% -13.6% +73.7% -4.8% +7.7% +200.0% -100.0% -100.0% -100.0% -100.0% -100.0% -100.0% -100.0% -100.0% -100.0% -100.0% -100.0% -100.0% -100.0% -100.0%	▲ +93.9% ↓ +40.5% ↓ +26.7% ↓ +25.6% ↓ +100.0% ↓ -20.0% ↓ -100.0% ↓ -100.0% ↓ -100.0% ↓ +13.6% ↓ +73.7% ↓ -4.8% ↓ +7.7% ♦ +200.0% ↓ -100.0% ↓ -100.0% ↓ -100.0% ↓ -100.0% ↓ -100.0% ↓ -100.0% ↓ -100.0% ↓ -100.0% ↓ -100.0%	64	SC 64	Show Cause

Category	Summary	Change	% Change	Absolute Change
Adult Criminal	107	▼	+18.9%	+17
Child Dependency	25	A	-16.7%	-5
Child in Need of Services/Supervision	2	A	+100.0%	+1
Custody and Visitation	116	▼	-6.5%	-8
Delinquency	63	A	+75.0%	+27
New to Workload Study	3	A	+50.0%	+1
Other	62	A	+29.2%	+14
Protective Orders	28	A	+16.7%	+4
Support	118	A	+110.7%	+62

^{*} Compared to same time period as previous year

^{**} Case Type Categories are defined in the 2017 Virginia Judicial Workload Assessment

The data reported reflect the case management system. The case types reported may not necessitate judicial involvement.

January 2025 thru June 2025 Filings (Compared to January 2024 thru June 2024)

BrunswickDistrict: 6 FIPS: 025

 Traffic
 33
 ▲
 +73.7%
 +14

 GRAND TOTAL
 557
 ▲
 29.5%
 +127

^{*} Compared to same time period as previous year

^{**} Case Type Categories are defined in the 2017 Virginia Judicial Workload Assessment

January 2025 thru June 2025 Filings (Compared to January 2024 thru June 2024)

Emporia District: 6 FIPS: 595

2025 Overall GRAND TOTAL Distribution of Caseload Change* Percentage (%) of Caseload 2025 57.0% <u>2024</u> +98 Adult 57% 423 Adult 241 36.2% ▲ +64 54.5% 30.2% Juvenile 43% 23.0% 🔺 +34 182 Juvenile 45.5% 43.0% 2025 **GRAND TOTAL** 423 100% 30.2% ▲ +98 **GRAND TOTAL** 100% 100% 2024

Filings by Division & Code

Division	Case Type Description	Code	Summary	Change	% Change	Absolute Change
Adult	Misdemeanor	CM	79	A	+54.9%	+28
Aduit	Show Cause	SC	40	A	+29.0%	+9
	Felony	CF	34	A	+142.9%	+20
	Civil Support	VS	31	A	+47.6%	+10
	Other	OT	28	A	+3.7%	+1
	Capias	CA	18	A	+80.0%	+8
	Family Abuse - Protective Order	FP	11	▼	-26.7%	-4
	Motion - Protective Order	MP	0	▼	-100.0%	-2
	Non-Family Abuse Protective Order	AP	0	▼	-100.0%	-6
	Total		241	A	36.2%	+64
Juvenile	Custody Visitation	CV	82	A	+54.7%	+29
Juvernie	Misdemeanor	DM	36	A	+12.5%	+4
	Felony	DF	17	A	+88.9%	+8
	Foster Care Review	FC	9	A	+800.0%	+8
	Abuse and Neglect	AN	6	\leftrightarrow		-
	Traffic	Т	5	▼	-44.4%	-4
	Family Abuse - Protective Order	FP	4	A	-	+4
	Permanency Planning	PH	4	▼	-33.3%	-2
	Initial Foster Care	IF	3	A	+50.0%	+1
	Paternity	PT	3	\Leftrightarrow		-
	Show Cause	SC	3	A	-	+3
	Child In Need of Services	CS	2	▼	-33.3%	-1
	Status	ST	2	▼	-66.7%	-4
	Voluntary Continuing Services and Support Agreen		2	\Leftrightarrow		-
	Capias	CA	1	▼	-50.0%	-1
	Emergency Custody Order	EC	1	A	-	+1
	Temporary Detention Order	TD	1	A	-	+1
	Truancy	TR	1	A	-	+1
	Civil Violation	CI	0	▼	-100.0%	-1
	Remand Custody	RC	0	▼	-100.0%	-1
	Terminate Parental Rights	TP	0	▼	-100.0%	-12
	Total		182	A	23.0%	+34
	GRAND TOTAL		423	A	30.2%	+98

Category	Summary	Change	% Change	Absolute Change
Adult Criminal	145	A	+54.3%	+51
Child Dependency	24	A	-17.2%	-5
Child in Need of Services/Supervision	4	A	+33.3%	+1
Custody and Visitation	85	A	+51.8%	+29
Delinquency	56	A	+30.2%	+13
Juvenile Miscellaneous	2	▼	-66.7%	-4
New to Workload Study	0	▼	-100.0%	-1
Other	30	A	+7.1%	+2
Protective Orders	15	A	-34.8%	-8
Support	57	A	+72.7%	+24

^{*} Compared to same time period as previous year

^{**} Case Type Categories are defined in the 2017 Virginia Judicial Workload Assessment

The data reported reflect the case management system. The case types reported may not necessitate judicial involvement.

January 2025 thru June 2025 Filings (Compared to January 2024 thru June 2024)

EmporiaDistrict: 6 FIPS: 595

 Traffic
 5
 ▼
 -44.4%
 -4

 GRAND TOTAL
 423
 ▲
 30.2%
 +98

^{*} Compared to same time period as previous year

^{**} Case Type Categories are defined in the 2017 Virginia Judicial Workload Assessment

January 2025 thru June 2025 Filings (Compared to January 2024 thru June 2024)

GreensvilleDistrict: 6 FIPS: 081

2025 Overall GRAND TOTAL Distribution of Caseload Change* Percentage (%) of Caseload 2025 +25 Adult Adult 51% 50.5% 50.7% 304 154 9.2% ▲ +13 9.0% 49% 8.7% ▲ +12 49.5% <u>49.3%</u> Juvenile 150 Juvenile 2025 **GRAND TOTAL** 304 100% 9.0% 🔺 +25 **GRAND TOTAL** 100% 100% 2024

Filings by Division & Code

Division	Case Type Description	Code	Summary	Change	% Change	Absolute Change
Adult	Show Cause	SC	41	A	+51.9%	+14
Addit	Other	OT	34	▼	-5.6%	-2
	Civil Support	VS	30	A	+36.4%	+8
	Misdemeanor	CM	22	▼	-21.4%	-6
	Family Abuse - Protective Order	FP	10	A	+66.7%	+4
	Felony	CF	10	▼	-41.2%	-7
	Capias	CA	7	A	+75.0%	+3
	Restricted License for Non-Support	SL	0	▼	-100.0%	-1
	Total		154	A	9.2%	+13
Juvenile	Custody Visitation	CV	66	A	+8.2%	+5
Juvernie	Misdemeanor	DM	25	▼	-16.7%	-5
	Traffic	Т	10	▼	-9.1%	-1
	Felony	DF	9	A	+50.0%	+3
	Foster Care Review	FC	8	\Leftrightarrow		-
	Temporary Detention Order	TD	8	A	+166.7%	+5
	Show Cause	SC	5	A	+400.0%	+4
	Child at Risk	RI	4	A	-	+4
	Emergency Custody Order	EC	4	\leftrightarrow		-
	Non-Family Abuse Protective Order	AP	4	A	+100.0%	+2
	Truancy	TR	4	A	-	+4
	Child In Need of Services	CS	2	\leftrightarrow		-
	Paternity	PT	1	\leftrightarrow		-
	Permanency Planning	PH	0	▼	-100.0%	-3
	Remand Visitation	RV	0	▼	-100.0%	-1
	Special Immigrant Juvenile Status	SI	0	▼	-100.0%	-1
	Status	ST	0		-100.0%	-4
	Total		150	A	8.7%	+12
	GRAND TOTAL		304	A	9.0%	+25

Category	Summary	Change	% Change	Absolute Change
Adult Criminal	57	▼	-16.2%	-11
Child Dependency	12	A	+9.1%	+1
Child in Need of Services/Supervision	10	A	+400.0%	+8
Custody and Visitation	67	A	+8.1%	+5
Delinquency	35	A	-5.4%	-2
Juvenile Miscellaneous	0	▼	-100.0%	-4
New to Workload Study	0	▼	-100.0%	-1
Other	46	A	+4.5%	+2
Protective Orders	14	A	+75.0%	+6
Support	53	A	+71.0%	+22
Traffic	10	▼	-9.1%	-1
GRAND TOTAL	304	A	9.0%	+25


^{*} Compared to same time period as previous year

^{**} Case Type Categories are defined in the 2017 Virginia Judicial Workload Assessment

Hopewell

January 2025 thru June 2025 Filings (Compared to January 2024 thru June 2024)

District: 6 FIPS: 670



Filings by Division & Code

Division	Case Type Description	Code	Summary	Change	% Change	Absolute Change
Adult	Misdemeanor	CM	122	A	+9.9%	+11
Addit	Show Cause	SC	107	A	+5.9%	+6
	Civil Support	VS	97	▼	-18.5%	-22
	Other	OT	89	A	+14.1%	+11
	Family Abuse - Protective Order	FP	51	▼	-30.1%	-22
	Capias	CA	47	A	+11.9%	+5
	Felony	CF	44	▼	-13.7%	- 7
	Violation of Protective Order	PV	6	\leftrightarrow		
	Motion - Protective Order	MP	5	▼	-44.4%	-2
	Non-Family Abuse Protective Order	AP	2	A	+100.0%	+1
	Restricted License for Non-Support	SL	1	A	-	+1
	Violation Family Abuse Protective Order	PS	1	▼	-50.0%	-1
	Bond Forfeiture	BF	0	▼	-100.0%	-1
	Total		572	▼	-3.7%	-22
Juvenile	Custody Visitation	CV	311	A	+10.7%	+30
Juvernie	Misdemeanor	DM	60	▼	-20.0%	-15
	Foster Care Review	FC	28	▼	-3.4%	-1
	Felony	DF	26	▼	-33.3%	-13
	Show Cause	SC	19	A	+72.7%	+8
	Traffic	T	17	▼	-15.0%	-3
	Truancy	TR	17	A	+240.0%	+12
	Abuse and Neglect	AN	13	A	+8.3%	+1
	Permanency Planning	PH	10	▼	-23.1%	-3
	Paternity	PT	7	A	+40.0%	+2
	Terminate Parental Rights	TP	6	\leftrightarrow		-
	Emergency Custody Order	EC	5	▼	-37.5%	-3
	Initial Foster Care	IF	4	▼	-55.6%	-5
	Non-Family Abuse Protective Order	AP	3	▼	-66.7%	-6
	Voluntary Continuing Services and Suppor	t Agreen VA	3	A	+200.0%	+2
	Child In Need of Services	CS	2	A	_	+2
	Special Immigrant Juvenile Status	SI	2	A	-	+2
	Mental Commitment	MC	1	▼	-66.7%	-2
	Other	ОТ	1	A	_	+1
	Relief of Custody	CR	1	\leftrightarrow		-
	Status	ST	1	▼	-85.7%	-6
	Temporary Detention Order	TD	1	▼	-83.3%	-5
	Capias	CA	Ö	V	-100.0%	-3
	Civil Violation	CI	Õ	▼	-100.0%	-1
	Remand Custody	RC	0	▼	-100.0%	-2
	Remand Visitation	RV	0	▼	-100.0%	-2
	Total		538	▼	-1.8%	-10
	GRAND TOTAL		1,110	▼	-2.8%	-32

Category	Summary	Change	% Change	Absolute Change
Adult Criminal	269	▼	-1.1%	-3
Child Dependency	65	A	-8.5%	-6

^{*} Compared to same time period as previous year

^{**} Case Type Categories are defined in the 2017 Virginia Judicial Workload Assessment

The data reported reflect the case management system. The case types reported may not necessitate judicial involvement.

CPSS - JCMS CASELOAD STATISTICS OF THE JUVENILE & DOMESTIC RELATI

January 2025 thru June 2025 Filings (Compared to January 2024 thru June 2024)

Hopewell District: 6 FIPS: 670

Child in Need of Services/Supervision	23	A	+155.6%	+14
Custody and Visitation	318	A	+11.2%	+32
Delinquency	101	▼	-18.5%	-23
Juvenile Miscellaneous	1	▼	-85.7%	-6
New to Workload Study	2	A	+100.0%	+1
Other	97	A	-2.0%	-2
Protective Orders	61	▼	-33.7%	-31
Support	156	_	-3.1%	-5
Traffic	17	▼	-15.0%	-3
GRAND TOTAL	1,110	▼	-2.8%	-32


The data reported reflect the case management system. The case types reported may not necessitate judicial involvement.

^{*} Compared to same time period as previous year

^{**} Case Type Categories are defined in the 2017 Virginia Judicial Workload Assessment

January 2025 thru June 2025 Filings (Compared to January 2024 thru June 2024)

Prince GeorgeDistrict: 6 FIPS: 149



Filings by Division & Code

95 27 2111310						
Division	Case Type Description	Code	Summary	Change	% Change	Absolute Change
Adult	Civil Support	VS	187	A	+90.8%	+89
Addit	Show Cause	SC	151	A	+228.3%	+105
	Other	OT	114	A	+14.0%	+14
	Misdemeanor	CM	92	▼	-39.1%	-59
	Family Abuse - Protective Order	FP	56	▼	-8.2%	-5
	Felony	CF	36	▼	-14.3%	-6
	Capias	CA	33	A	+94.1%	+16
	Non-Family Abuse Protective Order	AP	7	A	+40.0%	+2
	Motion - Protective Order	MP	5	▼	-16.7%	-1
	Protective Order	PC	4	A	-	+4
	Remand Support	RS	2	\leftrightarrow		-
	Total		687	A	30.1%	+159
Juvenile	Custody Visitation	CV	315	A	+1.3%	+4
Javenne	Misdemeanor	DM	80	▼	-9.1%	-8
	Traffic	T	37	A	+15.6%	+5
	Felony	DF	24	▼	-38.5%	-15
	Non-Family Abuse Protective Order	AP	19	A	+35.7%	+5
	Show Cause	SC	9	▼	-10.0%	-1
	Foster Care Review	FC	6	▼	-14.3%	-1
	Civil Violation	CI	4	▼	-73.3%	-11
	Status	ST	4	A	-	+4
	Abuse and Neglect	AN	2	A	-	+2
	Motion - Protective Order	MP	2	A	-	+2
	Paternity	PT	2	▼	-50.0%	-2
	Permanency Planning	PH	2	A	+100.0%	+1
	Remand Custody	RC	2	▼	-33.3%	-1
	Remand Visitation	RV	2	A	+100.0%	+1
	Truancy	TR	2	A	-	+2
	Capias	CA	1	▼	-50.0%	-1
	Initial Foster Care	IF	1	A	-	+1
	Other	OT	1	A	-	+1
	Special Immigrant Juvenile Status	SI	1	\leftrightarrow		-
	Family Abuse - Protective Order	FP	0	▼	-100.0%	-6
	Terminate Parental Rights	TP	0	▼	-100.0%	-4
	Total		516	▼	-4.1%	-22
	GRAND TOTAL		1,203	A	12.9%	+137

Category	Summary	Change	% Change	Absolute Change
Adult Criminal	227	A	-5.8%	-14
Child Dependency	11	A	-8.3%	-1
Child in Need of Services/Supervision	2	A	-	+2
Custody and Visitation	317	▼	+0.6%	+2
Delinquency	114	▼	-18.0%	-25
Juvenile Miscellaneous	4	A	-	+4
New to Workload Study	5	▼	-68.8%	-11

^{*} Compared to same time period as previous year

^{**} Case Type Categories are defined in the 2017 Virginia Judicial Workload Assessment

CPSS - JCMS CASELOAD STATISTICS OF THE JUVENILE & DOMESTIC RELATIONS DISTRICT (COURTS
---	--------

January 2025 thru June 2025 Filings (Compared to January 2024 thru June 2024)

Prince GeorgeDistrict: 6 FIPS: 149

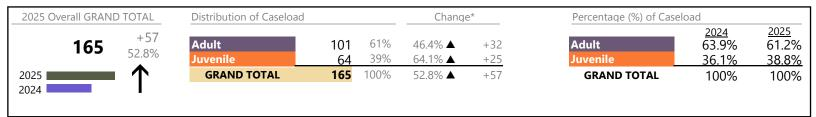
GRAND TOTAL	1,203	A	12.9%	+137
Traffic	37	A	+15.6%	+5
Support	276	A	+144.2%	+163
Protective Orders	89	A	-3.3%	-3
Other	121	A	+14.2%	+15

^{*} Compared to same time period as previous year

^{**} Case Type Categories are defined in the 2017 Virginia Judicial Workload Assessment

January 2025 thru June 2025 Filings (Compared to January 2024 thru June 2024)

Surry
District: 6 FIPS: 181



Filings by Division & Code

Division	Case Type Description	Code	Summary	Change	% Change	Absolute Change
Adult	Misdemeanor	CM	25	A	+177.8%	+16
Adult	Family Abuse - Protective Order	FP	21	A	+200.0%	+14
	Civil Support	VS	19	▼	-20.8%	-5
	Other	OT	15	A	+15.4%	+2
	Show Cause	SC	8	▼	-38.5%	-5
	Capias	CA	7	A	-	+7
	Felony	CF	6	A	+200.0%	+4
	Motion - Protective Order	MP	0	▼	-100.0%	-1
	Total		101	A	46.4%	+32
Juvenile	Custody Visitation	CV	44	A	+33.3%	+11
Juvenne	Misdemeanor	DM	7	A	-	+7
	Felony	DF	6	A	-	+6
	Traffic	Т	5	A	+400.0%	+4
	Child In Need of Services	CS	2	\leftrightarrow		-
	Non-Family Abuse Protective Order	AP	0	▼	-100.0%	-2
	Paternity	PT	0	▼	-100.0%	-1
	Total		64	A	64.1%	+25
	GRAND TOTAL			A	52.8%	+57

Filings by Major Case Category**

Category	Summary	Change	% Change	Absolute Change
Adult Criminal	36	A	+125.0%	+20
Child in Need of Services/Supervision	2	\Leftrightarrow		0
Custody and Visitation	44	▼	+29.4%	+10
Delinquency	13	A	-	+13
Other	15	A	+15.4%	+2
Protective Orders	21	\leftrightarrow	+110.0%	+11
Support	29	A	-9.4%	-3
Traffic	5	A	+400.0%	+4
GRAND TOTAL	165	A	52.8%	+57

The data reported reflect the case management system. The case types reported may not necessitate judicial involvement.

^{*} Compared to same time period as previous year

^{**} Case Type Categories are defined in the 2017 Virginia Judicial Workload Assessment

January 2025 thru June 2025 Filings (Compared to January 2024 thru June 2024)

Sussex
District: 6 FIPS: 183

2025 Overall GRAND TOTAL Distribution of Caseload Change* Percentage (%) of Caseload 2025 57.5% <u>2024</u> 49.9% +46 Adult Adult 57% 395 227 30.5% ▲ +53 13.2% 43% -4.0% **T** 50.1% Juvenile 168 -7 Juvenile 42.5% 2025 **GRAND TOTAL** 395 100% 13.2% ▲ +46 **GRAND TOTAL** 100% 100% 2024

Filings by Division & Code

Division	Case Type Description	Code	Summary	Change	% Change	Absolute Change
Adult	Other	ОТ	50	A	+47.1%	+16
Adult	Show Cause	SC	45	A	+25.0%	+9
	Civil Support	VS	41	A	+105.0%	+21
	Misdemeanor	CM	41	A	+7.9%	+3
	Felony	CF	28	A	+75.0%	+12
	Capias	CA	11	A	+175.0%	+7
	Family Abuse - Protective Order	FP	10	▼	-56.5%	-13
	Restricted License for Non-Support	SL	1	A	-	+1
	Motion - Protective Order	MP	0	▼	-100.0%	-1
	Non-Family Abuse Protective Order	AP	0	▼	-100.0%	-2
	Total		227	A	30.5%	+53
Juvenile	Custody Visitation	CV	81	A	+42.1%	+24
Juvernie	Traffic	T	30	A	+15.4%	+4
	Misdemeanor	DM	26	▼	-21.2%	-7
	Permanency Planning	PH	10	▼	-47.4%	-9
	Foster Care Review	FC	8	▼	-50.0%	-8
	Abuse and Neglect	AN	5	A	-	+5
	Truancy	TR	3	A	+200.0%	+2
	Felony	DF	2	▼	-84.6%	-11
	Show Cause	SC	2	A	-	+2
	Civil Violation	CI	1	\Leftrightarrow		-
	Child In Need of Services	CS	0	▼	-100.0%	-2
	Paternity	PT	0	▼	-100.0%	-3
	Special İmmigrant Juvenile Status	SI	0	▼	-100.0%	-1
	Temporary Detention Order	TD	0	▼	-100.0%	-2
	Terminate Parental Rights	TP	0	▼	-100.0%	-1
	Total		168	▼	-4.0%	-7
	GRAND TOTAL		395	A	13.2%	+46


Category	Summary	Change	% Change	Absolute Change
Adult Criminal	94	A	+9.3%	+8
Child Dependency	23	A	-36.1%	-13
Child in Need of Services/Supervision	3	A		0
Custody and Visitation	81	▼	+35.0%	+21
Delinquency	30	A	-34.8%	-16
New to Workload Study	1	▼	-50.0%	-1
Other	50	A	+38.9%	+14
Protective Orders	10	▼	-61.5%	-16
Support	73	A	+160.7%	+45
Traffic	30	A	+15.4%	+4
GRAND TOTAL	395	A	13.2%	+46

^{*} Compared to same time period as previous year

^{**} Case Type Categories are defined in the 2017 Virginia Judicial Workload Assessment

January 2025 thru June 2025 Filings (Compared to January 2024 thru June 2024)

Newport News
District: 7 FIPS: 700



Filings by Division & Code

Division	Case Type Description	Code	Summary	Change	% Change	Absolute Change
Adult	Misdemeanor	CM	1,093	▼	-11.6%	-144
Adult	Civil Support	VS	737	A	+13.4%	+87
	Show Cause	SC	727	A	+9.8%	+65
	Other	OT	633	A	-9.8%	-69
	Felony	CF	350	▼	-30.1%	-151
	Family Abuse - Protective Order	FP	261	▼	-9.4%	-27
	Capias	CA	258	A	-19.4%	-62
	Motion - Protective Order	MP	22	A	+83.3%	+10
	Violation of Protective Order	PV	22	A	+46.7%	+7
	Non-Family Abuse Protective Order	AP	18	A	+12.5%	+2
	Remand Support	RS	13	A	+116.7%	+7
	Restricted License for Non-Support	SL	7	A	-	+7
	Bond Forfeiture	BF	2	A	+100.0%	+1
	Protective Order	PC	0	▼	-100.0%	-1
	Total		4,143	▼	-6.1%	-268
Juvenile	Custody Visitation	CV	1,727	A	+29.4%	+392
Javenne	Misdemeanor	DM	459	A	+1.1%	+5
	Civil Violation	CI	272	A	+128.6%	+153
	Status	ST	206	A	+221.9%	+142
	Felony	DF	145	A	+6.6%	+9
	Mental Commitment	MC	95	▼	-2.1%	-2
	Truancy	TR	83	▼	-1.2%	-1
	Traffic	Т	61	A	+19.6%	+10
	Paternity	PT	57	A	+39.0%	+16
	Non-Family Abuse Protective Order	AP	49	▼	-10.9%	-6
	Foster Care Review	FC	46	A	+21.1%	+8
	Permanency Planning	PH	42	A	+20.0%	+7
	Terminate Parental Rights	TP	41	A	+127.8%	+23
	Initial Foster Care	IF	32	▼	-11.1%	-4
	Abuse and Neglect	AN	28	▼	-33.3%	-14
	Child In Need of Services	CS	22	▼	-33.3%	-11
	Show Cause	SC	18	V	-52.6%	-20
	Remand Custody	RC	9	A	+28.6%	+2
	Special Immigrant Juvenile Status	SI	8	\leftrightarrow		-
	Voluntary Continuing Services and Supp		6	_	+20.0%	+1
	Other	ОТ	4	•	-75.0%	-12
	Relief of Custody	CR	4		-	+4
	Family Abuse - Protective Order	FP	3	•	-25.0%	-1
	Child at Risk	RI	1	A	-	+1
	Motion - Protective Order	MP	1	A	-	+1
	Remand Visitation	RV	1		400.00	-
	Capias	CA	0		-100.0%	-1
	Emergency Custody Order	EC	0		-100.0%	-2
	Temporary Detention Order	TD	0	•	-100.0%	-5
	Total		3,420		25.5%	+695
	GRAND TOTAL		7,563	A	6.0%	+427

^{*} Compared to same time period as previous year

^{**} Case Type Categories are defined in the 2017 Virginia Judicial Workload Assessment

The data reported reflect the case management system. The case types reported may not necessitate judicial involvement.

January 2025 thru June 2025 Filings (Compared to January 2024 thru June 2024)

Newport News
District: 7 FIPS: 700

Filings by Major Case Category**				
Category	Summary	Change	% Change	Absolute Change
Adult Criminal	2,242	▼	-13.4%	-346
Child Dependency	200	A	+14.9%	+26
Child in Need of Services/Supervision	105	▼	-10.3%	-12
Custody and Visitation	1,784	A	+29.7%	+408
Delinquency	622	▼	-1.1%	-7
Juvenile Miscellaneous	206	A	+216.9%	+141
New to Workload Study	280	A	+120.5%	+153
Other	755	A	-9.6%	-80
Protective Orders	354	A	-5.6%	-21
Support	954	A	+19.4%	+155
Traffic	61	A	+19.6%	+10
GRAND TOTAL	7,563	A	6.0%	+427


^{*} Compared to same time period as previous year

^{**} Case Type Categories are defined in the 2017 Virginia Judicial Workload Assessment

Hampton rict: 8 FIPS: 650

January 2025 thru June 2025 Filings (Compared to January 2024 thru June 2024)

District: 8 F



Filings by Division & Code

Division	Case Type Description	Code	Summary	Change	% Change	Absolute Change
A duit	Misdemeanor	CM	691	•	+9.7%	+61
Adult	Show Cause	SC	687	A	+7.8%	+50
	Other	ОТ	589	A	+9.9%	+53
	Civil Support	VS	473	A	+13.7%	+57
	Felony	CF	348	A	+105.9%	+179
	Capias	CA	210	A	+1.9%	+4
	Family Abuse - Protective Order	FP	209	▼	-3.7%	-8
	Remand Support	RS	31	▼	-39.2%	-20
	Motion - Protective Order	MP	15	A	+50.0%	+5
	Non-Family Abuse Protective Order	AP	14	\leftrightarrow		-
	Violation of Protective Order	PV	13	A	+30.0%	+3
	Restricted License for Non-Support	SL	4	\leftrightarrow		-
	Bond Forfeiture	BF	0	▼	-100.0%	-1
	Criminal Support	CS	0	▼	-100.0%	-1
	Total		3,284	A	13.2%	+382
Juvenile	Custody Visitation	CV	1,387	▼	-3.4%	-49
Juvernie	Misdemeanor	DM	265	▼	-1.5%	-4
	Truancy	TR	129	A	+22.9%	+24
	Status	ST	119	A	+52.6%	+41
	Felony	DF	105	A	+22.1%	+19
	Paternity	PT	81	A	+62.0%	+31
	Remand Custody	RC	40	▼	-37.5%	-24
	Remand Visitation	RV	40	▼	-39.4%	-26
	Traffic	Т	36	▼	-20.0%	-9
	Foster Care Review	FC	32	▼	-17.9%	-7
	Show Cause	SC	32	A	+45.5%	+10
	Permanency Planning	PH	24	▼	-36.8%	-14
	Abuse and Neglect	AN	23	▼	-32.4%	-11
	Voluntary Continuing Services and Support Agreen	VA	19	A	+26.7%	+4
	Non-Family Abuse Protective Order	AP	18	▼	-33.3%	-9
	Temporary Detention Order	TD	15	▼	-60.5%	-23
	Emergency Custody Order	EC	11	▼	-31.3%	-5
	Initial Foster Care	IF	11	▼	-15.4%	-2
	Terminate Parental Rights	TP	10	▼	-60.0%	-15
	Civil Violation	CI	6	A	+20.0%	+1
	Capias	CA	4	\leftrightarrow		-
	Family Abuse - Protective Order	FP	4	▼	-50.0%	-4
	Other	OT	4	▼	-63.6%	-7
	Entrustment	ET	2	▼	-66.7%	-4
	Special Immigrant Juvenile Status	SI	2	A	+100.0%	+1
	Child In Need of Services	CS	1	\leftrightarrow		-
	Motion - Protective Order	MP	1	A	-	+1
	Relief of Custody	CR	1	▼	-66.7%	-2
	Juvenile Support	JS	0	▼	-100.0%	-1
	Mental Commitment	MC	0	▼	-100.0%	-2
	Total		2,422	▼	-3.4%	-86
	GRAND TOTAL		5,706	A	5.5%	+296

^{*} Compared to same time period as previous year

^{**} Case Type Categories are defined in the 2017 Virginia Judicial Workload Assessment

The data reported reflect the case management system. The case types reported may not necessitate judicial involvement.

January 2025 thru June 2025 Filings (Compared to January 2024 thru June 2024)

HamptonDistrict: 8 FIPS: 650


Filings by Major Case Category**				
Category	Summary	Change	% Change	Absolute Change
Adult Criminal	1,736	A	+17.9%	+264
Child Dependency	122	▼	-29.5%	-51
Child in Need of Services/Supervision	130	A	+22.6%	+24
Custody and Visitation	1,468	A	-1.2%	-18
Delinquency	406	A	+6.6%	+25
Juvenile Miscellaneous	119	A	+52.6%	+41
New to Workload Study	8	A	+33.3%	+2
Other	730	▼	-6.9%	-54
Protective Orders	261	A	-5.4%	-15
Support	690	▼	+14.4%	+87
Traffic	36	▼	-20.0%	-9
GRAND TOTAL	5,706	A	5.5%	+296

^{*} Compared to same time period as previous year

 $^{^{\}star\star}$ Case Type Categories are defined in the 2017 Virginia Judicial Workload Assessment

January 2025 thru June 2025 Filings (Compared to January 2024 thru June 2024)

Charles City
District: 9 FIPS: 036



Filings by Division & Code

Division	Case Type Description	Code	Summary	Change	% Change	Absolute Change
Adult	Misdemeanor	CM	22	A	+120.0%	+12
Addit	Show Cause	SC	21	A	+133.3%	+12
	Civil Support	VS	16	\leftrightarrow		-
	Other	OT	16	A	+45.5%	+5
	Capias	CA	9	A	+125.0%	+5
	Family Abuse - Protective Order	FP	6	▼	-40.0%	-4
	Motion - Protective Order	MP	1	\Leftrightarrow		-
	Restricted License for Non-Support	SL	1	A	-	+1
	Bond Forfeiture	BF	0	▼	-100.0%	-1
	Felony	CF	0	▼	-100.0%	-6
	Violation of Protective Order	PV	0	▼	-100.0%	-1
	Total		92	A	33.3%	+23
Juvenile	Custody Visitation	CV	45	A	+40.6%	+13
Juvernie	Felony	DF	6	A	-	+6
	Misdemeanor	DM	6	A	+50.0%	+2
	Non-Family Abuse Protective Order	AP	1	A	-	+1
	Traffic	Т	1	A	-	+1
	Abuse and Neglect	AN	0	▼	-100.0%	-8
	Truancy	TR	0	▼	-100.0%	-1
	Total		59		31.1%	+14
	GRAND TOTAL		151	A	32.5%	+37

Category	Summary	Change	% Change	Absolute Change
Adult Criminal	45	A	+73.1%	+19
Child Dependency	0	▼	-100.0%	-8
Child in Need of Services/Supervision	0	▼	-100.0%	-1
Custody and Visitation	45	A	+40.6%	+13
Delinquency	12	A	+200.0%	+8
Other	16	A	+45.5%	+5
Protective Orders	8	A	-27.3%	-3
Support	24	A	+14.3%	+3
Traffic	1	A	-	+1
GRAND TOTAL	151	A	32.5%	+37


^{*} Compared to same time period as previous year

^{**} Case Type Categories are defined in the 2017 Virginia Judicial Workload Assessment

Gloucester

January 2025 thru June 2025 Filings (Compared to January 2024 thru June 2024)

District: 9 FIPS: 073



Filings by Division & Code

Division	Case Type Description	Code	Summary	Change	% Change	Absolute Change
	Misdemeanor	CM	131	▼	-14.4%	-22
	Other	OT	110	_	-3.5%	-2
	Show Cause	SC	93	▼	-10.6%	-11
	Civil Support	VS	83	▼	-1.2%	-1
	Family Abuse - Protective Order	FP	53	A	+6.0%	+3
	Capias	CA	22	A	+120.0%	+12
	Felony	CF	21	▼	-19.2%	-5
	Remand Support	RS	11	▼	-35.3%	-6
	Violation of Protective Order	PV	8	▼	-20.0%	-2
	Motion - Protective Order	MP	7	▼	-58.8%	-10
	Non-Family Abuse Protective Order	AP	7	\leftrightarrow		-
	Restricted License for Non-Support	SL	2	A	-	+2
	Bond Forfeiture	BF	1	A	-	+1
	Total		549	▼	-7.3%	-43
Juvenile	Custody Visitation	CV	341	▼	-5.3%	-19
Juvernie	Misdemeanor	DM	38	A	+65.2%	+15
	Traffic	Т	28	A	+47.4%	+9
R	Remand Custody	RC	22	▼	-12.0%	-3
	Remand Visitation	RV	21	▼	-19.2%	-5
	Status	ST	21	A	+16.7%	+3
	Motion - Protective Order	MP	8	\Leftrightarrow		-
	Permanency Planning	PH	7	A	+75.0%	+3
	Felony	DF	6	A	+100.0%	+3
	Paternity	PT	6	A	+20.0%	+1
	Abuse and Neglect	AN	5	A	+66.7%	+2
	Non-Family Abuse Protective Order	AP	5	▼	-16.7%	-1
	Truancy	TR	5	A	+400.0%	+4
	Foster Care Review	FC	4	▼	-42.9%	-3
Show Cause Child In Need of Services Entrustment Other Temporary Detention Order Terminate Parental Rights Initial Foster Care	Show Cause	SC	4	A	+300.0%	+3
	Child In Need of Services	CS	2	▼	-60.0%	-3
	Entrustment	ET	2	A	-	+2
	Other	OT	2	▼	-60.0%	-3
	Temporary Detention Order	TD	2	▼	-77.8%	-7
		TP	2	A	-	+2
		IF	1	▼	-75.0%	-3
	Voluntary Continuing Services and Support	Agreen VA	1	\leftrightarrow		-
		EC	Ó	V	-100.0%	-1
		CR	0	V	-100.0%	-1
			533	▼	-0.4%	-2
GRAND TOTAL			1,082		-4.0%	-45

Category	Summary	Change	% Change	Absolute Change
Adult Criminal	256	_	-5.5%	-15
Child Dependency	22	A	+10.0%	+2
Child in Need of Services/Supervision	7	A	+16.7%	+1
Custody and Visitation	347	A	-4.9%	-18

^{*} Compared to same time period as previous year

^{**} Case Type Categories are defined in the 2017 Virginia Judicial Workload Assessment

The data reported reflect the case management system. The case types reported may not necessitate judicial involvement.

CPSS - JCMS CASELOAD STATISTICS OF THE JUVENILE & DOMESTIC RELATIONS DISTRICT COURTS January 2025 thru June 2025 Filings (Compared to January 2024 thru June 2024)			Gloucester District: 9 FIPS: 073		
Delinquency Juvenile Miscellaneous	48 21	A	+77.8% +16.7%	+21	
Other	168	▼	-14.7%	-29	
Protective Orders Support	80 105	V	-9.1% -9.5%	-8 -11	

28

1,082

The data reported reflect the case management system. The case types reported may not necessitate judicial involvement.

Traffic

GRAND TOTAL

+9

-45

+47.4%


-4.0%

^{*} Compared to same time period as previous year

^{**} Case Type Categories are defined in the 2017 Virginia Judicial Workload Assessment

January 2025 thru June 2025 Filings (Compared to January 2024 thru June 2024)

King & Queen
District: 9 FIPS: 097



Filings by Division & Code

Division	Case Type Description	Code	Summary	Change	% Change	Absolute Change
A alvolat	Misdemeanor	CM	56	•	+55.6%	+2(
Adult	Civil Support	VS	21	A	+5.0%	+1
	Other	OT	15	▼	-44.4%	-12
	Show Cause	SC	8	▼	-52.9%	_9
	Family Abuse - Protective Order	FP	7	▼	-56.3%	_(
	Felony	CF	4	A	+33.3%	+1
	Capias	CA	3	▼	-50.0%	-3
	Violation of Protective Order	PV	3	\leftrightarrow		
	Non-Family Abuse Protective Order	AP	1	A	_	+1
	Protective Order	PC	1	A	_	+1
	Motion - Protective Order	MP	0	▼	-100.0%	-1
	Restricted License for Non-Support	SL	0	▼	-100.0%	-1
	Total		119	▼	-8.5%	-11
Juvenile	Custody Visitation	CV	48	▼	-5.9%	-3
	Misdemeanor	DM	11	A	+37.5%	+3
	Permanency Planning	PH	11	A	+1,000.0%	+10
	Traffic	T	11	A	+120.0%	+6
	Abuse and Neglect	AN	5	A	+66.7%	+2
	Foster Care Review	FC	4	▼	-63.6%	-7
	Terminate Parental Rights	TP	4	A	-	+4
	Remand Custody	RC	2	A	-	+2
	Remand Visitation	RV	2	A	-	+2
	Child In Need of Services	CS	1	A	-	+1
	Initial Foster Care	IF	1	A	-	+1
	Paternity	PT	1	▼	-66.7%	-2
	Show Cause	SC	1	\leftrightarrow		
	Felony	DF	0	▼	-100.0%	-1
	Non-Family Abuse Protective Order	AP	0	▼	-100.0%	-Ĝ
	Other	OT	0	▼	-100.0%	-3
	Status	ST	0	▼	-100.0%	-1
	Truancy	TR	0	▼	-100.0%	-3
	Total		102	A	2.0%	+2
	GRAND TOTAL		221	▼	-3.9%	_9

Category	Summary	Change	% Change	Absolute Change
Adult Criminal	71	A	+20.3%	+12
Child Dependency	25	A	+66.7%	+10
Child in Need of Services/Supervision	1	A	-66.7%	-2
Custody and Visitation	49	▼	-9.3%	-5
Delinquency	12	▼	+20.0%	+2
Juvenile Miscellaneous	0	▼	-100.0%	-1
Other	19	A	-36.7%	-11
Protective Orders	8	A	-69.2%	-18
Support	25	▼	-7.4%	-2
Traffic	11	A	+120.0%	+6

^{*} Compared to same time period as previous year

^{**} Case Type Categories are defined in the 2017 Virginia Judicial Workload Assessment

The data reported reflect the case management system. The case types reported may not necessitate judicial involvement.

January 2025 thru June 2025 Filings (Compared to January 2024 thru June 2024)

King & Queen
District: 9 FIPS: 097

GRAND TOTAL 221 ▼ -3.9% -9

* Compared to same time period as previous year

** Case Type Categories are defined in the 2017 Virginia Judicial Workload Assessment

The data reported reflect the case management system. The case types reported may not necessitate judicial involvement.

January 2025 thru June 2025 Filings (Compared to January 2024 thru June 2024)

King William
District: 9 FIPS: 101



Filings by Division & Code

Division	Case Type Description	Code	Summary	Change	% Change	Absolute Change
Adult	Show Cause	SC	61	A	+1.7%	+1
Adult	Other	ОТ	58	▼	-29.3%	-24
	Civil Support	VS	56	▼	-6.7%	-4
	Misdemeanor	CM	45	▼	-45.8%	-38
	Family Abuse - Protective Order	FP	32	A	+3.2%	+1
	Felony	CF	24	A	+166.7%	+15
	Capias	CA	17	▼	+6.3%	+1
	Motion - Protective Order	MP	2	▼	-33.3%	-1
	Non-Family Abuse Protective Order	AP	2	A	+100.0%	+1
	Criminal Support	CS	0	▼	-100.0%	-2
	Remand Support	RS	0	▼	-100.0%	-5
	Violation of Protective Order	PV	0	▼	-100.0%	-5
	Total		297	▼	-16.8%	-60
Juvenile	Custody Visitation	CV	160	A	+0.6%	+1
Juvernie	Traffic	Т	12	▼	-47.8%	-11
	Misdemeanor	DM	11	▼	-50.0%	-11
	Truancy	TR	10	A	+42.9%	+3
	Felony	DF	6	A	+500.0%	+5
	Show Cause	SC	4	A	+33.3%	+1
	Foster Care Review	FC	3	▼	-25.0%	-1
	Special Immigrant Juvenile Status	SI	3	A	-	+3
	Abuse and Neglect	AN	2	A	+100.0%	+1
	Non-Family Abuse Protective Order	AP	1	▼	-80.0%	-4
	Status	ST	1	▼	-75.0%	-3
	Temporary Detention Order	TD	1	A	-	+1
	Child In Need of Services	CS	0	▼	-100.0%	-2
	Emergency Custody Order	EC	0	▼	-100.0%	-1
	Other	ОТ	0	▼	-100.0%	-1
	Paternity	PT	0	▼	-100.0%	-4
	Remand Custody	RC	0	▼	-100.0%	-5
	Remand Visitation	RV	0	▼	-100.0%	-5
	Total		214	▼	-13.4%	-33
	GRAND TOTAL		511	▼	-15.4%	-93

Category	Summary	Change	% Change	Absolute Change
Adult Criminal	109	A	-19.9%	-27
Child Dependency	5			0
Child in Need of Services/Supervision	10	▼	+11.1%	+1
Custody and Visitation	160	▼	-1.8%	-3
Delinquency	21	_	-19.2%	-5
Juvenile Miscellaneous	1	▼	-75.0%	-3
New to Workload Study	3	A	-	+3
Other	59	_	-40.4%	-40
Protective Orders	37	▼	-7.5%	-3
Support	94	▼	-5.1%	-5

^{*} Compared to same time period as previous year

^{**} Case Type Categories are defined in the 2017 Virginia Judicial Workload Assessment

The data reported reflect the case management system. The case types reported may not necessitate judicial involvement.

January 2025 thru June 2025 Filings (Compared to January 2024 thru June 2024)

King WilliamDistrict: 9 FIPS: 101

 Traffic
 12
 ▼ -47.8%
 -11

 GRAND TOTAL
 511
 ▼ -15.4%
 -93


^{*} Compared to same time period as previous year

^{**} Case Type Categories are defined in the 2017 Virginia Judicial Workload Assessment

Mathews

January 2025 thru June 2025 Filings (Compared to January 2024 thru June 2024)

District: 9 FIPS: 115



Filings by Division & Code

Division	Case Type Description	Code	Summary	Change	% Change	Absolute Change
Adult	Misdemeanor	CM	31	A	+40.9%	+9
Adult	Civil Support	VS	21	A	+75.0%	+9
	Other	OT	18	A	+50.0%	+6
	Show Cause	SC	14	\leftrightarrow	+16.7%	+2
	Family Abuse - Protective Order	FP	11	A	+57.1%	+4
	Motion - Protective Order	MP	6	A	+500.0%	+5
	Felony	CF	5	A	+150.0%	+3
	Capias	CA	4	▼	-20.0%	-1
	Non-Family Abuse Protective Order	AP	2	A	+100.0%	+1
	Restricted License for Non-Support	SL	1	A	-	+1
	Violation of Protective Order	PV	0	▼	-100.0%	-1
	Total		113	A	50.7%	+38
Juvenile	Custody Visitation	CV	47	▼	-34.7%	-25
Juvenne	Traffic	T	5	A	+25.0%	+1
	Foster Care Review	FC	4	A	+300.0%	+3
	Motion - Protective Order	MP	4	A	-	+4
	Abuse and Neglect	AN	2	▼	-71.4%	-5
	Misdemeanor	DM	2	\leftrightarrow		-
	Permanency Planning	PH	2	▼	-66.7%	-4
	Status	ST	2	▼	-71.4%	-5
	Entrustment	ET	1	A	-	+1
	Initial Foster Care	IF	1	▼	-75.0%	-3
	Felony	DF	0	▼	-100.0%	-2
	Other	OT	0	▼	-100.0%	-1
	Paternity	PT	0	▼	-100.0%	-1
	Total		70	•	-34.6%	-37
	GRAND TOTAL		183	A	0.5%	+1

Summary	Change	% Change	Absolute Change
52	A	+33.3%	+13
10	A	-44.4%	-8
47	▼	-35.6%	-26
2	▼	-50.0%	-2
2	▼	-71.4%	-5
18	A	+38.5%	+5
23	A	+155.6%	+14
24	A	+60.0%	+9
5	A	+25.0%	+1
183	A	0.5%	+1
	52 10 47 2 2 18 23 24 5	52	52


^{*} Compared to same time period as previous year

^{**} Case Type Categories are defined in the 2017 Virginia Judicial Workload Assessment

Middlesex

January 2025 thru June 2025 Filings (Compared to January 2024 thru June 2024)

District: 9 FIPS: 119



Filings by Division & Code

Division	Case Type Description	Code	Summary	Change	% Change	Absolute Change
Adult	Civil Support	VS	33	A	+57.1%	+12
Adult	Misdemeanor	CM	31	▼	-13.9%	-5
	Show Cause	SC	31	A	+72.2%	+13
	Other	OT	23	▼	-28.1%	-9
	Family Abuse - Protective Order	FP	14	A	+16.7%	+2
	Motion - Protective Order	MP	8	A	+700.0%	+7
	Capias	CA	6	A	+20.0%	+1
	Felony	CF	6	▼	-62.5%	-10
	Violation of Protective Order	PV	5	A	+66.7%	+2
	Remand Support	RS	3	A	+50.0%	+1
	Non-Family Abuse Protective Order	AP	2	▼	-33.3%	-1
	Mental Commitment	MC	1		-	+1
	Total		163	A	9.4%	+14
Juvenile	Custody Visitation	CV	91	A	+24.7%	+18
Javenne	Felony	DF	24	A	+500.0%	+20
	Traffic	T	13	A	+225.0%	+9
	Misdemeanor	DM	12	A	+71.4%	+5
	Status	ST	10	▼	-23.1%	-3
	Motion - Protective Order	MP	9	A	-	+9
	Remand Custody	RC	7	A	+250.0%	+5
	Remand Visitation	RV	4	A	+33.3%	+1
	Truancy	TR	3	\leftrightarrow		-
	Initial Foster Care	IF	2	▼	-75.0%	-6
	Abuse and Neglect	AN	1	▼	-75.0%	-3
	Other	ОТ	1	\leftrightarrow		-
	Child In Need of Services	CS	0	▼	-100.0%	-2
	Foster Care Review	FC	0	▼	-100.0%	-4
	Non-Family Abuse Protective Order	AP	0	▼	-100.0%	-1
	Paternity	PT	0	▼	-100.0%	-2
	Show Cause	SC	0	▼	-100.0%	-2
	Temporary Detention Order	TD	0	<u> </u>	-100.0%	-1
	Total		177	A	32.1%	+43
	GRAND TOTAL		340	A	20.1%	+57

Category	Summary	Change	% Change	Absolute Change
Adult Criminal	74	A		0
Child Dependency	3	▼	-81.3%	-13
Child in Need of Services/Supervision	3	▼	-40.0%	-2
Custody and Visitation	91	▼	+21.3%	+16
Delinquency	36	A	+176.9%	+23
Juvenile Miscellaneous	10	▼	-23.1%	-3
Other	39	_	-4.9%	-2
Protective Orders	33	A	+94.1%	+16
Support	38	A	+52.0%	+13
Traffic	13	A	+225.0%	+9

^{*} Compared to same time period as previous year

^{**} Case Type Categories are defined in the 2017 Virginia Judicial Workload Assessment

The data reported reflect the case management system. The case types reported may not necessitate judicial involvement.

January 2025 thru June 2025 Filings (Compared to January 2024 thru June 2024)

GRAND TOTAL

MiddlesexDistrict: 9 FIPS: 119

▲ 20.1%

340

0.1%


+57

^{*} Compared to same time period as previous year

New Kent

January 2025 thru June 2025 Filings (Compared to January 2024 thru June 2024)

District: 9 FIPS: 127



Filings by Division & Code

Division	Case Type Description	Code	Summary	Change	% Change	Absolute Change
Adult	Misdemeanor	CM	69	A	+11.3%	+7
Aduit	Show Cause	SC	54	▼	-11.5%	-7
	Other	ОТ	52	A	+36.8%	+14
	Civil Support	VS	44	▼	-13.7%	-7
	Family Abuse - Protective Order	FP	42	A	+20.0%	+7
	Felony	CF	23	A	+35.3%	+6
	Capias	CA	5	A	-16.7%	-1
	Motion - Protective Order	MP	5	A	+400.0%	+4
	Non-Family Abuse Protective Order	AP	2	\Leftrightarrow		
	Remand Support	RS	1	▼	-75.0%	-3
	Violation of Protective Order	PV	0	▼	-100.0%	-2
	Total		297	A	6.5%	+18
Juvenile	Custody Visitation	CV	185	▼	-12.3%	-26
Juvenne	Misdemeanor	DM	45	A	+21.6%	+8
	Felony	DF	14	▼	-6.7%	-1
	Traffic	T	9	▼	-35.7%	-5
	Abuse and Neglect	AN	8	A	+166.7%	+5
	Permanency Planning	PH	4	A	+33.3%	+1
	Terminate Parental Rights	TP	4	A	-	+4
	Initial Foster Care	IF	3	A	+200.0%	+2
	Remand Custody	RC	3	A	+200.0%	+2
	Child In Need of Services	CS	2	▼	-33.3%	-1
	Foster Care Review	FC	2	A	-	+2
	Remand Visitation	RV	2	A	+100.0%	+1
	Show Cause	SC	2	▼	-50.0%	-2
	Status	ST	2	A	+100.0%	+1
	Capias	CA	1	A	-	+1
	Motion - Protective Order	MP	1	\leftrightarrow		-
	Non-Family Abuse Protective Order	AP	1	▼	-50.0%	-1
	Other	OT	1	\Leftrightarrow		-
	Paternity	PT	1	▼	-85.7%	-6
	Entrustment	ET	0	▼	-100.0%	-1
	Mental Commitment	MC	0	▼	-100.0%	-1
	Relief of Custody	CR	0	▼	-100.0%	-2
	Temporary Detention Order	TD	0	▼	-100.0%	-2
	Truancy	TR	0	▼	-100.0%	-1
	Total		290	▼	-7.1%	-22
	GRAND TOTAL		587	▼	-0.7%	-4

Category	Summary	Change	% Change	Absolute Change
Adult Criminal	111	▼	+1.8%	+2
Child Dependency	21	A	+110.0%	+11
Child in Need of Services/Supervision	2	▼	-50.0%	-2
Custody and Visitation	186	▼	-14.7%	-32
Delinquency	62	A	+10.7%	+6
Juvenile Miscellaneous	2	A	+100.0%	+1

^{*} Compared to same time period as previous year

^{**} Case Type Categories are defined in the 2017 Virginia Judicial Workload Assessment

The data reported reflect the case management system. The case types reported may not necessitate judicial involvement.

CPSS - JCMS CASELOAD STATISTICS OF THE JUVENILE & DOMESTIC RELATIONS DISTRICT COURTS
--

January 2025 thru June 2025 Filings (Compared to January 2024 thru June 2024)

New KentDistrict: 9 FIPS: 127

Other	59	A	+22.9%	+11
Protective Orders	51	A	+24.4%	+10
Support	84	_	-6.7%	-6
Traffic	9	▼	-35.7%	-5
GRAND TOTAL	587	V	-0.7%	-4

^{*} Compared to same time period as previous year

^{**} Case Type Categories are defined in the 2017 Virginia Judicial Workload Assessment

January 2025 thru June 2025 Filings (Compared to January 2024 thru June 2024)

Williamsburg
District: 9 FIPS: 830

2025 Overall GRAND TOTAL Distribution of Caseload Change* Percentage (%) of Caseload <u>2024</u> 55.5% 2025 +152 Adult 53% 53.1% 2,230 Adult 1,184 2.6% +30 7.3% 47% 13.2% ▲ +122 46.9% Juvenile 1,046 Juvenile 44.5% 2025 **GRAND TOTAL** 2,230 100% 7.3% ▲ +152 **GRAND TOTAL** 100% 100% 2024

Filings by Division & Code

Division	Case Type Description	Code	Summary	Change	% Change	Absolute Change
Adult	Misdemeanor	CM	255	▼	-11.8%	-34
Addit	Show Cause	SC	226	A	+11.3%	+23
	Other	OT	222	A	+9.4%	+19
	Civil Support	VS	132	A	+4.8%	+6
	Felony	CF	120	▼	-1.6%	-2
	Capias	CA	89	▼	-7.3%	-7
	Remand Support	RS	53	A	+60.6%	+20
	Family Abuse - Protective Order	FP	51	▼	-5.6%	-3
	Motion - Protective Order	MP	25	A	+78.6%	+11
	Bond Forfeiture	BF	5	A	+400.0%	+4
	Restricted License for Non-Support	SL	3	A	-	+3
	Violation of Protective Order	PV	2	▼	-80.0%	-8
	Non-Family Abuse Protective Order	AP	1	▼	-66.7%	-2
	Total		1,184	A	2.6%	+30
Juvenile	Custody Visitation	CV	510	A	+14.1%	+63
Javenne	Misdemeanor	DM	89	▼	-2.2%	-2
	Remand Custody	RC	67	A	+15.5%	+9
	Remand Visitation	RV	67	A	+17.5%	+10
	Show Cause	SC	59	A	+25.5%	+12
	Truancy	TR	42	A	+35.5%	+11
	Traffic	Т	36	A	+80.0%	+16
	Felony	DF	33	A	+13.8%	+4
	Status	ST	25	A	-3.8%	-1
	Foster Care Review	FC	17	A	+183.3%	+11
	Paternity	PT	17	A	+142.9%	+10
	Abuse and Neglect	AN	13	A	+18.2%	+2
	Entrustment	ET	10	A	-	+10
	Special Immigrant Juvenile Status	SI	10	▼	-28.6%	-4
	Terminate Parental Rights	TP	10	▼	-33.3%	-5
	Initial Foster Care	IF	9	A	+800.0%	+8
	Permanency Planning	PH	8	▼	-57.9%	-11
	Temporary Detention Order	TD	7	▼	-12.5%	-1
	Capias	CA	4	A	+300.0%	+3
	Motion - Protective Order	MP	4	▼	-69.2%	-9
	Other	ОТ	4	▼	-20.0%	-1
	Civil Violation	CI	2	▼	-75.0%	-6
	Emergency Custody Order	EC	1	▼	-50.0%	-1
	Family Abuse - Protective Order	FP	1	\leftrightarrow		-
	Non-Family Abuse Protective Order	AP	1	▼	-80.0%	-4
	Violation of Protective Order	PV	Ó	▼	-100.0%	-1
	Voluntary Continuing Services and Supp	ort Agreen VA	0	V	-100.0%	-1
	Total	g - 	1,046	<u> </u>	13.2%	+122
	GRAND TOTAL		2,230		7.3%	+152
	SIGNID I STAL		2,230	_	1.5/0	1132

^{*} Compared to same time period as previous year

^{**} Case Type Categories are defined in the 2017 Virginia Judicial Workload Assessment

January 2025 thru June 2025 Filings (Compared to January 2024 thru June 2024)

Williamsburg
District: 9 FIPS: 830

Filings by Major Case Category**				
Category	Summary	Change	% Change	Absolute Change
Adult Criminal	648	A	-6.2%	-43
Child Dependency	67	A	+26.4%	+14
Child in Need of Services/Supervision	42	A	+35.5%	+11
Custody and Visitation	527	A	+16.1%	+73
Delinquency	185	A	+9.5%	+16
Juvenile Miscellaneous	25	A	-3.8%	-1
New to Workload Study	12	▼	-45.5%	-10
Other	421	A	+15.0%	+55
Protective Orders	83	▼	-7.8%	-7
Support	184	A	+17.9%	+28
Traffic	36	A	+80.0%	+16
GRAND TOTAL	2,230	A	7.3%	+152

^{*} Compared to same time period as previous year

^{**} Case Type Categories are defined in the 2017 Virginia Judicial Workload Assessment

January 2025 thru June 2025 Filings (Compared to January 2024 thru June 2024)

York

District: 9 FIPS: 199



Filings by Division & Code

Division	Case Type Description	Code	Summary	Change	% Change	Absolute Change
A .I .I.	Misdemeanor	CM	260	▼	-1.1%	-3
Adult	Other	ОТ	174	A	+22.5%	+32
	Show Cause	SC	160	A	-6.4%	-11
	Civil Support	VS	146	▼	-21.9%	-41
	Felony	CF	97	▼	-12.6%	-14
	Family Abuse - Protective Order	FP	65	A	+1.6%	+1
	Capias	CA	50	_	-19.4%	-12
	Remand Support	RS	50	A	+51.5%	+17
	Motion - Protective Order	MP	19	\leftrightarrow		-
	Non-Family Abuse Protective Order	AP	6	▼	-33.3%	-3
	Restricted License for Non-Support	SL	1	\leftrightarrow		-
	Total	-	1,028	▼	-3.2%	-34
Juvenile	Custody Visitation	CV	531	A	+0.2%	+1
	Misdemeanor	DM	116	V	-35.2%	-63
	Remand Custody	RC	71	<u> </u>	+73.2%	+30
	Traffic	Т	71	A	+115.2%	+38
	Remand Visitation	RV	68	<u> </u>	+70.0%	+28
	Felony	DF	33	<u> </u>	-47.6%	-30
	Abuse and Neglect	AN	24	<u> </u>	+4.3%	+1
	Show Cause	SC	20	<u> </u>	+100.0%	+10
	Permanency Planning	PH	18		+80.0%	+8
	Truancy	TR	11	.	-15.4%	-2
	Family Abuse - Protective Order	FP	10	<u> </u>	+400.0%	+8
	Paternity	PT	8		+60.0%	+3
	Foster Care Review	FC	6	*	-25.0%	-2
	Mental Commitment	MC	6	<u> </u>	-50.0%	+6 -5
	Non-Family Abuse Protective Order Child at Risk	AP RI	5	Ă	-50.0%	-5 +4
	Civil Violation	CI	4	_	-25.0%	-1
	Entrustment	ET	3 2	\leftrightarrow	-23.070	- [
	Other	OT	2	▼	-86.7%	-13
	Special Immigrant Juvenile Status	SI	2	Ă	-00.770	+2
	Status	ST	2	_	-75.0%	-6
	Temporary Detention Order	TD	2	Ť	-50.0%	-2
	Child In Need of Services	CS	1	Ť	-50.0%	-1
	Emergency Custody Order	EC	1	· ·	-66.7%	-2
	Relief of Custody	CR	1	<u> </u>	-	+1
	Restricted Operators License	RL	1		_	+1
	Capias	CA	0	<u>−</u>	-100.0%	-4
	Initial Foster Care	IF	Ö	<u> </u>	-100.0%	-3
	Juvenile Support	JS	0	~	-100.0%	-1
	Qualified Residential Treatment	QR	0	▼	-100.0%	-1
	Terminate Parental Rights	TP	Ö	▼	-100.0%	-13
	Voluntary Continuing Services and Suppor		0	▼	-100.0%	-1
	Total	<i>3</i>	1,019	▼	-0.9%	-9
	GRAND TOTAL		2,047	▼	-2.1%	-43

^{*} Compared to same time period as previous year

^{**} Case Type Categories are defined in the 2017 Virginia Judicial Workload Assessment

January 2025 thru June 2025 Filings (Compared to January 2024 thru June 2024)

York District: 9 FIPS: 199

Filings by Major Case Category** Category Summary Change % Change **Absolute Change Adult Criminal** 512 -9.9% Child Dependency 55 -9.8% -6 Child in Need of Services/Supervision 20 +25.0% +4 **Custody and Visitation** 539 +0.7% +4 Delinquency 161 -36.9% -94 Juvenile Miscellaneous 2 -75.0% -6 5 New to Workload Study +25.0% +1 374 Other +34.5% +96 105 **Protective Orders** ▲ +1.0% +1 202 Support -26 -11.4% Traffic 72 ▲ +118.2% +39 -43 **GRAND TOTAL** 2,047 -2.1%

^{*} Compared to same time period as previous year

^{**} Case Type Categories are defined in the 2017 Virginia Judicial Workload Assessment

Appomattox District: 10 FIPS: 011

January 2025 thru June 2025 Filings (Compared to January 2024 thru June 2024)

2025 <u>2024</u> 45.6% 42.5%



Filings by Division & Code

Division	Case Type Description	Code	Summary	Change	% Change	Absolute Change
A duit	Show Cause	SC	62	A	+113.8%	+33
Adult	Other	ОТ	48	A	+4.3%	+2
	Civil Support	VS	42	▼	-10.6%	-5
	Misdemeanor	CM	37	▼	-50.0%	-37
	Family Abuse - Protective Order	FP	20	▼	-23.1%	-6
	Felony	CF	16	▼	-78.9%	-60
	Capias	CA	12	A	+9.1%	+1
	Motion - Protective Order	MP	6	▼	-33.3%	-3
	Non-Family Abuse Protective Order	AP	5	A	+66.7%	+2
	Violation of Protective Order	PV	3	A	+50.0%	+1
	Remand Support	RS	0	▼	-100.0%	-1
	Total		251	▼	-22.5%	-73
Juvenile	Custody Visitation	CV	198	A	+11.9%	+21
Javenne	Truancy	TR	38	▼	-28.3%	-15
	Misdemeanor	DM	27	▼	-41.3%	-19
	Traffic	T	15	▼	-25.0%	-5
	Non-Family Abuse Protective Order	AP	9	A	+125.0%	+5
	Paternity	PT	8	A	+166.7%	+5
	Foster Care Review	FC	7	▼	-12.5%	-1
	Abuse and Neglect	AN	6	A	+20.0%	+1
	Initial Foster Care	IF	5	▼	-16.7%	-1
	Permanency Planning	PH	5	▼	-44.4%	-4
	Child In Need of Services	CS	4	A	+33.3%	+1
	Remand Custody	RC	3	▼	-25.0%	-1
	Remand Visitation	RV	3	▼	-25.0%	-1
	Entrustment	ET	2	A	-	+2
	Felony	DF	2	▼	-50.0%	-2
	Relief of Custody	CR	2	▼	-50.0%	-2
	Temporary Detention Order	TD	2	A	+100.0%	+1
	Voluntary Continuing Services and Support	t Agreen VA	2	A	-	+2
	Special Immigrant Juvenile Status	SI	1	A	-	+1
	Status	ST	1	▼	-96.4%	-27
	Family Abuse - Protective Order	FP	0	▼	-100.0%	-2
	Other	OT	0	▼	-100.0%	-3
	Terminate Parental Rights	TP	0	▼	-100.0%	-3
	Total		340	▼	-12.1%	-47
	GRAND TOTAL		591	▼	-16.9%	-120

Category	Summary	Change	% Change	Absolute Change
Adult Criminal	104	A	-40.9%	-72
Child Dependency	29	A	-17.1%	-6
Child in Need of Services/Supervision	42	A	-25.0%	-14
Custody and Visitation	206	A	+14.4%	+26
Delinquency	29	▼	-42.0%	-21
Juvenile Miscellaneous	1	▼	-96.4%	-27
New to Workload Study	1	A	-	+1

^{*} Compared to same time period as previous year

^{**} Case Type Categories are defined in the 2017 Virginia Judicial Workload Assessment

The data reported reflect the case management system. The case types reported may not necessitate judicial involvement.

	- JCMS CASELOAD STATISTICS OF THE JUVENILE & DOMESTIC RELATIONS DISTRICT COURTS ary 2025 thru June 2025 Filings (Compared to January 2024 thru June 2024) District		omattox FIPS: 011
Other	56 ▼	-5.1%	-3
Protective Orders	40	-9.1%	-4
Support	68 ▲	+7.9%	+5
Traffic	15 ▼	-25.0%	-5

591

GRAND TOTAL

The data reported reflect the case management system. The case types reported may not necessitate judicial involvement.

7/16/2025 10:09:40AM

-16.9%

-120

January 2025 thru June 2025 Filings (Compared to January 2024 thru June 2024)

Buckingham District: 10 FIPS: 029

2025 Overall GRAND TOTAL Distribution of Caseload Change* Percentage (%) of Caseload <u>2024</u> 55.7% 2025 57% Adult 56.7% Adult 229 -11.6% **▼** -30 -13.1% Juvenile 43% -15.0% **T** -31 175 Juvenile 44.3% 43.3% **GRAND TOTAL** 2025 404 100% -13.1% **▼** -61 **GRAND TOTAL** 100% 100% 2024

Filings by Division & Code

Division	Case Type Description	Code	Summary	Change	% Change	Absolute Change
Adult	Show Cause	SC	46	\leftrightarrow	-11.5%	-6
Aduit	Misdemeanor	CM	44	▼	-10.2%	-5
	Civil Support	VS	41	A	+7.9%	+3
	Other	OT	39	▼	-31.6%	-18
	Family Abuse - Protective Order	FP	29	A	+16.0%	+4
	Felony	CF	13	▼	-45.8%	-11
	Capias	CA	10	A	+42.9%	+3
	Motion - Protective Order	MP	6	A	+100.0%	+3
	Non-Family Abuse Protective Order	AP	1	\Leftrightarrow		-
	Remand Support	RS	0	▼	-100.0%	-1
	Restricted License for Non-Support	SL	0	▼	-100.0%	-2
	Total		229	▼	-11.6%	-30
Juvenile	Custody Visitation	CV	123	▼	-7.5%	-10
Juvernie	Misdemeanor	DM	15	A	+66.7%	+6
	Traffic	T	12	▼	-42.9%	-9
	Truancy	TR	9	▼	-47.1%	-8
	Abuse and Neglect	AN	4	▼	-20.0%	-1
	Permanency Planning	PH	4	A	+300.0%	+3
	Child In Need of Services	CS	2	A	-	+2
	Temporary Detention Order	TD	2	\leftrightarrow		-
	Felony	DF	1	\Leftrightarrow		-
	Foster Care Review	FC	1	▼	-66.7%	-2
	Initial Foster Care	IF	1	▼	-83.3%	-5
	Other	OT	1	\Leftrightarrow		-
	Paternity	PT	0	▼	-100.0%	-4
	Show Cause	SC	0	▼	-100.0%	-3
	Total		175	▼	-15.0%	-31
	GRAND TOTAL		404	▼	-13.1%	-61

Category	Summary	Change	% Change	Absolute Change
Adult Criminal	97	▼	-18.5%	-22
Child Dependency	10	A	-33.3%	-5
Child in Need of Services/Supervision	11	A	-38.9%	-7
Custody and Visitation	123	▼	-10.2%	-14
Delinquency	16	▼	+33.3%	+4
Other	42	▼	-31.1%	-19
Protective Orders	36	A	+24.1%	+7
Support	57	▼	+7.5%	+4
Traffic	12	▼	-42.9%	-9
GRAND TOTAL	404	▼	-13.1%	-61


^{*} Compared to same time period as previous year

^{**} Case Type Categories are defined in the 2017 Virginia Judicial Workload Assessment

Charlotte

January 2025 thru June 2025 Filings (Compared to January 2024 thru June 2024)

District: 10 FIPS: 037



Filings by Division & Code

Division	Case Type Description	Code	Summary	Change	% Change	Absolute Change
Adult	Felony	CF	83	A	+1,085.7%	+76
Aduit	Civil Support	VS	37	A	+5.7%	+2
	Misdemeanor	CM	35	A	+169.2%	+22
	Other	ОТ	33	\leftrightarrow		-
	Show Cause	SC	25			-
	Family Abuse - Protective Order	FP	22	A	+4.8%	+1
	Capias	CA	2	▼	-50.0%	-2
	Non-Family Abuse Protective Order	AP	2	\leftrightarrow		-
	Motion - Protective Order	MP	1	▼	-83.3%	-5
	Violation of Protective Order	PV	1	\leftrightarrow		-
	Violation Family Abuse Protective Order	PS	0	▼	-100.0%	-1
	Total		241	A	62.8%	+93
Juvenile	Custody Visitation	CV	71	▼	-16.5%	-14
Juvernie	Misdemeanor	DM	22	A	+29.4%	+5
	Paternity	PT	8	A	+300.0%	+6
	Abuse and Neglect	AN	7	A	+75.0%	+3
	Felony	DF	6	▼	-33.3%	-3
	Foster Care Review	FC	5	A	+400.0%	+4
	Remand Custody	RC	5	A	-	+5
	Initial Foster Care	IF	4	A	+300.0%	+3
	Non-Family Abuse Protective Order	AP	4	\leftrightarrow		-
	Other	ОТ	3	\leftrightarrow		-
	Traffic	Т	3	▼	-70.0%	-7
	Child In Need of Services	CS	2	▼	-33.3%	-1
	Temporary Detention Order	TD	2	\leftrightarrow		-
	Voluntary Continuing Services and Suppo	rt Agreen VA	1	A	-	+1
	Emergency Custody Order	EC	0	▼	-100.0%	-1
	Motion - Protective Order	MP	0	▼	-100.0%	-6
	Permanency Planning	PH	0	▼	-100.0%	-1
	Terminate Parental Rights	TP	0	▼	-100.0%	-2
	Truancy	TR	0	▼	-100.0%	-3
	Total		143	▼	-7.1%	-11
	GRAND TOTAL		384	A	27.2%	+82

Category	Summary	Change	% Change	Absolute Change
Adult Criminal	132	A	+187.0%	+86
Child Dependency	17	A	+88.9%	+8
Child in Need of Services/Supervision	2	▼	-66.7%	-4
Custody and Visitation	79	A	-9.2%	-8
Delinquency	28	▼	+7.7%	+2
Other	43	A	+10.3%	+4
Protective Orders	29	▼	-25.6%	-10
Support	51	A	+27.5%	+11
Traffic	3	▼	-70.0%	-7

^{*} Compared to same time period as previous year

^{**} Case Type Categories are defined in the 2017 Virginia Judicial Workload Assessment

The data reported reflect the case management system. The case types reported may not necessitate judicial involvement.

January 2025 thru June 2025 Filings (Compared to January 2024 thru June 2024)

CharlotteDistrict: 10 FIPS: 037

GRAND TOTAL 384 ▲ 27.2% +82

* Compared to same time period as previous year

** Case Type Categories are defined in the 2017 Virginia Judicial Workload Assessment

The data reported reflect the case management system. The case types reported may not necessitate judicial involvement.

January 2025 thru June 2025 Filings (Compared to January 2024 thru June 2024)

CumberlandDistrict: 10 FIPS: 049

2025 Overall GRAND TOTAL Distribution of Caseload Change* Percentage (%) of Caseload 2025 <u>2024</u> +24 Adult 40.7% 41% 275 Adult 112 -23.8% **T** -35 58.6% 9.6% <u>59.3%</u> Juvenile 59% 56.7% ▲ +59 163 Juvenile 41.4% 275 2025 **GRAND TOTAL** 100% 9.6% +24**GRAND TOTAL** 100% 100% 2024

Filings by Division & Code

	GRAND TOTAL		275	A	9.6%	+24
	Total		163	A	56.7%	+59
	Remand Visitation	RV	0	▼	-100.0%	-2
	Relief of Custody	CR	0	▼	-100.0%	-1
	Family Abuse - Protective Order	FP	Õ	· ▼	-100.0%	-2
	Capias	CA	0	_ ▼	-100.0%	-1
	Status	ST	1		-50.0%	-1
	Non-Family Abuse Protective Order	AP	1	. ·	-66.7%	-2
	Traffic	T	2	· ·	-50.0%	-2
	Motion - Protective Order	MP	2	-	-71.4%	-5
	Show Cause	SC	3	<u> </u>	- 200.070	+3
	Paternity	PT	4 2	•	+200.0%	+2
	Truancy	TR	4	_	-20.0%	+4 -1
	Felony	DF	4	▼	-20.0%	+4
	Abuse and Neglect	AN	6	_	+500.0%	+5
	Child In Need of Services	CS	16	A	+500.0%	+1
Juvenile	Custody Visitation Misdemeanor	CV DM	117	A	+112.7% +6.7%	+62
				<u> </u>		
	Total	PV		<u>▼</u>	-100.0% - 23.8%	-35
	Non-Family Abuse Protective Order Violation of Protective Order	AP PV	0	<u> </u>	-100.0% -100.0%	-4 -1
	Motion - Protective Order	MP	0		-100.0%	-5
	Felony	CF	2		-83.3%	-10
	Capias	CA	8	<u> </u>	+14.3%	+1
	Misdemeanor	CM	12	▼	-36.8%	-7
	Family Abuse - Protective Order	FP	13	▼	-40.9%	-9
	Other	ОТ	22	\leftrightarrow		-
Addit	Show Cause	SC	25	▼	-3.8%	-1
Adult	Civil Support	VS	30	A	+3.4%	+1
Division	Case Type Description	Code	Summary	Change	% Change	Absolute Change

Category	Summary	Change	% Change	Absolute Change
Adult Criminal	36	▼	-32.1%	-17
Child Dependency	4	▼	-33.3%	-2
Child in Need of Services/Supervision	10	A	+66.7%	+4
Custody and Visitation	120	A	+110.5%	+63
Delinquency	23	A	+53.3%	+8
Juvenile Miscellaneous	1	A	-50.0%	-1
Other	22	▼	-8.3%	-2
Protective Orders	16	▼	-62.8%	-27
Support	41	\blacksquare		0
Traffic	2	▼	-50.0%	-2
GRAND TOTAL	275	A	9.6%	+24

^{*} Compared to same time period as previous year

^{**} Case Type Categories are defined in the 2017 Virginia Judicial Workload Assessment

The data reported reflect the case management system. The case types reported may not necessitate judicial involvement.

January 2025 thru June 2025 Filings (Compared to January 2024 thru June 2024)

Halifax
District: 10 FIPS: 083

2025 Overall GRAND TOTAL Distribution of Caseload Change* Percentage (%) of Caseload <u>2024</u> 53.2% 2025 +177 1,196 67% Adult Adult 796 46.9% ▲ +254 66.6% 17.4% 400 33% -16.1% **▼** Juvenile -77 Juvenile 46.8% 33.4% 1,196 **GRAND TOTAL** 100% 17.4% ▲ +177**GRAND TOTAL** 100% 100% 2024

Filings by Division & Code

Division	Case Type Description	Code	Summary	Change	% Change	Absolute Change
Adult	Show Cause	SC	258	A	+196.6%	+171
Addit	Misdemeanor	CM	184	A	+44.9%	+57
	Civil Support	VS	131	A	+11.0%	+13
	Other	ОТ	78	▼	-23.5%	-24
	Family Abuse - Protective Order	FP	54	A	+28.6%	+12
	Felony	CF	46	A	+58.6%	+17
	Capias	CA	25	A	+8.7%	+2
	Violation of Protective Order	PV	7	A	+133.3%	+4
	Motion - Protective Order	MP	5	A	+150.0%	+3
	Non-Family Abuse Protective Order	AP	3	\leftrightarrow		-
	Restricted License for Non-Support	SL	2	A	+100.0%	+1
	Criminal Support	CS	1	A	-	+1
	Remand Support	RS	11	▼	-50.0%	-1
	Violation Family Abuse Protective Order	PS	1	▼	-66.7%	-2
	Total		796		46.9%	+254
Juvenile	Custody Visitation	CV	241	▼	-7.7%	-20
Javenne	Misdemeanor	DM	46	▼	-38.7%	-29
	Traffic	Т	44	A	+144.4%	+26
	Felony	DF	17	▼	-37.0%	-10
	Paternity	PT	16	A	+23.1%	+3
	Status	ST	6	A	-	+6
	Foster Care Review	FC	5	A	+400.0%	+4
	Voluntary Continuing Services and Support Ag		5	▼	-50.0%	-5
	Temporary Detention Order	TD	4	A	+33.3%	+1
	Truancy	TR	4	▼	-20.0%	-1
	Motion - Protective Order	MP	3	▼	-76.9%	-10
	Abuse and Neglect	AN	2	A	+100.0%	+1
	Non-Family Abuse Protective Order	AP	2	▼	-50.0%	-2
	Civil Violation	CI	1	_	-83.3%	-5
	Emergency Custody Order	EC	1	▼	-75.0%	-3
	Mental Commitment	MC	1	A	-	+1
	Permanency Planning	PH	1	V	-80.0%	-4
	Special Immigrant Juvenile Status	SI	11		-	+1
	Capias	CA	0	<u></u>	-100.0%	-2
	Child In Need of Services	CS	0	<u> </u>	-100.0%	-4
	Emancipation	EP	0	<u> </u>	-100.0%	-1
	Family Abuse - Protective Order	FP	0		-100.0%	-1
	Initial Foster Care	IF	0	<u>*</u>	-100.0%	-1
	Other	ОТ	0	<u> </u>	-100.0%	-2
	Qualified Residential Treatment	QR	0	_	-100.0%	-1
	Relief of Custody	CR	0		-100.0%	-5
	Remand Custody	RC	0	<u> </u>	-100.0%	-4
	Remand Visitation	RV	0	_	-100.0%	-4
	Terminate Parental Rights	TP	0		-100.0%	<u>-6</u>
	Total		400	▼	-16.1%	-77
	GRAND TOTAL		1,196	A	17.4%	+177

^{*} Compared to same time period as previous year

^{**} Case Type Categories are defined in the 2017 Virginia Judicial Workload Assessment

January 2025 thru June 2025 Filings (Compared to January 2024 thru June 2024)

Halifax
District: 10 FIPS: 083


Filings by Major Case Category**				
Category	Summary	Change	% Change	Absolute Change
Adult Criminal	345	A	+44.4%	+106
Child Dependency	13	▼	-56.7%	-17
Child in Need of Services/Supervision	4	▼	-55.6%	-5
Custody and Visitation	257	A	-6.2%	-17
Delinquency	63	▼	-39.4%	-41
Juvenile Miscellaneous	6	A	+500.0%	+5
New to Workload Study	2	A	-66.7%	-4
Other	85	A	-29.8%	-36
Protective Orders	67	▼	+3.1%	+2
Support	310	A	+103.9%	+158
Traffic	44	A	+144.4%	+26
GRAND TOTAL	1,196		17.4%	+177

^{*} Compared to same time period as previous year

^{**} Case Type Categories are defined in the 2017 Virginia Judicial Workload Assessment

January 2025 thru June 2025 Filings (Compared to January 2024 thru June 2024)

LunenburgDistrict: 10 FIPS: 111



Filings by Division & Code

illings by Divisio						
Division	Case Type Description	Code	Summary	Change	% Change	Absolute Change
Adult	Show Cause	SC	49	A	+88.5%	+23
	Misdemeanor	CM	35	▼	-23.9%	-11
	Civil Support	VS	34	▼	-30.6%	-15
	Other	OT	33	A	+32.0%	3+
	Family Abuse - Protective Order	FP	18	A	+5.9%	+1
	Felony	CF	16	A	+14.3%	+2
	Capias	CA	6	\leftrightarrow		
	Motion - Protective Order	MP	4	A	+33.3%	+1
	Violation of Protective Order	PV	4	A	+33.3%	+ ′
	Protective Order	PC	1	A	-	+ 1
	Restricted License for Non-Support	SL	1	A	-	+ 1
	Non-Family Abuse Protective Order	AP	0		-100.0%	
	Total		201	A	5.8%	+11
Juvenile	Custody Visitation	CV	87	▼	-20.2%	-22
Javenne	Misdemeanor	DM	53	A	+43.2%	+16
	Abuse and Neglect	AN	10	A	+42.9%	+3
	Truancy	TR	10	A	+100.0%	+ !
	Traffic	Т	9	A	+80.0%	+4
	Felony	DF	8	A	+166.7%	+ [
	Civil Violation	CI	3	A	+50.0%	+
	Motion - Protective Order	MP	3	A	-	+3
	Paternity	PT	3	A	+50.0%	+ '
	Temporary Detention Order	TD	3	A	+200.0%	+2
	Foster Care Review	FC	2	A	+100.0%	+
	Special Immigrant Juvenile Status	SI	2	A	-	+2
	Capias	CA	1	A	-	+
	Initial Foster Care	IF	1	A	-	+
	Permanency Planning	PH	1	▼	-75.0%	-3
	Relief of Custody	CR	1	A	-	+
	Child In Need of Services	CS	0	▼	-100.0%	- [
	Entrustment	ET	0	▼	-100.0%	-!
	Non-Family Abuse Protective Order	AP	0	▼	-100.0%	-1
	Show Cause	SC	0	▼	-100.0%	-2
	Status	ST	0	▼	-100.0%	-4
	Terminate Parental Rights	TP	0	▼	-100.0%	-3
	Voluntary Continuing Services and Supp	ort Agreen VA	0	▼	-100.0%	-1
	Total		197		0.0%	(
	GRAND TOTAL		398	A	2.8%	+11

Category	Summary	Change	% Change	Absolute Change
Adult Criminal	87	A	-2.2%	-2
Child Dependency	15	A	-28.6%	-6
Child in Need of Services/Supervision	10	\Leftrightarrow		0
Custody and Visitation	90	A	-18.9%	-21
Delinquency	62	A	+47.6%	+20
Juvenile Miscellaneous	0	▼	-100.0%	-4

^{*} Compared to same time period as previous year

^{**} Case Type Categories are defined in the 2017 Virginia Judicial Workload Assessment

The data reported reflect the case management system. The case types reported may not necessitate judicial involvement.

January 2025 thru June 2025 Filings (Compared to January 2024 thru June 2024)

LunenburgDistrict: 10 FIPS: 111


+7.3% +4 +80.0% +4
+7.3% +4
+13.6% +3
★ +38.5% +10
+150.0%

^{*} Compared to same time period as previous year

^{**} Case Type Categories are defined in the 2017 Virginia Judicial Workload Assessment

MecklenburgDistrict: 10 FIPS: 117

January 2025 thru June 2025 Filings (Compared to January 2024 thru June 2024)



Filings by Division & Code

Division	Case Type Description	Code	Summary	Change	% Change	Absolute Change
Adult	Show Cause	SC	158	A	+69.9%	+65
Aduit	Civil Support	VS	110	A	+4.8%	+5
	Misdemeanor	CM	81	▼	-15.6%	-15
	Other	ОТ	70	▼	-4.1%	-3
	Family Abuse - Protective Order	FP	30	▼	-43.4%	-23
	Felony	CF	23	▼	-43.9%	-18
	Capias	CA	17	▼	-19.0%	-4
	Remand Support	RS	6	A	+500.0%	+5
	Motion - Protective Order	MP	4	▼	-50.0%	-4
	Violation of Protective Order	PV	3	A	+50.0%	+1
	Restricted License for Non-Support	SL	2	A	-	+2
	Non-Family Abuse Protective Order	AP	0	▼	-100.0%	-4
	Protective Order	PC	0	▼	-100.0%	-3
	Violation Family Abuse Protective Order	PS	0	▼	-100.0%	-1
	Total		504	A	0.6%	+3
Juvenile	Custody Visitation	CV	265	A	+1.9%	+5
Javenne	Misdemeanor	DM	84	A	+13.5%	+10
	Motion - Protective Order	MP	26	▼	-27.8%	-10
	Abuse and Neglect	AN	21	A	+110.0%	+11
	Paternity	PT	19	▼	-26.9%	-7
	Traffic	T	17	▼	-41.4%	-12
	Foster Care Review	FC	9	A	+28.6%	+2
	Felony	DF	8	A	+33.3%	+2
	Initial Foster Care	IF	8	A	+166.7%	+5
	Permanency Planning	PH	8	A	+33.3%	+2
	Remand Custody	RC	7	A	+600.0%	+6
	Remand Visitation	RV	7	A	+600.0%	+6
	Terminate Parental Rights	TP	7	A	+40.0%	+2
	Truancy	TR	7	▼	-56.3%	- <u>G</u>
	Child In Need of Services	CS	6	\leftrightarrow		-
	Relief of Custody	CR	4	A	+300.0%	+3
	Emergency Custody Order	EC	3	\leftrightarrow		-
	Status	ST	3	▼	-70.0%	-7
	Temporary Detention Order	TD	3	A	-	+3
	Non-Family Abuse Protective Order	AP	2	A	+100.0%	+1
	Civil Violation	CI	0	▼	-100.0%	-1
	Voluntary Continuing Services and Support	Agreen VA	0	▼	-100.0%	-1
	Total		514	A	2.2%	+11
	GRAND TOTAL		1,018	A	1.4%	+14

Category	Summary	Change	% Change	Absolute Change
Adult Criminal	182	▼	-16.9%	-37
Child Dependency	57	A	+72.7%	+24
Child in Need of Services/Supervision	13	▼	-40.9%	-9
Custody and Visitation	284	▼	-0.7%	-2
Delinquency	92	A	+15.0%	+12

^{*} Compared to same time period as previous year

^{**} Case Type Categories are defined in the 2017 Virginia Judicial Workload Assessment

The data reported reflect the case management system. The case types reported may not necessitate judicial involvement.

CPSS - JCMS CASELOAD STATISTICS OF THE JUVENILE & DOMESTIC RELATIONS DISTRICT COURT

January 2025 thru June 2025 Filings (Compared to January 2024 thru June 2024)

MecklenburgDistrict: 10 FIPS: 117

Juvenile Miscellaneous	3	▼	-70.0%	-7
New to Workload Study	0	▼	-100.0%	-1
Other	96	A	+21.5%	+17
Protective Orders	62	▼	-39.2%	-40
Support	212	A	+48.3%	+69
Traffic	17	▼	-41.4%	-12
GRAND TOTAL	1,018	A	1.4%	+14


^{*} Compared to same time period as previous year

^{**} Case Type Categories are defined in the 2017 Virginia Judicial Workload Assessment

Prince Edward

January 2025 thru June 2025 Filings (Compared to January 2024 thru June 2024)

District: 10 FIPS: 147



Filings by Division & Code

Division	Case Type Description	Code	Summary	Change	% Change	Absolute Change
Adult	Show Cause	SC	100	A	+170.3%	+63
710 311 4	Civil Support	VS	64	▼	-14.7%	-11
	Other	OT	49	A	+8.9%	+4
	Misdemeanor	CM	45	A	+9.8%	+4
	Family Abuse - Protective Order	FP	26	▼	-10.3%	-3
	Felony	CF	13	A	+8.3%	+1
	Capias	CA	10	▼	-23.1%	-3
	Non-Family Abuse Protective Order	AP	1	A	-	+1
	Restricted License for Non-Support	SL	1	A	-	+1
	Return of Desposit (Bondsman)	RD	1	A	-	+1
	Motion - Protective Order	MP	0	▼	-100.0%	-5
	Protective Order	PC	0		-100.0%	-1
	Total		310	A	20.2%	+52
Juvenile	Custody Visitation	CV	131	▼	-20.1%	-33
Javenne	Misdemeanor	DM	31	A	+19.2%	+5
	Traffic	T	24	A	+60.0%	+9
	Truancy	TR	8	A	+100.0%	+4
	Felony	DF	7	A	+600.0%	+6
	Paternity	PT	7	▼	-22.2%	-2
	Abuse and Neglect	AN	5	A	+25.0%	+1
	Child In Need of Services	CS	4	\Leftrightarrow		-
	Motion - Protective Order	MP	3	▼	-50.0%	-3
	Non-Family Abuse Protective Order	AP	3	A	+50.0%	+1
	Temporary Detention Order	TD	3	▼	-25.0%	-1
	Emergency Custody Order	EC	2	\leftrightarrow		-
	Relief of Custody	CR	2	A	-	+2
	Capias	CA	1	▼	-66.7%	-2
	Civil Violation	CI	1	\Leftrightarrow		-
	Remand Custody	RC	1	\Leftrightarrow		-
	Remand Visitation	RV	1	A	-	+1
	Foster Care Review	FC	0	▼	-100.0%	-1
	Permanency Planning	PH	0	▼	-100.0%	-1
	Show Cause	SC	00	▼	-100.0%	-1
	Total		234	▼	-6.0%	-15
	GRAND TOTAL		544	A	7.3%	+37

Filings by Major Case Category**

Category	Summary	Change	% Change	Absolute Change
Adult Criminal	116	A	+58.9%	+43
Child Dependency	7	A	+16.7%	+1
Child in Need of Services/Supervision	12	A	+50.0%	+4
Custody and Visitation	138	▼	-20.2%	-35
Delinquency	39	A	+25.8%	+8
New to Workload Study	1	\Leftrightarrow		0
Other	57	A	+9.6%	+5
Protective Orders	33	A	-21.4%	-9

^{*} Compared to same time period as previous year

^{**} Case Type Categories are defined in the 2017 Virginia Judicial Workload Assessment

The data reported reflect the case management system. The case types reported may not necessitate judicial involvement.

January 2025 thru June 2025 Filings (Compared to January 2024 thru June 2024)

Prince EdwardDistrict: 10 FIPS: 147

Support	117	A	+10.4%	+11
Traffic	24		+60.0%	+9
GRAND TOTAL	544	A	7.3%	+37

^{*} Compared to same time period as previous year

 $^{^{\}star\star}$ Case Type Categories are defined in the 2017 Virginia Judicial Workload Assessment

January 2025 thru June 2025 Filings (Compared to January 2024 thru June 2024)

Amelia
District: 11 FIPS: 007

2025 Overall GRAND TOTAL Distribution of Caseload Change* Percentage (%) of Caseload 2025 <u>2024</u> +108Adult 53% Adult 52.9% 518 274 20.2% 🔺 55.6% 26.3% Juvenile <u> 244</u> 47% 34.1% ▲ +62 Juvenile 44.4% <u>47.1%</u> **GRAND TOTAL** 518 **GRAND TOTAL** 2025 100% 26.3% +108 100% 100% 2024

Filings by Division & Code

Division	Case Type Description	Code	Summary	Change	% Change	Absolute Change
Adult	Show Cause	SC	70	A	+191.7%	+46
Adult	Civil Support	VS	52	A	+8.3%	+4
	Misdemeanor	CM	43	▼	-28.3%	-17
	Other	ОТ	40	\Leftrightarrow		-
	Capias	CA	24	A	+84.6%	+11
	Felony	CF	20	▼	-9.1%	-2
	Family Abuse - Protective Order	FP	15	A	+7.1%	+1
	Motion - Protective Order	MP	4	A	+33.3%	+1
	Non-Family Abuse Protective Order	AP	4	A	+100.0%	+2
	Remand Support	RS	1	▼	-50.0%	-1
	Restricted License for Non-Support	SL	1	A	-	+1
	Total		274	A	20.2%	+46
Juvenile	Custody Visitation	CV	131	A	+50.6%	+44
Juvenne	Show Cause	SC	66	A	+88.6%	+31
	Misdemeanor	DM	17	A	+70.0%	+7
	Felony	DF	5	▼	-16.7%	-1
	Non-Family Abuse Protective Order	AP	5	A	+150.0%	+3
	Remand Custody	RC	5	A	+150.0%	+3
	Abuse and Neglect	AN	4	A	-	+4
	Traffic	Т	3	\Leftrightarrow		-
	Truancy	TR	3	▼	-86.4%	-19
	Voluntary Continuing Services and Suppo	ort Agreen VA	2	A	+100.0%	+1
	Child In Need of Services	CS	1	\Leftrightarrow		-
	Other	OT	1	A	-	+1
	Permanency Planning	PH	1	\leftrightarrow		-
	Foster Care Review	FC	0	▼	-100.0%	-1
	Initial Foster Care	IF	0	▼	-100.0%	-1
	Paternity	PT	0	▼	-100.0%	-1
	Special Immigrant Juvenile Status	SI	0	▼	-100.0%	-2
	Status	ST	0	▼	-100.0%	-1
	Temporary Detention Order	TD	0	▼	-100.0%	-2
	Terminate Parental Rights	TP	0	▼	-100.0%	-4
	Total		244	A	34.1%	+62
	GRAND TOTAL		518	A	26.3%	+108
	GRAND TOTAL		518	A	26.3%	

Summary	Change	% Change	Absolute Change
118	A	+7.3%	+8
7	A	-12.5%	-1
4	▼	-82.6%	-19
131	▼	+48.9%	+43
88	A	+72.5%	+37
0	▼	-100.0%	-1
0	▼	-100.0%	-2
47	A	+2.2%	+1
28	A	+33.3%	+7
	118 7 4 131 88 0 0 47	118	118

^{*} Compared to same time period as previous year

^{**} Case Type Categories are defined in the 2017 Virginia Judicial Workload Assessment

The data reported reflect the case management system. The case types reported may not necessitate judicial involvement.

January 2025 thru June 2025 Filings (Compared to January 2024 thru June 2024)

Amelia
District: 11 FIPS: 007

Support	92	A	+61.4%	+35
Traffic	3	\leftrightarrow		0
GRAND TOTAL	518	A	26.3%	+108

^{*} Compared to same time period as previous year


 $^{^{\}star\star}$ Case Type Categories are defined in the 2017 Virginia Judicial Workload Assessment

Dinwiddie

FIPS: 053

District: 11

January 2025 thru June 2025 Filings (Compared to January 2024 thru June 2024)



Filings by Division & Code

9 7						
Division	Case Type Description	Code	Summary	Change	% Change	Absolute Change
Adult	Show Cause	SC	159	A	+103.8%	+81
Addit	Misdemeanor	CM	142	A	+19.3%	+23
	Civil Support	VS	113	A	+25.6%	+23
	Other	OT	96	A	-4.0%	-4
	Family Abuse - Protective Order	FP	34	A	+21.4%	+6
	Felony	CF	33	▼	-59.3%	-48
	Capias	CA	31	A	-6.1%	-2
	Motion - Protective Order	MP	1	▼	-66.7%	-2
	Criminal Support	CS	0	▼	-100.0%	-1
	Non-Family Abuse Protective Order	AP	0		-100.0%	-3
	Total		609	A	13.6%	+73
Juvenile	Custody Visitation	CV	256	▼	-13.8%	-41
Juvernie	Traffic	Т	50	A	+61.3%	+19
	Misdemeanor	DM	36	▼	-52.6%	-40
	Permanency Planning	PH	18	A	+100.0%	+9
	Show Cause	SC	18	A	+800.0%	+16
	Felony	DF	12	A	+71.4%	+5
	Foster Care Review	FC	12	▼	-7.7%	-1
	Abuse and Neglect	AN	11	▼	-35.3%	-6
	Child In Need of Services	CS	7	A	+600.0%	+6
	Initial Foster Care	IF	5	▼	-37.5%	-3
	Paternity	PT	3	▼	-25.0%	-1
	Temporary Detention Order	TD	3	\leftrightarrow		-
	Truancy	TR	3	A	+200.0%	+2
	Other	OT	2	▼	-50.0%	-2
	Relief of Custody	CR	1	\leftrightarrow		-
	Status	ST	1	A	-	+1
	Terminate Parental Rights	TP	1	▼	-75.0%	-3
	Capias	CA	0	▼	-100.0%	-2
	Emergency Custody Order	EC	0	▼	-100.0%	-4
	Non-Family Abuse Protective Order	AP	0	▼	-100.0%	-1
	Voluntary Continuing Services and Supp	oort Agreem VA	0		-100.0%	-1
	Total		439	▼	-9.7%	-47
	GRAND TOTAL	-	1,048	A	2.5%	+26

Filings by Major Case Category**

Category	Summary	Change	% Change	Absolute Change
Adult Criminal	291	A	+4.7%	+13
Child Dependency	48	▼	-9.4%	-5
Child in Need of Services/Supervision	11	A	+450.0%	+9
Custody and Visitation	259	▼	-14.0%	-42
Delinquency	65	A	-25.3%	-22
Juvenile Miscellaneous	1	A	-	+1
Other	101	▼	-9.0%	-10
Protective Orders	35	▼		0
Support	187	A	+50.8%	+63

^{*} Compared to same time period as previous year

7/16/2025 10:09:40AM

^{**} Case Type Categories are defined in the 2017 Virginia Judicial Workload Assessment

The data reported reflect the case management system. The case types reported may not necessitate judicial involvement.

January 2025 thru June 2025 Filings (Compared to January 2024 thru June 2024)

DinwiddieDistrict: 11 FIPS: 053

Traffic	50	A	+61.3%	+19
GRAND TOTAL	1,048	A	2.5%	+26

^{*} Compared to same time period as previous year

 $^{^{\}star\star}$ Case Type Categories are defined in the 2017 Virginia Judicial Workload Assessment

January 2025 thru June 2025 Filings (Compared to January 2024 thru June 2024)

Nottoway
District: 11 FIPS: 135

2025 Overall GRAND TOTAL Distribution of Caseload Change* Percentage (%) of Caseload <u>2024</u> 56.3% 2025 +1054% Adult Adult 54.2% 463 251 -1.6% **▼** 2.2% Juvenile 46% 7.1% +14 <u>45.8%</u> 212 Juvenile 43.7% **GRAND TOTAL GRAND TOTAL** 2025 463 100% 2.2% +10 100% 100% 2024

Filings by Division & Code

Case Type Description	Code	Summary	Change	% Change	Absolute Change
Show Cause	SC	56	A	+9.8%	+5
Misdemeanor	CM	51	▼	-17.7%	-11
Other	OT	48	A	+4.3%	+2
Civil Support	VS	36	▼	-21.7%	-10
Capias	CA	22	A	+29.4%	+5
Family Abuse - Protective Order	FP	15	A	+25.0%	+3
Felony	CF	13	A	+44.4%	+4
Motion - Protective Order	MP	4	▼	-33.3%	-2
Violation of Protective Order	PV	4	A	+33.3%	+1
Protective Order	PC	2	A	+100.0%	+1
Non-Family Abuse Protective Order	AP	0	▼	-100.0%	-2
Total		251	▼	-1.6%	-4
Custody Visitation	CV	109	A	+28.2%	+24
Show Cause	SC	35	A	+59.1%	+13
Abuse and Neglect	AN	17	A	+41.7%	+5
Misdemeanor	DM	10	▼	-65.5%	-19
Traffic	Т	10	A	+42.9%	+3
Truancy	TR	10	▼	-41.2%	-7
Felony	DF	5	\leftrightarrow		-
Paternity	PT	4	A	+300.0%	+3
Status	ST	4	A	+300.0%	+3
Child In Need of Services	CS	2	▼	-50.0%	-2
Initial Foster Care	IF	2	A	+100.0%	+1
Non-Family Abuse Protective Order	AP	1	\leftrightarrow		-
	SI	1	A	-	+1
	TD	1	▼	-50.0%	-1
Voluntary Continuing Services and Support Agreem	VA	1	▼	-66.7%	-2
Civil Violation	CI	0	▼	-100.0%	-2
Motion - Protective Order	MP	0	▼	-100.0%	-5
Other	ОТ	0	▼	-100.0%	-1
Total		212	A	7.1%	+14
GRAND TOTAL		463	A	2.2%	+10
	Show Cause Misdemeanor Other Civil Support Capias Family Abuse - Protective Order Felony Motion - Protective Order Violation of Protective Order Protective Order Non-Family Abuse Protective Order Total Custody Visitation Show Cause Abuse and Neglect Misdemeanor Traffic Truancy Felony Paternity Status Child In Need of Services Initial Foster Care Non-Family Abuse Protective Order Special Immigrant Juvenile Status Temporary Detention Order Voluntary Continuing Services and Support Agreen Civil Violation Motion - Protective Order Other Total	Show Cause Misdemeanor Other Other Other Civil Support Capias CA Family Abuse - Protective Order Felony Motion - Protective Order Non-Family Abuse Protective Order AP Total Custody Visitation CV Show Cause Abuse and Neglect AN Misdemeanor DM Traffic Truancy Traffic Truancy Traffic Truancy Felony Paternity Status ST Child In Need of Services Initial Foster Care Non-Family Abuse Protective Order Special Immigrant Juvenile Status Temporary Detention Order Voluntary Continuing Services and Support Agreen VA Civil Violation CI Motion - Protective Order Other Other Other	Show Cause Misdemeanor CM S1 Other OT A8 Civil Support VS 36 Capias CA 22 Family Abuse - Protective Order FP Felony Motion - Protective Order PV AViolation of Protective Order PC Non-Family Abuse Protective Order AP Total Custody Visitation CV Show Cause SC Abuse and Neglect AN Traffic Truancy Traffic Truancy Trelony PF Paternity Status ST Abital Child In Need of Services Initial Foster Care Non-Family Abuse Protective Order AP Total CS AD SHOW CA AD	Show Cause	Show Cause

Category	Summary	Change	% Change	Absolute Change
Adult Criminal	110	A	-9.1%	-11
Child Dependency	20	A	+25.0%	+4
Child in Need of Services/Supervision	12	▼	-42.9%	-9
Custody and Visitation	113	A	+31.4%	+27
Delinquency	50	▼	-10.7%	-6
Juvenile Miscellaneous	4	A	+300.0%	+3
New to Workload Study	1	_	-50.0%	-1
Other	49			0
Protective Orders	20	▼	-23.1%	-6
Support	74	A	+8.8%	+6
Traffic	10	A	+42.9%	+3

^{*} Compared to same time period as previous year

^{**} Case Type Categories are defined in the 2017 Virginia Judicial Workload Assessment

The data reported reflect the case management system. The case types reported may not necessitate judicial involvement.

January 2025 thru June 2025 Filings (Compared to January 2024 thru June 2024)

NottowayDistrict: 11 FIPS: 135

* Compared to same time period as previous year


** Case Type Categories are defined in the 2017 Virginia Judicial Workload Assessment

The data reported reflect the case management system. The case types reported may not necessitate judicial involvement.

Petersburg

January 2025 thru June 2025 Filings (Compared to January 2024 thru June 2024)

District: 11 FIPS: 730



Filings by Division & Code

Division	Case Type Description	Code	Summary	Change	% Change	Absolute Change
Adult	Misdemeanor	CM	377	A	+14.9%	+49
Addit	Civil Support	VS	221	A	+22.8%	+41
	Other	OT	176	▼	-43.9%	-138
	Felony	CF	119	A	+67.6%	+48
	Capias	CA	106	A	+76.7%	+46
	Show Cause	SC	80	▼	-12.1%	-11
	Family Abuse - Protective Order	FP	58	▼	-6.5%	-4
	Bond Forfeiture	BF	4	A	+100.0%	+2
	Motion - Protective Order	MP	2	▼	-66.7%	-2
	Non-Family Abuse Protective Order	AP	2	A	+100.0%	+
	Restricted License for Non-Support	SL	2	A	+100.0%	+1
	Violation of Protective Order	PV	1	▼	-80.0%	-4
	Protective Order	PC	0	▼	-100.0%	-1
	Total		1,148	A	2.3%	+26
Juvenile	Custody Visitation	CV	325	A	+12.8%	+37
Javenne	Mental Commitment	MC	69	▼	-4.2%	-3
	Misdemeanor	DM	47	▼	-4.1%	-2
	Felony	DF	32	A	+39.1%	+9
	Traffic	T	21	A	+200.0%	+14
	Abuse and Neglect	AN	17	A	+88.9%	+8
	Paternity	PT	11	A	+57.1%	+4
	Foster Care Review	FC	10	A	+233.3%	+ 7
	Permanency Planning	PH	10	▼	-37.5%	-6
	Initial Foster Care	IF	9	A	+50.0%	+3
	Show Cause	SC	9	▼	-25.0%	-3
	Truancy	TR	9	▼	-30.8%	-2
	Temporary Detention Order	TD	8	A	+14.3%	+1
	Emergency Custody Order	EC	3	▼	-50.0%	-3
	Child In Need of Services	CS	2	\Leftrightarrow		
	Civil Violation	CI	2	A	+100.0%	+1
	Non-Family Abuse Protective Order	AP	2	▼	-60.0%	-3
	Terminate Parental Rights	TP	2	\leftrightarrow		
	Capias	CA	1	A	-	+1
	Emancipation	EP	1	\leftrightarrow		-
	Special Immigrant Juvenile Status	SI	1	▼	-75.0%	-3
	Status	ST	1	▼	-75.0%	-3
	Voluntary Continuing Services and Suppor	t Agreen VA	1	▼	-50.0%	-1
	Family Abuse - Protective Order	FP	0	▼	-100.0%	-1
	Other	OT	Õ	▼	-100.0%	-4
	Total		593	A	9.0%	+49
	GRAND TOTAL		1,741	A	4.5%	+75

Category	Summary	Change	% Change	Absolute Change
Adult Criminal	628	A	+23.4%	+119
Child Dependency	49	A	+28.9%	+11
Child in Need of Services/Supervision	11	▼	-26.7%	-4

^{*} Compared to same time period as previous year

^{**} Case Type Categories are defined in the 2017 Virginia Judicial Workload Assessment

The data reported reflect the case management system. The case types reported may not necessitate judicial involvement.

CPSS - JCMS CASELOAD STATISTICS OF THE JUVENILE & DOMESTIC RELATIONS DISTRICT COURT

January 2025 thru June 2025 Filings (Compared to January 2024 thru June 2024)

PetersburgDistrict: 11 FIPS: 730

Custody and Visitation	336	A	+13.9%	+41
Delinquency	89	A	+6.0%	+5
Juvenile Miscellaneous	2	▼	-60.0%	-3
New to Workload Study	3	_	-40.0%	-2
Other	256	▼	-36.5%	-147
Protective Orders	64	▼	-14.7%	-11
Support	282	A	+22.6%	+52
Traffic	21	A	+200.0%	+14
GRAND TOTAL	1,741	A	4.5%	+75

The data reported reflect the case management system. The case types reported may not necessitate judicial involvement.


^{*} Compared to same time period as previous year

^{**} Case Type Categories are defined in the 2017 Virginia Judicial Workload Assessment

Powhatan

January 2025 thru June 2025 Filings (Compared to January 2024 thru June 2024)

District: 11 FIPS: 145



Filings by Division & Code

Division	Case Type Description	Code	Summary	Change	% Change	Absolute Change
Adult	Misdemeanor	CM	59	A	+25.5%	+12
	Civil Support	VS	40	▼	-35.5%	-22
	Other	ОТ	38	▼	-9.5%	-4
	Show Cause	SC	35	▼	-49.3%	-34
	Family Abuse - Protective Order	FP	19	\leftrightarrow		-
	Capias	CA	18	A	+20.0%	+3
	Felony	CF	10	▼	-54.5%	-12
	Motion - Protective Order	MP	4	▼	-20.0%	-1
	Non-Family Abuse Protective Order	AP	1	▼	-66.7%	-2
	Remand Support	RS	0	▼	-100.0%	-8
	Violation of Protective Order	PV	0	▼	-100.0%	-1
	Total		224	▼	-23.5%	-69
Juvenile	Custody Visitation	CV	112	▼	-34.9%	-60
	Misdemeanor	DM	42	A	+100.0%	+21
	Traffic	Т	10	\leftrightarrow		-
	Felony	DF	7	A	+16.7%	+1
	Abuse and Neglect	AN	6	A	+50.0%	+2
	Initial Foster Care	IF	6	A	+500.0%	+5
	Non-Family Abuse Protective Order	AP	6	A	-	+6
	Foster Care Review	FC	5	A	+150.0%	+3
	Child In Need of Services	CS	3	▼	-57.1%	-4
	Show Cause	SC	3	▼	-70.0%	-7
	Truancy	TR	3	▼	-50.0%	-3
	Paternity	PT	2	A	-	+2
	Permanency Planning	PH	2	▼	-33.3%	-1
	Voluntary Continuing Services and Support Agreer	r VA	2	A	+100.0%	+1
	Emergency Custody Order	EC	1	A	-	+1
	Other	OT	1	\leftrightarrow		-
	Temporary Detention Order	TD	1	A	-	+1
	Civil Violation	CI	0	▼	-100.0%	-2
	Remand Custody	RC	0	▼	-100.0%	-5
	Remand Visitation	RV	0	▼	-100.0%	-5
	Status	ST	0	▼	-100.0%	-1
	Total		212	▼	-17.5%	-45
	GRAND TOTAL		436	▼	-20.7%	-114

Category	Summary	Change	% Change	Absolute Change
Adult Criminal	96	▼	-25.0%	-32
Child Dependency	21	A	+90.9%	+10
Child in Need of Services/Supervision	6	▼	-53.8%	-7
Custody and Visitation	114	A	-33.7%	-58
Delinquency	52	A	+40.5%	+15
Juvenile Miscellaneous	0	▼	-100.0%	-1
New to Workload Study	0	▼	-100.0%	-2
Other	41	A	-32.8%	-20

^{*} Compared to same time period as previous year

^{**} Case Type Categories are defined in the 2017 Virginia Judicial Workload Assessment

The data reported reflect the case management system. The case types reported may not necessitate judicial involvement.

CPSS - JCMS (CASELOAD STA	ATISTICS OF THE	JUVENILE & [DOMESTIC RELA	ATIONS DISTRICT	COURTS
---------------	--------------	-----------------	--------------	---------------	-----------------	--------

January 2025 thru June 2025 Filings (Compared to January 2024 thru June 2024)

PowhatanDistrict: 11 FIPS: 145

Protective Orders	30	A	+11.1%	+3
Support	66	_	-25.0%	-22
Traffic	10	\leftrightarrow		0
GRAND TOTAL	436	•	-20.7%	-114

^{*} Compared to same time period as previous year

^{**} Case Type Categories are defined in the 2017 Virginia Judicial Workload Assessment

Chesterfield
District: 12 FIPS: 041

January 2025 thru June 2025 Filings (Compared to January 2024 thru June 2024)

2025 Overall GRAND TOTAL Distribution of Caseload Change* Percentage (%) of Caseload <u>2024</u> 51.7% 2025 -40 52% Adult 52.2% 9,836 Adult 5,132 0.5% 🛦 +26 -0.4% 48% -1.4% **T** -66 48.3% Juvenile 4,704 Juvenile <u>47.8%</u> 2025 **GRAND TOTAL** 9,836 100% -0.4% **T** -40 **GRAND TOTAL** 100% 100% 2024

Filings by Division & Code

Division	Case Type Description	Code	Summary	Change	% Change	Absolute Change
Adult	Civil Support	VS	1,143	▼	-3.6%	-43
Addit	Show Cause	SC	1,078	A	+20.7%	+185
	Misdemeanor	CM	1,007	\leftrightarrow		-
	Other	OT	621	▼	-25.3%	-210
	Family Abuse - Protective Order	FP	454	A	+7.3%	+31
	Felony	CF	326	▼	-0.6%	-2
	Capias	CA	295	A	+19.0%	+47
	Motion - Protective Order	MP	79	A	+38.6%	+22
	Remand Support	RS	56	▼	-35.6%	-31
	Non-Family Abuse Protective Order	AP	33	A	+106.3%	+17
	Violation of Protective Order	PV	33	A	+10.0%	+3
	Restricted License for Non-Support	SL	6	A	-	+6
	Bond Forfeiture	BF	1	A	-	+1
	Total		5,132	A	0.5%	+26
Juvenile	Custody Visitation	CV	2,902	▼	-2.2%	-64
Javenne	Misdemeanor	DM	685	A	+8.7%	+55
	Traffic	T	268	A	+10.3%	+25
	Felony	DF	192	▼	-21.6%	-53
	Remand Custody	RC	113	▼	-12.4%	-16
	Remand Visitation	RV	111	▼	-12.6%	-16
	Special Immigrant Juvenile Status	SI	84	A	+5.0%	+4
	Child In Need of Services	CS	43	A	+65.4%	+17
	Paternity	PT	38	A	+15.2%	+5
	Permanency Planning	PH	36	A	+9.1%	+3
	Status	ST	36	A	-45.5%	-30
	Foster Care Review	FC	35	A	+20.7%	+6
	Non-Family Abuse Protective Order	AP	23	A	+15.0%	+3
	Temporary Detention Order	TD	22	A	+29.4%	+5
	Abuse and Neglect	AN	18	▼	-33.3%	-9
	Truancy	TR	18	A	+20.0%	+3
	Initial Foster Care	IF	17	A	+30.8%	+4
	Show Cause	SC	15	A	+50.0%	+5
	Terminate Parental Rights	TP	11	▼	-54.2%	-13
	Relief of Custody	CR	10	A	+150.0%	+6
	Family Abuse - Protective Order	FP	8	A	+700.0%	+7
	Voluntary Continuing Services and Suppo	rt Agreen VA	8	A	+33.3%	+2
	Emergency Custody Order	EC	6	▼	-45.5%	-5
	Motion - Protective Order	MP	3	▼	-50.0%	-3
	Civil Violation	CI	1	▼	-80.0%	-4
	Juvenile Support	JS	1	A	_	+1
	Child at Risk	RI	Ö	<u></u>	-100.0%	-4
	Total		4,704	▼	-1.4%	-66
	GRAND TOTAL		9,836	▼	-0.4%	-40

^{*} Compared to same time period as previous year

^{**} Case Type Categories are defined in the 2017 Virginia Judicial Workload Assessment

January 2025 thru June 2025 Filings (Compared to January 2024 thru June 2024)

ChesterfieldDistrict: 12 FIPS: 041

Filings by Major Case Category**				
Category	Summary	Change	% Change	Absolute Change
Adult Criminal	2,212	A	+0.8%	+18
Child Dependency	135	A	-3.6%	-5
Child in Need of Services/Supervision	62	A	+51.2%	+21
Custody and Visitation	2,940	A	-2.0%	-59
Delinquency	891	A	+0.7%	+6
Juvenile Miscellaneous	36	A	-45.5%	-30
New to Workload Study	85	▼		0
Other	929	▼	-22.7%	-273
Protective Orders	600	A	+14.7%	+77
Support	1,678	A	+12.0%	+180
Traffic	268	A	+10.3%	+25
GRAND TOTAL	9.836	▼	-0.4%	-40

^{*} Compared to same time period as previous year

^{**} Case Type Categories are defined in the 2017 Virginia Judicial Workload Assessment

January 2025 thru June 2025 Filings (Compared to January 2024 thru June 2024)

Colonial Heights District: 12 FIPS: 570

2025 Overall GRAND TOTAL Distribution of Caseload Change* Percentage (%) of Caseload 2025 <u>2024</u> +6 Adult 53% 52.7% 716 Adult 377 -4.1% **▼** -16 55.4% 0.8% 47% 6.9% ▲ +22 Juvenile 339 Juvenile 44.6% <u>47.3%</u> **GRAND TOTAL** 2025 | **GRAND TOTAL** 716 100% 0.8% +6 100% 100% 2024

Filings by Division & Code

Division	Case Type Description	Code	Summary	Change	% Change	Absolute Change
	Misdemeanor	CM	89	A	+2.3%	+2
Adult	Civil Support	VS	67	<u>-</u>	-1.5%	-1
	Other	OT	59	▼	-19.2%	-14
	Show Cause	SC	50	▼	-13.8%	-8
	Felony	CF	36	A	+16.1%	+5
	Capias	CA	29	A	+11.5%	+3
	Family Abuse - Protective Order	FP	28	▼	-39.1%	-18
	Motion - Protective Order	MP	9	A	+125.0%	+5
	Non-Family Abuse Protective Order	AP	7	A	_	+7
	Emergency Custody Order	EC	3	A	_	+3
	Total	-	377	▼	-4.1%	-16
Juvenile	Custody Visitation	CV	209	A	+5.0%	+10
Juvernie	Misdemeanor	DM	35	▼	-18.6%	-8
	Show Cause	SC	10	A	+900.0%	+9
	Traffic	T	10	▼	-28.6%	-4
	Felony	DF	9	\Leftrightarrow		-
	Foster Care Review	FC	9	A	+28.6%	+2
	Initial Foster Care	IF	9	A	-	+9
	Status	ST	8	▼	-46.7%	-7
	Truancy	TR	8	▼	-11.1%	-1
	Permanency Planning	PH	5	A	+25.0%	+1
	Non-Family Abuse Protective Order	AP	4	A	+100.0%	+2
	Remand Custody	RC	4	A	-	+4
	Remand Visitation	RV	4	A	-	+4
	Abuse and Neglect	AN	3	A	-	+3
	Paternity	PT	3	A	+200.0%	+2
	Emergency Custody Order	EC	2	\leftrightarrow		-
	Relief of Custody	CR	2	A	-	+2
	Temporary Detention Order	TD	2	▼	-33.3%	-1
	Child In Need of Services	CS	1	A	-	+1
	Motion - Protective Order	MP	1	A	-	+1
	Special Immigrant Juvenile Status	SI	1	A	-	+1
	Terminate Parental Rights	TP	0	<u> </u>	-100.0%	-8
	Total		339	A	6.9%	+22
	GRAND TOTAL		716	A	0.8%	+6

Filings by Major Case Category**

Category	Summary	Change	% Change	Absolute Change
Adult Criminal	183	A	+2.8%	+5
Child Dependency	28	A	+47.4%	+9
Child in Need of Services/Supervision	16	A	+60.0%	+6
Custody and Visitation	212	A	+6.0%	+12
Delinquency	47	A	-9.6%	-5
Juvenile Miscellaneous	8	▼	-46.7%	-7
New to Workload Study	1	A	-	+1
Other	74	A	-5.1%	-4

^{*} Compared to same time period as previous year

^{**} Case Type Categories are defined in the 2017 Virginia Judicial Workload Assessment

The data reported reflect the case management system. The case types reported may not necessitate judicial involvement.

CPSS - JCMS CASELOAD STATISTICS OF THE JUVENILE & DON January 2025 thru June 2025 Filings (Compared to January 2024 thr				
Protective Orders	49	A	-5.8%	-3
Support	88	A	-4.3%	-4
Traffic	10	▼	-28.6%	-4
GRAND TOTAL	716	A	0.8%	+6

The data reported reflect the case management system. The case types reported may not necessitate judicial involvement.

^{*} Compared to same time period as previous year

^{**} Case Type Categories are defined in the 2017 Virginia Judicial Workload Assessment

RichmondDistrict: 13 FIPS: 760

January 2025 thru June 2025 Filings (Compared to January 2024 thru June 2024)

2025 Overall GRAND TOTAL Distribution of Caseload Change* Percentage (%) of Caseload 2025 57.2% <u>2024</u> -96 57% Adult 6,463 Adult 3,700 5.2% ▲ +182 53.6% -1.5% 43% -9.1% **▼** -278 Juvenile 2,763 Juvenile 46.4% 42.8% 2025 **GRAND TOTAL** 6,463 100% -1.5% **T** -96 **GRAND TOTAL** 100% 100% 2024

Filings by Division & Code

Division	Case Type Description	Code	Summary	Change	% Change	Absolute Change
Adult	Misdemeanor	CM	840	A	+11.9%	+89
Addit	Other	OT	786	A	-4.1%	-34
	Show Cause	SC	660	A	+1.7%	+11
	Civil Support	VS	485	▼	-3.4%	-17
	Capias	CA	351	A	+18.2%	+54
	Family Abuse - Protective Order	FP	306	A	+12.5%	+34
	Felony	CF	242	A	+25.4%	+49
	Motion - Protective Order	MP	13	A	+62.5%	+5
	Non-Family Abuse Protective Order	AP	10	▼	-33.3%	-5
	Violation of Protective Order	PV	5	A	+66.7%	+2
	Restricted License for Non-Support	SL	2	\leftrightarrow		-
	Criminal Support	CS	0	▼	-100.0%	-1
	Remand Support	RS	0	▼	-100.0%	-5
	Total		3,700	A	5.2%	+182
Juvenile	Custody Visitation	CV	1,627	▼	-10.5%	-190
Javenne	Misdemeanor	DM	225	▼	-16.0%	-43
	Paternity	PT	139	A	+20.9%	+24
	Felony	DF	137	▼	-6.8%	-10
	Foster Care Review	FC	117	A	+21.9%	+21
	Permanency Planning	PH	112	▼	-1.8%	-2
	Special Immigrant Juvenile Status	SI	90	A	+42.9%	+27
	Abuse and Neglect	AN	60	▼	-29.4%	-25
	Initial Foster Care	IF	47	▼	-11.3%	-6
	Traffic	Т	46	▼	-27.0%	-17
	Temporary Detention Order	TD	31	▼	-11.4%	-4
	Terminate Parental Rights	TP	25	▼	-21.9%	-7
	Truancy	TR	25	A	+8.7%	+2
	Show Cause	SC	20	A	+33.3%	+5
	Mental Commitment	MC	14	▼	-46.2%	-12
	Status	ST	12	▼	-40.0%	-8
	Voluntary Continuing Services and Suppo	ort Agreen VA	9	A	+12.5%	+1
	Child In Need of Services	CS	8	▼	-38.5%	-5
	Non-Family Abuse Protective Order	AP	6	▼	-14.3%	-1
	Relief of Custody	CR	6	A	+50.0%	+2
	Family Abuse - Protective Order	FP	3	▼	-25.0%	-1
	Entrustment	ET	11	A	-	+1
	Motion - Protective Order	MP	1	A	-	+1
	Other	OT	1	▼	-83.3%	-5
	Protective Order	PC	1	A	-	+1
	Civil Violation	CI	0	▼	-100.0%	-1
	Emergency Custody Order	EC	0	▼	-100.0%	-3
	Juvenile Support	JS	0	▼	-100.0%	-1
	Remand Custody	RC	0	▼	-100.0%	-11
	Remand Visitation	RV	0	<u> </u>	-100.0%	-11
	Total		2,763	▼	-9.1%	-278
	GRAND TOTAL		6,463	▼	-1.5%	-96

The data reported reflect the case management system. The case types reported may not necessitate judicial involvement.

^{*} Compared to same time period as previous year

^{**} Case Type Categories are defined in the 2017 Virginia Judicial Workload Assessment

January 2025 thru June 2025 Filings (Compared to January 2024 thru June 2024)

RichmondDistrict: 13 FIPS: 760

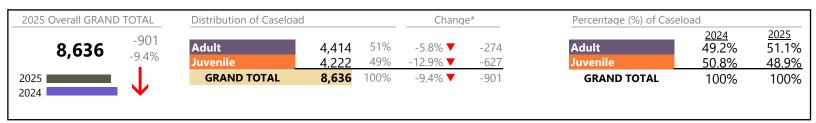
Filings by Major Case Category**				
Category	Summary	Change	% Change	Absolute Change
Adult Criminal	1,596	A	+6.0%	+90
Child Dependency	377	A	-3.8%	-15
Child in Need of Services/Supervision	33	▼	-8.3%	-3
Custody and Visitation	1,766	A	-8.6%	-166
Delinquency	383	A	-10.9%	-47
Juvenile Miscellaneous	12	▼	-47.8%	-11
New to Workload Study	90	▼	+40.6%	+26
Other	832	▼	-9.0%	-82
Protective Orders	339	A	+10.8%	+33
Support	989	▼	+10.8%	+96
Traffic	46	▼	-27.0%	-17
GRAND TOTAL	6,463	▼	-1.5%	-96

^{*} Compared to same time period as previous year

 $^{^{\}star\star}$ Case Type Categories are defined in the 2017 Virginia Judicial Workload Assessment

January 2025 thru June 2025 Filings (Compared to January 2024 thru June 2024)

Henrico
District: 14 FIPS: 087



Filings by Division & Code

Division	Case Type Description	Code	Summary	Change	% Change	Absolute Change
Adult	Show Cause	SC	1,133	A	+12.8%	+129
Addit	Civil Support	VS	831	▼	-22.0%	-234
	Misdemeanor	CM	766	▼	-0.1%	-1
	Other	ОТ	504	▼	-18.8%	-117
	Capias	CA	443	A	+0.2%	+1
	Family Abuse - Protective Order	FP	330	A	+2.8%	+9
	Felony	CF	276	▼	-16.1%	-53
	Motion - Protective Order	MP	63	A	+14.5%	+8
	Violation of Protective Order	PV	23	A	+21.1%	+4
	Non-Family Abuse Protective Order	AP	21	A	+75.0%	+9
	Remand Support	RS	15	▼	-66.7%	-30
	Restricted License for Non-Support	SL	9	A	+28.6%	+2
	Protective Order	PC	0		-100.0%	
	Total		4,414	▼	-5.8%	-274
Juvenile	Custody Visitation	CV	2,451	▼	-21.6%	-677
Javenne	Misdemeanor	DM	589	A	+9.1%	+49
	Traffic	T	242	▼	-19.1%	-57
	Felony	DF	208	A	+29.2%	+47
	Permanency Planning	PH	102	A	+54.5%	+36
	Abuse and Neglect	AN	90	A	+36.4%	+24
	Show Cause	SC	77	A	+24.2%	+15
	Foster Care Review	FC	68	▼	-2.9%	-2
	Special Immigrant Juvenile Status	SI	59	▼	-13.2%	-9
	Paternity	PT	58	▼	-27.5%	-22
	Terminate Parental Rights	TP	47	A	+123.8%	+26
	Initial Foster Care	IF	42	▼	-14.3%	-7
	Child In Need of Services	CS	33	▼	-10.8%	-4
	Status	ST	20	▼	-41.2%	-14
	Non-Family Abuse Protective Order	AP	19	A	+72.7%	+8
	Temporary Detention Order	TD	19	▼	-13.6%	-3
	Motion - Protective Order	MP	17	A	+466.7%	+14
	Truancy	TR	15	A	+275.0%	+11
	Relief of Custody	CR	13	A	+225.0%	+9
	Remand Custody	RC	11	▼	-71.8%	-28
	Remand Visitation	RV	11	▼	-75.0%	-33
	Capias	CA	8	▼	-57.9%	-11
	Mental Commitment	MC	5	\leftrightarrow		-
	Voluntary Continuing Services and Support	Agreen VA	5	A	+66.7%	+2
	Emergency Custody Order	EC	3	A	+50.0%	+1
	Family Abuse - Protective Order	FP	3	▼	-25.0%	-1
	Other	OT	3	▼	-25.0%	-1
	Child at Risk	RI	1_	A	-	+1
	Civil Violation	CI	1	▼	-50.0%	-1
	Emancipation	EP	1	\leftrightarrow		-
	Violation Family Abuse Protective Order	PS	1	\leftrightarrow		_
	Total		4,222	▼	-12.9%	-627
	GRAND TOTAL		8,636	▼	-9.4%	-901

The data reported reflect the case management system. The case types reported may not necessitate judicial involvement.

^{*} Compared to same time period as previous year

^{**} Case Type Categories are defined in the 2017 Virginia Judicial Workload Assessment

January 2025 thru June 2025 Filings (Compared to January 2024 thru June 2024)

Henrico
District: 14 FIPS: 087

Filings by Major Case Category**				
Category	Summary	Change	% Change	Absolute Change
Adult Criminal	1,765	▼	-2.8%	-51
Child Dependency	368	A	+31.9%	+89
Child in Need of Services/Supervision	48	A	+17.1%	+7
Custody and Visitation	2,509	▼	-21.8%	-699
Delinquency	883	A	+12.8%	+100
Juvenile Miscellaneous	21	▼	-40.0%	-14
New to Workload Study	60	▼	-14.3%	-10
Other	571	▼	-27.0%	-211
Protective Orders	453	A	+11.6%	+47
Support	1,716	A	-5.6%	-102
Traffic	242	▼	-19.1%	-57
GRAND TOTAL	8,636	▼	-9.4%	-901


^{*} Compared to same time period as previous year

^{**} Case Type Categories are defined in the 2017 Virginia Judicial Workload Assessment

Caroline

January 2025 thru June 2025 Filings (Compared to January 2024 thru June 2024)

District: 15 FIPS: 033



Filings by Division & Code

Division	Case Type Description	Code	Summary	Change	% Change	Absolute Change
Adult	Misdemeanor	CM	163	A	+23.5%	+31
Aduit	Show Cause	SC	129	▼	+11.2%	+13
	Civil Support	VS	111	▼	-20.1%	-28
	Other	OT	107	A	+27.4%	+23
	Felony	CF	85	A	+80.9%	+38
	Capias	CA	47	A	+46.9%	+15
	Family Abuse - Protective Order	FP	47	▼	-19.0%	-11
	Non-Family Abuse Protective Order	AP	7	A	+75.0%	+3
	Restricted License for Non-Support	SL	4	A	+300.0%	+3
	Remand Support	RS	3	▼	-40.0%	-2
	Violation of Protective Order	PV	3	▼	-25.0%	-1
	Bond Forfeiture	BF	1	A	-	+1
	Motion - Protective Order	MP	1	▼	-85.7%	-6
	Violation Family Abuse Protective Order	PS	0	▼	-100.0%	-1
	Total		708	A	12.4%	+78
Juvenile	Custody Visitation	CV	318	▼	-27.2%	-119
Javenne	Misdemeanor	DM	56	A	+180.0%	+36
	Traffic	T	41	A	+192.9%	+27
	Felony	DF	19	A	+137.5%	+11
	Non-Family Abuse Protective Order	AP	14	A	+250.0%	+10
	Paternity	PT	10	A	+100.0%	+5
	Truancy	TR	9	A	+28.6%	+2
	Show Cause	SC	7			-
	Remand Custody	RC	5	A	+150.0%	+3
	Voluntary Continuing Services and Support Agreen		5	A	+400.0%	+4
	Foster Care Review	FC	4	A	+33.3%	+1
	Temporary Detention Order	TD	4	A	+100.0%	+2
	Child In Need of Services	CS	3	▼	-76.9%	-10
	Remand Visitation	RV	3	A	+50.0%	+1
	Capias	CA	2	A	+100.0%	+1
	Emergency Custody Order	EC	2	\leftrightarrow		-
	Initial Foster Care	IF	2	A	+100.0%	+1
	Other	ОТ	2	\leftrightarrow		-
	Permanency Planning	PH	2	A	-	+2
	Abuse and Neglect	AN	1	\leftrightarrow		-
	Family Abuse - Protective Order	FP	1	A	-	+1
	Status	ST	1	▼	-66.7%	-2
	Civil Violation	CI	0	▼	-100.0%	-2
	Special Immigrant Juvenile Status	SI	0		-100.0%	-2
	Total		511	▼	-5.2%	-28
	GRAND TOTAL		1,219	A	4.3%	+50

Category	Summary	Change	% Change	Absolute Change
Adult Criminal	301	A	+25.9%	+62
Child Dependency	14	A	+133.3%	+8
Child in Need of Services/Supervision	13	▼	-43.5%	-10

^{*} Compared to same time period as previous year

^{**} Case Type Categories are defined in the 2017 Virginia Judicial Workload Assessment

The data reported reflect the case management system. The case types reported may not necessitate judicial involvement.

January 2025 thru June 2025 Filings (Compared to January 2024 thru June 2024)

Caroline
District: 15 FIPS: 033

Custody and Visitation	328	_	-25.8%	-114
Delinquency	83	A	+151.5%	+50
Juvenile Miscellaneous	1	▼	-66.7%	-2
New to Workload Study	0	▼	-100.0%	-4
Other	126	A	+27.3%	+27
Protective Orders	70	A	-4.1%	-3
Support	242	A	+3.9%	+9
Traffic	41	A	+192.9%	+27
GRAND TOTAL	1,219	A	4.3%	+50

^{*} Compared to same time period as previous year

^{**} Case Type Categories are defined in the 2017 Virginia Judicial Workload Assessment

January 2025 thru June 2025 Filings (Compared to January 2024 thru June 2024)

District: 15 FIPS: 057

Essex

2025 Overall GRAND TOTAL Distribution of Caseload Change* Percentage (%) of Caseload <u>2024</u> 65.9% 2025 +6 Adult 67% 67.0% Adult 236 3.5% ▲ +8 352 1.7% 33% -1.7% **▼** 34.1% 33.0% Juvenile 116 -2 Juvenile 2025 **GRAND TOTAL** 352 100% 1.7% ▲ +6 **GRAND TOTAL** 100% 100% 2024

Filings by Division & Code

Division	Case Type Description	Code	Summary	Change	% Change	Absolute Change
Adult	Misdemeanor	CM	59	▼	-7.8%	-5
Addit	Show Cause	SC	54	A	+31.7%	+13
	Other	OT	41	A	-18.0%	-9
	Civil Support	VS	38	A	+5.6%	+2
	Felony	CF	18	A	+5.9%	+1
	Family Abuse - Protective Order	FP	16	A	+77.8%	+7
	Capias	CA	9	A	+50.0%	+3
	Motion - Protective Order	MP	1	▼	-75.0%	-3
	Non-Family Abuse Protective Order	AP	0	▼	-100.0%	-1
	Total		236	A	3.5%	+8
Juvenile	Custody Visitation	CV	71	A	+39.2%	+20
Juvernie	Traffic	T	20	A	+42.9%	+6
	Misdemeanor	DM	9	▼	-47.1%	-8
	Status	ST	5	A	+150.0%	+3
	Paternity	PT	3	A	+50.0%	+1
	Child In Need of Services	CS	1	\Leftrightarrow		-
	Felony	DF	1	▼	-75.0%	-3
	Foster Care Review	FC	1	\Leftrightarrow		-
	Non-Family Abuse Protective Order	AP	1	A	-	+1
	Permanency Planning	PH	1	▼	-50.0%	-1
	Show Cause	SC	1	▼	-94.4%	-17
	Special Immigrant Juvenile Status	SI	1	A	-	+1
	Truancy	TR	1	A	-	+1
	Abuse and Neglect	AN	0	▼	-100.0%	-2
	Emergency Custody Order	EC	0	▼	-100.0%	-1
	Mental Commitment	MC	0	▼	-100.0%	-3
	Total		116	▼	-1.7%	-2
	GRAND TOTAL		352	A	1.7%	+6


Category Summary Change % Change Absolute Change Adult Criminal 124 A +6.0% +7 Child Dependency 2 Y -60.0% -3 Child in Need of Services/Supervision 2 A +100.0% +1 Custody and Visitation 74 A +39.6% +21 Delinquency 11 Y -71.8% -28 Juvenile Miscellaneous 5 A +150.0% +3 New to Workload Study 1 A - +1 Other 41 A -24.1% -13 Protective Orders 18 A +28.6% +4 Support 54 A +14.9% +7 Traffic 20 A +42.9% +6					
Child Dependency 2 ▼ -60.0% -3 Child in Need of Services/Supervision 2 ▲ +100.0% +1 Custody and Visitation 74 ▲ +39.6% +21 Delinquency 11 ▼ -71.8% -28 Juvenile Miscellaneous 5 ▲ +150.0% +3 New to Workload Study 1 ▲ - 41.0% -1 Other 41 ▲ -24.1% -13 Protective Orders 18 ▲ +28.6% +4 Support 54 ▲ +14.9% +7 Traffic 20 ▲ +42.9% +6	Category	Summary	Change	% Change	Absolute Change
Child in Need of Services/Supervision 2 ▲ +100.0% +1 Custody and Visitation 74 ▲ +39.6% +21 Delinquency 11 ▼ -71.8% -28 Juvenile Miscellaneous 5 ▲ +150.0% +3 New to Workload Study 1 ▲ -24.1% -1 Other 41 ▲ -24.1% -13 Protective Orders 18 ▲ +28.6% +4 Support 54 ▲ +14.9% +7 Traffic 20 ▲ +42.9% +6	Adult Criminal	124	A	+6.0%	+7
Custody and Visitation 74 ▲ +39.6% +21 Delinquency 11 ▼ -71.8% -28 Juvenile Miscellaneous 5 ▲ +150.0% +3 New to Workload Study 1 ▲ +1 +1 Other 41 ▲ -24.1% -13 Protective Orders 18 ▲ +28.6% +4 Support 54 ▲ +14.9% +7 Traffic 20 ▲ +42.9% +6	Child Dependency	2	▼	-60.0%	-3
Delinquency 11 ▼ -71.8% -28 Juvenile Miscellaneous 5 ▲ +150.0% +3 New to Workload Study 1 ▲ - +1 +1 Other 41 ▲ -24.1% -13 Protective Orders 18 ▲ +28.6% +4 Support 54 ▲ +14.9% +7 Traffic 20 ▲ +42.9% +6	Child in Need of Services/Supervision	2	A	+100.0%	+1
Juvenile Miscellaneous 5 ▲ +150.0% +3 New to Workload Study 1 ▲ -4.1% -1 Other 41 ▲ -24.1% -13 Protective Orders 18 ▲ +28.6% +4 Support 54 ▲ +14.9% +7 Traffic 20 ▲ +42.9% +6	Custody and Visitation	74	A	+39.6%	+21
New to Workload Study 1 ▲ - +1 Other 41 ▲ -24.1% -13 Protective Orders 18 ▲ +28.6% +4 Support 54 ▲ +14.9% +7 Traffic 20 ▲ +42.9% +6	Delinquency	11	▼	-71.8%	-28
Other 41 ▲ -24.1% -13 Protective Orders 18 ▲ +28.6% +4 Support 54 ▲ +14.9% +7 Traffic 20 ▲ +42.9% +6	Juvenile Miscellaneous	5	A	+150.0%	+3
Protective Orders 18 ▲ +28.6% +4 Support 54 ▲ +14.9% +7 Traffic 20 ▲ +42.9% +6	New to Workload Study	1	A	-	+1
Support 54 ▲ +14.9% +7 Traffic 20 ▲ +42.9% +6	Other	41	A	-24.1%	-13
Traffic 20 ▲ +42.9% +6	Protective Orders	18	A	+28.6%	+4
	Support	54	A	+14.9%	+7
GRAND TOTAL 352 ▲ 1.7% +6	Traffic	20	A	+42.9%	+6
	GRAND TOTAL	352	A	1.7%	+6

^{*} Compared to same time period as previous year

^{**} Case Type Categories are defined in the 2017 Virginia Judicial Workload Assessment

January 2025 thru June 2025 Filings (Compared to January 2024 thru June 2024)

Fredericksburg
District: 15 FIPS: 630



Filings by Division & Code

Division	Case Type Description	Code	Summary	Change	% Change	Absolute Change
Adult	Misdemeanor	CM	133	▼	-13.1%	-20
Aduit	Show Cause	SC	121	A	+44.0%	+37
	Civil Support	VS	118	A	+24.2%	+23
	Other	OT	106	▼	-3.6%	-2
	Family Abuse - Protective Order	FP	59	A	+11.3%	+(
	Felony	CF	41	▼	-37.9%	-25
	Capias	CA	37	A	+42.3%	+11
	Violation of Protective Order	PV	7	A	+16.7%	+ 1
	Motion - Protective Order	MP	6	▼	-25.0%	-2
	Non-Family Abuse Protective Order	AP	2	▼	-66.7%	-2
	Protective Order	PC	1	A	-	+1
	Restricted License for Non-Support	SL	1	A	_	+1
	Remand Support	RS	Ò	<u>-</u> ▼	-100.0%	-4
	Total		632	A	3.4%	+21
uvanila	Custody Visitation	CV	343	A	+18.7%	+54
uvenile	Misdemeanor	DM	106	A	+14.0%	+13
	Felony	DF	32	▼	-11.1%	-4
	Permanency Planning	PH	16	A	+14.3%	+2
	Foster Care Review	FC	15	▼	-46.4%	-13
	Initial Foster Care	IF	15	▼	-16.7%	-3
	Abuse and Neglect	AN	14	▼	-22.2%	-4
	Terminate Parental Rights	TP	14	▼	-6.7%	-1
	Mental Commitment	MC	13	▼	-18.8%	-3
	Paternity	PT	9	<u>.</u>	+28.6%	+2
	Traffic	T	9	<u> </u>	-73.5%	-25
	Special Immigrant Juvenile Status	SI	5	À	+25.0%	+1
	Civil Violation	CI	4	\Leftrightarrow	1 25.0 70	
	Entrustment	ET	4	A	+300.0%	+3
	Temporary Detention Order	TD	4	_	+100.0%	+2
	Emergency Custody Order	EC	3	~	-25.0%	-1
	Show Cause	SC	3	*	+200.0%	+2
	Status	ST	3	-	-66.7%	-6
		TR	3	↔	-00.7 70	-(
	Truancy Child In Need of Services	CS	2	▼	-60.0%	-3
	Motion - Protective Order	MP		↔	-00.076	-3
		RC	2		71 40/	-
	Remand Visitation	RV RV	2		-71.4% -71.4%	
	Remand Visitation Voluntary Continuing Services and Support		2	Y	-/1,4%	-5 +2
		-	2 1	A	-	+2
	Capias	CA	 	↔		-
	Emancipation	EP	1	A	-	+1
	Other	OT	1	_	-	+1
	Relief of Custody	CR	1		-66.7%	-2
	Family Abuse - Protective Order	FP	0		-100.0%	-1
	Non-Family Abuse Protective Order	AP	0	<u> </u>	-100.0%	-3
	Restoration of Parental Rights	RR	0	<u> </u>	-100.0%	-1
	Total		629		0.5%	+3
	GRAND TOTAL		1,261	A	1.9%	+24

The data reported reflect the case management system. The case types reported may not necessitate judicial involvement.

^{*} Compared to same time period as previous year

^{**} Case Type Categories are defined in the 2017 Virginia Judicial Workload Assessment

January 2025 thru June 2025 Filings (Compared to January 2024 thru June 2024)

Fredericksburg
District: 15 FIPS: 630

Filings by Major Case Category**				
Category	Summary	Change	% Change	Absolute Change
Adult Criminal	284	A	-9.0%	-28
Child Dependency	81	A	-16.5%	-16
Child in Need of Services/Supervision	5	▼	-37.5%	-3
Custody and Visitation	352	A	+18.9%	+56
Delinquency	142	A	+8.4%	+11
Juvenile Miscellaneous	4	A	-55.6%	-5
New to Workload Study	9	A	+12.5%	+1
Other	131	A	-13.2%	-20
Protective Orders	69	▼	-5.5%	-4
Support	175	A	+48.3%	+57
Traffic	9	▼	-73.5%	-25
GRAND TOTAL	1,261		1.9%	+24

^{*} Compared to same time period as previous year


^{**} Case Type Categories are defined in the 2017 Virginia Judicial Workload Assessment

Hanover

FIPS: 085

January 2025 thru June 2025 Filings (Compared to January 2024 thru June 2024)

District: 15



Filings by Division & Code

Division	Case Type Description	Code	Summary	Change	% Change	Absolute Change
A al. 14	Show Cause	SC	274	•	+75.6%	+118
Adult	Civil Support	VS	255	A	+8.5%	+20
	Misdemeanor	CM	244	A	+59.5%	+91
	Other	ОТ	177	▼	+28.3%	+39
	Felony	CF	121	A	+98.4%	+60
	Family Abuse - Protective Order	FP	119	A	+38.4%	+33
	Capias	CA	49	▼	+2.1%	+1
	Remand Support	RS	25	A	+2,400.0%	+24
	Violation of Protective Order	PV	20	A	+233.3%	+14
	Motion - Protective Order	MP	19	A	+375.0%	+15
	Non-Family Abuse Protective Order	AP	12	▼	-14.3%	-2
	Restricted License for Non-Support	SL	3	A	-	+3
	Protective Order	PC	2	_	_	+2
	Violation Family Abuse Protective Order	PS	0	▼	-100.0%	-1
	Total		1,320	A	46.2%	+417
luvonilo	Custody Visitation	CV	688	A	+6.2%	+40
Juvenile	Misdemeanor	DM	161	A	+91.7%	+77
	Traffic	Т	62	▼	-22.5%	-18
	Felony	DF	58	A	+152.2%	+35
	Remand Custody	RC	38	A	+660.0%	+33
	Remand Visitation	RV	34	A	+580.0%	+29
	Permanency Planning	PH	26	A	+23.8%	+5
	Abuse and Neglect	AN	14	A	+1,300.0%	+13
	Show Cause	SC	14		,	_
	Foster Care Review	FC	10	▼	-69.7%	-23
	Paternity	PT	10	A	+66.7%	+4
	Non-Family Abuse Protective Order	AP	8	▼	-27.3%	-3
	Status	ST	7	A	+250.0%	+5
	Truancy	TR	6	A	+500.0%	+5
	Initial Foster Care	IF	5	_	-28.6%	-2
	Child In Need of Services	CS	4	· ▼	-60.0%	-6
	Terminate Parental Rights	TP	4	\leftrightarrow	00.070	-
	Entrustment	ET	3	V	-40.0%	-2
	Temporary Detention Order	TD	3	<u>.</u>	+200.0%	+2
	Voluntary Continuing Services and Support Agreer		3	_	-50.0%	-3
	Child at Risk	RI	2	<u>.</u>	50.070	+2
	Other	OT	2	\leftrightarrow		-
	Capias	CA	1	V	-83.3%	-5
	Mental Commitment	MC	1	<u>.</u>	-	+1
	Emancipation	EP	Ó	<u> </u>	-100.0%	-1
	Family Abuse - Protective Order	FP	0	·	-100.0%	-2
	Motion - Protective Order	MP	0	· ·	-100.0%	-2 -1
	Relief of Custody	CR	0	· ·	-100.0%	-1
	Special Immigrant Juvenile Status	SI	0	Ť	-100.0%	-1
	Total	31	1,164	•	18.7%	+183
			·			
	GRAND TOTAL		2,484	A	31.8%	+600

^{*} Compared to same time period as previous year

^{**} Case Type Categories are defined in the 2017 Virginia Judicial Workload Assessment

The data reported reflect the case management system. The case types reported may not necessitate judicial involvement.

January 2025 thru June 2025 Filings (Compared to January 2024 thru June 2024)

Hanover
District: 15 FIPS: 085

Filings by Major Case Category**				
Category	Summary	Change	% Change	Absolute Change
Adult Criminal	575	A	+80.8%	+257
Child Dependency	67	A	-14.1%	-11
Child in Need of Services/Supervision	14	A	+27.3%	+3
Custody and Visitation	698	A	+6.7%	+44
Delinquency	230	A	+81.1%	+103
Juvenile Miscellaneous	7	A	+133.3%	+4
New to Workload Study	0	▼	-100.0%	-1
Other	280	A	+84.2%	+128
Protective Orders	158	A	+33.9%	+40
Support	393	A	+14.9%	+51
Traffic	62	▼	-22.5%	-18
GRAND TOTAL	2,484		31.8%	+600

^{*} Compared to same time period as previous year

^{**} Case Type Categories are defined in the 2017 Virginia Judicial Workload Assessment

January 2025 thru June 2025 Filings (Compared to January 2024 thru June 2024)

King GeorgeDistrict: 15 FIPS: 099

2025 Overall GRAND TOTAL Distribution of Caseload Change* Percentage (%) of Caseload 2025 <u>2024</u> -85 Adult 42% **763** Adult 319 -15.2% **▼** -57 44.3% 41.8% -10.0% 58% -5.9% **▼** -28 58.2% Juvenile 444 Juvenile 55.7% **GRAND TOTAL** 2025 763 100% -10.0% **▼** -85 **GRAND TOTAL** 100% 100% 2024

Filings by Division & Code

Division	Case Type Description	Code	Summary	Change	% Change	Absolute Change
Adult	Misdemeanor	CM	64	▼	-1.5%	-1
Aduit	Civil Support	VS	61	▼	-16.4%	-12
	Show Cause	SC	60	▼	-23.1%	-18
	Other	ОТ	43	▼	-20.4%	-11
	Family Abuse - Protective Order	FP	33	A	+37.5%	+9
	Capias	CA	21	A	+250.0%	+15
	Felony	CF	21	▼	-61.8%	-34
	Motion - Protective Order	MP	6	▼	-40.0%	-4
	Remand Support	RS	3	▼	-40.0%	-2
	Restricted License for Non-Support	SL	3	A	-	+3
	Violation of Protective Order	PV	3	A	+50.0%	+1
	Non-Family Abuse Protective Order	AP	1	▼	-75.0%	-3
	Total		319	▼	-15.2%	-57
Juvenile	Custody Visitation	CV	259	▼	-12.8%	-38
Juvernie	Misdemeanor	DM	86	A	+28.4%	+19
	Traffic	T	21	▼	-25.0%	-7
	Abuse and Neglect	AN	12	A	+20.0%	+2
	Child In Need of Services	CS	9	A	+50.0%	+3
	Civil Violation	CI	8	A	+60.0%	+3
	Paternity	PT	8	A	+33.3%	+2
	Truancy	TR	7	▼	-36.4%	-4
	Felony	DF	6	▼	-33.3%	-3
	Permanency Planning	PH	5	\leftrightarrow		-
	Voluntary Continuing Services and Support	Agreen VA	5	A	+66.7%	+2
	Remand Custody	RC	4	▼	-20.0%	-1
	Remand Visitation	RV	4	▼	-20.0%	-1
	Non-Family Abuse Protective Order	AP	2	A	-	+2
	Relief of Custody	CR	2	A	-	+2
	Show Cause	SC	2	A	+100.0%	+1
	Foster Care Review	FC	1	▼	-50.0%	-1
	Motion - Protective Order	MP	1	A	-	+1
	Other	ОТ	1	A	-	+1
	Terminate Parental Rights	TP	1	\Leftrightarrow		-
	Capias	CA	0	▼	-100.0%	-1
	Initial Foster Care	IF	0	▼	-100.0%	-4
	Special Immigrant Juvenile Status	SI	0	▼	-100.0%	-1
	Status	ST	0	▼	-100.0%	-5
	Total		444	▼	-5.9%	-28
	GRAND TOTAL		763	▼	-10.0%	-85

Category	Summary	Change	% Change	Absolute Change
Adult Criminal	143	A	-22.7%	-42
Child Dependency	26	A	+4.0%	+1
Child in Need of Services/Supervision	16	A	-5.9%	-1
Custody and Visitation	267	A	-11.9%	-36
Delinquency	94	▼	+20.5%	+16

^{*} Compared to same time period as previous year

^{**} Case Type Categories are defined in the 2017 Virginia Judicial Workload Assessment

The data reported reflect the case management system. The case types reported may not necessitate judicial involvement.

January 2025 thru June 2025 Filings (Compared to January 2024 thru June 2024)

King GeorgeDistrict: 15 FIPS: 099

Juvenile Miscellaneous	0	▼	-100.0%	-5
New to Workload Study	8	▼	+33.3%	+2
Other	55	A	-20.3%	-14
Protective Orders	43	A	+13.2%	+5
Support	90	A	-4.3%	-4
Traffic	21	▼	-25.0%	-7
GRAND TOTAL	763	▼	-10.0%	-85


^{*} Compared to same time period as previous year

 $^{^{\}star\star}$ Case Type Categories are defined in the 2017 Virginia Judicial Workload Assessment

January 2025 thru June 2025 Filings (Compared to January 2024 thru June 2024)

Lancaster

District: 15 FIPS: 103



Filings by Division & Code

Division	Case Type Description	Code	Summary	Change	% Change	Absolute Change
Adult	Show Cause	SC	39	A	+34.5%	+10
Adult	Misdemeanor	CM	32	A	+3.2%	+1
	Other	ОТ	25	▼	-24.2%	-8
	Civil Support	VS	18	▼	-45.5%	-15
	Family Abuse - Protective Order	FP	10	A	+25.0%	+2
	Felony	CF	10	▼	-9.1%	-1
	Capias	CA	6	▼	-50.0%	-6
	Motion - Protective Order	MP	2	\leftrightarrow		-
	Non-Family Abuse Protective Order	AP	1	▼	-75.0%	-3
	Criminal Support	CS	0	▼	-100.0%	-1
	Total	-	143	▼	-12.8%	-21
Juvenile	Custody Visitation	CV	44	▼	-15.4%	-8
Juvernie	Misdemeanor	DM	23	A	+21.1%	+4
	Abuse and Neglect	AN	10	A	-	+10
	Foster Care Review	FC	6	A	+500.0%	+5
	Traffic	T	5	\leftrightarrow		-
	Truancy	TR	3	▼	-75.0%	-9
	Violation of Protective Order	PV	3	A	-	+3
	Felony	DF	2	▼	-33.3%	-1
	Paternity	PT	2	A	+100.0%	+1
	Show Cause	SC	2	A	+100.0%	+1
	Status	ST	2	A	-	+2
	Temporary Detention Order	TD	2	A	-	+2
	Child In Need of Services	CS	1	▼	-87.5%	-7
	Initial Foster Care	IF	1	A	-	+1
	Non-Family Abuse Protective Order	AP	0	▼	-100.0%	-1
	Remand Custody	RC	0	▼	-100.0%	-1
	Remand Visitation	RV	0	▼	-100.0%	-1
	Terminate Parental Rights	TP	0	▼	-100.0%	-1
	Total		106		0.0%	0
	GRAND TOTAL		249	▼	-7.8%	-21

Category	Summary	Change	% Change	Absolute Change
Adult Criminal	65	▼	-8.5%	-6
Child Dependency	17	A	+750.0%	+15
Child in Need of Services/Supervision	4	▼	-81.0%	-17
Custody and Visitation	46	A	-13.2%	-7
Delinquency	30	A	+36.4%	+8
Juvenile Miscellaneous	2	A	-	+2
Other	27	_	-22.9%	-8
Protective Orders	13	▼	-13.3%	-2
Support	40	▼	-13.0%	-6
Traffic	5	\leftrightarrow		0
GRAND TOTAL	249	▼	-7.8%	-21

^{*} Compared to same time period as previous year

^{**} Case Type Categories are defined in the 2017 Virginia Judicial Workload Assessment

The data reported reflect the case management system. The case types reported may not necessitate judicial involvement.

January 2025 thru June 2025 Filings (Compared to January 2024 thru June 2024)

Lancaster
District: 15 FIPS: 103

^{*} Compared to same time period as previous year

January 2025 thru June 2025 Filings (Compared to January 2024 thru June 2024)

Northumberland
District: 15 FIPS: 133

2025 Overall GRAND TOTAL Distribution of Caseload Change* Percentage (%) of Caseload <u>2024</u> 52.7% 2025 -30 Adult Adult 64% 160 8.8% 🛦 +13 64.3% -10.8% Juvenile 36% -32.6% **T** -43 47.3% 89 Juvenile <u>35.7%</u> **GRAND TOTAL GRAND TOTAL** 2025 249 100% -10.8% **▼** -30 100% 100% 2024

Filings by Division & Code

Division	Case Type Description	Code	Summary	Change	% Change	Absolute Change
Adult	Show Cause	SC	36	A	+63.6%	+14
Addit	Misdemeanor	CM	29	▼	-34.1%	-15
	Other	OT	27	A	-6.9%	-2
	Civil Support	VS	21	▼	-16.0%	-4
	Violation of Protective Order	PV	21	A	+2,000.0%	+20
	Family Abuse - Protective Order	FP	13	\Leftrightarrow		-
	Felony	CF	8	A	+100.0%	+4
	Capias	CA	3	▼	-57.1%	-4
	Non-Family Abuse Protective Order	AP	2	A	+100.0%	+1
	Motion - Protective Order	MP	0	▼	-100.0%	-1
	Total		160	A	8.8%	+13
Juvenile	Custody Visitation	CV	58	▼	-18.3%	-13
Juvernie	Misdemeanor	DM	13	▼	-18.8%	-3
	Traffic	Т	5	▼	-28.6%	-2
	Felony	DF	3	▼	-76.9%	-10
	Foster Care Review	FC	3	A	+50.0%	+1
	Child In Need of Services	CS	2	▼	-75.0%	-6
	Truancy	TR	2	▼	-83.3%	-10
	Emergency Custody Order	EC	1	A	-	+1
	Permanency Planning	PH	1	A	-	+1
	Terminate Parental Rights	TP	1	A	-	+1
	Non-Family Abuse Protective Order	AP	0	▼	-100.0%	-1
	Show Cause	SC	0	▼	-100.0%	-1
	Temporary Detention Order	TD	0	▼	-100.0%	-1
	Total		89	▼	-32.6%	-43
	GRAND TOTAL		249	▼	-10.8%	-30

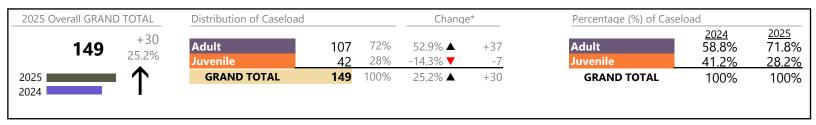
Summary	Change	% Change	Absolute Change
79	A	+14.5%	+10
5	A	+150.0%	+3
4	▼	-80.0%	-16
58	▼	-18.3%	-13
16	▼	-46.7%	-14
28	A	-6.7%	-2
15	▼	-6.3%	-1
39	A	+14.7%	+5
5	▼	-28.6%	-2
249	▼	-10.8%	-30
	79 5 4 58 16 28 15 39	79 5 4 79 5 4 79 5 4 79 7 5 7 7 7 7 7 7 7 7 7 7 7 7 7 7 7 7	79

^{*} Compared to same time period as previous year

^{**} Case Type Categories are defined in the 2017 Virginia Judicial Workload Assessment

January 2025 thru June 2025 Filings (Compared to January 2024 thru June 2024)

Richmond County
District: 15 FIPS: 159



Filings by Division & Code

Division	Case Type Description	Code	Summary	Change	% Change	Absolute Change
Adult	Misdemeanor	CM	30	A	+50.0%	+10
Adult	Show Cause	SC	21	A	+110.0%	+11
	Other	OT	18	A	+38.5%	+5
	Civil Support	VS	15	A	+150.0%	+9
	Felony	CF	9	A	+200.0%	+6
	Family Abuse - Protective Order	FP	7	▼	-12.5%	-1
	Capias	CA	6	▼	-25.0%	-2
	Protective Order	PC	1	A	-	+1
	Non-Family Abuse Protective Order	AP	0	▼	-100.0%	-1
	Restricted License for Non-Support	SL	0	▼	-100.0%	-1
	Total		107	A	52.9%	+37
Juvenile	Custody Visitation	CV	25	A	+31.6%	+6
Juvenne	Misdemeanor	DM	5	▼	-58.3%	-7
	Show Cause	SC	4	\leftrightarrow	+33.3%	+1
	Traffic	T	3	▼	-66.7%	-6
	Paternity	PT	2	A	-	+2
	Status	ST	2		+100.0%	+1
	Truancy	TR	1	▼	-50.0%	-1
	Abuse and Neglect	AN	0	▼	-100.0%	-1
	Child In Need of Services	CS	0	▼	-100.0%	-2
	Total		42	▼	-14.3%	-7
GRAND TOTAL			149		25.2%	+30

Summary 56	Change	% Change	Absolute Change
56			
30	A	+51.4%	+19
0	▼	-100.0%	-1
1	▼	-80.0%	-4
27	A	+42.1%	+8
9	A	-35.7%	-5
2	A	+100.0%	+1
18	A	+38.5%	+5
7	▼	-22.2%	-2
26	A	+136.4%	+15
3	▼	-66.7%	-6
149	A	25.2%	+30
	0 1 27 9 2 18 7 26 3	0	0

^{*} Compared to same time period as previous year

^{**} Case Type Categories are defined in the 2017 Virginia Judicial Workload Assessment

SpotsylvaniaDistrict: 15 FIPS: 177

January 2025 thru June 2025 Filings (Compared to January 2024 thru June 2024)

2025 Overall GRAND TOTAL Distribution of Caseload Change* Percentage (%) of Caseload 2025 <u>2024</u> +238 54% 4,724 Adult 2,563 13.5% ▲ +304 Adult 50.4% 54.3% 5.3% Juvenile 46% -3.0% **T** Juvenile 2,161 -66 49.6% <u>45.7%</u> **GRAND TOTAL** 4,724 100% 5.3% ▲ +238 **GRAND TOTAL** 100% 100% 2024

Filings by Division & Code

Division	Case Type Description	Code	Summary	Change	% Change	Absolute Change
Adult	Show Cause	SC	572	A	+12.6%	+64
Addit	Civil Support	VS	519	▼	-4.1%	-22
	Misdemeanor	CM	460	A	+23.3%	+87
	Other	OT	356	A	+11.3%	+36
	Felony	CF	210	A	+32.9%	+52
	Family Abuse - Protective Order	FP	208	A	+23.8%	+40
	Capias	CA	137	A	+104.5%	+70
	Motion - Protective Order	MP	42	▼	-16.0%	-8
	Remand Support	RS	28	▼	-45.1%	-23
	Non-Family Abuse Protective Order	AP	17	A	+13.3%	+2
	Violation of Protective Order	PV	8	A	+166.7%	+5
	Protective Order	PC	2	A	-	+2
	Restricted License for Non-Support	SL	2	▼	-50.0%	-2
	Criminal Support	CS	1	\leftrightarrow		-
	Violation Family Abuse Protective Order	PS	1		_	+1
1	Total		2,563	A	13.5%	+304
Juvenile	Custody Visitation	CV	1,356	▼	-9.5%	-143
Javenne	Misdemeanor	DM	192	A	+6.7%	+12
	Felony	DF	136	A	+91.5%	+65
	Traffic	T	64	A	+88.2%	+30
	Paternity	PT	50	▼	-19.4%	-12
	Remand Custody	RC	44	▼	-39.7%	-29
	Remand Visitation	RV	43	▼	-40.3%	-29
	Foster Care Review	FC	39	A	+44.4%	+12
	Truancy	TR	33	A	+32.0%	+8
	Special Immigrant Juvenile Status	SI	26	A	+550.0%	+22
	Abuse and Neglect	AN	25	A	+31.6%	+6
	Show Cause	SC	21	▼	+16.7%	+3
	Permanency Planning	PH	18	▼	-25.0%	-6
	Initial Foster Care	IF	17	A	+112.5%	+9
	Voluntary Continuing Services and Support Agreer	r VA	15	▼	-11.8%	-2
	Child In Need of Services	CS	14	▼	-33.3%	-7
	Non-Family Abuse Protective Order	AP	13	▼	-45.8%	-11
	Status	ST	11	A	+37.5%	+3
	Motion - Protective Order	MP	10	A	+900.0%	+9
	Child at Risk	RI	8	A	+33.3%	+2
	Temporary Detention Order	TD	7	A	+16.7%	+1
	Other	ОТ	6	▼	-33.3%	-3
	Emergency Custody Order	EC	5	A	+25.0%	+1
	Relief of Custody	CR	3	V	-25.0%	-1
	Violation Family Abuse Protective Order	PS	2	\Leftrightarrow		_
	Capias	CA	1	A	-	+1
	Entrustment	ET	1	_	_	+1
	Terminate Parental Rights	TP	1	<u></u>	-88.9%	-8
	Total		2,161	▼	-3.0%	-66
	GRAND TOTAL		4,724	A	5.3%	+238

The data reported reflect the case management system. The case types reported may not necessitate judicial involvement.

7/16/2025 10:09:40AM

^{*} Compared to same time period as previous year

^{**} Case Type Categories are defined in the 2017 Virginia Judicial Workload Assessment

January 2025 thru June 2025 Filings (Compared to January 2024 thru June 2024)

SpotsylvaniaDistrict: 15 FIPS: 177

Filings by Major Case Category**				
Category	Summary	Change	% Change	Absolute Change
Adult Criminal	1,015	A	+28.5%	+225
Child Dependency	127	A	+11.4%	+13
Child in Need of Services/Supervision	47	\blacksquare		0
Custody and Visitation	1,406	▼	-9.9%	-155
Delinquency	352	A	+30.4%	+82
Juvenile Miscellaneous	11	A	+37.5%	+3
New to Workload Study	26	A	+550.0%	+22
Other	489	A	-8.6%	-46
Protective Orders	290	A	+12.4%	+32
Support	897	▼	+3.7%	+32
Traffic	64	A	+88.2%	+30
GRAND TOTAL	4,724	A	5.3%	+238

^{*} Compared to same time period as previous year

 $^{^{\}star\star}$ Case Type Categories are defined in the 2017 Virginia Judicial Workload Assessment

Stafford

January 2025 thru June 2025 Filings (Compared to January 2024 thru June 2024)

District: 15 FIPS: 179

2025 Overall GRAND TOTAL Distribution of Caseload Change* Percentage (%) of Caseload 2025 <u>2024</u> -127 Adult 50% Adult 4,441 2,223 0.3% +6 48.5% 50.1% -2.8% 50% -5.7% **T** -133 51.5% <u>49.9%</u> Juvenile 2,218 Juvenile 2025 **GRAND TOTAL** 4,441 100% -2.8% **T** -127 **GRAND TOTAL** 100% 100% 2024

Filings by Division & Code

Division	Case Type Description	Code	Summary	Change	% Change	Absolute Change
Adult	Civil Support	VS	472	A	+4.9%	+22
Aduit	Misdemeanor	CM	468	▼	-3.7%	-18
	Other	OT	410	A	+0.5%	+2
	Show Cause	SC	355	A	+12.3%	+39
	Family Abuse - Protective Order	FP	165	A	+18.7%	+26
	Capias	CA	160	A	+13.5%	+19
	Felony	CF	141	▼	-38.7%	-89
	Motion - Protective Order	MP	18	A	+200.0%	+12
	Remand Support	RS	11	▼	-21.4%	-3
	Non-Family Abuse Protective Order	AP	9	▼	-47.1%	-8
	Violation of Protective Order	PV	4	A	+33.3%	+1
	Restricted License for Non-Support	SL	3	A	-	+3
	Criminal Support	CS	2	▼	-33.3%	-1
	Protective Order	PC	2	A	-	+2
	Violation Family Abuse Protective Order	PS	2	\Leftrightarrow		-
	Emergency Custody Order	EC	11	▼	-50.0%	-1
	Total		2,223	A	0.3%	+6
Juvenile	Custody Visitation	CV	1,245	▼	-5.0%	-65
Juvernie	Misdemeanor	DM	404	A	+45.3%	+126
	Traffic	T	102	A	+4.1%	+4
	Paternity	PT	101	▼	-61.0%	-158
	Felony	DF	97	▼	-4.0%	-4
	Permanency Planning	PH	34	A	+30.8%	+8
	Foster Care Review	FC	33	A	+17.9%	+5
	Status	ST	26	▼	-27.8%	-10
	Capias	CA	21	A	+162.5%	+13
	Non-Family Abuse Protective Order	AP	20	A	+100.0%	+10
	Abuse and Neglect	AN	18	A	+50.0%	+6
	Special Immigrant Juvenile Status	SI	17	▼	-45.2%	-14
	Terminate Parental Rights	TP	14	▼	-17.6%	-3
	Child In Need of Services	CS	12	\leftrightarrow		-
	Show Cause	SC	12	▼	-53.8%	-14
	Other	OT	11	▼	-45.0%	-9
	Temporary Detention Order	TD	11	A	+10.0%	+1
	Remand Custody	RC	10	A	+66.7%	+4
	Remand Visitation	RV	10	A	+66.7%	+4
	Voluntary Continuing Services and Supp	oort Agreen VA	5	A	-	+5
	Family Abuse - Protective Order	FP	4	A	-	+4
	Emergency Custody Order	EC	3	▼	-50.0%	-3
	Initial Foster Care	IF	3	▼	-66.7%	-6
	Civil Violation	CI	2	▼	-91.7%	-22
	Truancy	TR	2	▼	-86.7%	-13
	Entrustment	ET	1	A	-	+1
	Child at Risk	RI	Ö	▼	-100.0%	-1
	Motion - Protective Order	MP	Ö	▼	-100.0%	-1
	Relief of Custody	CR	0	V	-100.0%	-1
	Total		2,218	▼	-5.7%	-133
	GRAND TOTAL		4,441	▼	-2.8%	-127

^{*} Compared to same time period as previous year

7/16/2025 10:09:40AM

^{**} Case Type Categories are defined in the 2017 Virginia Judicial Workload Assessment

The data reported reflect the case management system. The case types reported may not necessitate judicial involvement.

January 2025 thru June 2025 Filings (Compared to January 2024 thru June 2024)

Stafford District: 15 FIPS: 179

Filings by Major Case Category**				
Category	Summary	Change	% Change	Absolute Change
Adult Criminal	983	A	-9.6%	-104
Child Dependency	108	A	+14.9%	+14
Child in Need of Services/Supervision	15	▼	-48.3%	-14
Custody and Visitation	1,346	▼	-14.2%	-223
Delinquency	533	A	+29.7%	+122
Juvenile Miscellaneous	26	▼	-27.8%	-10
New to Workload Study	19	▼	-65.5%	-36
Other	467	A	-1.1%	-5
Protective Orders	216	A	+24.9%	+43
Support	626	A	+15.1%	+82
Traffic	102	A	+4.1%	+4
GRAND TOTAL	4,441	▼	-2.8%	-127


^{*} Compared to same time period as previous year

^{**} Case Type Categories are defined in the 2017 Virginia Judicial Workload Assessment

Westmoreland

January 2025 thru June 2025 Filings (Compared to January 2024 thru June 2024)

District: 15 FIPS: 193



Filings by Division & Code

Division	Case Type Description	Code	Summary	Change	% Change	Absolute Change
	Show Cause	SC	87	A	+24.3%	+17
Adult	Misdemeanor	CM	59	<u> </u>	-23.4%	-18
	Civil Support	VS	55	▼	-25.7%	-19
	Other	ОТ	42	▼	-47.5%	-38
	Capias	CA	18	<u> </u>	+80.0%	+8
	Family Abuse - Protective Order	FP	16	▼	-57.9%	-22
	Felony	CF	11	▼	-54.2%	-13
	Motion - Protective Order	MP	8	A	+100.0%	+4
	Non-Family Abuse Protective Order	AP	2	▼	-33.3%	-1
	Remand Support	RS	1	▼	-66.7%	-2
	Restricted License for Non-Support	SL	1	\leftrightarrow		-
	Total	-	300	▼	-21.9%	-84
Juvenile	Custody Visitation	CV	234	▼	-15.5%	-43
Juvenne	Misdemeanor	DM	21	▼	-40.0%	-14
	Traffic	T	15	A	+7.1%	+1
	Felony	DF	10	A	+42.9%	+3
	Child In Need of Services	CS	9	▼	-50.0%	-9
	Civil Violation	CI	9	A	+800.0%	+8
	Status	ST	9	A	-	+9
	Truancy	TR	9	A	+80.0%	+4
	Permanency Planning	PH	7	A	+40.0%	+2
	Foster Care Review	FC	5	▼	-16.7%	-1
	Paternity	PT	5	▼	-50.0%	-5
	Abuse and Neglect	AN	4	A	+100.0%	+2
	Motion - Protective Order	MP	4	A	-	+4
	Show Cause	SC	3	▼	-25.0%	-1
	Temporary Detention Order	TD	3	A	+200.0%	+2
	Emergency Custody Order	EC	2	A	+100.0%	+1
	Non-Family Abuse Protective Order	AP	2	\leftrightarrow		_
	Child at Risk	RI	1	▼	-85.7%	-6
	Family Abuse - Protective Order	FP	1	A	-	+1
	Other	ОТ	1	▼	-50.0%	-1
	Terminate Parental Rights	TP	1	A	-	+1
	Initial Foster Care	IF	0	▼	-100.0%	-1
	Remand Custody	RC	0	▼	-100.0%	-8
	Remand Visitation	RV	0	<u> </u>	-100.0%	-8
	Voluntary Continuing Services and Suppor	t Agreen VA	0	<u> </u>	-100.0%	-1
	Total		355	V	-14.5%	-60
	GRAND TOTAL		655	▼	-18.0%	-144

Category	Summary	Change	% Change	Absolute Change
Adult Criminal	143	A	-9.5%	-15
Child Dependency	18	A	-18.2%	-4
Child in Need of Services/Supervision	18	A	-21.7%	-5
Custody and Visitation	239	▼	-16.7%	-48
Delinquency	34	▼	-26.1%	-12

^{*} Compared to same time period as previous year

^{**} Case Type Categories are defined in the 2017 Virginia Judicial Workload Assessment

The data reported reflect the case management system. The case types reported may not necessitate judicial involvement.

January 2025 thru June 2025 Filings (Compared to January 2024 thru June 2024)

Westmoreland
District: 15 FIPS: 193

Juvenile Miscellaneous	9	A	-	+9
New to Workload Study	9	A	+800.0%	+8
Other	49	▼	-52.4%	-54
Protective Orders	33	A	-29.8%	-14
Support	88	_	-10.2%	-10
Traffic	15	A	+7.1%	+1
GRAND TOTAL	655	▼	-18.0%	-144

^{*} Compared to same time period as previous year

 $^{^{\}star\star}$ Case Type Categories are defined in the 2017 Virginia Judicial Workload Assessment

Albemarle

FIPS: 003

District: 16

January 2025 thru June 2025 Filings (Compared to January 2024 thru June 2024)

2025 Overall GRAND TOTAL Distribution of Caseload Change* Percentage (%) of Caseload <u>2024</u> 49.9% 2025 +135 Adult Adult 48% 3.4% ▲ 1,988 955 +31 48.0% 7.3% 52% 11.2% +104 52.0% Juvenile 1,033 Juvenile 50.1% **GRAND TOTAL GRAND TOTAL** 1,988 100% 7.3% 🔺 +135 100% 100% 2024

Filings by Division & Code

Division	Case Type Description	Code	Summary	Change	% Change	Absolute Change
Adult	Show Cause	SC	238	A	+7.7%	+17
Aduit	Misdemeanor	CM	181	▼	-11.3%	-23
	Civil Support	VS	157	A	+40.2%	+45
	Other	ОТ	135	▼	-25.8%	-47
	Family Abuse - Protective Order	FP	54	▼	-22.9%	-16
	Capias	CA	49	▼	+48.5%	+16
	Felony	CF	46	▼	-13.2%	-7
	Remand Support	RS	45	A	+2,150.0%	+43
	Motion - Protective Order	MP	30	A	+87.5%	+14
	Violation of Protective Order	PV	15	A	+15.4%	+2
	Non-Family Abuse Protective Order	AP	4	▼	-76.5%	-13
	Violation Family Abuse Protective Order	PS	1	\leftrightarrow		_
	Total		955		3.4%	+31
Juvenile	Custody Visitation	CV	515	A	+16.8%	+74
Javenne	Misdemeanor	DM	69	▼	-12.7%	-10
	Traffic	T	58	▼	-14.7%	-10
	Permanency Planning	PH	56	A	+64.7%	+22
	Remand Custody	RC	49	A	+880.0%	+44
	Remand Visitation	RV	49	A	+880.0%	+44
	Abuse and Neglect	AN	37	▼	-26.0%	-13
	Special Immigrant Juvenile Status	SI	29	A	+31.8%	+7
	Motion - Protective Order	MP	28	▼	-12.5%	-4
	Foster Care Review	FC	27	▼	-3.6%	-1
	Terminate Parental Rights	TP	26	A	+160.0%	+16
	Felony	DF	20	▼	-25.9%	-7
	Initial Foster Care	IF	18	▼	-21.7%	-5
	Paternity	PT	15	▼	-21.1%	-4
	Relief of Custody	CR	8	A	+100.0%	+4
	Status	ST	8	A	+14.3%	+1
	Child In Need of Services	CS	5	▼	-58.3%	-7
	Non-Family Abuse Protective Order	AP	4	▼	-76.5%	-13
	Truancy	TR	3	▼	-82.4%	-14
	Emergency Custody Order	EC	2	▼	-50.0%	-2
	Show Cause	SC	2	\leftrightarrow		-
	Civil Violation	CI	1	\leftrightarrow		-
	Family Abuse - Protective Order	FP	1	▼	-75.0%	-3
	Other	ОТ	1	▼	-80.0%	-4
	Temporary Detention Order	TD	1	▼	-90.9%	-10
	Voluntary Continuing Services and Support A	-	1	↔	100.00/	-
	Restoration of Parental Rights	RR	0	<u> </u>	-100.0%	-1
	Total		1,033		11.2%	+104
	GRAND TOTAL		1,988	A	7.3%	+135

Category	Summary	Change	% Change	Absolute Change
Adult Criminal	404	A	-10.2%	-46
Child Dependency	173	A	+15.3%	+23

^{*} Compared to same time period as previous year

^{**} Case Type Categories are defined in the 2017 Virginia Judicial Workload Assessment

The data reported reflect the case management system. The case types reported may not necessitate judicial involvement.

January 2025 thru June 2025 Filings (Compared to January 2024 thru June 2024)

Albemarle
District: 16 FIPS: 003

Child in Need of Services/Supervision	8	▼	-72.4%	-21
Custody and Visitation	530	▼	+15.2%	+70
Delinquency	91	▼	-15.7%	-17
Juvenile Miscellaneous	8	A	+14.3%	+1
New to Workload Study	30	A	+30.4%	+7
Other	282	A	+31.2%	+67
Protective Orders	121	▼	-22.4%	-35
Support	283	A	+51.3%	+96
Traffic	58	▼	-14.7%	-10
GRAND TOTAL	1,988	A	7.3%	+135

The data reported reflect the case management system. The case types reported may not necessitate judicial involvement.


^{*} Compared to same time period as previous year

 $^{^{\}star\star}$ Case Type Categories are defined in the 2017 Virginia Judicial Workload Assessment

Charlottesville

January 2025 thru June 2025 Filings (Compared to January 2024 thru June 2024)

District: 16 FIPS: 540



Filings by Division & Code

Division	Case Type Description	Code	Summary	Change	% Change	Absolute Change
Adult	Show Cause	SC	164	▼	-6.3%	-11
Aduit	Other	ОТ	119	A	+11.2%	+12
	Misdemeanor	CM	101	▼	-15.1%	-18
	Civil Support	VS	75	A	+15.4%	+10
	Felony	CF	52	A	+67.7%	+21
	Capias	CA	26	▼	-45.8%	-22
	Family Abuse - Protective Order	FP	20	▼	-16.7%	-4
	Remand Support	RS	9	A	+800.0%	+8
	Violation of Protective Order	PV	8	▼	-11.1%	-1
	Non-Family Abuse Protective Order	AP	5	A	+400.0%	+4
	Motion - Protective Order	MP	3	▼	-57.1%	-4
	Total		582	▼	-0.9%	-5
Juvenile	Custody Visitation	CV	151	A	+34.8%	+39
Juvernie	Permanency Planning	PH	50	A	+257.1%	+36
	Abuse and Neglect	AN	29	▼	-6.5%	-2
	Terminate Parental Rights	TP	25	A	-	+25
	Foster Care Review	FC	24	A	+50.0%	+8
	Initial Foster Care	IF	23	▼	-11.5%	-3
	Misdemeanor	DM	23	▼	-30.3%	-10
	Traffic	Т	15	▼	-11.8%	-2
	Felony	DF	13	▼	-38.1%	-8
	Remand Custody	RC	11	A	-	+11
	Remand Visitation	RV	11	A	_	+11
	Emergency Custody Order	EC	9	A	-	+9
	Temporary Detention Order	TD	7	A	+133.3%	+4
	Truancy	TR	7	A	+600.0%	+6
	Paternity	PT	5	A	+25.0%	+1
	Voluntary Continuing Services and Support Ag	reen VA	5	A	+150.0%	+3
	Entrustment	ET	3	A	_	+3
	Motion - Protective Order	MP	3	\leftrightarrow		_
	Non-Family Abuse Protective Order	AP	3	A	+50.0%	+1
	Other	ОТ	3	_		_
	Show Cause	SC	3	\Leftrightarrow		-
	Child In Need of Services	CS	2	\leftrightarrow		-
	Special Immigrant Juvenile Status	SI	2	~	-60.0%	-3
	Status	ST	1	\Leftrightarrow	00.070	-
	Family Abuse - Protective Order	FP	Ó	V	-100.0%	-2
	Total		428	A	42.2%	+127
	GRAND TOTAL		1,010		13.7%	+122

Category	Summary	Change	% Change	Absolute Change
Adult Criminal	235	▼	-16.4%	-46
Child Dependency	159	A	+78.7%	+70
Child in Need of Services/Supervision	9	A	+200.0%	+6
Custody and Visitation	156	A	+34.5%	+40
Delinquency	39	▼	-31.6%	-18

^{*} Compared to same time period as previous year

^{**} Case Type Categories are defined in the 2017 Virginia Judicial Workload Assessment

The data reported reflect the case management system. The case types reported may not necessitate judicial involvement.

CPSS - JCMS CASELOAD STATISTICS OF THE JUVENILE & DOMESTIC RELATIONS DISTRICT COURTS
January 2025 thru June 2025 Filings (Compared to January 2024 thru June 2024)

Charlottesville
District: 16 FIPS: 540


★ +49.6% ★ -12.8% ★ +15.1% ▼ -11.8%	-5 +25
-12.8%	-5
+49.6%	1 30
. 40.00	+56
-60.0%	-3
-50.0%	-1
	▼ -50.0% ▼ -60.0% ▲ +49.6%

^{*} Compared to same time period as previous year

^{**} Case Type Categories are defined in the 2017 Virginia Judicial Workload Assessment

January 2025 thru June 2025 Filings (Compared to January 2024 thru June 2024)

CulpeperDistrict: 16 FIPS: 047



Filings by Division & Code

Division	Case Type Description	Code	Summary	Change	% Change	Absolute Change
	Show Cause	SC	284	Change ▲	+7.2%	+19
Adult	Civil Support	VS	160	*	-10.1%	-18
	Misdemeanor	CM	156	Ă	+6.8%	+10
	Other	ОТ	96	-	+2.1%	+2
	Felony	CF	90	·	+104.5%	+46
	Family Abuse - Protective Order	FP	67	_	+34.0%	+17
	Capias	CA	45	_	-25.0%	-15
	Motion - Protective Order	MP	11	-	-62.1%	-18
	Remand Support	RS	9	\leftrightarrow	02.170	-
	Non-Family Abuse Protective Order	AP	5	\leftrightarrow		_
	Violation of Protective Order	PV	4	▼	-20.0%	-1
	Restricted License for Non-Support	SL	3	· ·	-40.0%	-2
	Total		930	A	4.5%	+40
Juvenile	Custody Visitation	CV	464	▼	-9.2%	-47
Juvenne	Misdemeanor	DM	65	▼	-45.4%	-54
	Traffic	Т	33	▼	-28.3%	-13
	Special Immigrant Juvenile Status	SI	21	▼	-22.2%	-6
	Felony	DF	15	▼	-61.5%	-24
	Remand Custody	RC	15	A	+25.0%	+3
	Remand Visitation	RV	15	A	+25.0%	+3
	Show Cause	SC	15	▼	-11.8%	-2
	Permanency Planning	PH	10	A	+11.1%	+1
	Child In Need of Services	CS	9	▼	-52.6%	-10
	Non-Family Abuse Protective Order	AP	8	A	+33.3%	+2
	Abuse and Neglect	AN	6	\leftrightarrow		-
	Motion - Protective Order	MP	6	A	+200.0%	+4
	Child at Risk	RI	5	▼	-37.5%	-3
	Foster Care Review	FC	3	A	+50.0%	+1
	Initial Foster Care	IF	3	A	+50.0%	+1
	Other	OT	3	A	-	+3
	Paternity	PT	3	▼	-75.0%	-9
	Entrustment	ET	2	A	+100.0%	+1
	Temporary Detention Order	TD	2	▼	-71.4%	-5
	Truancy	TR	2	▼	-33.3%	-1
	Capias	CA	1	\leftrightarrow		-
	Civil Violation	CI	1	▼	-83.3%	-5
	Status	ST	1	A		-
	Voluntary Continuing Services and Support Agree		1	\leftrightarrow		-
	Emergency Custody Order	EC	0	▼	-100.0%	-1
	Family Abuse - Protective Order	FP	0	▼	-100.0%	-1
	Terminate Parental Rights	TP	0		-100.0%	-2
	Total		709	▼	-18.8%	-164
	GRAND TOTAL		1,639	▼	-7.0%	-124

^{*} Compared to same time period as previous year

^{**} Case Type Categories are defined in the 2017 Virginia Judicial Workload Assessment

January 2025 thru June 2025 Filings (Compared to January 2024 thru June 2024)

CulpeperDistrict: 16 FIPS: 047

Filings by Major Case Category**				
Category	Summary	Change	% Change	Absolute Change
Adult Criminal	442	A	+3.3%	+14
Child Dependency	30	A	-3.2%	-1
Child in Need of Services/Supervision	23	▼	-32.4%	-11
Custody and Visitation	467	▼ /	-10.7%	-56
Delinquency	84	▼	-48.8%	-80
Juvenile Miscellaneous	1			0
New to Workload Study	22	▼	-33.3%	-11
Other	140	A	+3.7%	+5
Protective Orders	97	A	+4.3%	+4
Support	300	A	+9.1%	+25
Traffic	33	▼	-28.3%	-13
GRAND TOTAL	1,639	▼	-7.0%	-124


^{*} Compared to same time period as previous year

^{**} Case Type Categories are defined in the 2017 Virginia Judicial Workload Assessment

Fluvanna

January 2025 thru June 2025 Filings (Compared to January 2024 thru June 2024)

District: 16 FIPS: 065



Filings by Division & Code

Filings by Divisio						
Division	Case Type Description	Code	Summary	Change	% Change	Absolute Change
Adult	Show Cause	SC	88	▼	-16.2%	-17
Addit	Civil Support	VS	47	▼	-16.1%	-9
	Other	ОТ	43	▼	-21.8%	-12
	Misdemeanor	CM	42	▼	-14.3%	-7
	Capias	CA	20	A	+100.0%	+10
	Family Abuse - Protective Order	FP	20	▼	-4.8%	-1
	Remand Support	RS	17	\leftrightarrow		-
	Felony	CF	13	▼	-66.7%	-26
	Motion - Protective Order	MP	3	▼	-57.1%	-4
	Non-Family Abuse Protective Order	AP	2	A	+100.0%	+1
	Violation of Protective Order	PV	1	▼	-50.0%	-1
	Bond Forfeiture	BF	0		-100.0%	-1
	Total		296	▼	-18.5%	-67
Juvenile	Custody Visitation	CV	215	A	+35.2%	+56
Juvernie	Misdemeanor	DM	12	▼	-62.5%	-20
	Remand Custody	RC	12	▼	-20.0%	-3
	Abuse and Neglect	AN	11	A	+120.0%	+6
	Permanency Planning	PH	11	▼	-26.7%	-4
	Show Cause	SC	11	A	-	+11
	Initial Foster Care	IF	8	A	+14.3%	+1
	Remand Visitation	RV	7	▼	-53.3%	-8
	Traffic	Т	7	▼	-30.0%	-3
	Civil Violation	CI	6	A	+500.0%	+5
	Felony	DF	6	A	+500.0%	+5
	Foster Care Review	FC	6	▼	-40.0%	-4
	Child In Need of Services	CS	4	\Leftrightarrow		-
	Motion - Protective Order	MP	4	A	-	+4
	Terminate Parental Rights	TP	4	A	-	+4
	Family Abuse - Protective Order	FP	3	A	+200.0%	+2
	Non-Family Abuse Protective Order	AP	3	▼	-57.1%	-4
	Temporary Detention Order	TD	3	▼	-25.0%	-1
	Relief of Custody	CR	2	A	-	+2
	Truancy	TR	1	▼	-83.3%	-5
	Other	ОТ	0	▼	-100.0%	-3
	Paternity	PT	0	▼	-100.0%	-2
	Voluntary Continuing Services and Supp	ort Agreen VA	0		-100.0%	-4
	Total		336	A	11.6%	+35
	GRAND TOTAL		632	▼	-4.8%	-32

Category	Summary	Change	% Change	Absolute Change
Adult Criminal	120	▼	-29.0%	-49
Child Dependency	42	A	+2.4%	+1
Child in Need of Services/Supervision	5	▼	-50.0%	-5
Custody and Visitation	215	▼	+33.5%	+54
Delinquency	29	A	-12.1%	-4
New to Workload Study	6	A	+500.0%	+5

^{*} Compared to same time period as previous year

^{**} Case Type Categories are defined in the 2017 Virginia Judicial Workload Assessment

The data reported reflect the case management system. The case types reported may not necessitate judicial involvement.

January 2025 thru June 2025 Filings (Compared to January 2024 thru June 2024)

Fluvanna District: 16 FIPS: 065

Other	82	▼	-24.8%	-27
Protective Orders	35	A	-5.4%	-2
Support	91	A	-2.2%	-2
Traffic	7	▼	-30.0%	-3
GRAND TOTAL	632	▼	-4.8%	-32


^{*} Compared to same time period as previous year

 $^{^{\}star\star}$ Case Type Categories are defined in the 2017 Virginia Judicial Workload Assessment

Goochland

January 2025 thru June 2025 Filings (Compared to January 2024 thru June 2024)

District: 16 FIPS: 075



Filings by Division & Code

95 157 2111510						
Division	Case Type Description	Code	Summary	Change	% Change	Absolute Change
Adult	Misdemeanor	CM	48	A	+37.1%	+13
	Civil Support	VS	39	A	+56.0%	+14
	Other	OT	35	A	+9.4%	+3
	Show Cause	SC	20	▼	-39.4%	-13
	Felony	CF	10	▼	-23.1%	-3
	Family Abuse - Protective Order	FP	8	▼	-38.5%	-5
	Capias	CA	7	A	+40.0%	+2
	Remand Support	RS	4	A	+300.0%	+3
	Violation of Protective Order	PV	4	A	+100.0%	+2
	Motion - Protective Order	MP	1	A	_	+1
	Non-Family Abuse Protective Order	AP	1	A	-	+1
	Total		177	A	11.3%	+18
Juvenile	Custody Visitation	CV	116	A	+28.9%	+26
Juvernie	Traffic	Т	38	▼	-11.6%	-5
	Misdemeanor	DM	29	▼	-45.3%	-24
	Felony	DF	11	A	+10.0%	+1
	Permanency Planning	PH	4	▼	-42.9%	-3
	Remand Visitation	RV	4	A	+33.3%	+1
	Remand Custody	RC	3	\leftrightarrow		-
	Foster Care Review	FC	2	A	+100.0%	+1
	Other	ОТ	2	A	+100.0%	+1
	Paternity	PT	2	A	-	+2
	Terminate Parental Rights	TP	2	A	-	+2
	Truancy	TR	2	A	-	+2
	Capias	CA	1	\leftrightarrow		-
	Status	ST	1	▼	-66.7%	-2
	Abuse and Neglect	AN	0	▼	-100.0%	-1
	Child In Need of Services	CS	0	▼	-100.0%	-2
	Emergency Custody Order	EC	0	▼	-100.0%	-3
	Initial Foster Care	IF	0	▼	-100.0%	-1
	Motion - Protective Order	MP	0	▼	-100.0%	-5
	Non-Family Abuse Protective Order	AP	0	▼	-100.0%	-1
	Special Immigrant Juvenile Status	SI	0	▼	-100.0%	-1
	Voluntary Continuing Services and Suppor	t Agreen VA	0	▼	-100.0%	-2
	Total		217	▼	-6.1%	-14
	GRAND TOTAL		394	A	1.0%	+4

Category	Summary	Change	% Change	Absolute Change
Adult Criminal	81	A	+3.8%	+3
Child Dependency	8	A	-33.3%	-4
Child in Need of Services/Supervision	2	A		0
Custody and Visitation	118	A	+31.1%	+28
Delinquency	41	▼	-35.9%	-23
Juvenile Miscellaneous	1	▼	-66.7%	-2
New to Workload Study	0	▼	-100.0%	-1
-				

^{*} Compared to same time period as previous year

^{**} Case Type Categories are defined in the 2017 Virginia Judicial Workload Assessment

The data reported reflect the case management system. The case types reported may not necessitate judicial involvement.

CPSS - JCMS CASELOAD STATISTICS OF THE JUVENILE & DOMESTIC RELATIONS DISTRICT COURTS
--

January 2025 thru June 2025 Filings (Compared to January 2024 thru June 2024)

GoochlandDistrict: 16 FIPS: 075

GRAND TOTAL	394	A	1.0%	+4
Traffic	38	▼	-11.6%	-5
Support	47	A	+34.3%	+12
Protective Orders	10	A	-47.4%	-9
Other	48	A	+11.6%	+5


^{*} Compared to same time period as previous year

^{**} Case Type Categories are defined in the 2017 Virginia Judicial Workload Assessment

January 2025 thru June 2025 Filings (Compared to January 2024 thru June 2024)

Greene

District: 16 FIPS: 079



Filings by Division & Code

Division	Case Type Description	Code	Summary	Change	% Change	Absolute Change
Adult	Civil Support	VS	69	A	+21.1%	+12
Addit	Show Cause	SC	69	▼	-8.0%	-6
	Other	OT	46	A	+9.5%	+4
	Misdemeanor	CM	40	▼	-23.1%	-12
	Family Abuse - Protective Order	FP	20	▼	-31.0%	-9
	Felony	CF	13	A	+44.4%	+4
	Motion - Protective Order	MP	11	A	+450.0%	+9
	Capias	CA	7	▼	-58.8%	-1(
	Non-Family Abuse Protective Order	AP	2	▼	-60.0%	-3
	Remand Support	RS	1	A	-	+ 1
	Violation of Protective Order	PV	1	\leftrightarrow		
	Total		279	▼	-3.5%	-10
Juvenile	Custody Visitation	CV	169	▼	-2.9%	-5
Javenne	Traffic	T	19	▼	-32.1%	_S
	Misdemeanor	DM	13	▼	-60.6%	-20
	Foster Care Review	FC	12	A	+50.0%	+4
	Initial Foster Care	IF	11	A	+450.0%	+9
	Abuse and Neglect	AN	9	A	+28.6%	+2
	Child In Need of Services	CS	7	A	+16.7%	+ 1
	Permanency Planning	PH	7	A	+75.0%	+3
	Remand Custody	RC	4	A	-	+4
	Remand Visitation	RV	4	A	-	+4
	Temporary Detention Order	TD	4	A	+300.0%	+3
	Felony	DF	3	▼	-89.3%	-25
	Other	OT	3	\leftrightarrow		
	Special Immigrant Juvenile Status	SI	3	▼	-50.0%	-3
	Terminate Parental Rights	TP	3	A	-	+3
	Child at Risk	RI	2	A	+100.0%	+1
	Non-Family Abuse Protective Order	AP	2	▼	-85.7%	-12
	Paternity	PT	2	\leftrightarrow		
	Relief of Custody	CR	2	A	-	+2
	Emergency Custody Order	EC	1	\Leftrightarrow		
	Entrustment	ET	1	\leftrightarrow		
	Family Abuse - Protective Order	FP	1	A	-	+1
	Truancy	TR	1	▼	-75.0%	-3
	Voluntary Continuing Services and Suppor	t Agreen VA	1	▼	-66.7%	-2
	Capias	CA	0	▼	-100.0%	-1
	Civil Violation	CI	0	▼	-100.0%	-1
	Show Cause	SC	0	▼	-100.0%	-6
	Status	ST	0	▼	-100.0%	-2
	Total		284	▼	-15.5%	-52
	GRAND TOTAL		563	▼	-9.9%	-62

Category	Summary	Change	% Change	Absolute Change
Adult Criminal	99	▼	-17.5%	-21
Child Dependency	48	A	+84.6%	+22

^{*} Compared to same time period as previous year

^{**} Case Type Categories are defined in the 2017 Virginia Judicial Workload Assessment

The data reported reflect the case management system. The case types reported may not necessitate judicial involvement.

CPSS - JCMS CASELOAD STATISTICS OF THE JUVENILE & DOMESTIC RELATIONS DISTRICT COURTS	,
January 2025 thru June 2025 Filings (Compared to January 2024 thru June 2024)	

GRAND TOTAL

District: 16 FIPS: 079 Child in Need of Services/Supervision 8 -20.0% -2 171 **Custody and Visitation** -2.8% -5 Delinquency 16 -76.5% -52 0 Juvenile Miscellaneous -100.0% -2 New to Workload Study 3 -4 -57.1% 63 Other +34.0% +16 **Protective Orders** 36 -28.0% -14 100 Support +9 +9.9%

19

563

The data reported reflect the case management system. The case types reported may not necessitate judicial involvement.

Traffic

Greene

-62

-32.1%

-9.9%

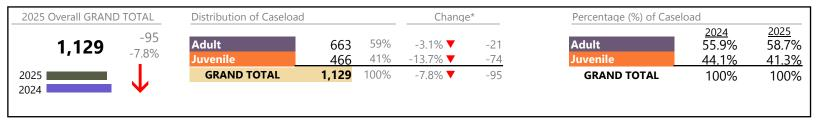
^{*} Compared to same time period as previous year

^{**} Case Type Categories are defined in the 2017 Virginia Judicial Workload Assessment

January 2025 thru June 2025 Filings (Compared to January 2024 thru June 2024)

Louisa

District: 16 FIPS: 109



Filings by Division & Code

Division	Case Type Description	Code	Summary	Change	% Change	Absolute Change
Adult	Show Cause	SC	171	A	+43.7%	+52
Addit	Misdemeanor	CM	135	▼	-26.2%	-48
	Other	OT	133	A	+8.1%	+10
	Civil Support	VS	75	▼	-17.6%	-16
	Felony	CF	53	▼	-24.3%	-17
	Capias	CA	47	A	+80.8%	+21
	Family Abuse - Protective Order	FP	34	▼	-8.1%	-3
	Motion - Protective Order	MP	8	▼	-20.0%	-2
	Violation of Protective Order	PV	4	▼	-71.4%	-1(
	Remand Support	RS	2	▼	-50.0%	-2
	Restricted License for Non-Support	SL	1	▼	-75.0%	-3
	Non-Family Abuse Protective Order	AP	0		-100.0%	-3
	Total		663	▼	-3.1%	-21
Juvenile	Custody Visitation	CV	295	▼	-17.6%	-63
Javenne	Felony	DF	34	A	+277.8%	+25
	Misdemeanor	DM	32	A	+14.3%	+4
	Traffic	T	26	▼	-50.0%	-26
	Motion - Protective Order	MP	9	▼	-10.0%	-1
	Abuse and Neglect	AN	8	\Leftrightarrow		
	Paternity	PT	7	\Leftrightarrow		-
	Permanency Planning	PH	7	▼	-36.4%	-4
	Child In Need of Services	CS	6	▼	-14.3%	-1
	Remand Custody	RC	5	▼	-16.7%	-1
	Remand Visitation	RV	5	▼	-16.7%	-1
	Temporary Detention Order	TD	5	A	+400.0%	+4
	Foster Care Review	FC	4	▼	-33.3%	-2
	Initial Foster Care	IF	4	A	+100.0%	+2
	Terminate Parental Rights	TP	4	▼	-20.0%	-1
	Capias	CA	3	\Leftrightarrow		
	Civil Violation	CI	3	▼	-50.0%	-3
	Child at Risk	RI	2	A	-	+2
	Other	OT	2	A	-	+2
	Show Cause	SC	2	A	+100.0%	+1
	Non-Family Abuse Protective Order	AP	1	▼	-75.0%	-3
	Special Immigrant Juvenile Status	SI	1	A	-	+1
	Truancy	TR	1	▼	-50.0%	-1
	Emergency Custody Order	EC	0	▼	-100.0%	-1
	Entrustment	ET	0	▼	-100.0%	-3
	Status	ST	0	▼	-100.0%	-1
	Voluntary Continuing Services and Support	t Agreen VA	Ö	▼	-100.0%	-3
	Total		466	▼	-13.7%	-74
	GRAND TOTAL		1,129	▼	-7.8%	-95

Category	Summary	Change	% Change	Absolute Change
Adult Criminal	288	▼	-19.8%	-71
Child Dependency	29	A	-23.7%	-9

^{*} Compared to same time period as previous year

^{**} Case Type Categories are defined in the 2017 Virginia Judicial Workload Assessment

CPSS - JCMS CASELOAD STATISTICS OF THE JUVENILE & DON January 2025 thru June 2025 Filings (Compared to January 2024 this	District: 16	Louisa FIPS: 109		
Child in Need of Services/Supervision	7	V	-22.2%	-2
Custody and Visitation	302	▼	-17.3%	-63
Delinquency	71	A	+73.2%	+30
Juvenile Miscellaneous	0	▼	-100.0%	-1
New to Workload Study	4	A	-33.3%	-2
Other	152	A	+7.8%	+11
Protective Orders	52	▼	-18.8%	-12
Support	198	A	+33.8%	+50
Traffic	26	▼	-50.0%	-26

1,129

GRAND TOTAL

The data reported reflect the case management system. The case types reported may not necessitate judicial involvement.

-95

-7.8%

^{*} Compared to same time period as previous year

^{**} Case Type Categories are defined in the 2017 Virginia Judicial Workload Assessment

Madison

FIPS: 113

District: 16

January 2025 thru June 2025 Filings (Compared to January 2024 thru June 2024)

2025 Overall GRAND TOTAL Distribution of Caseload Change* Percentage (%) of Caseload 2024 46.1% 2025 -24 Adult 46% Adult 188 -6.5% **▼** -13 45.6% -5.5% Juvenile <u> 22</u>4 54% -4.7% **T** -11 53.9% Juvenile 54.4% **GRAND TOTAL GRAND TOTAL** 2025 412 100% -5.5% **T** -24 100% 100% 2024

Filings by Division & Code

Division	Case Type Description	Code	Summary	Change	% Change	Absolute Change
Adult	Show Cause	SC	61	▼		_
Adult	Civil Support	VS	37	A	+2.8%	+1
	Misdemeanor	CM	30	▼	-26.8%	-11
	Other	OT	21	A	+10.5%	+2
	Family Abuse - Protective Order	FP	16	A	+6.7%	+1
	Capias	CA	9	A	+50.0%	+3
	Non-Family Abuse Protective Order	AP	6	A	+50.0%	+2
	Felony	CF	5	▼	-54.5%	-6
	Motion - Protective Order	MP	1	▼	-75.0%	-3
	Restricted License for Non-Support	SL	1	A	-	+1
	Violation of Protective Order	PV	1	▼	-75.0%	-3
	Total		188	▼	-6.5%	-13
Juvenile	Custody Visitation	CV	113	▼	-19.3%	-27
Juvenne	Terminate Parental Rights	TP	21	A	+162.5%	+13
	Abuse and Neglect	AN	16	A	+23.1%	+3
	Misdemeanor	DM	16	▼	-5.9%	-1
	Permanency Planning	PH	16	\leftrightarrow		-
	Foster Care Review	FC	12	A	+1,100.0%	+11
	Initial Foster Care	IF	8	▼	-38.5%	-5
	Traffic	Т	5	▼	-16.7%	-1
	Paternity	PT	4	A	+300.0%	+3
	Relief of Custody	CR	4	A	-	+4
	Voluntary Continuing Services and Sup	port Agreem VA	3	A	-	+3
	Motion - Protective Order	MP	2	\leftrightarrow		-
	Status	ST	2	\leftrightarrow		-
	Child In Need of Services	CS	1	▼	-66.7%	-2
	Truancy	TR	1	A	-	+1
	Civil Violation	CI	0	▼	-100.0%	-6
	Entrustment	ET	0	▼	-100.0%	-3
	Felony	DF	0	▼	-100.0%	-4
	Total		224	▼	-4.7%	-11
	GRAND TOTAL		412	▼	-5.5%	-24

Category	Summary	Change	% Change	Absolute Change
Adult Criminal	56	▼	-29.1%	-23
Child Dependency	80	A	+48.1%	+26
Child in Need of Services/Supervision	2	A	-33.3%	-1
Custody and Visitation	117	A	-17.0%	-24
Delinquency	16	▼	-23.8%	-5
Juvenile Miscellaneous	2	\Leftrightarrow		0
New to Workload Study	0	▼	-100.0%	-6
Other	21	A	+10.5%	+2
Protective Orders	25	\blacksquare		0
Support	88	A	+10.0%	+8
Traffic	5	▼	-16.7%	-1

^{*} Compared to same time period as previous year

^{**} Case Type Categories are defined in the 2017 Virginia Judicial Workload Assessment

The data reported reflect the case management system. The case types reported may not necessitate judicial involvement.

Madison

January 2025 thru June 2025 Filings (Compared to January 2024 thru June 2024)

District: 16 FIPS: 113

GRAND TOTAL

412

-5.5%

-24

^{*} Compared to same time period as previous year

January 2025 thru June 2025 Filings (Compared to January 2024 thru June 2024)

Orange
District: 16 FIPS: 137



Filings by Division & Code

Division	Case Type Description	Code	Summary	Change	% Change	Absolute Change
Adult	Show Cause	SC	152	A	+0.7%	+1
Addit	Misdemeanor	CM	143	A	+53.8%	+50
	Civil Support	VS	123	A	+3.4%	+4
	Other	OT	87	A	+29.9%	+20
	Family Abuse - Protective Order	FP	47	\leftrightarrow		-
	Capias	CA	37	A	+19.4%	+6
	Felony	CF	30	A	+20.0%	+5
	Motion - Protective Order	MP	8	A	+33.3%	+2
	Non-Family Abuse Protective Order	AP	5	A	+25.0%	+1
	Violation of Protective Order	PV	4	A	+33.3%	+1
	Restricted License for Non-Support	SL	3	A	-	+3
	Remand Support	RS	1	▼	-85.7%	-6
	Bond Forfeiture	BF	0		-100.0%	-1
	Total		640	A	15.5%	+86
Juvenile	Custody Visitation	CV	320	▼	-11.6%	-42
- Javenne	Misdemeanor	DM	31	▼	-13.9%	-5
	Permanency Planning	PH	16	▼	-5.9%	-1
	Felony	DF	14	▼	-12.5%	-2
	Traffic	T	14	▼	-6.7%	-1
	Voluntary Continuing Services and Support	-	12	A	+71.4%	+5
	Foster Care Review	FC	11	▼	-8.3%	-1
	Status	ST	10	▼	-37.5%	-6
	Abuse and Neglect	AN	7	A	+40.0%	+2
	Paternity	PT	7	A	+40.0%	+2
	Remand Custody	RC	7	▼	-22.2%	-2
	Remand Visitation	RV	7	▼	-22.2%	-2
	Child In Need of Services	CS	6	▼	-73.9%	-17
	Initial Foster Care	IF	5	▼	-28.6%	-2
	Truancy	TR	5	▼	-54.5%	-6
	Entrustment	ET	4	A	-	+4
	Temporary Detention Order	TD	2	▼	-33.3%	-1
	Terminate Parental Rights	TP	2	▼	-85.7%	-12
	Other	OT	1	▼	-83.3%	-5
	Special Immigrant Juvenile Status	SI	1	▼	-50.0%	-1
	Capias	CA	0	▼	-100.0%	-1
	Civil Violation	CI	0	▼	-100.0%	-7
	Emancipation	EP	0	▼	-100.0%	-1
	Emergency Custody Order	EC	0	▼	-100.0%	-1
	Motion - Protective Order	MP	0	▼	-100.0%	-2
	Non-Family Abuse Protective Order	AP	0	▼	-100.0%	-2
	Total		482	▼	-18.2%	-107
	GRAND TOTAL		1,122	▼	-1.8%	-21

Category	Summary	Change	% Change	Absolute Change
Adult Criminal	305	A	+18.7%	+48
Child Dependency	57	A	-8.1%	-5

^{*} Compared to same time period as previous year

^{**} Case Type Categories are defined in the 2017 Virginia Judicial Workload Assessment

The data reported reflect the case management system. The case types reported may not necessitate judicial involvement.

	CPSS -	JCMS CASELOAD	STATISTICS OF TH	HE JUVENILE & DOMES	STIC RELATIONS DISTRICT (COURTS
--	--------	---------------	-------------------------	---------------------	---------------------------	--------

January 2025 thru June 2025 Filings (Compared to January 2024 thru June 2024)

Orange
District: 16 FIPS: 137

11	▼	-67.6%	-23
327	A	-10.9%	-40
45	▼	-15.1%	-8
10	▼	-41.2%	-7
1	▼	-88.9%	-8
105	▼	+2.9%	+3
60	▼	-1.6%	-1
187	A	+12.7%	+21
14	▼	-6.7%	-1
1,122	▼	-1.8%	-21
	327 45 10 1 105 60 187 14	327 45 7 10 7 105 60 187 14	327


^{*} Compared to same time period as previous year

^{**} Case Type Categories are defined in the 2017 Virginia Judicial Workload Assessment

Arlington at: 17 FIPS: 013

January 2025 thru June 2025 Filings (Compared to January 2024 thru June 2024)

District: 17



Filings by Division & Code

Division	Case Type Description	Code	Summary	Change	% Change	Absolute Change
Adult	Misdemeanor	CM	296	A	+23.8%	+57
Addit	Civil Support	VS	215	A	+0.5%	+1
	Show Cause	SC	181		+29.3%	+41
	Other	OT	171	▼	+36.8%	+46
	Felony	CF	135	A	+28.6%	+30
	Capias	CA	100	A	+104.1%	+51
	Family Abuse - Protective Order	FP	81	A	+15.7%	+11
	Motion - Protective Order	MP	10	A	+11.1%	+1
	Non-Family Abuse Protective Order	AP	7	A	+40.0%	+2
	Restricted License for Non-Support	SL	6	A	-	+6
	Protective Order	PC	4	A	-	+4
	Violation Family Abuse Protective Order	PS	1	A	-	+1
	Violation of Protective Order	PV	0		-100.0%	-1
	Total		1,207	A	26.1%	+250
Juvenile	Custody Visitation	CV	475	A	+18.8%	+75
Juvernie	Misdemeanor	DM	212	A	+17.8%	+32
	Felony	DF	130	A	+10.2%	+12
	Civil Violation	CI	92	▼	-14.0%	-15
	Special Immigrant Juvenile Status	SI	64	A	+540.0%	+54
	Abuse and Neglect	AN	56	A	+7.7%	+4
	Status	ST	55	▼	-21.4%	-15
	Traffic	T	48	A	+6.7%	+3
	Child In Need of Services	CS	38	A	+5.6%	+2
	Paternity	PT	37	A	+27.6%	+8
	Show Cause	SC	28	▼	-49.1%	-27
	Truancy	TR	26	▼	-46.9%	-23
	Permanency Planning	PH	23	▼	-25.8%	-8
	Initial Foster Care	IF	18	A	+38.5%	+5
	Foster Care Review	FC	17	A	+30.8%	+4
	Non-Family Abuse Protective Order	AP	10	▼	-61.5%	-16
	Terminate Parental Rights	TP	9	▼	-25.0%	-3
	Capias	CA	3	▼	-57.1%	-4
	Motion - Protective Order	MP	3	A	+200.0%	+2
	Voluntary Continuing Services and Suppo	_	3	\Leftrightarrow		-
	Protective Order	PC	2	A	-	+2
	Other	ОТ	11	A	-	+1
	Emergency Custody Order	EC	0	▼	-100.0%	-1
	Entrustment	ET	0	▼	-100.0%	-4
	Family Abuse - Protective Order	FP	0	▼	-100.0%	-1
	Mental Commitment	MC	0	▼	-100.0%	-1
	Relief of Custody	CR	0	▼	-100.0%	-1
	Temporary Detention Order	TD	0		-100.0%	-1
	Total		1,350	A	6.6%	+84
	GRAND TOTAL		2,557	A	15.0%	+334

^{*} Compared to same time period as previous year

^{**} Case Type Categories are defined in the 2017 Virginia Judicial Workload Assessment

The data reported reflect the case management system. The case types reported may not necessitate judicial involvement.

January 2025 thru June 2025 Filings (Compared to January 2024 thru June 2024)

ArlingtonDistrict: 17 FIPS: 013

Filings by Major Case Category**				
Category	Summary	Change	% Change	Absolute Change
Adult Criminal	616	A	+28.3%	+136
Child Dependency	126	▼	-2.3%	-3
Child in Need of Services/Supervision	77	A	-18.1%	-17
Custody and Visitation	512	A	+19.3%	+83
Delinquency	362	A	+3.1%	+11
Juvenile Miscellaneous	55	▼	-21.4%	-15
New to Workload Study	156	A	+33.3%	+39
Other	172	A	+34.4%	+44
Protective Orders	111	A	-0.9%	-1
Support	322	A	+20.1%	+54
Traffic	48	A	+6.7%	+3
GRAND TOTAL	2,557	A	15.0%	+334


^{*} Compared to same time period as previous year

^{**} Case Type Categories are defined in the 2017 Virginia Judicial Workload Assessment

Falls Church

January 2025 thru June 2025 Filings (Compared to January 2024 thru June 2024)

District: 17 FIPS: 610



Filings by Division & Code

Case Type Description	Code	Summary	Change	% Change	Absolute Change
Misdemeanor	CM	7	A	+16.7%	+1
Other	ОТ	6	▼	-14.3%	-1
Civil Support	VS	3	A	+50.0%	+1
	CF	2	A	+100.0%	+1
	FP	1	▼	-50.0%	-1
Violation of Protective Order	PV	1	A	-	+1
Capias	CA	0	▼	-100.0%	-1
Show Cause	SC	0	▼		-1
Total	-	20		0.0%	0
Custody Visitation	CV	8	A	+166.7%	+5
Misdemeanor	DM	7	▼	-12.5%	-1
Traffic	Т	7	A	+16.7%	+1
Felony	DF	6	A	+200.0%	+4
Status	ST	4	A	+300.0%	+3
Truancy	TR	2	A	+100.0%	+1
Abuse and Neglect	AN	1	▼	-50.0%	-1
Child In Need of Services	CS	1	\leftrightarrow		-
Special Immigrant Juvenile Status	SI	0	▼	-100.0%	-1
Total		36	A .	44.0%	+11
GRAND TOTAL		56	A	24.4%	+11
GRAND TOTAL		56	A	24.4%	
	Misdemeanor Other Civil Support Felony Family Abuse - Protective Order Violation of Protective Order Capias Show Cause Total Custody Visitation Misdemeanor Traffic Felony Status Truancy Abuse and Neglect Child In Need of Services Special Immigrant Juvenile Status Total	Misdemeanor CM Other OT Civil Support VS Felony CF Family Abuse - Protective Order PP Violation of Protective Order PV Capias CA Show Cause SC Total Custody Visitation CV Misdemeanor DM Traffic T Felony DF Status ST Truancy TR Abuse and Neglect AN Child In Need of Services Special Immigrant Juvenile Status SI Total	Misdemeanor CM 7 Other OT 6 Civil Support VS 3 Felony CF 2 Family Abuse - Protective Order PP 1 Violation of Protective Order PV 1 Capias CA 0 Show Cause SC 0 Total 20 Custody Visitation CV 8 Misdemeanor DM 7 Traffic T 7 Felony DF 6 Status ST 4 Truancy TR 2 Abuse and Neglect AN 1 Child In Need of Services CS 1 Special Immigrant Juvenile Status SI 0 Total 36	Misdemeanor CM 7 ▲ Other OT 6 ▼ Civil Support VS 3 ▲ Felony CF 2 ▲ Family Abuse - Protective Order FP 1 ▼ Violation of Protective Order PV 1 ▲ Capias CA 0 ▼ Show Cause SC 0 ▼ Custody Visitation CV 8 ▲ Misdemeanor DM 7 ▼ Traffic T 7 ▲ Felony DF 6 ▲ Status ST 4 ▲ Truancy TR 2 ▲ Abuse and Neglect AN 1 ▼ Child In Need of Services CS 1 ⊕ Special Immigrant Juvenile Status SI 0 ▼	Misdemeanor CM 7 ▲ +16.7% Other OT 6 ▼ -14.3% Civil Support VS 3 ▲ +50.0% Felony CF 2 ▲ +100.0% Family Abuse - Protective Order FP 1 ▼ -50.0% Violation of Protective Order PV 1 ▲ - Capias CA 0 ▼ -100.0% Show Cause SC 0 ▼ -100.0% Show Cause SC 0 ▼ -100.0% Custody Visitation CV 8 A +166.7% Misdemeanor DM 7 ▼ -12.5% Traffic T 7 A +16.7% Felony DF 6 A +200.0% Status ST 4 A +300.0% Truancy TR 2 A +100.0% Abuse and Neglect AN 1

Category Summary Change % Change Absolute Change Adult Criminal 10 ▲ +11.1% +1 Child Dependency 1 ▼ -50.0% -1 Child in Need of Services/Supervision 3 ▲ +50.0% +1 Custody and Visitation 8 ▲ +166.7% +5 Delinquency 13 ▲ +30.0% +3 Juvenile Miscellaneous 4 ▲ +300.0% +3 New to Workload Study 0 ▼ -100.0% -1 Other 6 ▼ -14.3% -1 Protective Orders 1 ▼ -50.0% -1 Support 3 ▲ +50.0% +1 Traffic 7 ▲ +16.7% +1 GRAND TOTAL 56 ▲ 24.4% +11					
Child Dependency 1 ▼ -50.0% -1 Child in Need of Services/Supervision 3 ▲ +50.0% +1 Custody and Visitation 8 ▲ +166.7% +5 Delinquency 13 ▲ +30.0% +3 Juvenile Miscellaneous 4 ▲ +300.0% +3 New to Workload Study 0 ▼ -100.0% -1 Other 6 ▼ -14.3% -1 Protective Orders 1 ▼ -50.0% -1 Support 3 ▲ +50.0% +1 Traffic 7 ▲ +16.7% +1	Category	Summary	Change	% Change	Absolute Change
Child in Need of Services/Supervision 3 ▲ +50.0% +1 Custody and Visitation 8 ▲ +166.7% +5 Delinquency 13 ▲ +30.0% +3 Juvenile Miscellaneous 4 ▲ +300.0% +3 New to Workload Study 0 ▼ -100.0% -1 Other 6 ▼ -14.3% -1 Protective Orders 1 ▼ -50.0% -1 Support 3 ▲ +50.0% +1 Traffic 7 ▲ +16.7% +1	Adult Criminal	10	A	+11.1%	+1
Custody and Visitation 8 ▲ +166.7% +5 Delinquency 13 ▲ +30.0% +3 Juvenile Miscellaneous 4 ▲ +300.0% +3 New to Workload Study 0 ▼ -100.0% -1 Other 6 ▼ -14.3% -1 Protective Orders 1 ▼ -50.0% -1 Support 3 ▲ +50.0% +1 Traffic 7 ▲ +16.7% +1	Child Dependency	1	▼	-50.0%	-1
Delinquency 13 ▲ +30.0% +3 Juvenile Miscellaneous 4 ▲ +300.0% +3 New to Workload Study 0 ▼ -100.0% -1 Other 6 ▼ -14.3% -1 Protective Orders 1 ▼ -50.0% -1 Support 3 ▲ +50.0% +1 Traffic 7 ▲ +16.7% +1	Child in Need of Services/Supervision	3	A	+50.0%	+1
Juvenile Miscellaneous 4 ▲ +300.0% +3 New to Workload Study 0 ▼ -100.0% -1 Other 6 ▼ -14.3% -1 Protective Orders 1 ▼ -50.0% -1 Support 3 ▲ +50.0% +1 Traffic 7 ▲ +16.7% +1	Custody and Visitation	8	A	+166.7%	+5
New to Workload Study 0 ▼ -100.0% -1 Other 6 ▼ -14.3% -1 Protective Orders 1 ▼ -50.0% -1 Support 3 ▲ +50.0% +1 Traffic 7 ▲ +16.7% +1	Delinquency	13	A	+30.0%	+3
Other 6 ▼ -14.3% -1 Protective Orders 1 ▼ -50.0% -1 Support 3 ▲ +50.0% +1 Traffic 7 ▲ +16.7% +1	Juvenile Miscellaneous	4	A	+300.0%	+3
Protective Orders 1 ▼ -50.0% -1 Support 3 ▲ +50.0% +1 Traffic 7 ▲ +16.7% +1	New to Workload Study	0	▼	-100.0%	-1
Support 3 ▲ +50.0% +1 Traffic 7 ▲ +16.7% +1	Other	6	▼	-14.3%	-1
Traffic 7 ▲ +16.7% +1	Protective Orders	1	▼	-50.0%	-1
	Support	3	A	+50.0%	+1
GRAND TOTAL 56 ▲ 24.4% +11	Traffic	7	A	+16.7%	+1
	GRAND TOTAL	56	A	24.4%	+11

^{*} Compared to same time period as previous year

^{**} Case Type Categories are defined in the 2017 Virginia Judicial Workload Assessment

Alexandria

January 2025 thru June 2025 Filings (Compared to January 2024 thru June 2024)

District: 18 FIPS: 510



Filings by Division & Code

Division	Case Type Description	Code	Summary	Change	% Change	Absolute Change
Adult	Misdemeanor	CM	263	▼	-1.5%	-4
Addit	Civil Support	VS	244	A	+5.2%	+12
	Other	ОТ	238	▼	-8.8%	-23
	Family Abuse - Protective Order	FP	78	▼	-17.9%	-17
	Show Cause	SC	73	A	+35.2%	+19
	Felony	CF	58	▼	-21.6%	-16
	Capias	CA	48	A	-4.0%	-2
	Protective Order	PC	32	A	+166.7%	+20
	Motion - Protective Order	MP	15	A	+114.3%	+8
	Non-Family Abuse Protective Order	AP	9	A	+350.0%	+7
	Restricted License for Non-Support	SL	7	A	-	+7
	Violation of Protective Order	PV	4	▼	-33.3%	-2
	Bond Forfeiture	BF	3		-81.3%	-13
	Total		1,072	▼	-0.4%	-4
Juvenile	Custody Visitation	CV	411	▼	-19.9%	-102
Juvenne	Misdemeanor	DM	158	▼	-1.3%	-2
	Felony	DF	88	A	+33.3%	+22
	Status	ST	86	▼	-11.3%	-11
	Paternity	PT	61	A	+221.1%	+42
	Truancy	TR	24	A	+71.4%	+10
	Traffic	T	22	▼	-15.4%	-4
	Foster Care Review	FC	17	▼	-29.2%	-7
	Initial Foster Care	IF	15	▼	-6.3%	-1
	Abuse and Neglect	AN	14	A	+100.0%	+7
	Permanency Planning	PH	13	▼	-50.0%	-13
	Temporary Detention Order	TD	12	A	+33.3%	+3
	Motion - Protective Order	MP	10	▼	-70.6%	-24
	Special Immigrant Juvenile Status	SI	10	▼	-44.4%	-8
	Emergency Custody Order	EC	6	A	+20.0%	+1
	Relief of Custody	CR	6	A	+500.0%	+5
	Voluntary Continuing Services and Supp	ort Agreen VA	6	A	+100.0%	+3
	Other	ОТ	5	▼	-75.0%	-15
	Non-Family Abuse Protective Order	AP	2	▼	-88.9%	-16
	Child In Need of Services	CS	0	▼	-100.0%	-1
	Civil Violation	CI	0	▼	-100.0%	-6
	Emancipation	EP	0	▼	-100.0%	-1
	Entrustment	ET	0	▼	-100.0%	-2
	Family Abuse - Protective Order	FP	0	▼	-100.0%	-2
	Mental Commitment	MC	0	▼	-100.0%	-2
	Protective Order	PC	0	▼	-100.0%	-1
	Show Cause	SC	0	▼	-100.0%	-7
	Terminate Parental Rights	TP	0		-100.0%	-12
	Total		966	V	-13.0%	-144
	GRAND TOTAL		2,038	▼	-6.8%	-148

^{*} Compared to same time period as previous year

^{**} Case Type Categories are defined in the 2017 Virginia Judicial Workload Assessment

AlexandriaDistrict: 18 FIPS: 510

-148

-6.8%

January 2025 thru June 2025 Filings (Compared to January 2024 thru June 2024)

GRAND TOTAL

Filings by Major Case Category** Category Summary Change % Change **Absolute Change Adult Criminal** 432 -6.3% Child Dependency 71 -22.0% -20 Child in Need of Services/Supervision 24 +60.0% +9 **Custody and Visitation** 472 -11.3% -60 Delinquency 246 +5.1% +12 Juvenile Miscellaneous 86 -12.2% -12 10 New to Workload Study -58.3% -14 261 Other -12.1% -36 114 **Protective Orders** -27.8% -44 300 ▲ Support +50 +20.0% Traffic 22 -15.4%

2,038

^{*} Compared to same time period as previous year

^{**} Case Type Categories are defined in the 2017 Virginia Judicial Workload Assessment

January 2025 thru June 2025 Filings (Compared to January 2024 thru June 2024)

Fairfax District: 19 FIPS: 059

2025 Overall GRAND TOTAL Distribution of Caseload Change* Percentage (%) of Caseload <u>2024</u> 47.3% 2025 -810 48% Adult 11,700 Adult 5,597 -5.5% **▼** -326 47.8% -6.5% -484 52% -7.3% **T** Juvenile 6,103 Juvenile 52.7% 52.2% **GRAND TOTAL** 11,700 100% -6.5% **T** -810 **GRAND TOTAL** 100% 100% 2024

Filings by Division & Code

Division	Case Type Description	Code	Summary	Change	% Change	Absolute Change
Adult	Misdemeanor	CM	1,370	▼	-14.1%	-225
Addit	Civil Support	VS	1,198	A	+9.9%	+108
	Other	OT	908	▼	-17.2%	-189
	Show Cause	SC	674	A	+14.4%	+85
	Felony	CF	539	▼	-17.5%	-114
	Family Abuse - Protective Order	FP	538	▼	-4.6%	-26
	Capias	CA	276	A	+15.0%	+36
	Remand Support	RS	39	A	+21.9%	+7
	Non-Family Abuse Protective Order	AP	22	▼	-18.5%	-5
	Protective Order	PC	22	▼	-26.7%	-8
	Violation of Protective Order	PV	6	A	+50.0%	+2
	Motion - Protective Order	MP	3	A	-	+3
	Violation Family Abuse Protective Order	PS	2	\leftrightarrow		
	Total		5,597	▼	-5.5%	-326
Juvenile	Custody Visitation	CV	2,657	▼	-5.6%	-157
Juvernie	Misdemeanor	DM	686	▼	-16.3%	-134
	Traffic	T	669	A	+27.4%	+144
	Status	ST	644	A	-28.3%	-254
	Special Immigrant Juvenile Status	SI	385	A	+82.5%	+174
	Felony	DF	286	▼	-23.3%	-87
	Temporary Detention Order	TD	125	▼	-3.1%	-4
	Permanency Planning	PH	115	A	+40.2%	+33
	Abuse and Neglect	AN	75	▼	-24.2%	-24
	Show Cause	SC	71	▼	-12.3%	-10
	Paternity	PT	70	▼	-42.6%	-52
	Foster Care Review	FC	63	A	+14.5%	+8
	Terminate Parental Rights	TP	45	A	+60.7%	+17
	Remand Custody	RC	32	▼	-13.5%	-5
	Remand Visitation	RV	32	▼	-13.5%	-5
	Initial Foster Care	IF	31	▼	-27.9%	-12
	Voluntary Continuing Services and Support Agreer	Y VA	25	A	+78.6%	+11
	Capias	CA	23	▼	-66.7%	-46
	Non-Family Abuse Protective Order	AP	22	▼	-50.0%	-22
	Emergency Custody Order	EC	14	▼	-12.5%	-2
	Truancy	TR	14	▼	-50.0%	-14
	Civil Violation	CI	6	▼	-83.3%	-30
	Family Abuse - Protective Order	FP	4	A	+33.3%	+1
	Motion - Protective Order	MP	3	▼	-25.0%	-1
	Child In Need of Services	CS	1	▼	-83.3%	-5
	Emancipation	EP	1	\leftrightarrow		-
	Juvenile Support	JS	1	A	-	+1
	Other	OT	1	▼	-88.9%	-8
	Protective Order	PC	1	\leftrightarrow		-
	Relief of Custody	CR	1	A	-	+1
	Entrustment	ET	0	▼	-100.0%	-2
	Total		6,103	▼	-7.3%	-484
	GRAND TOTAL		11,700	▼	-6.5%	-810

^{*} Compared to same time period as previous year

^{**} Case Type Categories are defined in the 2017 Virginia Judicial Workload Assessment

January 2025 thru June 2025 Filings (Compared to January 2024 thru June 2024)

Fairfax
District: 19 FIPS: 059

Filings by Major Case Category**				
Category	Summary	Change	% Change	Absolute Change
Adult Criminal	2,462	▼	-13.1%	-370
Child Dependency	355	A	+9.9%	+32
Child in Need of Services/Supervision	17	▼	-55.3%	-21
Custody and Visitation	2,728	▼	-7.4%	-217
Delinquency	1,064	▼	-20.1%	-267
Juvenile Miscellaneous	645	A	-28.3%	-254
New to Workload Study	391	▼	+58.3%	+144
Other	1,151	▼	-15.2%	-206
Protective Orders	592	A	-7.8%	-50
Support	1,626	A	+18.6%	+255
Traffic	669	A	+27.4%	+144
GRAND TOTAL	11,700	▼	-6.5%	-810

^{*} Compared to same time period as previous year

^{**} Case Type Categories are defined in the 2017 Virginia Judicial Workload Assessment

January 2025 thru June 2025 Filings (Compared to January 2024 thru June 2024)

Fauquier
District: 20 FIPS: 061

2025 Overall GRAND TOTAL Distribution of Caseload Change* Percentage (%) of Caseload 2025 <u>2024</u> -168 Adult 42% 1,170 Adult 489 -15.0% **▼** 43.0% 41.8% -12.6% 58% -10.7% **T** -82 57.0% 58.2% Juvenile 681 Juvenile 2025 **GRAND TOTAL** 1,170 100% -12.6% **▼** -168 **GRAND TOTAL** 100% 100% 2024

Filings by Division & Code

Division	Case Type Description	Code	Summary	Change	% Change	Absolute Change
Adult	Civil Support	VS	111	▼	-9.8%	-12
Adult	Misdemeanor	CM	106	▼	-15.9%	-20
	Show Cause	SC	101	A	-2.9%	-3
	Other	OT	51	A	-28.2%	-20
	Family Abuse - Protective Order	FP	42	▼	-31.1%	-19
	Felony	CF	23	▼	-30.3%	-10
	Remand Support	RS	18	A	+28.6%	+4
	Motion - Protective Order	MP	15	A	+15.4%	+2
	Capias	CA	13	▼	-48.0%	-12
	Violation of Protective Order	PV	7	A	+75.0%	+3
	Non-Family Abuse Protective Order	AP	2	A	-	+2
	Protective Order	PC	0		-100.0%	-1
	Total		489		-15.0%	-86
Juvenile	Custody Visitation	CV	359	▼	-21.4%	-98
Javenne	Misdemeanor	DM	91	A	+7.1%	+6
	Traffic	Т	69	\leftrightarrow		-
	Remand Custody	RC	25	A	+66.7%	+10
	Remand Visitation	RV	25	A	+78.6%	+11
	Abuse and Neglect	AN	22	▼	-8.3%	-2
	Foster Care Review	FC	15	A	+7.1%	+1
	Permanency Planning	PH	11	A	+175.0%	+7
	Felony	DF	10	▼	-16.7%	-2
	Truancy	TR	8	_	+33.3%	+2
	Initial Foster Care	IF	7	▼	-12.5%	-1
	Paternity	PT	5	A	+150.0%	+3
	Show Cause	SC	5	A	-	+5
	Entrustment	ET	4		+33.3%	+1
	Motion - Protective Order	MP	4	▼	-60.0%	-6
	Temporary Detention Order	TD	4	<u> </u>	+33.3%	+1
	Terminate Parental Rights	TP	4	▼	-20.0%	-1
	Civil Violation	CI	3	\leftrightarrow		-
	Voluntary Continuing Services and Suppo	_	3		66.70/	-
	Child In Need of Services	CS	2	▼	-66.7%	-4
	Family Abuse - Protective Order	FP	2	<u> </u>	+100.0%	+1
	Status	ST	2		-60.0%	-3
	Non-Family Abuse Protective Order	AP	1		-75.0%	-3
	Child at Risk	RI	0		-100.0%	-4 -3
	Other	OT	0	▼	-100.0%	
	Relief of Custody	CR	0	▼	-100.0% - 10.7%	-3 -82
	Total		681		-10.7%	-82
	GRAND TOTAL		1,170	▼	-12.6%	-168

Category	Summary	Change	% Change	Absolute Change
Adult Criminal	212	▼	-17.2%	-44
Child Dependency	66	▼	-2.9%	-2
Child in Need of Services/Supervision	14	A	+16.7%	+2

^{*} Compared to same time period as previous year

^{**} Case Type Categories are defined in the 2017 Virginia Judicial Workload Assessment

The data reported reflect the case management system. The case types reported may not necessitate judicial involvement.

CPSS - JCMS CASELOAD STATISTICS OF THE JUVENILE & DOMESTIC RELATIONS DISTRICT COURTS
--

January 2025 thru June 2025 Filings (Compared to January 2024 thru June 2024)

Fauquier District: 20 FIPS: 061

Custody and Visitation	364	A	-20.7%	-95
Delinquency	102	A	+5.2%	+5
Juvenile Miscellaneous	2	▼	-60.0%	-3
New to Workload Study	3	\leftrightarrow		0
Other	123	A	+2.5%	+3
Protective Orders	66	A	-25.8%	-23
Support	149	▼	-6.9%	-11
Traffic	69	\leftrightarrow		0
GRAND TOTAL	1,170	▼	-12.6%	-168

The data reported reflect the case management system. The case types reported may not necessitate judicial involvement.

^{*} Compared to same time period as previous year

^{**} Case Type Categories are defined in the 2017 Virginia Judicial Workload Assessment

Loudoun

January 2025 thru June 2025 Filings (Compared to January 2024 thru June 2024)

District: 20 FIPS: 107



Filings by Division & Code

Division	Case Type Description	Code	Summary	Change	% Change	Absolute Change
Adult	Misdemeanor	CM	300	▼	-24.4%	-97
Addit	Show Cause	SC	288	A	+14.7%	+37
	Civil Support	VS	253	▼	-6.3%	-17
	Other	OT	196	▼	-25.5%	-67
	Felony	CF	152	A	+7.0%	+10
	Family Abuse - Protective Order	FP	136	▼	-9.9%	-15
	Capias	CA	67	▼	-30.9%	-30
	Remand Support	RS	21	A	+61.5%	+8
	Motion - Protective Order	MP	19	▼	-20.8%	-5
	Violation of Protective Order	PV	11	▼	-71.1%	-27
	Non-Family Abuse Protective Order	AP	5	A	+150.0%	+3
	Restricted License for Non-Support	SL	0		-100.0%	
	Total		1,448	▼	-12.2%	-201
Juvenile	Custody Visitation	CV	758	▼	-9.2%	-77
Juvenne	Traffic	T	295	A	+2.4%	+7
	Misdemeanor	DM	292	▼	-12.6%	-42
	Felony	DF	181	A	+63.1%	+70
	Mental Commitment	MC	71	A	+317.6%	+54
	Special Immigrant Juvenile Status	SI	65	A	-	+65
	Remand Custody	RC	37	A	+164.3%	+23
	Truancy	TR	37	A	+131.3%	+21
	Remand Visitation	RV	31	A	+121.4%	+17
	Permanency Planning	PH	21	A	+31.3%	+5
	Abuse and Neglect	AN	17	A	+21.4%	+3
	Temporary Detention Order	TD	16	▼	-38.5%	-10
	Foster Care Review	FC	15	▼	-16.7%	-3
	Show Cause	SC	15	A	-6.3%	-1
	Terminate Parental Rights	TP	12	▼	-42.9%	-9
	Capias	CA	10	A	+233.3%	+7
	Non-Family Abuse Protective Order	AP	9	A	+50.0%	+3
	Paternity	PT	9	\leftrightarrow		-
	Status	ST	9	▼	-50.0%	-9
	Child In Need of Services	CS	7	A	+75.0%	+3
	Motion - Protective Order	MP	7	\leftrightarrow		-
	Emergency Custody Order	EC	6	▼	-25.0%	-2
	Initial Foster Care	IF	5	▼	-61.5%	-8
	Voluntary Continuing Services and Suppo	rt Agreen VA	4	A	+300.0%	+3
	Family Abuse - Protective Order	FP	3	A	_	+3
	Entrustment	ET	2	A	_	+2
	Relief of Custody	CR	2	A	-	+2
	Other	OT	1	A	-	+1
	Civil Violation	CI	0		-100.0%	-2
	Total		1,937	A	7.0%	+126
	GRAND TOTAL		3,385	▼	-2.2%	-75

^{*} Compared to same time period as previous year

^{**} Case Type Categories are defined in the 2017 Virginia Judicial Workload Assessment

January 2025 thru June 2025 Filings (Compared to January 2024 thru June 2024)

LoudounDistrict: 20 FIPS: 107

Filings by Major Case Category** Category Summary Change % Change **Absolute Change** 700 **Adult Criminal** -15.6% -129 Child Dependency 78 -6.0% -5 45 Child in Need of Services/Supervision +125.0% +25 **Custody and Visitation** 767 -9.1% -77 Delinquency 497 +7.1% +33 Juvenile Miscellaneous 9 -9 -50.0% 65 New to Workload Study +3,150.0% +63 379 Other +6.8% +24 179 **Protective Orders** -5.8% -11 371 +4 Support ▼ +1.1% Traffic 295 ▲ +2.4% +7 -75 **GRAND TOTAL** 3,385 -2.2%


^{*} Compared to same time period as previous year

^{**} Case Type Categories are defined in the 2017 Virginia Judicial Workload Assessment

January 2025 thru June 2025 Filings (Compared to January 2024 thru June 2024)

Rappahannock

District: 20 FIPS: 157



Filings by Division & Code

Division	Case Type Description	Code	Summary	Change	% Change	Absolute Change
Adult	Misdemeanor	CM	23	A	+109.1%	+12
Aduit	Other	ОТ	17	A	+54.5%	+6
	Show Cause	SC	10	A	+42.9%	+3
	Civil Support	VS	9	▼	-25.0%	-3
	Family Abuse - Protective Order	FP	6	A	+50.0%	+2
	Felony	CF	6	▼	-40.0%	-4
	Capias	CA	1	A	_	+1
	Mental Commitment	MC	1	A	-	+1
	Motion - Protective Order	MP	1	▼	-50.0%	-1
	Remand Support	RS	1	▼	-66.7%	-2
	Violation of Protective Order	PV	1	A	-	+1
	Total		76	A	26.7%	+16
Juvenile	Custody Visitation	CV	43	▼	-12.2%	-6
Juvernie	Misdemeanor	DM	13	\Leftrightarrow		-
	Traffic	Т	11	▼	-35.3%	-6
	Remand Visitation	RV	6	\leftrightarrow		-
	Remand Custody	RC	5	▼	-16.7%	-1
	Foster Care Review	FC	3	A	-	+3
	Paternity	PT	1	A	-	+1
	Permanency Planning	PH	1	A	-	+1
	Show Cause	SC	1	A	-	+1
	Initial Foster Care	IF	0	▼	-100.0%	-1
	Total		84	▼	-8.7%	-8
	GRAND TOTAL		160	A	5.3%	+8

Category	Summary	Change	% Change	Absolute Change
Adult Criminal	40	A	+66.7%	+16
Child Dependency	4	A	+300.0%	+3
Child in Need of Services/Supervision	1	A	-	+1
Custody and Visitation	44	A	-10.2%	-5
Delinquency	13	\leftrightarrow		0
Other	30	A	+15.4%	+4
Protective Orders	7	\leftrightarrow	+16.7%	+1
Support	10	▼	-37.5%	-6
Traffic	11	▼	-35.3%	-6
GRAND TOTAL	160	A	5.3%	+8

^{*} Compared to same time period as previous year

^{**} Case Type Categories are defined in the 2017 Virginia Judicial Workload Assessment

January 2025 thru June 2025 Filings (Compared to January 2024 thru June 2024)

Henry
District: 21 FIPS: 089

2025 Overall GRAND TOTAL Distribution of Caseload Change* Percentage (%) of Caseload 2025 <u>2024</u> +7 50% 1,985 Adult 995 7.9% ▲ +73 Adult 46.6% 50.1% 0.4% Juvenile 990 50% -6.3% **T** -66 <u>49.9%</u> Juvenile 53.4% 2025 **GRAND TOTAL** 1,985 100% 0.4% +7**GRAND TOTAL** 100% 100% 2024

Filings by Division & Code

Division	Case Type Description	Code	Summary	Change	% Change	Absolute Change
Adult	Show Cause	SC	278	A	+65.5%	+110
Addit	Civil Support	VS	238	▼	-7.0%	-18
	Misdemeanor	CM	155	▼	-8.8%	-15
	Other	OT	109	▼	-20.4%	-28
	Felony	CF	72	A	+67.4%	+29
	Family Abuse - Protective Order	FP	61	▼	-6.2%	-4
	Capias	CA	47	▼	-4.1%	-2
	Motion - Protective Order	MP	15	\leftrightarrow		-
	Violation of Protective Order	PV	7	A	+75.0%	+3
	Non-Family Abuse Protective Order	AP	5	A	+25.0%	+1
	Remand Support	RS	4	A	+100.0%	+2
	Protective Order	PC	2	▼	-60.0%	-3
	Restricted License for Non-Support	SL	2	▼	-33.3%	-1
	Bond Forfeiture	BF	0	▼	-100.0%	-1
	Total		995	A	7.9%	+73
Juvenile	Custody Visitation	CV	647	▼	-10.1%	-73
Javenne	Misdemeanor	DM	66	A	+32.0%	+16
	Permanency Planning	PH	33	A	+32.0%	+8
	Status	ST	29	▼	-14.7%	-5
	Abuse and Neglect	AN	27	▼	-42.6%	-20
	Foster Care Review	FC	27	▼	-27.0%	-10
	Paternity	PT	25	▼	-30.6%	-11
	Felony	DF	23	A	+155.6%	+14
	Terminate Parental Rights	TP	19	A	+375.0%	+15
	Initial Foster Care	IF	17	▼	-32.0%	-8
	Temporary Detention Order	TD	17	A	+41.7%	+5
	Traffic	Т	12	▼	-60.0%	-18
	Remand Custody	RC	8	A	+60.0%	+3
	Remand Visitation	RV	8	A	+60.0%	+3
	Relief of Custody	CR	7	A	+250.0%	+5
	Mental Commitment	MC	6	A	+500.0%	+5
	Emergency Custody Order	EC	3	A	+200.0%	+2
	Motion - Protective Order	MP	3	A	+200.0%	+2
	Non-Family Abuse Protective Order	AP	3	A	+200.0%	+2
	Capias	CA	2	▼	-33.3%	-1
	Other	OT	2	A	+100.0%	+1
	Voluntary Continuing Services and Supp	ort Agreen VA	2	A	-	+2
	Child In Need of Services	CS	1	\Leftrightarrow		-
	Entrustment	ET	1	A	-	+1
	Special Immigrant Juvenile Status	SI	1	▼	-75.0%	-3
	Truancy	TR	1	A	_	+1
	Emancipation	EP	0	▼	-100.0%	-1
	Show Cause	SC	0	▼	-100.0%	-1
	Total		990	▼	-6.3%	-66
	GRAND TOTAL		1,985	A	0.4%	+7

^{*} Compared to same time period as previous year

^{**} Case Type Categories are defined in the 2017 Virginia Judicial Workload Assessment

January 2025 thru June 2025 Filings (Compared to January 2024 thru June 2024)

Henry
District: 21 FIPS: 089

Filings by Major Case Category**				
Category	Summary	Change	% Change	Absolute Change
Adult Criminal	360	▼	-3.2%	-12
Child Dependency	133	A	-5.0%	-7
Child in Need of Services/Supervision	2	A	+100.0%	+1
Custody and Visitation	672	▼	-11.1%	-84
Delinquency	91	A	+44.4%	+28
Juvenile Miscellaneous	30	A	-14.3%	-5
New to Workload Study	1	▼	-75.0%	-3
Other	156	A	-4.9%	-8
Protective Orders	87	A	+1.2%	+1
Support	441	A	+34.9%	+114
Traffic	12	▼	-60.0%	-18
GRAND TOTAL	1,985	A	0.4%	+7


^{*} Compared to same time period as previous year

^{**} Case Type Categories are defined in the 2017 Virginia Judicial Workload Assessment

Martinsville

January 2025 thru June 2025 Filings (Compared to January 2024 thru June 2024)

District: 21 FIPS: 690



Filings by Division & Code

Division	Case Type Description	Code	Summary	Change	% Change	Absolute Change
^ dl#	Show Cause	SC	134	A	+88.7%	+63
Adult	Civil Support	VS	64	▼	-19.0%	-15
	Misdemeanor	CM	60	▼	-4.8%	-3
	Other	ОТ	50	A	+25.0%	+10
	Felony	CF	26	A	+85.7%	+12
	Capias	CA	17	A	+88.9%	+8
	Family Abuse - Protective Order	FP	15	A	+25.0%	+3
	Motion - Protective Order	MP	5	A	+150.0%	+3
	Criminal Support	CS	1	A	-	+1
	Protective Order	PC	1	\Leftrightarrow		-
	Restricted License for Non-Support	SL	1	A	-	+1
	Violation of Protective Order	PV	1	▼	-75.0%	-3
	Total		375	A	27.1%	+80
Juvenile	Custody Visitation	CV	183	A	+10.2%	+17
Juvenne	Misdemeanor	DM	19	▼	-34.5%	-10
	Abuse and Neglect	AN	13	A	+1,200.0%	+12
	Emergency Custody Order	EC	10	A	+150.0%	+6
	Traffic	Т	10	▼	-33.3%	-5
	Felony	DF	9	▼	-40.0%	-6
	Temporary Detention Order	TD	6	▼	-14.3%	-1
	Capias	CA	4	A	+300.0%	+3
	Paternity	PT	4	▼	-55.6%	-5
	Permanency Planning	PH	3	▼	-57.1%	-4
	Child In Need of Services	CS	2	A	-	+2
	Foster Care Review	FC	2	A	+100.0%	+1
	Initial Foster Care	IF	2	A	+100.0%	+1
	Non-Family Abuse Protective Order	AP	1	A	-	+1
	Relief of Custody	CR	1	▼	-50.0%	-1
	Remand Custody	RC	1	\leftrightarrow		-
	Truancy	TR	1	▼	-83.3%	-5
	Voluntary Continuing Services and Suppor	t Agreen VA	1	A	-	+1
	Child at Risk	RI	0	▼	-100.0%	-7
	Motion - Protective Order	MP	Ö	▼	-100.0%	-3
	Remand Visitation	RV	0	▼	-100.0%	-1
	Status	ST	Ö	▼	-100.0%	-1
	Total		272	▼	-1.8%	-5
	GRAND TOTAL		647	A	13.1%	+75

Summary	Change	% Change	Absolute Change
156	A	+21.9%	+28
22	A	+15.8%	+3
3	A	-50.0%	-3
187	▼	+6.9%	+12
32	A	-28.9%	-13
0	▼	-100.0%	-1
67	A	+26.4%	+14
	156 22 3 187 32 0	156 22 3 187 32 0 ▼	156

^{*} Compared to same time period as previous year

^{**} Case Type Categories are defined in the 2017 Virginia Judicial Workload Assessment

The data reported reflect the case management system. The case types reported may not necessitate judicial involvement.

CPSS - JCMS CASELOAD STATISTICS OF THE JUVENILE & DOMESTIC RELATIONS DISTRICT COURTS January 2025 thru June 2025 Filings (Compared to January 2024 thru June 2024)				rtinsville FIPS: 690	
Protective Orders Support	21 149	A	+23.5% +31.9%	+4 +36	
Traffic	10	▼	-33.3%	-5	
GRAND TOTAL	647	A	13.1%	+75	

** Case Type Categories are defined in the 2017 Virginia Judicial Workload Assessment


The data reported reflect the case management system. The case types reported may not necessitate judicial involvement.

7/16/2025 10:09:40AM

January 2025 thru June 2025 Filings (Compared to January 2024 thru June 2024)

Patrick

District: 21 FIPS: 141



Filings by Division & Code

Division	Case Type Description	Code	Summary	Change	% Change	Absolute Change
Adult	Civil Support	VS	85	A	+32.8%	+21
Aduit	Show Cause	SC	80	A	+50.9%	+27
	Misdemeanor	CM	59	▼	-13.2%	_ <u>C</u>
	Other	OT	29	A	+16.0%	+4
	Family Abuse - Protective Order	FP	24	A	+9.1%	+2
	Felony	CF	22	▼	-40.5%	-1!
	Capias	CA	10	A	+150.0%	+
	Motion - Protective Order	MP	7	▼	-22.2%	-
	Remand Support	RS	2	\leftrightarrow		
	Restricted License for Non-Support	SL	1	A	-	+
	Violation Family Abuse Protective Order	PS	1	A	-	+
	Non-Family Abuse Protective Order	AP	0		-100.0%	_
	Total		320	A	12.3%	+3
Juvenile	Custody Visitation	CV	246	A	+9.3%	+2
Javenne	Permanency Planning	PH	27	▼	-25.0%	-
	Abuse and Neglect	AN	20	▼	-61.5%	-3
	Misdemeanor	DM	20	A	+25.0%	+
	Traffic	T	14	A	+27.3%	+
	Paternity	PT	9	A	+12.5%	+
	Temporary Detention Order	TD	6	A	+500.0%	+
	Felony	DF	5	A	+150.0%	+
	Foster Care Review	FC	5	▼	-66.7%	-1
	Relief of Custody	CR	5	A	-	+
	Initial Foster Care	IF	4	▼	-76.5%	-1
	Terminate Parental Rights	TP	4	▼	-66.7%	-
	Emergency Custody Order	EC	3	A	+200.0%	+
	Non-Family Abuse Protective Order	AP	3	A	+200.0%	+
	Remand Custody	RC	3	▼	-57.1%	-
	Remand Visitation	RV	3	▼	-57.1%	-
	Status	ST	3	A	-	+
	Family Abuse - Protective Order	FP	2	A	-	+
	Voluntary Continuing Services and Support A	-	2	\leftrightarrow		
	Entrustment	ET	1	A	-	+
	Motion - Protective Order	MP	1	▼	-66.7%	-;
	Show Cause	SC	1	\leftrightarrow		
	Capias	CA	0	▼	-100.0%	-
	Child In Need of Services	CS	0	▼	-100.0%	-
	Total		387	▼	-7.6%	-32
	GRAND TOTAL		707	A	0.4%	+3

Category	Summary	Change	% Change	Absolute Change
Adult Criminal	127	A	-13.0%	-19
Child Dependency	68	A	-49.3%	-66
Child in Need of Services/Supervision	0	▼	-100.0%	-1
Custody and Visitation	255	A	+9.4%	+22
Delinquency	26	A	+30.0%	+6

^{*} Compared to same time period as previous year

^{**} Case Type Categories are defined in the 2017 Virginia Judicial Workload Assessment

The data reported reflect the case management system. The case types reported may not necessitate judicial involvement.

CPSS - JCMS CASELOAD STATISTICS OF THE JUVENILE & DOMESTIC RELATIONS DISTRICT COURTS	
January 2025 thru June 2025 Filings (Compared to January 2024 thru June 2024)	

GRAND TOTAL

District: 21 FIPS: 141 3 Juvenile Miscellaneous \blacktriangle +3 46 Other +7.0% +3 **Protective Orders** 37 +2.8% +1 131 Support +63.8% +51 Traffic 14 ▲ +27.3% +3

707

Patrick

+3

0.4%


^{*} Compared to same time period as previous year

^{**} Case Type Categories are defined in the 2017 Virginia Judicial Workload Assessment

January 2025 thru June 2025 Filings (Compared to January 2024 thru June 2024)

Danville

District: 22 FIPS: 590



Filings by Division & Code

Division	Case Type Description	Code	Summary	Change	% Change	Absolute Change
Adult	Misdemeanor	CM	397	A	+18.2%	+61
Aduit	Show Cause	SC	371	A	+127.6%	+208
	Other	OT	291	A	+7.0%	+19
	Capias	CA	159	▼	-10.2%	-18
	Civil Support	VS	149	▼	-5.1%	-8
	Felony	CF	88	A	+18.9%	+14
	Family Abuse - Protective Order	FP	85	A	+80.9%	+38
	Non-Family Abuse Protective Order	AP	7	\leftrightarrow		-
	Motion - Protective Order	MP	2	\leftrightarrow		-
	Restricted License for Non-Support	SL	2	A	-	+2
	Violation of Protective Order	PV	1	▼	-50.0%	-1
	Total		1,552	A	25.5%	+315
Juvenile	Custody Visitation	CV	228	▼	-23.0%	-68
Juvernie	Misdemeanor	DM	109	A	+4.8%	+5
	Truancy	TR	92	A	+33.3%	+23
	Felony	DF	52	▼	-5.5%	-3
	Status	ST	45	A	+55.2%	+16
	Permanency Planning	PH	19	A	+5.6%	+1
	Foster Care Review	FC	15	A	+50.0%	+5
	Traffic	T	15	A	+7.1%	+1
	Paternity	PT	14	A	+7.7%	+1
	Initial Foster Care	IF	13	A	+116.7%	+7
	Terminate Parental Rights	TP	10	A	+150.0%	+6
	Abuse and Neglect	AN	9	▼	-25.0%	-3
	Child In Need of Services	CS	9	A	+12.5%	+1
	Mental Commitment	MC	7	A	+250.0%	+5
	Temporary Detention Order	TD	6	A	+50.0%	+2
	Other	ОТ	5	\Leftrightarrow		-
	Family Abuse - Protective Order	FP	4	A	-	+4
	Non-Family Abuse Protective Order	AP	2	▼	-80.0%	-8
	Relief of Custody	CR	2		-	+2
	Special Immigrant Juvenile Status	SI	2	A	+100.0%	+1
	Emergency Custody Order	EC	1	\leftrightarrow		-
	Civil Violation	CI	0	▼	-100.0%	-4
	Emancipation	EP	0	▼	-100.0%	-1
	Entrustment	ET	0	▼	-100.0%	-3
	Voluntary Continuing Services and Suppo	ort Agreen VA	0	▼	-100.0%	-1
	Total		659	▼	-1.6%	-11
	GRAND TOTAL		2,211	A	15.9%	+304
	0.0.0.0.0		-,- · ·		13.370	. 30

Category	Summary	Change	% Change	Absolute Change
Adult Criminal	823	A	+13.8%	+100
Child Dependency	68	A	+25.9%	+14
Child in Need of Services/Supervision	101	A	+31.2%	+24
Custody and Visitation	242	▼	-21.7%	-67
Delinquency	161	▼	+1.3%	+2

^{*} Compared to same time period as previous year

^{**} Case Type Categories are defined in the 2017 Virginia Judicial Workload Assessment

The data reported reflect the case management system. The case types reported may not necessitate judicial involvement.

CPSS - JCMS CASELOAD STATISTICS OF THE JUVENILE & DOMESTIC RELATIONS DISTRICT COURTS
--

January 2025 thru June 2025 Filings (Compared to January 2024 thru June 2024)

Danville District: 22 FIPS: 590

GRAND TOTAL	2,211	A	15.9%	+304
Traffic	15	A	+7.1%	+1
Support	344	A	+84.9%	+158
Protective Orders	100	A	+51.5%	+34
Other	310	A	+9.2%	+26
New to Workload Study	2	\leftrightarrow	-60.0%	-3
Juvenile Miscellaneous	45	A	+50.0%	+15

^{*} Compared to same time period as previous year

^{**} Case Type Categories are defined in the 2017 Virginia Judicial Workload Assessment

January 2025 thru June 2025 Filings (Compared to January 2024 thru June 2024)

Franklin County
District: 22 FIPS: 067

2025 Overall GRAND TOTAL Distribution of Caseload Change* Percentage (%) of Caseload 2025 <u>2024</u> -95 Adult 49% Adult 1,778 873 5.8% ▲ +48 44.0% 49.1% -5.1% 51% -13.6% **▼** -143 56.0% 50.9% Juvenile 905 Juvenile **GRAND TOTAL** 1,778 100% -5.1% **▼** -95 **GRAND TOTAL** 100% 100% 2024

Filings by Division & Code

Division	Case Type Description	Code	Summary	Change	% Change	Absolute Chang
Adult	Civil Support	VS	206	A	+3.0%	+
Addit	Misdemeanor	CM	186	▼	-12.7%	-2
	Show Cause	SC	158	A	+37.4%	+4
	Other	OT	130	▼	-10.3%	-1
	Felony	CF	84	A	+236.0%	+5
	Family Abuse - Protective Order	FP	48	▼	-29.4%	-2
	Capias	CA	23	▼	-4.2%	-
	Non-Family Abuse Protective Order	AP	15	▼	-31.8%	-
	Motion - Protective Order	MP	11	A	+120.0%	+
	Violation of Protective Order	PV	10	A	+100.0%	+
	Remand Support	RS	1	▼	-66.7%	-
	Restricted License for Non-Support	SL	1	A	-	+
	Total		873	A	5.8%	+4
Juvenile	Custody Visitation	CV	495	▼	-11.1%	-6
dverine	Misdemeanor	DM	108	▼	-32.1%	-5
	Abuse and Neglect	AN	50	▼	-45.7%	-4
	Status	ST	38	A	+26.7%	+
	Traffic	T	36	A	+80.0%	+1
	Motion - Protective Order	MP	34	A	+21.4%	+
	Permanency Planning	PH	30	A	+7.1%	+
	Felony	DF	28	A	+64.7%	+1
	Foster Care Review	FC	14	▼	-33.3%	-
	Initial Foster Care	IF	13	A	+8.3%	+
	Truancy	TR	9	▼	-30.8%	-
	Child In Need of Services	CS	8	▼	-46.7%	-
	Temporary Detention Order	TD	8	A	-	+
	Paternity	PT	7	A	+16.7%	+
	Emergency Custody Order	EC	5	A	-	+
	Non-Family Abuse Protective Order	AP	5	A	+150.0%	+
	Terminate Parental Rights	TP	4	\Leftrightarrow		
	Entrustment	ET	3	A	-	+
	Remand Custody	RC	2	▼	-86.7%	-1
	Remand Visitation	RV	2	▼	-88.2%	-1
	Restoration of Parental Rights	RR	2	A	-	+
	Voluntary Continuing Services and Support	t Agreen VA	2	A	-	+
	Civil Violation	CI	1	▼	-50.0%	-
	Mental Commitment	MC	1	A	_	+
	Capias	CA	Ö	▼	-100.0%	-
	Relief of Custody	CR	Ŏ	▼	-100.0%	-
	Special Immigrant Juvenile Status	SI	Ŏ	· ▼	-100.0%	-
	Total		905	▼	-13.6%	-14

Category	Summary	Change	% Change	Absolute Change
Adult Criminal	352	A	+13.2%	+41
Child Dependency	116	A	-29.7%	-49

^{*} Compared to same time period as previous year

^{**} Case Type Categories are defined in the 2017 Virginia Judicial Workload Assessment

The data reported reflect the case management system. The case types reported may not necessitate judicial involvement.

CPSS - JCMS CASELOAD STATISTICS OF THE JUVENILE & January 2025 thru June 2025 Filings (Compared to January 2025)		Franklin County District: 22 FIPS: 067		
Child in Need of Services/Supervision	17 ▼	-39.3%	-11	
Custody and Visitation	502	-10.8%	-61	
Delinquency	136 ▼	-23.2%	-41	
Juvenile Miscellaneous	38 ▲	+26.7%	+8	
New to Workload Study	1 ▼	-66.7%	-2	
Other	151	-16.1%	-29	
Protective Orders	113	-9.6%	-12	
Support	316 ▲	+16.6%	+45	
Traffic	36 ▲	+80.0%	+16	

1,778

GRAND TOTAL

The data reported reflect the case management system. The case types reported may not necessitate judicial involvement.

-95

-5.1%

^{*} Compared to same time period as previous year

^{**} Case Type Categories are defined in the 2017 Virginia Judicial Workload Assessment

PittsylvaniaDistrict: 22 FIPS: 143

January 2025 thru June 2025 Filings (Compared to January 2024 thru June 2024)

2025 Overall GRAND TOTAL Distribution of Caseload Change* Percentage (%) of Caseload 2025 <u>2024</u> -71 49% Adult 48.7% 1,771 Adult 862 -2.6% **▼** -23 48.0% -3.9% 909 51% -5.0% **T** -48 52.0% Juvenile Juvenile 51.3% 2025 **GRAND TOTAL** 1,771 100% -3.9% **T** -71 **GRAND TOTAL** 100% 100% 2024

Filings by Division & Code

Division	Case Type Description	Code	Summary	Change	% Change	Absolute Change
Adult	Civil Support	VS	201	▼	-19.0%	-47
Addit	Show Cause	SC	199	A	+34.5%	+51
	Misdemeanor	CM	169	▼	-17.6%	-36
	Other	ОТ	141	▼	-1.4%	-2
	Family Abuse - Protective Order	FP	63	\leftrightarrow		-
	Capias	CA	36	A	+28.6%	+8
	Felony	CF	27	A	+3.8%	+1
	Motion - Protective Order	MP	9	\Leftrightarrow		-
	Violation of Protective Order	PV	7	▼	-12.5%	-1
	Non-Family Abuse Protective Order	AP	5	A	+25.0%	+1
	Remand Support	RS	2	A	+100.0%	+1
	Restricted License for Non-Support	SL	2	A	-	+2
	Violation Family Abuse Protective Order	PS	1	▼	-50.0%	-1
	Total		862	▼	-2.6%	-23
Juvenile	Custody Visitation	CV	546	▼	-15.6%	-101
Javenne	Misdemeanor	DM	58	\leftrightarrow		-
	Permanency Planning	PH	42	A	+55.6%	+15
	Abuse and Neglect	AN	39	A	+11.4%	+4
	Felony	DF	23	A	+91.7%	+11
	Traffic	Т	23	▼	-4.2%	-1
	Child In Need of Services	CS	21	A	+23.5%	+4
	Foster Care Review	FC	20	\leftrightarrow		-
	Status	ST	16	A	+77.8%	+7
	Initial Foster Care	IF	14	▼	-12.5%	-2
	Truancy	TR	14	A	+75.0%	+6
	Child at Risk	RI	13	▼	-35.0%	-7
	Non-Family Abuse Protective Order	AP	12	A	+140.0%	+7
	Terminate Parental Rights	TP	10	A	+66.7%	+4
	Voluntary Continuing Services and Support	Agreen VA	10	▼	-52.4%	-11
	Paternity	PT	9	▼	-50.0%	-9
	Remand Custody	RC	9	A	-	+9
	Remand Visitation	RV	9	A	-	+9
	Temporary Detention Order	TD	7	A	+40.0%	+2
	Emergency Custody Order	EC	4	A	+100.0%	+2
	Relief of Custody	CR	4	A	+33.3%	+1
	Capias	CA	2	A	-	+2
	Motion - Protective Order	MP	2	\leftrightarrow		-
	Other	ОТ	1	A	-	+1
	Show Cause	SC	1	<u> </u>	-	+1
	Civil Violation	CI	0	<u>−</u>	-100.0%	-1
	Emancipation	EP	0	<u> </u>	-100.0%	-1
	Total		909	▼	-5.0%	-48
	GRAND TOTAL		1,771		-3.9%	-71
	GRAND I CIAL		1,771	▼	-3.370	-/1

The data reported reflect the case management system. The case types reported may not necessitate judicial involvement.

^{*} Compared to same time period as previous year

^{**} Case Type Categories are defined in the 2017 Virginia Judicial Workload Assessment

January 2025 thru June 2025 Filings (Compared to January 2024 thru June 2024)

PittsylvaniaDistrict: 22 FIPS: 143

Filings by Major Case Category**				
Category	Summary	Change	% Change	Absolute Change
Adult Criminal	343	▼	-14.3%	-57
Child Dependency	152	A	+2.7%	+4
Child in Need of Services/Supervision	35	A	+40.0%	+10
Custody and Visitation	555	▼	-16.5%	-110
Delinquency	84	A	+20.0%	+14
Juvenile Miscellaneous	16	▼	+60.0%	+6
New to Workload Study	0	▼	-100.0%	-1
Other	173	A	+14.6%	+22
Protective Orders	91	A	+9.6%	+8
Support	299	A	+12.8%	+34
Traffic	23	▼	-4.2%	-1
GRAND TOTAL	1,771	▼	-3.9%	-71


^{*} Compared to same time period as previous year

 $^{^{\}star\star}$ Case Type Categories are defined in the 2017 Virginia Judicial Workload Assessment

Roanoke

January 2025 thru June 2025 Filings (Compared to January 2024 thru June 2024)

District: 23 FIPS: 770



Filings by Division & Code

	GRAND TOTAL		5,035	A	7.5%	+351
	Total		2,681	A	4.0%	+103
	Restricted Operators License	RL	0	▼	-100.0%	-1
	Restoration of Parental Rights	RR	0	<u> </u>	-100.0%	-1
	Family Abuse - Protective Order	FP	0	▼	-100.0%	-1
	Emancipation Civil Violation	EP CI	1	A	-100.0%	+1 -1
	Other	OT	3	A	+200.0%	+2
	Capias	CA	4	A	+33.3%	+1
	Remand Visitation	RV	5	▼	-70.6%	-12
	Emergency Custody Order	EC	7	▼	-50.0%	-7
	Remand Custody	RC	11	▼	-47.6%	-10
	Entrustment	ET	11	A	+120.0%	+6
	Child In Need of Services	CS	11	\leftrightarrow		-
	Relief of Custody	CR	14	▼	-44.0%	-11
	Voluntary Continuing Services and Support Agreen		15	A	+400.0%	+12
	Non-Family Abuse Protective Order	AP	18	<u> </u>	+28.6%	+4
	Paternity	PT	21	<u> </u>	+5.0%	+1
	Motion - Protective Order	MP	24	<u>.</u>	-38.5%	-15
	Mental Commitment	MC	25	· •	-34.2%	-13
	Temporary Detention Order	TD	42	· ·	-34.4%	-22
	Initial Foster Care	IF	46	▼	-20.7%	-12
	Terminate Parental Rights	TP	51	•	-12.1%	-7
	Status	ST	52	^	+18.2%	+16
	Felony	DF	56	A	+40.0%	+24
	Special Immigrant Juvenile Status	SI	70 68	× ×	-9.1% +54.5%	-7 +24
	Foster Care Review Traffic	FC T	71	*	-9.0% -9.1%	
	Abuse and Neglect	AN	98		-25.8%	-34 -7
	Permanency Planning	PH	128	_	+14.3%	+16
	Truancy	TR	153	A	+54.5%	+54
	Misdemeanor	DM	260	A	+26.8%	+55
Juvenile	Custody Visitation	CV	1,416	A	+5.0%	+67
	Total		2,354	<u> </u>	11.8%	+248
	Bond Forfeiture	BF	0		-100.0%	-1
	Protective Order	PC	1	_	400.004	+1
	Criminal Support	CS	1	A	-	+1
	Restricted License for Non-Support	SL	2	V	-60.0%	-3
	Remand Support	RS	3	▼	-72.7%	-8
	Capias	CA	12	▼	-14.3%	-2
	Motion - Protective Order	MP	21	▼	-19.2%	-5
	Non-Family Abuse Protective Order	AP	24	A	+50.0%	+8
	Violation of Protective Order	PV	26	A	+100.0%	+13
	Felony	CF	108	A	+17.4%	+16
	Family Abuse - Protective Order	FP	212	▼	-3.6%	-8
	Other	ОТ	399	▼	-3.6%	-15
	Civil Support	VS	419		-6.7%	-30
Adult	Show Cause	SC	537	Ā	+86.5%	+249
A 1 14	Misdemeanor	CM	589	A	+5.7%	+32
				Change		

^{*} Compared to same time period as previous year

^{**} Case Type Categories are defined in the 2017 Virginia Judicial Workload Assessment

The data reported reflect the case management system. The case types reported may not necessitate judicial involvement.

January 2025 thru June 2025 Filings (Compared to January 2024 thru June 2024)

Roanoke District: 23 FIPS: 770


Category	Summary	Change	% Change	Absolute Change
Adult Criminal	884	A	+7.9%	+65
Child Dependency	434	A	-7.9%	-37
Child in Need of Services/Supervision	164	A	+49.1%	+54
Custody and Visitation	1,437	A	+5.0%	+68
Delinquency	320	A	+29.0%	+72
Juvenile Miscellaneous	56	A	+24.4%	+11
New to Workload Study	68	▼	+51.1%	+23
Other	492	▼	-15.2%	-88
Protective Orders	299	▼	-6.3%	-20
Support	811	A	+35.2%	+211
Traffic	70	▼	-10.3%	-8
GRAND TOTAL	5,035	A	7.5%	+351

^{*} Compared to same time period as previous year

^{**} Case Type Categories are defined in the 2017 Virginia Judicial Workload Assessment

January 2025 thru June 2025 Filings (Compared to January 2024 thru June 2024)

Roanoke County
District: 23 FIPS: 161



Filings by Division & Code

Division	Case Type Description	Code	Summary	Change	% Change	Absolute Change
Adult	Civil Support	VS	233	A	+1.3%	+3
Addit	Show Cause	SC	231	A	+35.9%	+61
	Misdemeanor	CM	216	A	+6.9%	+14
	Other	OT	142	A	+1.4%	+2
	Family Abuse - Protective Order	FP	82	▼	-17.2%	-17
	Felony	CF	39	▼	-4.9%	-2
	Capias	CA	24	A	+84.6%	+11
	Remand Support	RS	16	\leftrightarrow		-
	Motion - Protective Order	MP	6	▼	-53.8%	-7
	Non-Family Abuse Protective Order	AP	5	▼	-61.5%	-8
	Protective Order	PC	1	A	-	+1
	Restricted License for Non-Support	SL	1	\leftrightarrow		-
	Violation of Protective Order	PV	11	\leftrightarrow		_
	Total		997	A	6.2%	+58
Juvenile	Custody Visitation	CV	635	▼	-16.2%	-123
aveille	Misdemeanor	DM	131	▼	-12.1%	-18
	Traffic	T	74	\leftrightarrow		-
	Abuse and Neglect	AN	72	▼	-5.3%	-4
	Permanency Planning	PH	49	▼	-3.9%	-2
	Truancy	TR	41	A	+28.1%	+9
	Foster Care Review	FC	27	A	+22.7%	+5
	Felony	DF	20	▼	-47.4%	-18
	Initial Foster Care	IF	20	▼	-20.0%	-5
	Terminate Parental Rights	TP	19	▼	-13.6%	-3
	Voluntary Continuing Services and Support Agreen	VA	18	▼	-5.3%	-1
	Remand Custody	RC	16	A	+45.5%	+5
	Status	ST	11	_	-87.9%	-80
	Child In Need of Services	CS	10	▼	-28.6%	-4
	Motion - Protective Order	MP	9	▼	-35.7%	-5
	Non-Family Abuse Protective Order	AP	8	▼	-33.3%	-4
	Temporary Detention Order	TD	8	A	+14.3%	+1
	Entrustment	ET	5	A	+150.0%	+3
	Relief of Custody	CR	4	▼	-20.0%	-1
	Civil Violation	CI	2	▼	-33.3%	-1
	Other	ОТ	2	A	_	+2
	Special Immigrant Juvenile Status	SI	2	▼	-66.7%	-4
	Capias	CA	1	\Leftrightarrow		-
	Emergency Custody Order	EC	1	A	-	+1
	Paternity	PT	1	▼	-92.3%	-12
	Remand Visitation	RV	1	A	-	+1
	Total		1,187	▼	-17.9%	-258
	GRAND TOTAL		2,184	▼	-8.4%	-200

Category	Summary	Change	% Change	Absolute Change
Adult Criminal	400	A	+16.6%	+57
Child Dependency	214	A	-3.6%	-8

^{*} Compared to same time period as previous year

^{**} Case Type Categories are defined in the 2017 Virginia Judicial Workload Assessment

The data reported reflect the case management system. The case types reported may not necessitate judicial involvement.

CPSS - JCMS CASELOAD STATISTICS OF THE JUVENILE & DOMESTIC RELATIONS DISTRICT COURTS January 2025 thru June 2025 Filings (Compared to January 2024 thru June 2024)			Roanoke County District: 23 FIPS: 161		
Child in Need of Services/Supervision	51 ▼	+10.9%	+5		
Custody and Visitation	636 ▼	-17.5%	-135		
Delinquency	152 ▼	-19.1%	-36		
Juvenile Miscellaneous	11	-87.9%	-80		
New to Workload Study	4 ▼	-55.6%	-5		
Other	186 ▲	+6.9%	+12		
Protective Orders	110 ▼	-27.2%	-41		
Support	346 ▲	+9.8%	+31		
Traffic	74 ↔		0		

2,184

-8.4%

-200

GRAND TOTAL

The data reported reflect the case management system. The case types reported may not necessitate judicial involvement.

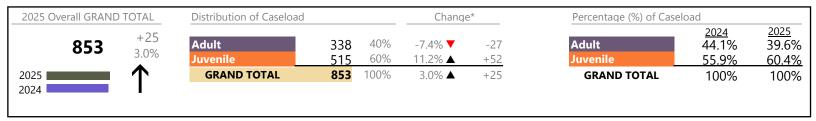
^{*} Compared to same time period as previous year

^{**} Case Type Categories are defined in the 2017 Virginia Judicial Workload Assessment

January 2025 thru June 2025 Filings (Compared to January 2024 thru June 2024)

Salem

District: 23 FIPS: 775



Filings by Division & Code

Adult Civil Support VS 69 V Misdemeanor CM 65 V Show Cause SC 64 A + Other OT 58 V	-5.5% 41.4% 56.1% -4.9% +6.7% 40.9% 50.0%	-46 -46 +23 -3 +2
Misdemeanor CM 65 ▼ Show Cause SC 64 ▲ + Other OT 58 ▼	41.4% 56.1% -4.9% +6.7%	-46 +23 -3 +2
Misdemeanor CM 65 ▼ Show Cause SC 64 ▲ + Other OT 58 ▼	56.1% -4.9% +6.7% 40.9%	+23 -3 +2
Show Cause SC 64 + Other OT 58	-4.9% +6.7% 40.9%	-3 +2 -
Other OT 58	+6.7% 40.9%	+2
	40.9%	-
Tairily Abase Trotective Oraci	40.9%	-
Capias CA 19 ↔		Ω
		-9
		+6
Motion - Protective Order MP 3 ↔		-
Non-Family Abuse Protective Order AP 3	_	+3
Criminal Support CS 1	-	+1
Violation of Protective Order PV 1 ↔		-
	-7.4%	-27
Juvenile Custody Visitation CV 178	-9.2%	-18
	55.4%	+36
	14.6%	-6
	11.1%	+3
	52.6%	+10
	+4.3%	+1
	14.3%	+15
Remand Custody RC 22 \blacktriangle +2	66.7%	+16
	66.7%	+16
Foster Care Review FC 13	18.8%	-3
	14.3%	+1
Temporary Detention Order TD 7 ↔		-
Terminate Parental Rights TP 6	-	+6
	44.4%	-4
Voluntary Continuing Services and Support Agreen VA 5 ▼ -	16.7%	-1
Emergency Custody Order EC 2 🔺 +1	00.0%	+1
Special Immigrant Juvenile Status SI 2	-	+2
Capias CA 1	-	+1
Paternity PT 1 T	75.0%	-3
Relief of Custody CR 1	50.0%	-1
Show Cause SC 1 ▲	-	+1
Child In Need of Services CS 0 ▼ -1	00.0%	-1
Mental Commitment MC 0 ▼ -1	00.0%	-19
Non-Family Abuse Protective Order AP 0 ▼ -1	00.0%	-1
	11.2%	+52
GRAND TOTAL 853 ▲	3.0%	+25

Category	Summary	Change	% Change	Absolute Change
Adult Criminal	123	▼	-32.4%	-59
Child Dependency	82	A	+22.4%	+15
Child in Need of Services/Supervision	0	▼	-100.0%	-1
Custody and Visitation	179	▼	-10.5%	-21
Delinquency	132	A	+57.1%	+48

^{*} Compared to same time period as previous year

^{**} Case Type Categories are defined in the 2017 Virginia Judicial Workload Assessment

The data reported reflect the case management system. The case types reported may not necessitate judicial involvement.

CPSS - JCMS CASELOAD STATISTICS OF THE JUVENILE & DOMESTIC RELATIONS DISTRICT COURTS	,
January 2025 thru June 2025 Filings (Compared to January 2024 thru June 2024)	

GRAND TOTAL

District: 23 FIPS: 775 Juvenile Miscellaneous 24 +4.3% lack+1 New to Workload Study 2 +2 Other 121 +16.3% +17 **Protective Orders** 46 +12.2% +5 Support 109 +28.2% +24

35

853

The data reported reflect the case management system. The case types reported may not necessitate judicial involvement.

Traffic

Salem

-6 +25

-14.6%

3.0%

^{*} Compared to same time period as previous year

^{**} Case Type Categories are defined in the 2017 Virginia Judicial Workload Assessment

Amherst

January 2025 thru June 2025 Filings (Compared to January 2024 thru June 2024)

District: 24 FIPS: 009



Filings by Division & Code

Division Case Type Description Code Summary Change Khange Absolut							
Show Cause SC 103	Division	Case Type Description	Code	Summary	Change	% Change	Absolute Change
Show Cause	Adult				▼		-3
Other OT 89 ✓ −6.3% Felony CF 59 ✓ −14.5% Family Abuse - Protective Order FP 51 ✓ −8.9% Capias CA 14 Å +7.7% Motion - Protective Order MP 13 ✓ −223.5% Remand Support RS 3 ✓ −50.0% Violation of Protective Order PV 2 ✓ −66.7% Non-Family Abuse Protective Order AP 1 ✓ −66.7% Non-Family Abuse Protective Order AP 1 ✓ −66.7% Total 542 ✓ −10.9% Custody Visitation CV 293 ✓ −23.5% Misdemeanor DM 52 A +30.0% Traffic T 39 ✓ −17.0% Abuse and Neglect AN 27 A +42.1% Paternity PT 17 A +54.5% <tr< td=""><td>Addit</td><td></td><td></td><td></td><td>_</td><td></td><td>-4</td></tr<>	Addit				_		-4
Felony		Misdemeanor			▼		-26
Family Abuse - Protective Order			OT		▼		-6
Capias			CF		▼		-10
Motion - Protective Order MP			FP	51	▼		-5
Remand Support		Capias	CA	14	A		+1
Violation of Protective Order		Motion - Protective Order	MP	13	▼	-23.5%	-4
Non-Family Abuse Protective Order		Remand Support	RS	3	▼	-50.0%	-3
Total		Violation of Protective Order	PV	2	▼	-66.7%	-4
Custody Visitation		Non-Family Abuse Protective Order	AP	1	▼	-66.7%	-2
Misdemeanor DM 52		Total		542	▼	-10.9%	-66
Misdemeanor	luvanila	Custody Visitation	CV	293	▼	-23.5%	-90
Abuse and Neglect Paternity PT Paternity PT	Juvenne	Misdemeanor	DM	52	A	+30.0%	+12
Abuse and Neglect Paternity PT Paternity PT		Traffic	Т	39	▼	-17.0%	-8
Truancy TR 17 ▼ -37.0% Child In Need of Services CS 15 ▲ +66.7% Remand Custody RC 7 ▼ -22.2% Remand Visitation RV 7 ▼ -22.2% Status ST 7 ▲ +75.0% Terminate Parental Rights TP 7 ▲ +600.0% Foster Care Review FC 6 ▼ -25.0% Initial Foster Care IF 6 ▲ +50.0% Felony DF 4 ♥ Permanency Planning PH 4 ▼ -50.0% Temporary Detention Order TD 4 ▼ -60.0% Other OT 3 A - - Relief of Custody CR 3 A - - Emergency Custody Order EC 2 A - - Entrustment ET 2 ▼ -60.0% Motion - Protective Order MP 2 ▼ -33.3% Voluntary Continuing Services and Support Agreen VA 2 A +100.0% Emancipation EP 1 A - <t< td=""><td></td><td>Abuse and Neglect</td><td>AN</td><td>27</td><td>A</td><td>+42.1%</td><td>+8</td></t<>		Abuse and Neglect	AN	27	A	+42.1%	+8
Child In Need of Services CS 15 ▲ +66.7% Remand Custody RC 7 ▼ -22.2% Remand Visitation RV 7 ▼ -22.2% Status ST 7 Å +75.0% Terminate Parental Rights TP 7 Å +600.0% Foster Care Review FC 6 ▼ -25.0% Initial Foster Care IF 6 Å +50.0% Felony DF 4 Ф -25.0% Initial Foster Care IF 6 Å +50.0% Felony DF 4 Ф -50.0% Felony DF 4 Ф -60.0% Temporary Detention Order OT 3 A - Relief of Custody CR 3 A - Emergency Custody		Paternity	PT	17	A	+54.5%	+6
Remand Custody RC 7 ▼ -22.2% Remand Visitation RV 7 ▼ -22.2% Status ST 7 ▲ +75.0% Terminate Parental Rights TP 7 ▲ +600.0% Foster Care Review FC 6 ▼ -25.0% Initial Foster Care IF 6 ▲ +50.0% Felony DF 4 Φ Permanency Planning PH 4 ▼ -50.0% Temporary Detention Order TD 4 ▼ -60.0% Other OT 3 ▲ - Relief of Custody CR 3 ▲ - Emergency Custody Order EC 2 ▲ - Entrustment ET 2 ▼ -60.0% Motion - Protective Order MP 2 ▼ -33.3% Voluntary Continuing Services and Support Agreen VA 2 A +100.0% Emancipation EP 1 A - -75.0% Special Immig		Truancy	TR	17	▼	-37.0%	-10
Remand Visitation RV 7 V -22.2% Status ST 7 A +75.0% Terminate Parental Rights TP 7 A +600.0% Foster Care Review FC 6 V -25.0% Initial Foster Care IF 6 A +50.0% Felony DF 4 → Permanency Planning PH 4 ▼ -50.0% Temporary Detention Order TD 4 ▼ -50.0% Other OT 3 A - Relief of Custody CR 3 A - Emergency Custody Order EC 2 A - Emtrustment ET 2 V -60.0% Motion - Protective Order MP 2 V -33.3% Voluntary Continuing Services and Support Agreen VA 2 A +100.0% Emancipation EP 1 A - Non-Family Abuse Protective Order AP 1 V -75.0% Special Immigran		Child In Need of Services	CS	15	A	+66.7%	+6
Status ST 7 ▲ +75.0% Terminate Parental Rights TP 7 ▲ +600.0% Foster Care Review FC 6 ▼ -25.0% Initial Foster Care IF 6 ▲ +50.0% Felony DF 4 Φ Permanency Planning PH 4 ▼ -50.0% Temporary Detention Order TD 4 ▼ -60.0% Other OT 3 ▲ - Relief of Custody CR 3 ▲ - Emergency Custody Order EC 2 ▲ - Entrustment ET 2 ▼ -60.0% Motion - Protective Order MP 2 ▼ -33.3% Voluntary Continuing Services and Support Agreen VA 2 ▲ +100.0% Emancipation EP 1 ▲ - Non-Family Abuse Protective Order AP 1 ▼ -75.0% Special Immigrant Juvenile Status SI 0 ▼ -100.0% <td></td> <td>Remand Custody</td> <td>RC</td> <td>7</td> <td>▼</td> <td>-22.2%</td> <td>-2</td>		Remand Custody	RC	7	▼	-22.2%	-2
Terminate Parental Rights Foster Care Review FC Foster Care Review FC Felony Felony Permanency Planning Felony Permanency Planning Felony Felony Permanency Planning FE		Remand Visitation	RV	7	▼	-22.2%	-2
Foster Care Review FC 6		Status	ST	7	A	+75.0%	+3
Foster Care Review Initial Foster Care IF 6 A +50.0% Felony DF 4 Permanency Planning PH 4 V -50.0% Temporary Detention Order Other Other Relief of Custody Emergency Custody Order Entrustment ET Entrustment Motion - Protective Order WP Voluntary Continuing Services and Support Agreen VA Emancipation Non-Family Abuse Protective Order Special Immigrant Juvenile Status IF B 4 C-25.0% 1 4 C-25.0% 1 4 C-50.0% 1 4 C-60.0% 1 4 C-60.0% 1 4 C-75.0% 1 4 C-75.0% 1 C-75.		Terminate Parental Rights	TP	7	A	+600.0%	+6
Initial Foster Care Felony Permanency Planning PH 4 V -50.0% Temporary Detention Order Other Relief of Custody Emergency Custody Order Entrustment Motion - Protective Order Voluntary Continuing Services and Support Agreen VA Emancipation Non-Family Abuse Protective Order Special Immigrant Juvenile Status PH 4 -50.0% 1 4 -50.0% 1 4 -50.0% 1 4 -60.0% 2 A -60.0% 1 -75.0% 1 -75.0% 1 -75.0%			FC	6	▼	-25.0%	-2
Felony Permanency Planning PH 4 ▼ -50.0% Temporary Detention Order TD 4 ▼ -60.0% Other Other Other Relief of Custody CR 3 ▲ - Emergency Custody Order EC Entrustment ET 2 ▼ -60.0% Motion - Protective Order MP 2 ▼ -33.3% Voluntary Continuing Services and Support Agreen VA Emancipation EP 1 Non-Family Abuse Protective Order Special Immigrant Juvenile Status SI O ▼ -100.0%		Initial Foster Care	IF		A	+50.0%	+2
Permanency Planning PH 4		Felony	DF		\leftrightarrow		-
Temporary Detention Order Other Oth			PH	4	▼	-50.0%	-4
Other Relief of Custody CR 3 A - Emergency Custody Order EC Entrustment Motion - Protective Order Voluntary Continuing Services and Support Agreen VA Emancipation EP 1 Non-Family Abuse Protective Order Special Immigrant Juvenile Status OT 3 A			TD	4	▼	-60.0%	-6
Relief of Custody Emergency Custody Order ED Entrustment MP CI Motion - Protective Order Voluntary Continuing Services and Support Agreen VA Emancipation ED Non-Family Abuse Protective Order Special Immigrant Juvenile Status CI A - CI CI CI CI CI CI CI CI CI			ОТ	3	A	_	+3
Emergency Custody Order EC 2		Relief of Custody	CR		A	_	+3
Entrustment ET 2 V -60.0% Motion - Protective Order MP 2 V -33.3% Voluntary Continuing Services and Support Agreen VA 2 +100.0% Emancipation EP 1			EC		A	-	+2
Motion - Protective OrderMP2▼-33.3%Voluntary Continuing Services and Support Agreen VA2▲+100.0%EmancipationEP1▲-Non-Family Abuse Protective OrderAP1▼-75.0%Special Immigrant Juvenile StatusSI0▼-100.0%			ET		▼	-60.0%	-3
Voluntary Continuing Services and Support Agreen VA2▲+100.0%EmancipationEP1▲-Non-Family Abuse Protective OrderAP1▼-75.0%Special Immigrant Juvenile StatusSI0▼-100.0%		Motion - Protective Order	MP		▼	-33.3%	-1
Emancipation EP 1		Voluntary Continuing Services and Suppor	rt Agreen VA		A	+100.0%	+1
Non-Family Abuse Protective Order AP 1 ▼ -75.0% Special Immigrant Juvenile Status SI 0 ▼ -100.0%			_	1	A	_	+1
Special Immigrant Juvenile Status SI 0 ▼ -100.0%			AP	1	▼	-75.0%	-3
			SI	0	▼		-1
				528	▼		-79
GRAND TOTAL 1,070 ▼ -11.9%		GRAND TOTAL		1,070		-11.9%	-145

Category	Summary	Change	% Change	Absolute Change
Adult Criminal	221	▼	-19.6%	-54
Child Dependency	57	A	+23.9%	+11
Child in Need of Services/Supervision	32	A	-11.1%	-4
Custody and Visitation	310	A	-21.3%	-84
Delinquency	56	A	+27.3%	+12

^{*} Compared to same time period as previous year

^{**} Case Type Categories are defined in the 2017 Virginia Judicial Workload Assessment

The data reported reflect the case management system. The case types reported may not necessitate judicial involvement.

CPSS - JCMS CASELOAD STATISTICS OF THE JUVENILE & DOMESTIC RELATIONS DISTRICT COURTS
--

January 2025 thru June 2025 Filings (Compared to January 2024 thru June 2024)

Amherst District: 24 FIPS: 009

Juvenile Miscellaneous	8	A	+100.0%	+4
New to Workload Study	0	▼	-100.0%	-1
Other	115	A	-10.9%	-14
Protective Orders	68	▼	-18.1%	-15
Support	164	A	+5.1%	+8
Traffic	39	▼	-17.0%	-8
GRAND TOTAL	1,070	▼	-11.9%	-145


^{*} Compared to same time period as previous year

^{**} Case Type Categories are defined in the 2017 Virginia Judicial Workload Assessment

Bedford

January 2025 thru June 2025 Filings (Compared to January 2024 thru June 2024)

District: 24 FIPS: 019



Filings by Division & Code

Division	Case Type Description	Code	Summary	Change	% Change	Absolute Change
Adult	Misdemeanor	CM	275	A	+54.5%	+97
Aduit	Show Cause	SC	266	A	+41.5%	+78
	Other	ОТ	242	A	+128.3%	+136
	Civil Support	VS	227	▼	-14.3%	-38
	Family Abuse - Protective Order	FP	87	A	+4.8%	+4
	Felony	CF	57	A	+50.0%	+19
	Capias	CA	41	A	+24.2%	+8
	Remand Support	RS	25	▼	-10.7%	-3
	Motion - Protective Order	MP	24	▼	-35.1%	-13
	Violation of Protective Order	PV	7	▼	-41.7%	-5
	Non-Family Abuse Protective Order	AP	4	A	+100.0%	+2
	Violation Family Abuse Protective Order	PS	3	A	+200.0%	+2
	Restricted License for Non-Support	SL	2	A	+100.0%	+1
	Protective Order	PC	1	A	-	+1
	Total		1,261	A	29.7%	+289
Juvenile	Custody Visitation	CV	748	A	+3.3%	+24
Javenne	Abuse and Neglect	AN	106	A	+211.8%	+72
	Truancy	TR	50	▼	-42.5%	-37
	Remand Custody	RC	34	▼	-33.3%	-17
	Remand Visitation	RV	34	▼	-30.6%	-15
	Status	ST	34	A	-22.7%	-10
	Misdemeanor	DM	33	▼	-15.4%	-6
	Permanency Planning	PH	33	▼	-2.9%	-1
	Traffic	Т	32	A	+6.7%	+2
	Entrustment	ET	28	A	+133.3%	+16
	Foster Care Review	FC	26	▼	-36.6%	-15
	Terminate Parental Rights	TP	25	A	+78.6%	+11
	Motion - Protective Order	MP	22	\leftrightarrow		-
	Initial Foster Care	IF	15	A	+87.5%	+7
	Paternity	PT	14	▼	-6.7%	-1
	Voluntary Continuing Services and Support		14	\leftrightarrow		-
	Child In Need of Services	CS	8	V	-33.3%	-4
	Felony	DF	7	V	-53.3%	-8
	Temporary Detention Order	TD	7	▼	-22.2%	-2
	Show Cause	SC	3	<u> </u>	-25.0%	-1
	Non-Family Abuse Protective Order	AP	2	<u> </u>	-87.5%	-14
	Relief of Custody	CR	1	V	-91.7%	-11
	Special Immigrant Juvenile Status	SI	1	<u> </u>	-	+1
	Emancipation	EP	0	<u> </u>	-100.0%	-2
	Emergency Custody Order	EC	0	<u>▼</u>	-100.0%	-2
	Juvenile Support	JS	0	<u> </u>	-100.0%	-1
	Other	OT	0		-100.0%	-2
	Total		1,277	▼	-1.2%	-16
GRAND TOTAL			2,538	A	12.1%	+273

^{*} Compared to same time period as previous year

^{**} Case Type Categories are defined in the 2017 Virginia Judicial Workload Assessment

January 2025 thru June 2025 Filings (Compared to January 2024 thru June 2024)

BedfordDistrict: 24 FIPS: 019


Filings by Major Case Category**				
Category	Summary	Change	% Change	Absolute Change
Adult Criminal	540	A	+41.4%	+158
Child Dependency	248	A	+46.7%	+79
Child in Need of Services/Supervision	58	▼	-41.4%	-41
Custody and Visitation	762	▼	+3.1%	+23
Delinquency	43	▼	-25.9%	-15
Juvenile Miscellaneous	34	▼	-26.1%	-12
New to Workload Study	1	A	-	+1
Other	342	A	+38.5%	+95
Protective Orders	139	▼	-13.1%	-21
Support	339	A	+1.2%	+4
Traffic	32	A	+6.7%	+2
GRAND TOTAL	2,538	A	12.1%	+273

^{*} Compared to same time period as previous year

^{**} Case Type Categories are defined in the 2017 Virginia Judicial Workload Assessment

January 2025 thru June 2025 Filings (Compared to January 2024 thru June 2024)

Campbell District: 24 FIPS: 031



Filings by Division & Code

Division	Case Type Description	Code	Summary	Change	% Change	Absolute Change
	Civil Support	VS	,	Change	-15.1%	
Adult	Show Cause	SC	185 185	•	+35.0%	-33 +48
	Misdemeanor	CM		A	+42.1%	+40
		OT	162	•	-21.0%	-26
	Other Family Abuse - Protective Order	FP	98		+32.8%	+20
		CA	81 46	A	+31.4%	+20
	Capias Felony	CF		A	+51.4%	+11
	Motion - Protective Order	MP	42	_	-45.5%	+2
			6	•	-45.5%	-5 +6
	Violation of Protective Order	PV	6	A	. 50.00/	
	Non-Family Abuse Protective Order	AP	3		+50.0%	+1
	Remand Support	RS	3	A	- 10.10/	+3
	Total		817		10.1%	+75
Juvenile	Custody Visitation	CV	439	▼	-18.1%	-97
	Status	ST	44	A	+120.0%	+24
	Terminate Parental Rights	TP	39	A	+3,800.0%	+38
	Abuse and Neglect	AN	37	A	+32.1%	+9
	Misdemeanor	DM	36	▼	-53.2%	-41
	Truancy	TR	27	A	+17.4%	+4
	Traffic	Т	26	▼	-29.7%	-11
	Foster Care Review	FC	22	A	+10.0%	+2
	Felony	DF	19	A	+90.0%	+9
	Remand Visitation	RV	19	A	-	+19
	Remand Custody	RC	18	A	-	+18
	Motion - Protective Order	MP	17	A	+13.3%	+2
	Paternity	PT	12	A	+20.0%	+2
	Permanency Planning	PH	11	▼	-38.9%	-7
	Initial Foster Care	IF	6	▼	-66.7%	-12
	Child In Need of Services	CS	5	▼	-50.0%	-5
	Special Immigrant Juvenile Status	SI	4	A	+300.0%	+3
	Temporary Detention Order	TD	4	▼	-42.9%	-3
	Non-Family Abuse Protective Order	AP	3	▼	-62.5%	-5
	Relief of Custody	CR	3	A	-	+3
	Civil Violation	CI	1	A	_	+1
	Other	ОТ	i	▼	-66.7%	-2
	Emergency Custody Order	EC	Ö	▼	-100.0%	-1
	Voluntary Continuing Services and Supp	ort Agreen VA	Ö	V	-100.0%	-1
	Total	-	793	▼	-6.0%	-51
	GRAND TOTAL		1,610	A	1.5%	+24

Filings by Major Case Category**

Category	Summary	Change	% Change	Absolute Change
Adult Criminal	355	A	+27.7%	+77
Child Dependency	118	A	+37.2%	+32
Child in Need of Services/Supervision	32	▼	-3.0%	-1
Custody and Visitation	451	A	-17.4%	-95
Delinquency	55	A	-36.8%	-32
Juvenile Miscellaneous	44	A	+120.0%	+24

^{*} Compared to same time period as previous year

7/16/2025 10:09:40AM

^{**} Case Type Categories are defined in the 2017 Virginia Judicial Workload Assessment

The data reported reflect the case management system. The case types reported may not necessitate judicial involvement.

January 2025 thru June 2025 Filings (Compared to January 2024 thru June 2024)

Campbell District: 24 FIPS: 031


GRAND TOTAL	1,610	<u> </u>	1.5%	+24
Traffic	26	_	-29.7%	-11
Support	271	A	+1.9%	+5
Protective Orders	110	▼	+13.4%	+13
Other	143	A	+5.9%	+8
New to Workload Study	5	A	+400.0%	+4
Now to Markland Study	E	A	. 400 00/	

^{*} Compared to same time period as previous year

 $^{^{\}star\star}$ Case Type Categories are defined in the 2017 Virginia Judicial Workload Assessment

January 2025 thru June 2025 Filings (Compared to January 2024 thru June 2024)

Lynchburg District: 24 FIPS: 680



Filings by Division & Code

Division	Case Type Description	Code	Summary	Change	% Change	Absolute Change
Adult	Misdemeanor	CM	435	▼	-8.2%	-39
Addit	Show Cause	SC	416	A	+37.7%	+114
	Other	OT	318		-4.2%	-14
	Civil Support	VS	236	▼	-16.6%	-4
	Felony	CF	148	▼	-8.6%	-1
	Family Abuse - Protective Order	FP	110	▼	-6.8%	-
	Capias	CA	96	▼	+31.5%	+2
	Motion - Protective Order	MP	23	▼	-25.8%	-
	Non-Family Abuse Protective Order	AP	7	A	+75.0%	+
	Remand Support	RS	6	A	+50.0%	+
	Restricted License for Non-Support	SL	3	\leftrightarrow		
	Total		1,798	A	0.7%	+12
Juvenile	Custody Visitation	CV	634	▼	-4.7%	-31
dveille	Terminate Parental Rights	TP	171	A	+61.3%	+6!
	Misdemeanor	DM	145	▼	-33.5%	-7
	Abuse and Neglect	AN	134	A	+83.6%	+6
	Permanency Planning	PH	94	A	+36.2%	+2
	Foster Care Review	FC	85	▼	-4.5%	
	Entrustment	ET	70	A	+34.6%	+1
	Traffic	Т	51	A	+10.9%	+
	Felony	DF	49	A	+81.5%	+2
	Initial Foster Care	IF	47	▼	-4.1%	-
	Paternity	PT	38	A	+11.8%	+
	Truancy	TR	31	▼	-32.6%	-1
	Child at Risk	RI	28	A	+27.3%	+
	Emergency Custody Order	EC	28	\leftrightarrow		
	Child In Need of Services	CS	25	A	+19.0%	+4
	Mental Commitment	MC	24	▼	-33.3%	-13
	Temporary Detention Order	TD	17	▼	-26.1%	-
	Motion - Protective Order	MP	10	A	+25.0%	+
	Non-Family Abuse Protective Order	AP	9	A	+28.6%	+
	Special Immigrant Juvenile Status	SI	9	A	+80.0%	+
	Status	ST	7	▼	-22.2%	-7
	Other	OT	6	▼	-14.3%	-
	Remand Custody	RC	5	▼	-28.6%	-7
	Voluntary Continuing Services and Support	t Agreen VA	5	▼	-61.5%	
	Civil Violation	CI	1	A	-	+
	Protective Order	PC	0	▼	-100.0%	-
	Remand Visitation	RV	0	▼	-100.0%	-4
	Total		1,723	A	3.5%	+58
	GRAND TOTAL		3,521	A	2.0%	+70

Category	Summary	Change	% Change	Absolute Change
Adult Criminal	894	A	-3.7%	-34
Child Dependency	634	A	+34.0%	+161
Child in Need of Services/Supervision	56	▼	-16.4%	-11

^{*} Compared to same time period as previous year

^{**} Case Type Categories are defined in the 2017 Virginia Judicial Workload Assessment

The data reported reflect the case management system. The case types reported may not necessitate judicial involvement.

January 2025 thru June 2025 Filings (Compared to January 2024 thru June 2024)

Lynchburg District: 24 FIPS: 680

Custody and Visitation	672	_	-3.9%	-27
Delinquency	194	▼	-21.1%	-52
Juvenile Miscellaneous	7	▼	-22.2%	-2
New to Workload Study	10	A	+100.0%	+5
Other	404	A	-8.4%	-37
Protective Orders	159	A	-5.4%	-9
Support	440	A	+19.2%	+71
Traffic	51	A	+10.9%	+5
GRAND TOTAL	3,521	A	2.0%	+70

The data reported reflect the case management system. The case types reported may not necessitate judicial involvement.

7/16/2025 10:09:40AM

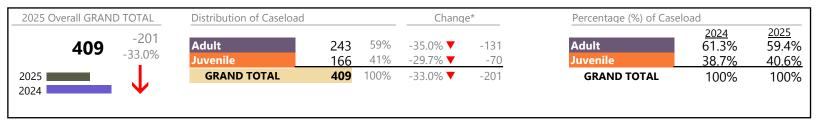
^{*} Compared to same time period as previous year

^{**} Case Type Categories are defined in the 2017 Virginia Judicial Workload Assessment

January 2025 thru June 2025 Filings (Compared to January 2024 thru June 2024)

Nelson

District: 24 FIPS: 125



Filings by Division & Code

Division	Case Type Description	Code	Summary	Change	% Change	Absolute Change
	Misdemeanor	CM	84	Change	-56.7%	-110
Adult	Show Cause	SC	51	Ă	+2.0%	+1
	Other	OT	33	—	-5.7%	-2
	Civil Support	VS	18	· ·	-45.5%	-15
	Violation of Protective Order	PV	16	<u> </u>	+33.3%	+4
	Capias	CA	13	-	-38.1%	-8
	Family Abuse - Protective Order	FP	12		+9.1%	+1
	Felony	CF	10		-9.1%	-1
	Protective Order	PC	3	<u> </u>	-	+3
	Motion - Protective Order	MP	1		-80.0%	-4
	Non-Family Abuse Protective Order	AP	1	▼	-50.0%	-1
	Remand Support	RS	1	<u> </u>	-	+1
	Total		243	▼	-35.0%	-131
Juvenile	Custody Visitation	CV	88	▼	-23.5%	-27
Juvernie	Truancy	TR	16	A	+14.3%	+2
	Misdemeanor	DM	14	▼	-44.0%	-11
	Abuse and Neglect	AN	13	A	+333.3%	+10
	Foster Care Review	FC	10	A	+100.0%	+5
	Felony	DF	5	▼	-61.5%	-8
	Initial Foster Care	IF	5	A	+150.0%	+3
	Traffic	T	4	▼	-50.0%	-4
	Child In Need of Services	CS	3	A	+50.0%	+1
	Permanency Planning	PH	2	▼	-71.4%	-5
	Remand Custody	RC	2	A	-	+2
	Child at Risk	RI	1	▼	-66.7%	-2
	Mental Commitment	MC	1	\leftrightarrow		-
	Non-Family Abuse Protective Order	AP	1	A	-	+1
	Temporary Detention Order	TD	1	\leftrightarrow		-
	Civil Violation	CI	0	▼	-100.0%	-2
	Entrustment	ET	0	▼	-100.0%	-6
	Motion - Protective Order	MP	0	▼	-100.0%	-4
	Other	ОТ	0	▼	-100.0%	-1
	Paternity	PT	0	▼	-100.0%	-3
	Restricted Operators License	RL	0	▼	-100.0%	-1
	Status	ST	0	▼	-100.0%	-8
	Terminate Parental Rights	TP	0		-100.0%	-12
	Total		166	▼	-29.7%	-70
	GRAND TOTAL		409	▼	-33.0%	-201

Category	Summary	Change	% Change	Absolute Change
Adult Criminal	153	A	-43.8%	-119
Child Dependency	31	A	-18.4%	-7
Child in Need of Services/Supervision	19	A	+18.8%	+3
Custody and Visitation	88	▼	-25.4%	-30
Delinquency	19	▼	-50.0%	-19
Juvenile Miscellaneous	0	▼	-100.0%	-8

^{*} Compared to same time period as previous year

^{**} Case Type Categories are defined in the 2017 Virginia Judicial Workload Assessment

The data reported reflect the case management system. The case types reported may not necessitate judicial involvement.

January 2025 thru June 2025 Filings (Compared to January 2024 thru June 2024)

Nelson

District: 24 FIPS: 125


Other Protective Orders	38 15	<u> </u>	-31.8%	0 -7
Support	42	<u> </u>	-14.3%	-7 -7
Traffic	4	▼	-55.6%	-5
GRAND TOTAL	409		-33.0%	-201

^{*} Compared to same time period as previous year

 $^{^{\}star\star}$ Case Type Categories are defined in the 2017 Virginia Judicial Workload Assessment

January 2025 thru June 2025 Filings (Compared to January 2024 thru June 2024)

AlleghanyDistrict: 25 FIPS: 005



Filings by Division & Code

Division	Case Type Description	Code	Summary	Change	% Change	Absolute Chang
Adult	Misdemeanor	CM	131	A	+28.4%	+2
Addit	Civil Support	VS	86	A	+38.7%	+2
	Show Cause	SC	82			
	Other	OT	79	A	+11.3%	+
	Felony	CF	32	▼	-23.8%	-1
	Family Abuse - Protective Order	FP	29	▼	-12.1%	-
	Capias	CA	16	\Leftrightarrow		
	Violation of Protective Order	PV	10	A	+66.7%	+
	Motion - Protective Order	MP	6	A	+50.0%	+
	Remand Support	RS	6	A	+20.0%	+
	Non-Family Abuse Protective Order	AP	4	A	+100.0%	+
	Restricted License for Non-Support	SL	1	▼	-50.0%	-
	Protective Order	PC	0		-100.0%	_
	Total		482	A	12.6%	+5
Juvenile	Custody Visitation	CV	168	▼	-6.7%	-1
divernie	Abuse and Neglect	AN	51	A	+183.3%	+3
	Traffic	T	37	A	+48.0%	+1
	Motion - Protective Order	MP	26	A	+333.3%	+2
	Misdemeanor	DM	25	▼	-3.8%	-
	Truancy	TR	25	A	+316.7%	+1
	Permanency Planning	PH	22	A	+450.0%	+1
	Initial Foster Care	IF	16	A	+1,500.0%	+1
	Foster Care Review	FC	15	A	+400.0%	+1
	Remand Custody	RC	13	A	+85.7%	+
	Remand Visitation	RV	13	A	-	+1
	Felony	DF	8	A	+166.7%	+
	Status	ST	8	▼	-81.0%	-3
	Child In Need of Services	CS	7	A	+133.3%	+
	Show Cause	SC	6	A	+500.0%	+
	Temporary Detention Order	TD	6	A	+50.0%	+
	Non-Family Abuse Protective Order	AP	5	▼	-28.6%	-
	Emergency Custody Order	EC	3	\leftrightarrow		
	Other	OT	2	▼	-50.0%	-
	Paternity	PT	2	▼	-33.3%	-
	Relief of Custody	CR	2	\leftrightarrow		
	Entrustment	ET	1	A	-	+
	Family Abuse - Protective Order	FP	1	A	-	+
	Civil Violation	CI	0	▼	-100.0%	-
	Emancipation	EP	0	▼	-100.0%	-
	Total		462	A	31.6%	+11
	GRAND TOTAL		944	A	21.2%	+16

Category	Summary	Change	% Change	Absolute Change
Adult Criminal	225	▼	+2.7%	+6
Child Dependency	107	A	+282.1%	+79
Child in Need of Services/Supervision	33	A	+266.7%	+24

^{*} Compared to same time period as previous year

^{**} Case Type Categories are defined in the 2017 Virginia Judicial Workload Assessment

The data reported reflect the case management system. The case types reported may not necessitate judicial involvement.

January 2025 thru June 2025 Filings (Compared to January 2024 thru June 2024)

AlleghanyDistrict: 25 FIPS: 005


Custody and Visitation	170	▼	-7.1%	-13
Delinquency	38	A	+26.7%	+8
Juvenile Miscellaneous	8	▼	-81.8%	-36
New to Workload Study	0	▼	-100.0%	-1
Other	122	A	+29.8%	+28
Protective Orders	71	A	+36.5%	+19
Support	133	A	+41.5%	+39
Traffic	37	A	+48.0%	+12
GRAND TOTAL	944	A	21.2%	+165

^{*} Compared to same time period as previous year

^{**} Case Type Categories are defined in the 2017 Virginia Judicial Workload Assessment

January 2025 thru June 2025 Filings (Compared to January 2024 thru June 2024)

Augusta
District: 25 FIPS: 015



Filings by Division & Code

Division	Case Type Description	Code	Summary	Change	% Change	Absolute Change
Adult	Show Cause	SC	250	A	+25.0%	+50
Addit	Civil Support	VS	222	A	+29.1%	+50
	Misdemeanor	CM	189	▼	-7.8%	-16
	Other	OT	128	▼	-11.1%	-16
	Family Abuse - Protective Order	FP	100	A	+29.9%	+23
	Capias	CA	74	A	+19.4%	+12
	Felony	CF	60	▼	-26.8%	-22
	Remand Support	RS	22	A	+4.8%	+1
	Motion - Protective Order	MP	13	▼	-18.8%	-3
	Restricted License for Non-Support	SL	6	A	+500.0%	+5
	Non-Family Abuse Protective Order	AP	5	▼	-64.3%	-9
	Violation of Protective Order	PV	3	A	+50.0%	+1
	Protective Order	PC	1	A	_	+1
	Violation Family Abuse Protective Order	PS	1	A	-	+1
	Total	-	1,074	A	7.8%	+78
Juvenile	Custody Visitation	CV	531	▼	-5.2%	-29
Javenne	Misdemeanor	DM	104	▼	-17.5%	-22
	Traffic	T	80	A	+21.2%	+14
	Foster Care Review	FC	51	A	+24.4%	+10
	Abuse and Neglect	AN	38	▼	-28.3%	-15
	Remand Custody	RC	32	A	+6.7%	+2
	Remand Visitation	RV	32	A	+6.7%	+2
	Initial Foster Care	IF	28	A	+250.0%	+20
	Temporary Detention Order	TD	23	A	+21.1%	+4
	Permanency Planning	PH	22	A	+37.5%	+6
	Emergency Custody Order	EC	19	\leftrightarrow		-
	Truancy	TR	18	▼	-43.8%	-14
	Terminate Parental Rights	TP	16	A	+128.6%	+9
	Motion - Protective Order	MP	15	A	+36.4%	+4
	Felony	DF	14	▼	-48.1%	-13
	Status	ST	12	A	+33.3%	+3
	Child In Need of Services	CS	9	▼	-10.0%	-1
	Voluntary Continuing Services and Support	Agreem VA	9	A	+12.5%	+1
	Paternity	PT	5	▼	-37.5%	-3
	Special Immigrant Juvenile Status	SI	4	A	+100.0%	+2
	Civil Violation	CI	2	▼	-60.0%	-3
	Non-Family Abuse Protective Order	AP	2	▼	-33.3%	-1
	Relief of Custody	CR	2	A	-	+2
	Show Cause	SC	2	A	+100.0%	+1
	Emancipation	EP	1	\leftrightarrow		_
	Family Abuse - Protective Order	FP	1	_	-50.0%	-1
	Other	ОТ	1	· ▼	-50.0%	-1
	Restricted Operators License	RL	1	À	-	+1
	Restoration of Parental Rights	RR	0	-	-100.0%	-1
	Total		1,074	▼	-2.1%	-23
	GRAND TOTAL		2,148	A	2.6%	+55

^{*} Compared to same time period as previous year

^{**} Case Type Categories are defined in the 2017 Virginia Judicial Workload Assessment

January 2025 thru June 2025 Filings (Compared to January 2024 thru June 2024)

Augusta
District: 25 FIPS: 015

Filings by Major Case Category**				
Category	Summary	Change	% Change	Absolute Change
Adult Criminal	441	A	+1.8%	+8
Child Dependency	166	A	+24.8%	+33
Child in Need of Services/Supervision	27	▼	-35.7%	-15
Custody and Visitation	536	▼	-5.6%	-32
Delinquency	120		-22.1%	-34
Juvenile Miscellaneous	13	A	+18.2%	+2
New to Workload Study	6	A	-14.3%	-1
Other	257	▼	-3.0%	-8
Protective Orders	136	▼	+10.6%	+13
Support	365	A	+25.4%	+74
Traffic	81	A	+22.7%	+15
GRAND TOTAL	2,148		2.6%	+55

^{*} Compared to same time period as previous year

^{**} Case Type Categories are defined in the 2017 Virginia Judicial Workload Assessment

January 2025 thru June 2025 Filings (Compared to January 2024 thru June 2024)

Bath District: 25 FIPS: 017

2025 Overall GRAND TOTAL Distribution of Caseload Change* Percentage (%) of Caseload <u>2024</u> 54.7% 2025 +15 Adult Adult 57% 17.2% ▲ 132 75 56.8% 12.8% 43% 7.5% 45.3% Juvenile 57 +4 Juvenile 43.2% **GRAND TOTAL GRAND TOTAL** 2025 132 100% 12.8% 🔺 +15 100% 100% 2024

Filings by Division & Code

Division	Case Type Description	Code	Summary	Change	% Change	Absolute Change
Adult	Felony	CF	21	A	+61.5%	+8
Addit	Other	ОТ	13	\leftrightarrow		-
	Civil Support	VS	12	A	+33.3%	+3
	Misdemeanor	CM	12	▼	-33.3%	-6
	Family Abuse - Protective Order	FP	6	▼	-14.3%	-1
	Show Cause	SC	6	A	+200.0%	+4
	Capias	CA	2	A	+100.0%	+1
	Non-Family Abuse Protective Order	AP	2	A	-	+2
	Motion - Protective Order	MP	1	\leftrightarrow		-
	Total		75	A	17.2%	+11
Juvenile	Custody Visitation	CV	25	▼	-40.5%	-17
Juvernie	Misdemeanor	DM	12	A	+500.0%	+10
	Abuse and Neglect	AN	5	A	-	+5
	Traffic	T	5	\leftrightarrow		-
	Remand Custody	RC	3	A	-	+3
	Non-Family Abuse Protective Order	AP	2	A	-	+2
	Child In Need of Services	CS	1	A	-	+1
	Foster Care Review	FC	1	A	-	+1
	Initial Foster Care	IF	1	A	-	+1
	Paternity	PT	1	A	-	+1
	Show Cause	SC	1	A	-	+1
	Civil Violation	CI	0	▼	-100.0%	-2
	Emergency Custody Order	EC	0	▼	-100.0%	-1
	Motion - Protective Order	MP	0	▼	-100.0%	-1
	Total		57	A	7.5%	+4
	GRAND TOTAL		132	A	12.8%	+15

Category	Summary	Change	% Change	Absolute Change
Adult Criminal	36	A	+12.5%	+4
Child Dependency	7	A	-	+7
Child in Need of Services/Supervision	2	A	-	+2
Custody and Visitation	26	A	-38.1%	-16
Delinquency	12	A	+500.0%	+10
New to Workload Study	0	▼	-100.0%	-2
Other	16	A	+14.3%	+2
Protective Orders	11	A	+22.2%	+2
Support	17	A	+54.5%	+6
Traffic	5	\leftrightarrow		0
GRAND TOTAL	132	A	12.8%	+15

^{*} Compared to same time period as previous year

^{**} Case Type Categories are defined in the 2017 Virginia Judicial Workload Assessment

BotetourtDistrict: 25 FIPS: 023

January 2025 thru June 2025 Filings (Compared to January 2024 thru June 2024)

2025 Overall GRAND TOTAL Distribution of Caseload Change* Percentage (%) of Caseload 2025 <u>2024</u> +756% Adult Adult 55.7% 691 385 18.8% ▲ +61 47.4% 1.0% 44% -15.0% **T** -54 Juvenile 306 Juvenile 52.6% 44.3% 2025 **GRAND TOTAL** 691 100% 1.0% 🔺 **GRAND TOTAL** 100% 100% 2024

Filings by Division & Code

Division	Case Type Description	Code	Summary	Change	% Change	Absolute Change
Adult	Misdemeanor	CM	97	A	+26.0%	+20
Adult	Other	ОТ	80	A	+19.4%	+13
	Show Cause	SC	63	A	+250.0%	+45
	Civil Support	VS	52	▼	-25.7%	-18
	Family Abuse - Protective Order	FP	33	A	+32.0%	+8
	Felony	CF	25	▼	-7.4%	-2
	Motion - Protective Order	MP	11	A	+22.2%	+2
	Capias	CA	10	A	+150.0%	+(
	Remand Support	RS	7	▼	-61.1%	-1
	Non-Family Abuse Protective Order	AP	6	▼	-25.0%	-2
	Protective Order	PC	1	\leftrightarrow		
	Total		385	A	18.8%	+61
Juvenile	Custody Visitation	CV	122	▼	-14.1%	-20
Javenne	Misdemeanor	DM	57	A	+72.7%	+24
	Traffic	T	30	▼	-37.5%	-18
	Remand Custody	RC	19	▼	-54.8%	-23
	Remand Visitation	RV	19	▼	-53.7%	-22
	Felony	DF	13	A	+333.3%	+1(
	Abuse and Neglect	AN	10	A	+11.1%	+
	Truancy	TR	9	A	+125.0%	+!
	Civil Violation	CI	4	A	+33.3%	+ '
	Motion - Protective Order	MP	4	▼	-20.0%	
	Initial Foster Care	IF	3	A	+200.0%	+2
	Non-Family Abuse Protective Order	AP	3	A	-	+3
	Permanency Planning	PH	3	A	+200.0%	+2
	Child In Need of Services	CS	2	▼	-80.0%	-6
	Emergency Custody Order	EC	2	▼	-60.0%	-3
	Foster Care Review	FC	2	▼	-33.3%	
	Special Immigrant Juvenile Status	SI	2	A	-	+2
	Terminate Parental Rights	TP	2	A	-	+2
	Family Abuse - Protective Order	FP	0	▼	-100.0%	-3
	Mental Commitment	MC	0	▼	-100.0%	-2
	Restoration of Parental Rights	RR	0	▼	-100.0%	-2
	Status	ST	0	▼	-100.0%	-2
	Temporary Detention Order	TD	0	▼	-100.0%	-1
	Total		306	▼	-15.0%	-54
	GRAND TOTAL		691	A	1.0%	+7

Filings by Major Case Category**

Category	Summary	Change	% Change	Absolute Change
Adult Criminal	147	A	+23.5%	+28
Child Dependency	20	A	+42.9%	+6
Child in Need of Services/Supervision	11	A	-21.4%	-3
Custody and Visitation	122	▼	-14.1%	-20
Delinquency	70	A	+94.4%	+34
Juvenile Miscellaneous	0	▼	-100.0%	-2
New to Workload Study	6	A	+100.0%	+3

^{*} Compared to same time period as previous year

7/16/2025 10:09:40AM

^{**} Case Type Categories are defined in the 2017 Virginia Judicial Workload Assessment

The data reported reflect the case management system. The case types reported may not necessitate judicial involvement.

CPSS - JC	MS CASELOAD	STATISTICS OF TH	E JUVENILE & DOMESTIC REL	ATIONS DISTRICT COURTS
-----------	-------------	------------------	---------------------------	------------------------

January 2025 thru June 2025 Filings (Compared to January 2024 thru June 2024)

BotetourtDistrict: 25 FIPS: 023

Other	127	▼	-28.7%	-51
Protective Orders	57	A	+14.0%	+7
Support	101	A	+29.5%	+23
Traffic	30	▼	-37.5%	-18
GRAND TOTAL	691	A	1.0%	+7

^{*} Compared to same time period as previous year

^{**} Case Type Categories are defined in the 2017 Virginia Judicial Workload Assessment

Buena Vista

FIPS: 530

District: 25

January 2025 thru June 2025 Filings (Compared to January 2024 thru June 2024)

2025 Overall GRAND TOTAL Distribution of Caseload Change* Percentage (%) of Caseload <u>2024</u> 49.3% 2025 +34 Adult Adult 61% 60.9% 330 201 37.7% ▲ +55 11.5% Juvenile 129 39% -14.0% **▼** -21 50.7% Juvenile <u>39.1%</u> **GRAND TOTAL GRAND TOTAL** 2025 330 100% 11.5% ▲ +34 100% 100% 2024

Filings by Division & Code

95 2.11.5.0						
Division	Case Type Description	Code	Summary	Change	% Change	Absolute Change
Adult	Other	ОТ	40	A	+53.8%	+14
Adult	Civil Support	VS	39	A	+14.7%	+5
	Show Cause	SC	37	A	+85.0%	+17
	Misdemeanor	CM	34	▼	-17.1%	-7
	Felony	CF	26	A	+188.9%	+17
	Capias	CA	12	A	-	+12
	Family Abuse - Protective Order	FP	10	▼	-23.1%	-3
	Motion - Protective Order	MP	2	A	+100.0%	+1
	Non-Family Abuse Protective Order	AP	1	A	-	+1
	Remand Support	RS	0	▼	-100.0%	-2
	Total		201	A	37.7%	+55
Juvenile	Custody Visitation	CV	72	A	+20.0%	+12
Javenne	Paternity	PT	9	A	-	+9
	Motion - Protective Order	MP	8	A	+100.0%	+4
	Permanency Planning	PH	7	▼	-36.4%	-4
	Truancy	TR	7	▼	-41.7%	-5
	Child In Need of Services	CS	5	\Leftrightarrow		-
	Foster Care Review	FC	4	A	+100.0%	+2
	Misdemeanor	DM	4	▼	-71.4%	-10
	Abuse and Neglect	AN	3	▼	-66.7%	-6
	Felony	DF	2	▼	-33.3%	-1
	Terminate Parental Rights	TP	2	A	-	+2
	Initial Foster Care	IF	1	▼	-80.0%	-4
	Non-Family Abuse Protective Order	AP	1	▼	-50.0%	-1
	Protective Order	PC	1	A	-	+1
	Remand Custody	RC	1	▼	-83.3%	-5
	Status	ST	1	▼	-75.0%	-3
	Traffic	T	1	▼	-66.7%	-2
	Civil Violation	CI	0	▼	-100.0%	-3
	Emergency Custody Order	EC	0	▼	-100.0%	-1
	Remand Visitation	RV	0	▼	-100.0%	-3
	Show Cause	SC	0	▼	-100.0%	-1
	Temporary Detention Order	TD	0	▼	-100.0%	-1
	Voluntary Continuing Services and Suppor	rt Agreen VA	0	▼	-100.0%	-1
	Total		129	▼	-14.0%	-21
	GRAND TOTAL		330	A	11.5%	+34

Filings by Major Case Category**

Category	Summary	Change	% Change	Absolute Change
Adult Criminal	76	A	+33.3%	+19
Child Dependency	17	A	-39.3%	-11
Child in Need of Services/Supervision	12	▼	-33.3%	-6
Custody and Visitation	81	A	+35.0%	+21
Delinquency	7	A	-58.8%	-10
Juvenile Miscellaneous	1	▼	-75.0%	-3
New to Workload Study	0	▼	-100.0%	-3
•				

^{*} Compared to same time period as previous year

7/16/2025 10:09:40AM

^{**} Case Type Categories are defined in the 2017 Virginia Judicial Workload Assessment

The data reported reflect the case management system. The case types reported may not necessitate judicial involvement.

CPSS - JCMS CASELOAD STATISTICS OF THE JUVENILE & DOMESTIC RELATIONS DISTRICT COURTS
--

January 2025 thru June 2025 Filings (Compared to January 2024 thru June 2024)

Buena VistaDistrict: 25 FIPS: 530

Other	41	▼	+5.1%	+2
Protective Orders	22	A	+10.0%	+2
Support	72	A	+53.2%	+25
Traffic	1	▼	-66.7%	-2
GRAND TOTAL	330	A	11.5%	+34

^{*} Compared to same time period as previous year

^{**} Case Type Categories are defined in the 2017 Virginia Judicial Workload Assessment

January 2025 thru June 2025 Filings (Compared to January 2024 thru June 2024)

Craig
District: 25 FIPS: 045

District: 25 FIPS: 045



Filings by Division & Code

Division	Case Type Description	Code	Summary	Change	% Change	Absolute Change
Adult	Misdemeanor	CM	12	A	+20.0%	+2
Addit	Civil Support	VS	11	▼	-50.0%	-11
	Other	OT	7	A	-36.4%	-4
	Show Cause	SC	7	▼	-50.0%	-7
	Non-Family Abuse Protective Order	AP	4	A	+100.0%	+2
	Motion - Protective Order	MP	2	A	+100.0%	+1
	Felony	CF	1	▼	-90.9%	-10
	Protective Order	PC	1	A	-	+1
	Family Abuse - Protective Order	FP	0		-100.0%	-4
	Total		45	▼	-40.0%	-30
Juvenile	Custody Visitation	CV	45	A	+73.1%	+19
Juvernie	Permanency Planning	PH	7	A	-	+7
	Truancy	TR	5	A	+150.0%	+3
	Abuse and Neglect	AN	4	\leftrightarrow		-
	Misdemeanor	DM	4	▼	-50.0%	-4
	Terminate Parental Rights	TP	4	A	+300.0%	+3
	Traffic	Т	3	▼	-40.0%	-2
	Foster Care Review	FC	2	▼	-33.3%	-1
<u></u>	Initial Foster Care	IF	1	▼	-66.7%	-2
	Remand Custody	RC	1	\Leftrightarrow		-
	Show Cause	SC	1	A	-	+1
	Felony	DF	0	▼	-100.0%	-1
	Remand Visitation	RV	0	▼	-100.0%	-1
	Temporary Detention Order	TD	0	▼	-100.0%	-1
	Total		77	A	37.5%	+21
	GRAND TOTAL		122	▼	-6.9%	-9


Category	Summary	Change	% Change	Absolute Change
Adult Criminal	15	A	-46.4%	-13
Child Dependency	18	A	+63.6%	+7
Child in Need of Services/Supervision	5	A	+150.0%	+3
Custody and Visitation	45	A	+73.1%	+19
Delinquency	5	A	-44.4%	-4
Other	8	▼	-42.9%	-6
Protective Orders	6	A	-14.3%	-1
Support	17	▼	-41.4%	-12
Traffic	3	▼	-40.0%	-2
GRAND TOTAL	122	▼	-6.9%	-9

^{*} Compared to same time period as previous year

^{**} Case Type Categories are defined in the 2017 Virginia Judicial Workload Assessment

January 2025 thru June 2025 Filings (Compared to January 2024 thru June 2024)

Highland District: 25 FIPS: 091



Filings by Division & Code

Division	Case Type Description	Code	Summary	Change	% Change	Absolute Change
Adult	Felony	CF	97	A	+1,112.5%	+89
Aduit	Misdemeanor	CM	8	A	+14.3%	+1
	Other	OT	2	▼	-50.0%	-2
	Show Cause	SC	2	\leftrightarrow		-
	Civil Support	VS	1	\leftrightarrow		-
	Family Abuse - Protective Order	FP	1	A	-	+1
	Restricted License for Non-Support	SL	1	A	_	+1
	Capias	CA	0	▼	-100.0%	-1
	Non-Family Abuse Protective Order	AP	0	▼	-100.0%	-1
	Remand Support	RS	0	▼	-100.0%	-1
	Total	-	112	A	348.0%	+87
Juvenile	Custody Visitation	CV	9	A	+350.0%	+7
Juvernie	Traffic	Т	4	▼	-50.0%	-4
	Abuse and Neglect	AN	2	A	-	+2
	Status	ST	2	A	-	+2
	Felony	DF	1	\leftrightarrow		-
	Initial Foster Care	IF	1	A	-	+1
	Misdemeanor	DM	1	▼	-50.0%	-1
	Remand Custody	RC	0	▼	-100.0%	-2
	Remand Visitation	RV	0	▼	-100.0%	-2
	Total		20	A	17.6%	+3
	GRAND TOTAL		132	A	214.3%	+90

Category	Summary	Change	% Change	Absolute Change
Adult Criminal	105	A	+517.6%	+88
Child Dependency	3	A	-	+3
Custody and Visitation	9	A	+350.0%	+7
Delinquency	2	▼	-33.3%	-1
Juvenile Miscellaneous	2	A	-	+2
Other	2	▼	-77.8%	-7
Protective Orders	1			0
Support	4	A	+100.0%	+2
Traffic	4	▼	-50.0%	-4
GRAND TOTAL	132	A	214.3%	+90

^{*} Compared to same time period as previous year

^{**} Case Type Categories are defined in the 2017 Virginia Judicial Workload Assessment

January 2025 thru June 2025 Filings (Compared to January 2024 thru June 2024)

Rockbridge
District: 25 FIPS: 163

2025 Overall GRAND TOTAL Distribution of Caseload Change* Percentage (%) of Caseload 2025 57.6% <u>2024</u> 51.7% +56 58% Adult Adult **760** 438 20.3% ▲ +74 8.0% 42% -5.3% **T** -18 48.3% Juvenile 322 Juvenile <u>42.4%</u> 2025 | **GRAND TOTAL** 760 100% 8.0% 🔺 +56 **GRAND TOTAL** 100% 100% 2024

Filings by Division & Code

Di titi	Control Description	C. I.			07.00	
Division	Case Type Description	Code	Summary	Change	% Change	Absolute Change
Adult	Show Cause	SC	105		+78.0%	+46
	Misdemeanor	CM	90		-6.3%	-6
	Civil Support	VS	62	▼	-18.4%	-14
	Other	ОТ	62	▼	+8.8%	+5
	Felony	CF	48	A	+128.6%	+27
	Family Abuse - Protective Order	FP	28	A	+7.7%	+2
	Capias	CA	20	A	+100.0%	+10
	Remand Support	RS	11	A	+450.0%	+9
	Motion - Protective Order	MP	7	A	+16.7%	+1
	Violation of Protective Order	PV	4	\Leftrightarrow		-
	Non-Family Abuse Protective Order	AP	1	▼	-85.7%	-6
	Total		438	A	20.3%	+74
Juvenile	Custody Visitation	CV	149	▼	-25.1%	-50
Juvernie	Misdemeanor	DM	34	A	+3.0%	+1
	Remand Custody	RC	25	A	-	+25
	Remand Visitation	RV	23	A	-	+23
	Traffic	T	18	A	+5.9%	+1
	Initial Foster Care	IF	10	A	+150.0%	+6
	Relief of Custody	CR	10	A	+400.0%	+8
	Abuse and Neglect	AN	9	\leftrightarrow		-
	Permanency Planning	PH	8	A	+33.3%	+2
	Foster Care Review	FC	7	A	+133.3%	+4
	Motion - Protective Order	MP	7	▼	-36.4%	-4
	Truancy	TR	7	▼	-53.3%	-8
	Child In Need of Services	CS	4	A	+33.3%	+1
	Paternity	PT	3	A	+50.0%	+1
	Temporary Detention Order	TD	2	_ ▼	-33.3%	-1
	Terminate Parental Rights	TP	2	À	-	+2
	Felony	DF	1	_	-94.4%	-17
	Show Cause	SC	1	<u> </u>	-80.0%	-4
	Special Immigrant Juvenile Status	SI	1	Å	-	+1
	Status	ST	1		-85.7%	-6
	Civil Violation	CI	0	Ţ	-100.0%	-1
	Emergency Custody Order	EC	0	Ť	-100.0%	-1
	Non-Family Abuse Protective Order	AP	0	· · · · · · · · · · · ·	-100.0%	-1
	Total	AF	322	<u> </u>	-100.0%	-18
	. 5 . 5 . 5		V			

Filings by Major Case Category**

Category	Summary	Change	% Change	Absolute Change
Adult Criminal	199	A	+24.4%	+39
Child Dependency	46	A	+91.7%	+22
Child in Need of Services/Supervision	11	▼	-38.9%	-7
Custody and Visitation	152	A	-24.4%	-49
Delinquency	36	▼	-35.7%	-20
Juvenile Miscellaneous	1	A	-85.7%	-6
New to Workload Study	1	A		0

760

GRAND TOTAL

8.0%

+56

^{*} Compared to same time period as previous year

^{**} Case Type Categories are defined in the 2017 Virginia Judicial Workload Assessment

The data reported reflect the case management system. The case types reported may not necessitate judicial involvement.

CPSS - JCMS CASELOAD STATISTICS OF THE JUVENILE & DOMESTIC RELATIONS DISTRICT COURT

January 2025 thru June 2025 Filings (Compared to January 2024 thru June 2024)

RockbridgeDistrict: 25 FIPS: 163

Other Protective Orders Support	123 43 130	A Y	+95.2% -15.7% +22.6%	+60 -8 +24
Traffic	18	A	+5.9%	+1
GRAND TOTAL	760	A	8.0%	+56


^{*} Compared to same time period as previous year

^{**} Case Type Categories are defined in the 2017 Virginia Judicial Workload Assessment

Staunton

January 2025 thru June 2025 Filings (Compared to January 2024 thru June 2024)

District: 25 FIPS: 790



Filings by Division & Code

	GRAND TOTAL		1,051		0.8%	+8
	Total		493	A	9.6%	+43
	Status	ST	1	\leftrightarrow	-30.076	- 1
	Show Cause Special Immigrant Juvenile Status	SC SI	1	_	-50.0%	+1
Vol Mo	Motion - Protective Order	MP	1	▼	-66.7%	-2
	Voluntary Continuing Services and Support	•	2	<u></u>	+100.0%	+1
	Paternity	PT	2	V	-60.0%	-3
	Initial Foster Care	IF	2	<u></u>	-83.3%	-10
	Emergency Custody Order	EC	3	A	+200.0%	+2
	Child In Need of Services	CS	3	▼	-66.7%	-6
	Non-Family Abuse Protective Order	AP	4	A	+100.0%	+2
	Temporary Detention Order	TD	6	A	+100.0%	+3
	Truancy	TR	7	A	+16.7%	+1
	Remand Visitation	RV	9	▼	-10.0%	-1
	Remand Custody	RC	9	▼	-10.0%	-1
	Abuse and Neglect	AN	11	▼	-66.7%	-22
	Traffic	Т	22	\leftrightarrow		_
	Permanency Planning	PH	23	A	+187.5%	+15
	Mental Commitment	MC	27	\leftrightarrow		-
	Terminate Parental Rights	TP	33	<u> </u>	+175.0%	+21
	Felony	DF	43	_	+290.9%	+32
	Foster Care Review	FC	46	A	+100.0%	+23
Juvenile	Custody Visitation Misdemeanor	DM	182 55	•	-9.5% +14.6%	-19 +7
		CV		<u>·</u>	-9.5%	-19
	Total	AI	558	<u> </u>	-5.9%	-35
	Non-Family Abuse Protective Order	AP	0	· ·	-100.0%	-1
	Restricted License for Non-Support	SL	4	•	-50.0%	-1
	Motion - Protective Order Violation of Protective Order	PV	7	A	+40.0% +100.0%	+2
	Remand Support	RS MP	8	A	+33.3%	+2
	Felony	CF	38	•	-71.4%	-95
	Capias	CA	38	A	+35.7%	+10
	Family Abuse - Protective Order	FP	42	A	+2.4%	+1
	Other	OT	82	A	+24.2%	+16
	Civil Support	VS	99	A	+26.9%	+21
Addit	Misdemeanor	CM	106	A	+12.8%	+12
Adult	Show Cause	SC	133	▼	-2.9%	-2
Division	Case Type Description	Code	Summary	Change	% Change	Absolute Change

Category	Summary	Change	% Change	Absolute Change
Adult Criminal	241	A	-24.2%	-77
Child Dependency	117	A	+31.5%	+28
Child in Need of Services/Supervision	10	▼	-33.3%	-5
Custody and Visitation	184	▼	-10.7%	-22
Delinquency	99	A	+67.8%	+40
Juvenile Miscellaneous	1	\leftrightarrow		0

^{*} Compared to same time period as previous year

^{**} Case Type Categories are defined in the 2017 Virginia Judicial Workload Assessment

The data reported reflect the case management system. The case types reported may not necessitate judicial involvement.

January 2025 thru June 2025 Filings (Compared to January 2024 thru June 2024)

StauntonDistrict: 25 FIPS: 790


Other Protective Orders	144 54	A	+17.1% +3.8%	+21
Support	178	▼	+14.1%	+22
Traffic	22	\leftrightarrow		0
GRAND TOTAL	1,051	A	0.8%	+8

^{*} Compared to same time period as previous year

^{**} Case Type Categories are defined in the 2017 Virginia Judicial Workload Assessment

WaynesboroDistrict: 25 FIPS: 820

January 2025 thru June 2025 Filings (Compared to January 2024 thru June 2024)



Filings by Division & Code

	GRAND TOTAL		1,143	A	17.2%	+168
	Total	•	408	▼	-6.4%	-28
	Family Abuse - Protective Order	FP	1	<u> </u>	-	+1
	Status	ST	2	À	55.570	+2
Chi Em	Paternity	PT	2	-	-33.3%	-1
	Emergency Custody Order	EC	2	•	-30.070	+2
	Child In Need of Services	CS	2	-	-50.0%	+3
	Voluntary Continuing Services and Support Other	OT	4	→		+3
	Show Cause	SC	4	▲	+33.3%	+1
	Temporary Detention Order	TD	5	· ·	-50.0%	-5
	Non-Family Abuse Protective Order	AP	5		+66.7%	+2
	Motion - Protective Order	MP	5	A	+66.7%	+2
	Initial Foster Care	IF	6	\leftrightarrow		-
	Traffic	Т	7	▼	-41.7%	-5
	Abuse and Neglect	AN	8	▼	-33.3%	-4
	Truancy	TR	9	A	+12.5%	+1
	Remand Visitation	RV	9	▼	-18.2%	-2
	Remand Custody	RC	9	▼	-18.2%	-2
	Felony	DF	11	A	+10.0%	+1
	Terminate Parental Rights	TP	12	A	+71.4%	+5
	Permanency Planning	PH	14	V	-33.3%	-7
	Misdemeanor	DM	31	, v	-6.1%	-2
Juvenile	Foster Care Review	FC	33	· ·	-5.9% -10.8%	-14 -4
_	Custody Visitation	CV	224		-5.9%	-14
	Total		735	<u> </u>	36.4%	+196
	Violation of Protective Order	PV	0	▼	-100.0%	-1
	Restricted License for Non-Support	SL	1	<u> </u>	-66.7%	-2
	Non-Family Abuse Protective Order	AP	1	_	-75.0%	-3
	Motion - Protective Order Remand Support	MP RS	8 7	♦	+14.3%	+1
	Family Abuse - Protective Order	FP	23	•	-43.9%	-18
	Capias	CA	65	A	+25.0%	+13
	Misdemeanor	CM	82	A	+3.8%	+3
	Other	OT	85	A	+23.2%	+16
Addit	Civil Support	VS	123	A	+7.9%	+9
	Felony	CF	149	A	+831.3%	+133
Adult	Show Cause	SC	191	A	+30.8%	+45
Division	Case Type Description	Code	Summary	Change	% Change	Absolute Change

Category	Summary	Change	% Change	Absolute Change
Adult Criminal	370	A	+74.5%	+158
Child Dependency	77	▼	-11.5%	-10
Child in Need of Services/Supervision	11	▼	-8.3%	-1
Custody and Visitation	226	▼	-6.2%	-15
Delinquency	46	A		0
Juvenile Miscellaneous	2	A	-	+2

^{*} Compared to same time period as previous year

^{**} Case Type Categories are defined in the 2017 Virginia Judicial Workload Assessment

The data reported reflect the case management system. The case types reported may not necessitate judicial involvement.

CPSS - JCMS CASELOAD STATISTICS OF THE JUVENILE & DOMESTIC RELATIONS DISTRICT COURT

January 2025 thru June 2025 Filings (Compared to January 2024 thru June 2024)

WaynesboroDistrict: 25 FIPS: 820

Other	120	A	+11.1%	+12
Protective Orders	43	A	-25.9%	-15
Support	241	▼	+21.1%	+42
Traffic	7	▼	-41.7%	-5
GRAND TOTAL	1,143	A	17.2%	+168

^{*} Compared to same time period as previous year

^{**} Case Type Categories are defined in the 2017 Virginia Judicial Workload Assessment

January 2025 thru June 2025 Filings (Compared to January 2024 thru June 2024)

Clarke
District: 26 FIPS: 043

2025 Overall GRAND TOTAL Distribution of Caseload Change* Percentage (%) of Caseload <u>2024</u> 39.5% 2025 +8 Adult 42% 256 Adult 108 10.2% +10 42.2% 3.2% Juvenile 58% -1.3% **T** 148 -2 Juvenile 60.5% 57.8% 2025 **GRAND TOTAL** 256 100% 3.2% ▲ +8 **GRAND TOTAL** 100% 100% 2024

Filings by Division & Code

Division	Case Type Description	Code	Summary	Change	% Change	Absolute Change
Adult	Show Cause	SC	27	_	-6.9%	-2
Aduit	Civil Support	VS	23	▼	-8.0%	-2
	Misdemeanor	CM	18	\leftrightarrow		-
	Family Abuse - Protective Order	FP	13	A	+333.3%	+10
	Felony	CF	11	A	+1,000.0%	+10
	Other	ОТ	8	▼	-27.3%	-3
	Remand Support	RS	5	A	+25.0%	+1
	Capias	CA	1	▼	-50.0%	-1
	Motion - Protective Order	MP	1	▼	-75.0%	-3
	Violation of Protective Order	PV	1	A	_	+1
	Non-Family Abuse Protective Order	AP	0	▼	-100.0%	-1
	Total		108	A	10.2%	+10
Juvenile	Custody Visitation	CV	63	▼	-18.2%	-14
Juvernie	Misdemeanor	DM	19	A	+111.1%	+10
	Paternity	PT	9	A	+200.0%	+6
	Remand Custody	RC	8	A	+33.3%	+2
	Remand Visitation	RV	8	A	+33.3%	+2
	Traffic	T	8	▼	-20.0%	-2
	Emergency Custody Order	EC	5	A	+150.0%	+3
	Felony	DF	4	A	+300.0%	+3
	Foster Care Review	FC	4	A	+100.0%	+2
	Permanency Planning	PH	4	A	+33.3%	+1
	Status	ST	4	A	-20.0%	-1
	Temporary Detention Order	TD	3	A	+200.0%	+2
	Motion - Protective Order	MP	2	\leftrightarrow		-
	Special Immigrant Juvenile Status	SI	2	A	+100.0%	+1
	Terminate Parental Rights	TP	2	A	-	+2
	Abuse and Neglect	AN	1	▼	-75.0%	-3
	Truancy	TR	1	\leftrightarrow		_
	Voluntary Continuing Services and Suppo	rt Agreen VA	1	A	_	+1
	Capias	CA	0	▼	-100.0%	-1
	Civil Violation	CI	0	▼	-100.0%	-10
	Entrustment	ET	0	▼	-100.0%	-1
	Initial Foster Care	IF	0	▼	-100.0%	-2
	Non-Family Abuse Protective Order	AP	0	▼	-100.0%	-1
	Other	ОТ	0	▼	-100.0%	-1
	Show Cause	SC	0	▼	-100.0%	-1
	Total		148	▼	-1.3%	-2
	GRAND TOTAL		256	A	3.2%	+8

Category	Summary	Change	% Change	Absolute Change
Adult Criminal	41	A	-6.8%	-3
Child Dependency	12	A		0
Child in Need of Services/Supervision	1	\Leftrightarrow		0
Custody and Visitation	72	A	-10.0%	-8
Delinquency	23	A	+91.7%	+11

^{*} Compared to same time period as previous year

^{**} Case Type Categories are defined in the 2017 Virginia Judicial Workload Assessment

The data reported reflect the case management system. The case types reported may not necessitate judicial involvement.

January 2025 thru June 2025 Filings (Compared to January 2024 thru June 2024)			District: 26	Clarke FIPS: 043	
Juvenile Miscellaneous	4	A	-20.0%	-1	
New to Workload Study	2	\leftrightarrow	-81.8%	-9	
Other	37	A	+19.4%	+6	
Protective Orders	16	A	+45.5%	+5	
Support	40	A	+29.0%	+9	
Traffic	8	▼	-20.0%	-2	

GRAND TOTAL

256

3.2%

+8


The data reported reflect the case management system. The case types reported may not necessitate judicial involvement.

^{*} Compared to same time period as previous year

^{**} Case Type Categories are defined in the 2017 Virginia Judicial Workload Assessment

January 2025 thru June 2025 Filings (Compared to January 2024 thru June 2024)

Frederick
District: 26 FIPS: 069



Filings by Division & Code

Division	Case Type Description	Code	Summary	Change	% Change	Absolute Change
	Civil Support	VS	194	A	+4.3%	+8
Adult	Show Cause	SC	166	_	+3.1%	+5
	Misdemeanor	CM	155		-16.2%	-30
	Other	ОТ	145	<u> </u>	+22.9%	+27
	Family Abuse - Protective Order	FP	83	_	+38.3%	+23
	Felony	CF	56	A	+51.4%	+19
	Capias	CA	43	A	+53.6%	+15
	Remand Support	RS	18	A	+12.5%	+2
	Violation of Protective Order	PV	12	A	+140.0%	+7
	Non-Family Abuse Protective Order	AP	11	A	+266.7%	+8
	Protective Order	PC	10	A	+400.0%	+8
	Motion - Protective Order	MP	7	▼	-12.5%	-1
	Restricted License for Non-Support	SL	2	A	-	+2
	Total	-	902	A	11.5%	+93
Juvenile	Custody Visitation	CV	654	A	+1.9%	+12
Juvenne	Misdemeanor	DM	122	A	+19.6%	+20
	Traffic	T	55	▼	-11.3%	-7
	Felony	DF	49	A	+96.0%	+24
	Remand Custody	RC	31	▼	-3.1%	-1
	Remand Visitation	RV	31	▼	-3.1%	-1
	Paternity	PT	26	A	+13.0%	+3
	Special Immigrant Juvenile Status	SI	21	A	+90.9%	+10
	Non-Family Abuse Protective Order	AP	20	A	+400.0%	+16
	Foster Care Review	FC	19	A	+18.8%	+3
	Abuse and Neglect	AN	18	A	+100.0%	+5
	Truancy	TR	16	▼	-11.1%	-2
	Status	ST	13	▼	-23.5%	-4
	Permanency Planning	PH	12	A	+33.3%	+3
	Other	OT	9	A	+200.0%	+6
	Initial Foster Care	IF	8	A	+33.3%	+2
	Temporary Detention Order	TD	7	A	+40.0%	+2
	Civil Violation	CI	6	▼	-14.3%	-1
	Motion - Protective Order	MP	5	▼	-44.4%	-4
	Terminate Parental Rights	TP	4	\leftrightarrow		-
	Emergency Custody Order	EC	3	▼	-40.0%	-2
	Child In Need of Services	CS	11	\leftrightarrow		-
	Emancipation	EP	1	A	-	+1
	Family Abuse - Protective Order	FP	1	▼	-50.0%	-1
	Show Cause	SC	11	\leftrightarrow		-
	Voluntary Continuing Services and Support	Agreen VA	1	\leftrightarrow		-
	Total		1,134	A	8.4%	+88
	GRAND TOTAL		2,036	A	9.8%	+181

Category	Summary	Change	% Change	Absolute Change
Adult Criminal	374	A	-0.3%	-1
Child Dependency	62	A	+37.8%	+17

^{*} Compared to same time period as previous year

^{**} Case Type Categories are defined in the 2017 Virginia Judicial Workload Assessment

The data reported reflect the case management system. The case types reported may not necessitate judicial involvement.

January 2025 thru June 2025 Filings (Compared to January 2024 thru June 2024)

FrederickDistrict: 26 FIPS: 069

Child in Need of Services/Supervision	17	▼	-10.5%	-2
Custody and Visitation	680	A	+2.3%	+15
Delinquency	172	A	+34.4%	+44
Juvenile Miscellaneous	14	A	-17.6%	-3
New to Workload Study	27	A	+50.0%	+9
Other	244	A	+15.6%	+33
Protective Orders	127	A	+47.7%	+41
Support	264	A	+15.3%	+35
Traffic	55	▼	-11.3%	-7
GRAND TOTAL	2,036	A	9.8%	+181

The data reported reflect the case management system. The case types reported may not necessitate judicial involvement.


^{*} Compared to same time period as previous year

^{**} Case Type Categories are defined in the 2017 Virginia Judicial Workload Assessment

January 2025 thru June 2025 Filings (Compared to January 2024 thru June 2024)

Page

District: 26 FIPS: 139



Filings by Division & Code

Division	Case Type Description	Code	Summary	Change	% Change	Absolute Chang
Adult	Civil Support	VS	84	A	+35.5%	+2
Addit	Show Cause	SC	72	A	+26.3%	+1
	Felony	CF	56	A	+33.3%	+1
	Misdemeanor	CM	56	▼	-38.5%	-3
	Other	OT	51	▼	-20.3%	-1
	Family Abuse - Protective Order	FP	41	▼	-4.7%	-
	Capias	CA	15	▼	-40.0%	-1
	Motion - Protective Order	MP	9	A	+80.0%	-1
	Non-Family Abuse Protective Order	AP	3	A	+50.0%	+
	Remand Support	RS	0	▼	-100.0%	-
	Total		387	▼	-1.5%	-
Juvenile	Custody Visitation	CV	297	A	+32.6%	+ 7
divernic	Traffic	T	36	A	+38.5%	+1
	Misdemeanor	DM	28	▼	-12.5%	
	Status	ST	21	▼	-22.2%	
	Abuse and Neglect	AN	17	A	+70.0%	-
	Permanency Planning	PH	16	▼	-11.1%	
	Felony	DF	15	A	+200.0%	+ '
	Truancy	TR	14	A	+100.0%	-
	Initial Foster Care	IF	9	A	+200.0%	-1
	Show Cause	SC	6	▼	-14.3%	
	Paternity	PT	5	A	+150.0%	-1
	Foster Care Review	FC	4	A	+33.3%	-1
	Voluntary Continuing Services and Support	: Agreen VA	3	▼	-25.0%	
	Capias	CA	2	▼	-60.0%	
	Non-Family Abuse Protective Order	AP	2	▼	-50.0%	
	Special Immigrant Juvenile Status	SI	2	A	-	-
	Terminate Parental Rights	TP	2	▼	-50.0%	
	Child at Risk	RI	1	A	-	-1
	Temporary Detention Order	TD	1	\leftrightarrow		
	Child In Need of Services	CS	0	▼	-100.0%	
	Emergency Custody Order	EC	0	▼	-100.0%	
	Family Abuse - Protective Order	FP	0	▼	-100.0%	
	Motion - Protective Order	MP	0	▼	-100.0%	
	Other	ОТ	0	▼	-100.0%	
	Remand Custody	RC	0	▼	-100.0%	
	Remand Visitation	RV	0	▼	-100.0%	
	Total		481	A	20.9%	+8
	GRAND TOTAL		868	A	9.7%	+7

Category	Summary	Change	% Change	Absolute Change
Adult Criminal	166	▼	-14.4%	-28
Child Dependency	52	A	+23.8%	+10
Child in Need of Services/Supervision	14	\leftrightarrow	+40.0%	+4
Custody and Visitation	302	A	+33.6%	+76
Delinquency	51	A	+4.1%	+2

^{*} Compared to same time period as previous year

^{**} Case Type Categories are defined in the 2017 Virginia Judicial Workload Assessment

The data reported reflect the case management system. The case types reported may not necessitate judicial involvement.

CPSS - JCMS CASELOAD STATISTICS OF THE JUVENILE & DOMESTIC RELATIONS DISTRICT COURTS
January 2025 thru June 2025 Filings (Compared to January 2024 thru June 2024)

District: 26 FIPS: 139

Juvenile Miscellaneous	21	▼	-22.2%	-6
New to Workload Study	2	A	-	+2
Other	52	▼	-32.5%	-25
Protective Orders	55	▼	-3.5%	-2
Support	117	A	+41.0%	+34
Traffic	36	A	+38.5%	+10
GRAND TOTAL	868	A	9.7%	+77

The data reported reflect the case management system. The case types reported may not necessitate judicial involvement.

Page

^{*} Compared to same time period as previous year

^{**} Case Type Categories are defined in the 2017 Virginia Judicial Workload Assessment

January 2025 thru June 2025 Filings (Compared to January 2024 thru June 2024)

RockinghamDistrict: 26 FIPS: 165

2025 Overall GRAND TOTAL Distribution of Caseload Change* Percentage (%) of Caseload 2025 <u>2024</u> +400 45% 43.9% 3,620 Adult 1,614 14.1% ▲ +199 Adult 44.6% 12.4% +201 55% 11.1% 🛦 55.4% Juvenile 2,006 Juvenile 56.1% 2025 **GRAND TOTAL** 3,620 100% 12.4% ▲ +400 **GRAND TOTAL** 100% 100% 2024

Filings by Division & Code

Division	Case Type Description	Code	Summary	Change	% Change	Absolute Change
Adult	Show Cause	SC	346	A	+29.6%	+79
Adult	Misdemeanor	CM	311	A	+12.7%	+35
	Civil Support	VS	285	A	+6.7%	+18
	Felony	CF	211	A	+41.6%	+62
	Other	OT	194	▼	+3.2%	+6
	Family Abuse - Protective Order	FP	133	▼	-13.6%	-21
	Capias	CA	91	A	+35.8%	+24
	Motion - Protective Order	MP	16	\leftrightarrow		-
	Violation of Protective Order	PV	8	A	+14.3%	+1
	Remand Support	RS	7	▼	-22.2%	-2
	Non-Family Abuse Protective Order	AP	6	▼	-33.3%	-3
	Restricted License for Non-Support	SL	3	A	-	+3
	Violation Family Abuse Protective Order	PS	2	▼	-60.0%	-3
	Protective Order	PC	1	A	-	+1
	Return of Desposit (Bondsman)	RD	0	▼	-100.0%	-1
	Total		1,614	A	14.1%	+199
Juvenile	Custody Visitation	CV	848	A	+13.4%	+100
Juvenne	Misdemeanor	DM	231	A	+2.2%	+5
	Traffic	T	197	A	+24.7%	+39
	Abuse and Neglect	AN	170	A	+39.3%	+48
	Permanency Planning	PH	80	A	+23.1%	+15
	Initial Foster Care	IF	48	A	+17.1%	+7
	Foster Care Review	FC	46	A	+4.5%	+2
	Motion - Protective Order	MP	46	▼	-31.3%	-21
	Truancy	TR	40	A	+60.0%	+15
	Felony	DF	35	▼	-46.2%	-30
	Special Immigrant Juvenile Status	SI	35	A	+25.0%	+7
	Terminate Parental Rights	TP	34	A	+41.7%	+10
	Paternity	PT	30	▼	-6.3%	-2
	Entrustment	ET	29	A	+38.1%	+8
	Remand Custody	RC	21	▼	-4.5%	-1
	Remand Visitation	RV	21	▼	-4.5%	-1
	Relief of Custody	CR	14	A	+600.0%	+12
	Show Cause	SC	14	▼	-17.6%	-3
	Temporary Detention Order	TD	12	A	+200.0%	+8
	Child In Need of Services	CS	11	\leftrightarrow		-
	Civil Violation	CI	10	A	+42.9%	+3
	Non-Family Abuse Protective Order	AP	7	▼	-58.8%	-10
	Status	ST	7	▼	-56.3%	-9
	Voluntary Continuing Services and Suppor	t Agreen VA	6	▼	-40.0%	-4
	Capias	CA	5	A	+25.0%	+1
	Emergency Custody Order	EC	4	A	+33.3%	+1
	Family Abuse - Protective Order	FP	2	A	+100.0%	+1
	Other	OT	2	\Leftrightarrow		-
	Emancipation	EP	1	A	-	+1
	Mental Commitment	MC	0	▼	-100.0%	-1
	Total		2,006	A	11.1%	+201
			3,620	A	12.4%	+400

^{*} Compared to same time period as previous year

^{**} Case Type Categories are defined in the 2017 Virginia Judicial Workload Assessment

The data reported reflect the case management system. The case types reported may not necessitate judicial involvement.

January 2025 thru June 2025 Filings (Compared to January 2024 thru June 2024)

RockinghamDistrict: 26 FIPS: 165

Filings by Major Case Category**				
Category	Summary	Change	% Change	Absolute Change
Adult Criminal	737	A	+19.6%	+121
Child Dependency	427	A	+29.8%	+98
Child in Need of Services/Supervision	53	\leftrightarrow	+29.3%	+12
Custody and Visitation	878	A	+12.6%	+98
Delinquency	283	▼	-7.8%	-24
Juvenile Miscellaneous	8	A	-50.0%	-8
New to Workload Study	45	A	+28.6%	+10
Other	261	▼	+3.6%	+9
Protective Orders	210	▼	-20.5%	-54
Support	521	A	+23.5%	+99
Traffic	197	A	+24.7%	+39
GRAND TOTAL	3,620		12.4%	+400

^{*} Compared to same time period as previous year

 $^{^{\}star\star}$ Case Type Categories are defined in the 2017 Virginia Judicial Workload Assessment

Shenandoah

January 2025 thru June 2025 Filings (Compared to January 2024 thru June 2024)

District: 26 FIPS: 171



Filings by Division & Code

Division	Case Type Description	Code	Summary	Change	% Change	Absolute Change
Adult	Misdemeanor	CM	122	A	+11.9%	+13
Addit	Show Cause	SC	119	▼	-1.7%	-2
	Civil Support	VS	104	▼	-21.8%	-29
	Other	OT	93	A	+14.8%	+12
	Felony	CF	51	▼	-36.3%	-29
	Family Abuse - Protective Order	FP	49	A	+14.0%	+6
	Capias	CA	29	▼	-17.1%	-6
	Motion - Protective Order	MP	10	A	+25.0%	+2
	Violation of Protective Order	PV	5	A	+150.0%	+3
	Non-Family Abuse Protective Order	AP	4	\leftrightarrow		-
	Remand Support	RS	4	▼	-42.9%	-3
	Restricted License for Non-Support	SL	3	A	+50.0%	+1
	Emergency Custody Order	EC	0		-100.0%	-3
	Total		593	▼	-5.6%	-35
Juvenile	Custody Visitation	CV	356	▼	-25.8%	-124
Javenne	Misdemeanor	DM	97	A	+44.8%	+30
	Traffic	Т	24	A	+71.4%	+10
	Show Cause	SC	21	▼	-8.7%	-2
	Motion - Protective Order	MP	19	A	+280.0%	+14
	Truancy	TR	18	▼	-14.3%	-3
	Status	ST	17	A	-34.6%	-9
	Abuse and Neglect	AN	16	A	+33.3%	+4
	Foster Care Review	FC	16	A	+100.0%	+8
	Felony	DF	10	▼	-47.4%	-9
	Initial Foster Care	IF	10	A	+400.0%	+8
	Remand Custody	RC	10	A	+25.0%	+2
	Remand Visitation	RV	10	A	+25.0%	+2
	Paternity	PT	9	A	+28.6%	+2
	Child In Need of Services	CS	7	▼	-63.2%	-12
	Permanency Planning	PH	3	▼	-83.3%	-15
	Voluntary Continuing Services and Suppor	t Agreen VA	3	A	-	+3
	Emergency Custody Order	EC	2	\Leftrightarrow		-
	Non-Family Abuse Protective Order	AP	2	▼	-66.7%	-4
	Special Immigrant Juvenile Status	SI	2	▼	-66.7%	-4
	Civil Violation	CI	1	▼	-66.7%	-2
	Temporary Detention Order	TD	1	\leftrightarrow		-
	Emancipation	EP	0	▼	-100.0%	-1
	Entrustment	ET	0	▼	-100.0%	-2
	Other	OT	0	▼	-100.0%	-1
	Relief of Custody	CR	0	▼	-100.0%	-4
	Total		654	▼	-14.3%	-109
	GRAND TOTAL		1,247	▼	-10.4%	-144

Category	Summary	Change	% Change	Absolute Change
Adult Criminal	294	A	-4.5%	-14
Child Dependency	48	A	+4.3%	+2

^{*} Compared to same time period as previous year

^{**} Case Type Categories are defined in the 2017 Virginia Judicial Workload Assessment

The data reported reflect the case management system. The case types reported may not necessitate judicial involvement.

CPSS - JCMS CASELOAD STATISTICS OF THE JUVENILE & DOMESTIC RELATIONS DISTRICT COURTS
January 2025 thru June 2025 Filings (Compared to January 2024 thru June 2024)

Shen	iandoar
District: 26	FIPS: 171

Child in Need of Services/Supervision	26	▼	-48.0%	-24
Custody and Visitation	365	A	-25.1%	-122
Delinquency	127	A	+28.3%	+28
Juvenile Miscellaneous	17	▼	-37.0%	-10
New to Workload Study	3	▼	-66.7%	-6
Other	120	A	+8.1%	+9
Protective Orders	84	A	+27.3%	+18
Support	139	▼	-20.1%	-35
Traffic	24	A	+71.4%	+10
GRAND TOTAL	1,247	▼	-10.4%	-144


^{*} Compared to same time period as previous year

^{**} Case Type Categories are defined in the 2017 Virginia Judicial Workload Assessment

January 2025 thru June 2025 Filings (Compared to January 2024 thru June 2024)

Warren

District: 26 FIPS: 187



Filings by Division & Code

Division	Case Type Description	Code	Summary	Change	% Change	Absolute Change
Adult	Show Cause	SC	210	A	+150.0%	+126
Addit	Felony	CF	109	A	+51.4%	+37
	Civil Support	VS	102	▼	-22.1%	-29
	Misdemeanor	CM	102	▼	-19.7%	-25
	Other	OT	64	▼	-31.2%	-29
	Capias	CA	42	A	+55.6%	+15
	Family Abuse - Protective Order	FP	38	▼	-19.1%	-9
	Remand Support	RS	9	▼	-10.0%	-1
	Motion - Protective Order	MP	6	▼	-33.3%	-3
	Non-Family Abuse Protective Order	AP	5	A	+25.0%	+1
	Restricted License for Non-Support	SL	4	A	+300.0%	+3
	Bond Forfeiture	BF	1	\leftrightarrow		-
	Violation of Protective Order	PV	0	▼	-100.0%	-2
	Total	_	692	A	13.8%	+84
Juvenile	Custody Visitation	CV	423	A	+15.3%	+56
Javenne	Misdemeanor	DM	64	▼	-57.6%	-87
	Traffic	Т	37	A	+12.1%	+4
	Permanency Planning	PH	35	A	+2.9%	+1
	Terminate Parental Rights	TP	31	A	+181.8%	+20
	Remand Visitation	RV	23	▼	-14.8%	-4
	Remand Custody	RC	22	▼	-21.4%	-6
	Show Cause	SC	22	A	+144.4%	+13
	Foster Care Review	FC	21	A	+75.0%	+9
	Truancy	TR	15	▼	-50.0%	-15
	Paternity	PT	14	\leftrightarrow		-
	Felony	DF	12	A	+71.4%	+5
	Abuse and Neglect	AN	8	A	+33.3%	+2
	Child In Need of Services	CS	3	▼	-57.1%	-4
	Initial Foster Care	IF	3	▼	-76.9%	-10
	Non-Family Abuse Protective Order	AP	2	▼	-75.0%	-6
	Special Immigrant Juvenile Status	SI	2	A	-	+2
	Civil Violation	CI	1	▼	-50.0%	-1
	Emergency Custody Order	EC	1	▼	-66.7%	-2
	Motion - Protective Order	MP	1	\leftrightarrow		-
	Status	ST	1	▼	-98.1%	-53
	Temporary Detention Order	TD	1	▼	-75.0%	-3
	Voluntary Continuing Services and Supp	ort Agreen VA	1	\leftrightarrow		-
	Total		743	▼	-9.6%	-79

Category	Summary	Change	% Change	Absolute Change
Adult Criminal	413	A	+51.3%	+140
Child Dependency	99	A	+28.6%	+22
Child in Need of Services/Supervision	18	▼	-51.4%	-19
Custody and Visitation	437	A	+14.7%	+56
Delinquency	98	A	-41.3%	-69

^{*} Compared to same time period as previous year

^{**} Case Type Categories are defined in the 2017 Virginia Judicial Workload Assessment

The data reported reflect the case management system. The case types reported may not necessitate judicial involvement.

CPSS - JCMS CASELOAD STATISTICS OF THE JUVENILE & DOMESTIC RELATIONS DISTRICT COURTS	5
January 2025 thru June 2025 Filings (Compared to January 2024 thru June 2024)	

GRAND TOTAL

District: 26 FIPS: 187 1 Juvenile Miscellaneous -98.1% -53 New to Workload Study 3 +50.0% +1 120 Other -27.3% -45 52 **Protective Orders** -24.6% -17 157 Support -15 -8.7% Traffic 37 +12.1% \blacktriangle

1,435

•

0.3%

The data reported reflect the case management system. The case types reported may not necessitate judicial involvement.

Warren

+5


^{*} Compared to same time period as previous year

^{**} Case Type Categories are defined in the 2017 Virginia Judicial Workload Assessment

Winchester

January 2025 thru June 2025 Filings (Compared to January 2024 thru June 2024)

District: 26 FIPS: 840



Filings by Division & Code

Division	Case Type Description	Code	Summary	Change	% Change	Absolute Change
Adult	Misdemeanor	CM	136	▼	-7.5%	-11
Addit	Other	OT	97	▼	-3.0%	-3
	Civil Support	VS	79	▼	-4.8%	-4
	Show Cause	SC	76	A	+2.7%	+2
	Capias	CA	38	A	+52.0%	+13
	Felony	CF	30	▼	-18.9%	-7
	Family Abuse - Protective Order	FP	29	A	+7.4%	+2
	Protective Order	PC	16	A	+60.0%	+6
	Motion - Protective Order	MP	5	▼	-28.6%	-2
	Non-Family Abuse Protective Order	AP	4	A	+300.0%	+3
	Violation of Protective Order	PV	4	▼	-55.6%	-5
	Remand Support	RS	2	▼	-66.7%	-4
	Bond Forfeiture	BF	1	A	-	+1
	Total		517	▼	-1.7%	-9
Juvenile	Custody Visitation	CV	283	A	+4.0%	+11
Juvenne	Misdemeanor	DM	98	▼	-10.9%	-12
	Status	ST	30	A	+36.4%	+8
	Motion - Protective Order	MP	29	A	+383.3%	+23
	Special Immigrant Juvenile Status	SI	20	A	+122.2%	+11
	Felony	DF	19	A	+5.6%	+1
	Foster Care Review	FC	14	\Leftrightarrow		-
	Paternity	PT	14	A	+100.0%	+7
	Traffic	T	13	▼	-55.2%	-16
	Abuse and Neglect	AN	12	▼	-47.8%	-11
	Permanency Planning	PH	12	▼	-14.3%	-2
	Emergency Custody Order	EC	7	A	+75.0%	+3
	Civil Violation	CI	6	\Leftrightarrow		-
	Entrustment	ET	6	A	-	+6
	Non-Family Abuse Protective Order	AP	6	A	+200.0%	+4
	Initial Foster Care	IF	5	▼	-16.7%	-1
	Other	OT	4	A	+100.0%	+2
	Temporary Detention Order	TD	4	▼	-20.0%	-1
	Terminate Parental Rights	TP	4	▼	-50.0%	-4
	Truancy	TR	4	V	-73.3%	-11
	Family Abuse - Protective Order	FP	1	A	-	+1
	Mental Commitment	MC	1	A	-	+1
	Remand Custody	RC	1	<u></u>	-87.5%	-7
	Remand Visitation	RV	1	. ·	-87.5%	-7
	Child In Need of Services	CS	Ó	<u>▼</u>	-100.0%	-1
	Show Cause	SC	0	<u> </u>	-100.0%	-1
	Voluntary Continuing Services and Support		0	· ·	-100.0%	-2
	Total	g	594	<u> </u>	0.3%	+2
	GRAND TOTAL		1,111		-0.6%	-7

^{*} Compared to same time period as previous year

^{**} Case Type Categories are defined in the 2017 Virginia Judicial Workload Assessment

January 2025 thru June 2025 Filings (Compared to January 2024 thru June 2024)

WinchesterDistrict: 26 FIPS: 840

Filings by Major Case Category**				
Category	Summary	Change	% Change	Absolute Change
Adult Criminal	274	A	-2.5%	-7
Child Dependency	53	A	-20.9%	-14
Child in Need of Services/Supervision	4	▼	-75.0%	-12
Custody and Visitation	297	A	+6.5%	+18
Delinquency	117	▼	-9.3%	-12
Juvenile Miscellaneous	30	A	+36.4%	+8
New to Workload Study	26	A	+73.3%	+11
Other	117	A	-12.0%	-16
Protective Orders	74	A	+72.1%	+31
Support	106	A	+1.9%	+2
Traffic	13	▼	-55.2%	-16
GRAND TOTAL	1,111	▼	-0.6%	-7

^{*} Compared to same time period as previous year

^{**} Case Type Categories are defined in the 2017 Virginia Judicial Workload Assessment

January 2025 thru June 2025 Filings (Compared to January 2024 thru June 2024)

Bland District: 27 FIPS: 021

2025 Overall GRAND TOTAL Distribution of Caseload Change* Percentage (%) of Caseload <u>2024</u> 47.3% 2025 +22 Adult 47% 47.1% Adult 81 14.1% ▲ +10 14.7% 53% 15.2% ▲ +12 52.9% Juvenile 91 Juvenile 52.7% 2025 **GRAND TOTAL** 172 100% 14.7% ▲ +22 **GRAND TOTAL** 100% 100% 2024

Filings by Division & Code

Division	Case Type Description	Code	Summary	Change	% Change	Absolute Change
Adult	Felony	CF	23	A	+130.0%	+13
Addit	Show Cause	SC	17	A	+112.5%	+9
	Misdemeanor	CM	15	▼	-44.4%	-12
	Other	OT	12	A	+50.0%	+4
	Civil Support	VS	9	▼	-25.0%	-3
	Family Abuse - Protective Order	FP	4	A	+33.3%	+1
	Motion - Protective Order	MP	1	A	-	+1
	Bond Forfeiture	BF	0	▼	-100.0%	-1
	Capias	CA	0	▼	-100.0%	-1
	Restricted License for Non-Support	SL	0	▼	-100.0%	-1
	Total		81	A	14.1%	+10
Juvenile	Custody Visitation	CV	73	A	+32.7%	+18
Juvernie	Abuse and Neglect	AN	6	A	+200.0%	+4
	Foster Care Review	FC	3	A	+200.0%	+2
	Misdemeanor	DM	2	▼	-60.0%	-3
	Remand Custody	RC	2	A	-	+2
	Traffic	T	2	\Leftrightarrow		-
	Civil Violation	CI	1	A	-	+1
	Status	ST	1	▼	-85.7%	-6
	Voluntary Continuing Services and Suppo	rt Agreen VA	1	▼	-50.0%	-1
	Motion - Protective Order	MP	0	▼	-100.0%	-4
	Permanency Planning	PH	0	▼	-100.0%	-1
	Total		91	A	15.2%	+12
	GRAND TOTAL		172	A	14.7%	+22

Category	Summary	Change	% Change	Absolute Change
Adult Criminal	51	A	+15.9%	+7
Child Dependency	10	A	+66.7%	+4
Custody and Visitation	73	A	+32.7%	+18
Delinquency	2	▼	-60.0%	-3
Juvenile Miscellaneous	1	▼	-85.7%	-6
New to Workload Study	1	A	-	+1
Other	14	A	+75.0%	+6
Protective Orders	5	A	-28.6%	-2
Support	13	▼	-18.8%	-3
Traffic	2	\leftrightarrow		0
GRAND TOTAL	172	A	14.7%	+22

^{*} Compared to same time period as previous year

^{**} Case Type Categories are defined in the 2017 Virginia Judicial Workload Assessment

January 2025 thru June 2025 Filings (Compared to January 2024 thru June 2024)

Carroll
District: 27 FIPS: 035

2025 Overall GRAND TOTAL Distribution of Caseload Change* Percentage (%) of Caseload 2025 <u>2024</u> +1 Adult Adult 55% 838 459 25.1% ▲ +92 43.8% 54.8% 0.1% 45% -19.4% **T** -91 **45.2%** Juvenile 379 Juvenile 56.2% 2025 **GRAND TOTAL** 838 100% 0.1% +1 **GRAND TOTAL** 100% 100% 2024

Filings by Division & Code

Adult Misdemeanor							
Show Cause	Division	Case Type Description	Code	Summary	Change	% Change	Absolute Change
Show Cative St. 90	Adult	Misdemeanor	CM	98	A	+44.1%	+30
Civil Support	Addit	Show Cause	SC	90	A	+23.3%	+17
Felony		Other	OT	84	A	+9.1%	+7
Family Abuse - Protective Order		Civil Support	VS	67	A	+24.1%	+13
Capias		Felony	CF	38	A	+5.6%	+2
Motion - Protective Order		Family Abuse - Protective Order	FP	34	A	+3.0%	+1
Motion - Protective Order		Capias	CA	32	A	+52.4%	+11
Non-Family Abuse Protective Order Remand Support RS 2		Motion - Protective Order	MP		A	-	+7
Remand Support RS 2		Violation of Protective Order	PV	4	A	+100.0%	+2
Remand Support RS 2		Non-Family Abuse Protective Order	AP	2	\Leftrightarrow		-
Restricted License for Non-Support SL		Remand Support	RS		A	+100.0%	+1
Custody Visitation		Restricted License for Non-Support	SL	1	A	-	+1
Traffic T 18 V -21.7% Motion - Protective Order MP 16 A +166.7% +1 Misdemeanor DM 15 V -50.0% -1 Felony DF 12 A +140.0% + Foster Care Review FC 12 V -7.7% Permanency Planning PH 11 V -21.4% Abuse and Neglect AN 9 V -70.0% -2 Initial Foster Care IF 8 V -11.1% Status ST 5 V -70.6% -1 Non-Family Abuse Protective Order AP 4 A + Temporary Detention Order TD 4 A +300.0% + Truancy TR 4 W Remand Custody RC 3 V -25.0% Remand Visitation RV 3 V -25.0% Child In Need of Services and Support Agreer VA Child In Need of Services CS 2 A +100.0% + Emergency Custody Order EC 2 A +100.0% Emergency Custody CR 0 V -100.0% Relief of Custody CR 0 V -100.0% Relief of Custody CR 0 V -100.0% Total 379 V -19.4% -9		Total		459	A	25.1%	+92
Motion - Protective Order MP 16	luvonilo	Custody Visitation	CV	246	▼	-14.6%	-42
Misdemeanor	Juvenne		T		▼	-21.7%	-5
Felony		Motion - Protective Order	MP	16	A	+166.7%	+10
Foster Care Review		Misdemeanor	DM	15	▼	-50.0%	-15
Permanency Planning		Felony	DF	12	A	+140.0%	+7
Permanency Planning		Foster Care Review	FC	12	▼	-7.7%	-1
Initial Foster Care IF 8 V		Permanency Planning	PH		▼	-21.4%	-3
Initial Foster Care IF 8			AN		▼	-70.0%	-21
Status ST 5 ▼ -70.6% -1 Non-Family Abuse Protective Order AP 4 ▲ + + + + + + + + + + + + + + + + +		Initial Foster Care	IF		▼	-11.1%	-1
Non-Family Abuse Protective Order		Status	ST		▼	-70.6%	-12
Temporary Detention Order		Non-Family Abuse Protective Order	AP		A	-	+4
Truancy TR 4 ↔ Remand Custody RC 3 ▼ -25.0% - Remand Visitation RV 3 ▼ -25.0% - Voluntary Continuing Services and Support Agreen VA 3 ↔ Child In Need of Services CS 2 ▲ - + Emergency Custody Order EC 2 ▲ +100.0% + Paternity PT 2 ▼ -77.8% - Other OT 0 ▼ -100.0% - Relief of Custody CR 0 ▼ -100.0% - Terminate Parental Rights TP 0 ▼ -100.0% - Total 379 ▼ -19.4% -9			TD	4	A	+300.0%	+3
Remand Custody RC 3 ▼ -25.0% - Remand Visitation RV 3 ▼ -25.0% - Voluntary Continuing Services and Support Agreen VA 3 ⊕ Child In Need of Services CS 2 ▲ - + Emergency Custody Order EC 2 ▲ +100.0% + Paternity PT 2 ▼ -77.8% - Other OT 0 ▼ -100.0% - Relief of Custody CR 0 ▼ -100.0% - Terminate Parental Rights TP 0 ▼ -100.0% - Total 379 ▼ -19.4% -9			TR	4	\leftrightarrow		-
Remand Visitation RV 3 ▼ -25.0% - Voluntary Continuing Services and Support Agreen VA 3 ⊕ Child In Need of Services CS 2 ▲ - + Emergency Custody Order EC 2 ▲ +100.0% + Paternity PT 2 ▼ -77.8% - Other OT 0 ▼ -100.0% - Relief of Custody CR 0 ▼ -100.0% - Terminate Parental Rights TP 0 ▼ -100.0% - Total 379 ▼ -19.4% -9			RC	3	▼	-25.0%	-1
Voluntary Continuing Services and Support Agreem VA Child In Need of Services CS 2 ▲ - + Emergency Custody Order EC 2 ▲ +100.0% + Paternity PT 2 ▼ -77.8% - Other OT 0 ▼ -100.0% - Relief of Custody CR 0 ▼ -100.0% - Terminate Parental Rights TP 0 ▼ -100.0% - Total 379 ▼ -19.4% -9			RV		▼	-25.0%	-1
Child In Need of Services CS 2 ▲ - + Emergency Custody Order EC 2 ▲ +100.0% + Paternity PT 2 ▼ -77.8% - Other OT 0 ▼ -100.0% - Relief of Custody CR 0 ▼ -100.0% - Terminate Parental Rights TP 0 ▼ -100.0% - Total 379 ▼ -19.4% -9		Voluntary Continuing Services and Suppor	rt Agreen VA	_	\leftrightarrow		-
Emergency Custody Order EC 2 ▲ +100.0% + Paternity PT 2 ▼ -77.8% - Other OT 0 ▼ -100.0% - Relief of Custody CR 0 ▼ -100.0% - Terminate Parental Rights TP 0 ▼ -100.0% - Total 379 ▼ -19.4% -9			•		A	_	+2
Paternity PT 2 ▼ -77.8% -77.8% Other OT 0 ▼ -100.0% - Relief of Custody CR 0 ▼ -100.0% - Terminate Parental Rights TP 0 ▼ -100.0% - Total 379 ▼ -19.4% -9		Emergency Custody Order	EC		A	+100.0%	+1
Other OT 0 ▼ -100.0% - Relief of Custody CR 0 ▼ -100.0% - Terminate Parental Rights TP 0 ▼ -100.0% - Total 379 ▼ -19.4% -9			PT		▼		-7
Relief of Custody CR 0 ▼ -100.0% - Terminate Parental Rights TP 0 ▼ -100.0% - Total 379 ▼ -19.4% -9			OT		▼	-100.0%	-1
Terminate Parental Rights TP 0 ▼ -100.0% - Total 379 ▼ -19.4% -9			CR		▼		-6
Total 379 ▼ -19.4% -9			TP		▼		-2
GRAND TOTAL 838 A 0.1% +				379	▼		-91
		GRAND TOTAL		838	A	0.1%	+1

Category	Summary	Change	% Change	Absolute Change
Adult Criminal	225	A	+29.3%	+51
Child Dependency	43	▼	-44.2%	-34
Child in Need of Services/Supervision	6	A	+50.0%	+2
Custody and Visitation	248	▼	-16.5%	-49
Delinquency	27	A	-22.9%	-8
Juvenile Miscellaneous	5	▼	-70.6%	-12
Other	98	A	+10.1%	+9

^{*} Compared to same time period as previous year

^{**} Case Type Categories are defined in the 2017 Virginia Judicial Workload Assessment

The data reported reflect the case management system. The case types reported may not necessitate judicial involvement.

CPSS - JCMS CASELOAD STATISTICS OF THE JUVENILE & DC January 2025 thru June 2025 Filings (Compared to January 2024 t	District: 27	Carroll FIPS: 035		
			District. 21	111 3. 033
Protective Orders	63	A	+53.7%	+22
Support	105	A	+31.3%	+25
Traffic	18	▼	-21.7%	-5
GRAND TOTAL	838	A	0.1%	+1

^{*} Compared to same time period as previous year

^{**} Case Type Categories are defined in the 2017 Virginia Judicial Workload Assessment

January 2025 thru June 2025 Filings (Compared to January 2024 thru June 2024)

Floyd
District: 27 FIPS: 063

2025 Overall GRAND TOTAL Distribution of Caseload Change* Percentage (%) of Caseload <u>2024</u> 42.7% 2025 +63 Adult 45% Adult 200 21.2% ▲ +35 44.5% 16.3% 55% 12.7% ▲ +28 57.3% 55.5% Juvenile 249 Juvenile **GRAND TOTAL** 2025 | **GRAND TOTAL** 449 100% 16.3% ▲ +63 100% 100% 2024

Filings by Division & Code

Division	Case Type Description	Code	Summary	Change	% Change	Absolute Change
Adult	Misdemeanor	CM	48	A	+37.1%	+13
Aduit	Civil Support	VS	45	A	+40.6%	+13
	Show Cause	SC	39	A	+69.6%	+16
	Other	OT	30	▼	-16.7%	-6
	Family Abuse - Protective Order	FP	17	A	+30.8%	+4
	Felony	CF	12	\Leftrightarrow		-
	Remand Support	RS	5	▼	-16.7%	-1
	Motion - Protective Order	MP	3	▼	-62.5%	-5
	Non-Family Abuse Protective Order	AP	1	A		+1
	Total		200	A	21.2%	+35
Juvenile	Custody Visitation	CV	162	A	+51.4%	+55
Juvenne	Traffic	Т	15	▼	-21.1%	-4
	Remand Custody	RC	11	▼	-21.4%	-3
	Remand Visitation	RV	11	▼	-21.4%	-3
	Foster Care Review	FC	8	A	+100.0%	+4
	Misdemeanor	DM	6	A	+20.0%	+1
	Abuse and Neglect	AN	5	▼	-54.5%	-6
	Motion - Protective Order	MP	5	▼	-37.5%	-3
	Paternity	PT	5	A	+400.0%	+4
	Permanency Planning	PH	5	▼	-16.7%	-1
	Felony	DF	4	▼	-63.6%	-7
	Initial Foster Care	IF	4	A	+100.0%	+2
	Terminate Parental Rights	TP	3	▼	-70.0%	-7
	Child In Need of Services	CS	1	A	-	+1
	Non-Family Abuse Protective Order	AP	1	\leftrightarrow		-
	Other	ОТ	1	A	-	+1
	Show Cause	SC	1	A	-	+1
	Temporary Detention Order	TD	1	\leftrightarrow		-
	Emergency Custody Order	EC	0	▼	-100.0%	-2
	Entrustment	ET	0	▼	-100.0%	-1
	Status	ST	0	▼	-100.0%	-4
	Total		249	A	12.7%	+28
	GRAND TOTAL		449	A	16.3%	+63

Filings by Major Case Category**

Category	Summary	Change	% Change	Absolute Change
Adult Criminal	75	A	+33.9%	+19
Child Dependency	25	▼	-26.5%	-9
Child in Need of Services/Supervision	1	A	-	+1
Custody and Visitation	167	A	+54.6%	+59
Delinquency	11	A	-31.3%	-5
Juvenile Miscellaneous	0	▼	-100.0%	-4
Other	59	A	-19.2%	-14
Protective Orders	27	A	-10.0%	-3
Support	69	A	+50.0%	+23
Traffic	15	▼	-21.1%	-4

^{*} Compared to same time period as previous year

^{**} Case Type Categories are defined in the 2017 Virginia Judicial Workload Assessment

January 2025 thru June 2025 Filings (Compared to January 2024 thru June 2024)

Floyd
District: 27 FIPS: 063

GRAND TOTAL 449 ▲ 16.3% +63

* Compared to same time period as previous year

** Case Type Categories are defined in the 2017 Virginia Judicial Workload Assessment

January 2025 thru June 2025 Filings (Compared to January 2024 thru June 2024)

Galax District: 27 FIPS: 640

2025 Overall GRAND TOTAL Distribution of Caseload Change* Percentage (%) of Caseload <u>2024</u> 41.2% 2025 +36 Adult 44% Adult 163 18.1% ▲ +25 43.9% 371 10.7% 56% 5.6% ▲ +11 Juvenile 208 Juvenile 58.8% <u>56.1%</u> 2025 **GRAND TOTAL** 371 100% 10.7% +36 **GRAND TOTAL** 100% 100% 2024

Filings by Division & Code

Adult Adult	Case Type Description Show Cause	Code	Summary	Change	% Change	Absolute Change
Adult	Show Cause			enange	70 Change	Absolute Challge
Aduit	3110W Cause	SC	40	A	+122.2%	+22
1	Civil Support	VS	34	A	+47.8%	+11
	Other	ОТ	31	▼	-24.4%	-10
	Misdemeanor	CM	30	A	+3.4%	+1
	Felony	CF	10	▼	-9.1%	-1
	Family Abuse - Protective Order	FP	8	A	+100.0%	+4
	Capias	CA	4	\leftrightarrow		-
	Non-Family Abuse Protective Order	AP	4	A	-	+4
	Protective Order	PC	1	A	-	+1
	Violation of Protective Order	PV	1	▼	-75.0%	-3
	Emergency Custody Order	EC	0	▼	-100.0%	-2
	Motion - Protective Order	MP	0	▼	-100.0%	-2
	Total	-	163	A	18.1%	+25
Juvenile	Custody Visitation	CV	105	A	+40.0%	+30
Juvernie	Misdemeanor	DM	23	A	+27.8%	+5
	Traffic	T	23	A	+187.5%	+15
	Motion - Protective Order	MP	10	A	+11.1%	+1
	Foster Care Review	FC	8	A	+60.0%	+3
	Abuse and Neglect	AN	6	▼	-66.7%	-12
	Non-Family Abuse Protective Order	AP	5	A	+150.0%	+3
	Permanency Planning	PH	5	▼	-77.3%	-17
	Terminate Parental Rights	TP	4	▼	-77.8%	-14
	Child In Need of Services	CS	3	\leftrightarrow		-
	Initial Foster Care	IF	3	▼	-50.0%	-3
	Show Cause	SC	3	A	-	+3
	Civil Violation	CI	2	A	-	+2
	Felony	DF	2	\leftrightarrow		-
	Paternity	PT	2	▼	-33.3%	-1
	Truancy	TR	2	A	-	+2
	Temporary Detention Order	TD	1	▼	-50.0%	-1
	Voluntary Continuing Services and Suppor	t Agreen VA	1	▼	-75.0%	-3
	Emergency Custody Order	EC	0	▼	-100.0%	-1
	Relief of Custody	CR	Ō	▼	-100.0%	-1
	Total		208	A	5.6%	+11
	GRAND TOTAL		371	A	10.7%	+36

Category	Summary	Change	% Change	Absolute Change
Adult Criminal	64	A	+8.5%	+5
Child Dependency	27	▼	-63.5%	-47
Child in Need of Services/Supervision	7	A	+133.3%	+4
Custody and Visitation	107	A	+37.2%	+29
Delinquency	26	A	+30.0%	+6
New to Workload Study	2	A	-	+2
Other	32	▼	-30.4%	-14
Protective Orders	27	A	+58.8%	+10

^{*} Compared to same time period as previous year

^{**} Case Type Categories are defined in the 2017 Virginia Judicial Workload Assessment

CPSS - JCMS CASELOAD STATISTICS OF THE JUVENILE & DOMESTIC RELATIONS DISTRICT COURTS
January 2025 thru June 2025 Filings (Compared to January 2024 thru June 2024)

District: 27 FIPS: 640

Galax

Support	56	A	+86.7%	+26
Traffic	23		+187.5%	+15
GRAND TOTAL	371	A	10.7%	+36


^{*} Compared to same time period as previous year

^{**} Case Type Categories are defined in the 2017 Virginia Judicial Workload Assessment

January 2025 thru June 2025 Filings (Compared to January 2024 thru June 2024)

Giles

District: 27 FIPS: 071



Filings by Division & Code

Division	Case Type Description	Code	Summary	Change	% Change	Absolute Change
Adult	Civil Support	VS	74	A	+39.6%	+21
Addit	Show Cause	SC	64	_	-12.3%	-9
	Misdemeanor	CM	49	A	+6.5%	+3
	Family Abuse - Protective Order	FP	33	A	+22.2%	+6
	Other	OT	31	▼	-18.4%	-7
	Felony	CF	20	A	+150.0%	+12
	Motion - Protective Order	MP	8	A	+100.0%	+4
	Capias	CA	5	▼	-66.7%	-10
	Violation of Protective Order	PV	3	▼	-40.0%	-2
	Non-Family Abuse Protective Order	AP	2	\Leftrightarrow		-
	Bond Forfeiture	BF	1	A	-	+1
	Remand Support	RS	1	▼	-50.0%	-1
	Total		291	A	6.6%	+18
Juvenile	Custody Visitation	CV	295	▼	-3.0%	-9
Juvernie	Abuse and Neglect	AN	18	A	+350.0%	+14
	Traffic	T	15	A	+50.0%	+5
	Foster Care Review	FC	10	A	+100.0%	+5
	Misdemeanor	DM	9	▼	-35.7%	-5
	Paternity	PT	9	A	+200.0%	+6
	Initial Foster Care	IF	6	A	+100.0%	+3
	Permanency Planning	PH	5	▼	-50.0%	-5
	Truancy	TR	5	A	+25.0%	+1
	Motion - Protective Order	MP	4	▼	-81.8%	-18
	Remand Custody	RC	4	▼	-60.0%	-6
	Remand Visitation	RV	4	▼	-60.0%	-6
	Entrustment	ET	2	\leftrightarrow		-
	Non-Family Abuse Protective Order	AP	2	▼	-50.0%	-2
	Show Cause	SC	2	A	-	+2
	Temporary Detention Order	TD	2	▼	-60.0%	-3
	Voluntary Continuing Services and Support Agree	er VA	2	A	+100.0%	+1
	Child In Need of Services	CS	1	▼	-66.7%	-2
	Emergency Custody Order	EC	1	A	-	+1
	Juvenile Support	JS	1	A	_	+1
	Status	ST	1	A	-	+1
	Terminate Parental Rights	TP	1	▼	-83.3%	-5
	Felony	DF	0	▼	-100.0%	-11
	Other	OT	Õ	▼	-100.0%	-3
	Relief of Custody	CR	0	▼	-100.0%	-5
	Total		399	▼	-9.1%	-40

Category	Summary	Change	% Change	Absolute Change
Adult Criminal	97	A	-19.2%	-23
Child Dependency	44	A	+22.2%	+8
Child in Need of Services/Supervision	6	▼	-14.3%	-1
Custody and Visitation	304	A	-1.0%	-3

^{*} Compared to same time period as previous year

^{**} Case Type Categories are defined in the 2017 Virginia Judicial Workload Assessment

The data reported reflect the case management system. The case types reported may not necessitate judicial involvement.

January 2025 thru June 2025 Filings (Compared to January	District: 27	Giles FIPS: 071	
Delinquency	11	-56.0%	-14
Juvenile Miscellaneous	1		0
Other	43	-35.8%	-24
Protective Orders	49 ▼	-16.9%	-10
Support	120	+50.0%	+40
Traffic	15 ▲	+50.0%	+5

GRAND TOTAL

690

-3.1%

-22

^{*} Compared to same time period as previous year

^{**} Case Type Categories are defined in the 2017 Virginia Judicial Workload Assessment

January 2025 thru June 2025 Filings (Compared to January 2024 thru June 2024)

Grayson District: 27 FIPS: 077

2025 Overall GRAND TOTAL Distribution of Caseload Change* Percentage (%) of Caseload 2025 <u>2024</u> 54% Adult 0 54.0% Adult 224 0.0% 48.4% -10.4% Juvenile 46% -20.1% **▼** -48 46.0% 191 Juvenile 51.6% **GRAND TOTAL GRAND TOTAL** 2025 415 100% -10.4% **T** -48 100% 100% 2024

Filings by Division & Code

Division	Case Type Description	Code	S	Change	% Chan	Absolute Change
	_		Summary	Change	% Change	
Adult	Misdemeanor Other	CM OT	54 38	· ·	-1.8% -7.3%	-1 -3
	Show Cause	SC	37	× ×	+2.8%	-5 +1
	Civil Support	VS	37	-	-17.5%	-7
	Family Abuse - Protective Order	FP	25	Å	+78.6%	+11
	Felony	CF	22	1	+46.7%	+7
	Capias	CA	7	-	-61.1%	-11
	Motion - Protective Order	MP	5	<u> </u>	+150.0%	+3
	Non-Family Abuse Protective Order	AP	2		- 130.070	+2
	Remand Support	RS	1	-	-50.0%	-1
	Violation Family Abuse Protective Order	PS	0	<u> </u>	-100.0%	-1
	Total		224	•	0.0%	0
Lucasila	Custody Visitation	CV	154	V	-1.9%	-3
Juvenile	Permanency Planning	PH	7	▼	-12.5%	-1
	Traffic	Т	5	▼	-28.6%	-2
	Foster Care Review	FC	4	▼	-55.6%	-5
	Temporary Detention Order	TD	4	A	+300.0%	+3
	Terminate Parental Rights	TP	4	A	+33.3%	+1
	Misdemeanor	DM	3	▼	-72.7%	-8
	Felony	DF	2	▼	-75.0%	-6
	Initial Foster Care	IF	2	▼	-81.8%	-9
	Emergency Custody Order	EC	1	A	-	+1
	Protective Order	PC	1	A	-	+1
	Relief of Custody	CR	1	\Leftrightarrow		-
	Remand Custody	RC	1	A	-	+1
	Remand Visitation	RV	1	\Leftrightarrow		-
	Voluntary Continuing Services and Support A	Agreen VA	1	A	-	+1
	Abuse and Neglect	AN	0	▼	-100.0%	-6
	Child In Need of Services	CS	0	▼	-100.0%	-2
	Civil Violation	CI	0	▼	-100.0%	-3
	Family Abuse - Protective Order	FP	0	▼	-100.0%	-1
	Juvenile Support	JS	0	▼	-100.0%	-1
	Mental Commitment	MC	0	▼	-100.0%	-1
	Motion - Protective Order	MP	0	▼	-100.0%	-1
	Non-Family Abuse Protective Order	AP	0	▼	-100.0%	-2
	Paternity	PT	0	▼	-100.0%	-4
	Status	ST	0	▼	-100.0%	-1
	Total		191	▼	-20.1%	-48
	GRAND TOTAL		415	▼	-10.4%	-48

Filings by Major Case Category**

Category	Summary	Change	% Change	Absolute Change
Adult Criminal	95	▼	-12.8%	-14
Child Dependency	19	A	-50.0%	-19
Child in Need of Services/Supervision	0	▼	-100.0%	-2
Custody and Visitation	154	▼	-4.3%	-7
Delinquency	6	A	-68.4%	-13

^{*} Compared to same time period as previous year

^{**} Case Type Categories are defined in the 2017 Virginia Judicial Workload Assessment

The data reported reflect the case management system. The case types reported may not necessitate judicial involvement.

January 2025 thru June 2025 Filings (Compared to January 2024 thru June 2024)

GraysonDistrict: 27 FIPS: 077

Protective Orders Support	32 58	▲ ▼	+60.0% +1.8%	+12
Traffic GRAND TOTAL	5 415	▼	-28.6% -10.4%	-2 -48


^{*} Compared to same time period as previous year

 $^{^{\}star\star}$ Case Type Categories are defined in the 2017 Virginia Judicial Workload Assessment

January 2025 thru June 2025 Filings (Compared to January 2024 thru June 2024)

Montgomery

District: 27 FIPS: 121



Filings by Division & Code

Division	Case Type Description	Code	Summary	Change	% Change	Absolute Change
Adult	Misdemeanor	CM	319	A	+42.4%	+95
Addit	Felony	CF	238	A	+76.3%	+103
	Show Cause	SC	208	A	+34.2%	+53
	Other	OT	183	A	-4.7%	-9
	Civil Support	VS	176	A	+14.3%	+22
	Family Abuse - Protective Order	FP	94	A	+23.7%	+18
	Remand Support	RS	70	A	+600.0%	+60
	Motion - Protective Order	MP	20	A	+66.7%	+8
	Violation of Protective Order	PV	20	A	+900.0%	+18
	Capias	CA	19	▼	-13.6%	-3
	Bond Forfeiture	BF	2	A	-	+2
	Restricted License for Non-Support	SL	2	A	-	+2
	Protective Order	PC	1	A	-	+1
	Non-Family Abuse Protective Order	AP	0	▼	-100.0%	-10
	Total		1,352	A	36.3%	+360
Juvenile	Custody Visitation	CV	585	A	+27.2%	+125
Javenne	Remand Custody	RC	129	A	+279.4%	+95
	Misdemeanor	DM	101	A	+7.4%	+7
	Remand Visitation	RV	60	A	+757.1%	+53
	Motion - Protective Order	MP	42	A	+44.8%	+13
	Traffic	Т	38	▼	-20.8%	-10
	Abuse and Neglect	AN	30	▼	-11.8%	-4
	Felony	DF	22	▼	-58.5%	-31
	Paternity	PT	18	A	+200.0%	+12
	Terminate Parental Rights	TP	15	A	-	+15
	Status	ST	12	A	+50.0%	+4
	Temporary Detention Order	TD	11	A	+37.5%	+3
	Initial Foster Care	IF	8	A	+14.3%	+1
	Permanency Planning	PH	8	A	+60.0%	+3
	Non-Family Abuse Protective Order	AP	7	▼	-30.0%	-3
	Truancy	TR	7	▼	-61.1%	-11
	Foster Care Review	FC	6	A	+20.0%	+1
	Child In Need of Services	CS	5	▼	-28.6%	-2
	Special Immigrant Juvenile Status	SI	5	A	+150.0%	+3
	Civil Violation	CI	3	▼	-66.7%	-6
	Emergency Custody Order	EC	3	\Leftrightarrow		-
	Other	ОТ	3	▼	-25.0%	-1
	Family Abuse - Protective Order	FP	2	A	-	+2
	Mental Commitment	MC	1	A	_	+1
	Emancipation	EP	Ö	▼	-100.0%	-1
	Juvenile Support	JS	0	▼	-100.0%	-1
	Relief of Custody	CR	0	▼	-100.0%	-1
	Show Cause	SC	Ő	· ▼	-100.0%	-4
	Voluntary Continuing Services and Support		Õ	V	-100.0%	-3
	Total		1,121	A	30.2%	+260
	GRAND TOTAL		2,473	A	33.5%	+620

^{*} Compared to same time period as previous year

^{**} Case Type Categories are defined in the 2017 Virginia Judicial Workload Assessment

The data reported reflect the case management system. The case types reported may not necessitate judicial involvement.

January 2025 thru June 2025 Filings (Compared to January 2024 thru June 2024)

MontgomeryDistrict: 27 FIPS: 121

Filings by Major Case Category**				
Category	Summary	Change	% Change	Absolute Change
Adult Criminal	678	A	+38.4%	+188
Child Dependency	67	A	+21.8%	+12
Child in Need of Services/Supervision	12	▼	-52.0%	-13
Custody and Visitation	603	A	+29.4%	+137
Delinquency	123	▼	-18.5%	-28
Juvenile Miscellaneous	12	A	+33.3%	+3
New to Workload Study	8	A	-27.3%	-3
Other	460	A	+78.3%	+202
Protective Orders	165	A	+20.4%	+28
Support	307	A	+51.2%	+104
Traffic	38	▼	-20.8%	-10
GRAND TOTAL	2,473		33.5%	+620


^{*} Compared to same time period as previous year

^{**} Case Type Categories are defined in the 2017 Virginia Judicial Workload Assessment

January 2025 thru June 2025 Filings (Compared to January 2024 thru June 2024)

Pulaski

District: 27 FIPS: 155



Filings by Division & Code

Division	Case Type Description	Code	Summary	Change	% Change	Absolute Change
Adult	Show Cause	SC	177	A	+41.6%	+52
Aduit	Civil Support	VS	152	A	+1.3%	+2
	Other	ОТ	107	▼	-16.4%	-21
	Misdemeanor	CM	97	▼	-26.5%	-35
	Felony	CF	90	A	+42.9%	+27
	Family Abuse - Protective Order	FP	61	▼	-1.6%	-1
	Capias	CA	41	A	+64.0%	+16
	Motion - Protective Order	MP	14	A	+75.0%	+6
	Violation of Protective Order	PV	9	▼	-25.0%	-3
	Non-Family Abuse Protective Order	AP	4	A	+300.0%	+3
	Criminal Support	CS	0	▼	-100.0%	-1
	Total		752	A	6.4%	+45
Juvenile	Custody Visitation	CV	368	▼	-8.5%	-34
Javenne	Misdemeanor	DM	58	A	+13.7%	+7
	Traffic	T	20	\leftrightarrow		-
	Terminate Parental Rights	TP	15	A	+114.3%	+8
	Truancy	TR	15	▼	-21.1%	-4
	Paternity	PT	12	A	+100.0%	+6
	Child at Risk	RI	10	▼	-28.6%	-4
	Initial Foster Care	IF	10	\leftrightarrow		-
	Permanency Planning	PH	9	▼	-30.8%	-4
	Show Cause	SC	9	A	-	+9
	Felony	DF	8	▼	-33.3%	-4
	Abuse and Neglect	AN	7	▼	-41.7%	-5
	Child In Need of Services	CS	7	A	+250.0%	+5
	Other	OT	6	A	+500.0%	+5
	Non-Family Abuse Protective Order	AP	5	\leftrightarrow		-
	Foster Care Review	FC	4	▼	-50.0%	-4
	Voluntary Continuing Services and Support A	Agreen VA	4	▼	-50.0%	-4
	Capias	CA	3	A	+200.0%	+2
	Motion - Protective Order	MP	3	▼	-75.0%	-9
	Emergency Custody Order	EC	2	\leftrightarrow		-
	Temporary Detention Order	TD	2	▼	-50.0%	-2
	Civil Violation	CI	0	▼	-100.0%	-1
	Family Abuse - Protective Order	FP	Ö	▼	-100.0%	-1
	Relief of Custody	CR	0	▼	-100.0%	-1
	Status	ST	Ö	▼	-100.0%	-1
	Total		577	▼	-5.9%	-36
	GRAND TOTAL		1,329	A	0.7%	+9

Category	Summary	Change	% Change	Absolute Change
Adult Criminal	319	A	+3.6%	+11
Child Dependency	59	▼	-19.2%	-14
Child in Need of Services/Supervision	22	A	+4.8%	+1
Custody and Visitation	380	A	-6.9%	-28
Delinquency	78	A	+21.9%	+14

^{*} Compared to same time period as previous year

^{**} Case Type Categories are defined in the 2017 Virginia Judicial Workload Assessment

The data reported reflect the case management system. The case types reported may not necessitate judicial involvement.

CPSS - JCMS CASELOAD STATISTICS OF THE JUVENILE & DOMESTIC RELATIONS DISTRICT COU

January 2025 thru June 2025 Filings (Compared to January 2024 thru June 2024)

Pulaski District: 27 FIPS: 155

Traffic GRAND TOTAL	20 1,329	\leftrightarrow	0.7%	- 0 +9
Support	247	▼	+23.5%	+47
Protective Orders	87	A	-2.2%	-2
Other	117	A	-13.3%	-18
New to Workload Study	0	▼	-100.0%	-1
Juvenile Miscellaneous	0	•	-100.0%	-1

^{*} Compared to same time period as previous year

^{**} Case Type Categories are defined in the 2017 Virginia Judicial Workload Assessment

January 2025 thru June 2025 Filings (Compared to January 2024 thru June 2024)

Radford District: 27 FIPS: 750

2025 Overall GRAND TOTAL Distribution of Caseload Change* Percentage (%) of Caseload 2025 <u>2024</u> +16 Adult 45% 565 Adult 254 4.1% ▲ +10 44.4% 45.0% 2.9% 55% 2.0% 55.0% Juvenile 311 +6 Juvenile 55.6% 2025 **GRAND TOTAL** 565 100% 2.9% 🔺 +16 **GRAND TOTAL** 100% 100%

Filings by Division & Code

2024

Division	Case Type Description	Code	Summary	Change	% Change	Absolute Change
Adult	Show Cause	SC	58	A	+75.8%	+25
Adult	Civil Support	VS	56	A	+27.3%	+12
	Misdemeanor	CM	50	▼	-31.5%	-23
	Other	ОТ	38	▼	-29.6%	-16
	Family Abuse - Protective Order	FP	16	▼	-15.8%	-3
	Felony	CF	12	\leftrightarrow		-
	Capias	CA	7	A	+600.0%	+6
	Motion - Protective Order	MP	5	A	+66.7%	+2
	Remand Support	RS	5	A	+150.0%	+3
	Violation of Protective Order	PV	4	A	+300.0%	+3
	Non-Family Abuse Protective Order	AP	2	A	-	+2
	Restricted License for Non-Support	SL	1	\leftrightarrow		-
	Bond Forfeiture	BF	0	▼	-100.0%	-1
	Total		254	A	4.1%	+10
Juvenile	Custody Visitation	CV	110	▼	-47.4%	-99
Juvernie	Misdemeanor	DM	69	A	+283.3%	+51
	Felony	DF	63	A	+2,000.0%	+60
	Status	ST	15	A	+1,400.0%	+14
	Traffic	Т	11	A	+57.1%	+4
	Abuse and Neglect	AN	7	▼	-50.0%	-7
	Permanency Planning	PH	7	A	+250.0%	+5
	Motion - Protective Order	MP	6	A	+20.0%	+1
	Remand Custody	RC	5	\leftrightarrow		-
	Civil Violation	CI	4	A	+100.0%	+2
	Paternity	PT	4	A	+33.3%	+1
	Remand Visitation	RV	4	A	+300.0%	+3
	Truancy	TR	3	▼	-40.0%	-2
	Foster Care Review	FC	1	▼	-85.7%	-6
	Show Cause	SC	1	A	-	+1
	Terminate Parental Rights	TP	1	▼	-50.0%	-1
	Emergency Custody Order	EC	0	▼	-100.0%	-3
	Entrustment	ET	0	▼	-100.0%	-1
	Initial Foster Care	IF	0	▼	-100.0%	-6
	Non-Family Abuse Protective Order	AP	0	▼	-100.0%	-1
	Relief of Custody	CR	0	▼	-100.0%	-2
	Temporary Detention Order	TD	0	▼	-100.0%	-7
	Voluntary Continuing Services and Suppo	rt Agreen VA	0	▼	-100.0%	-1
	Total		311	A	2.0%	+6
	GRAND TOTAL		565	A	2.9%	+16

Filings by Major Case Category**

Category	Summary	Change	% Change	Absolute Change
Adult Criminal	98	A	-13.3%	-15
Child Dependency	16	▼	-54.3%	-19
Child in Need of Services/Supervision	3	▼	-40.0%	-2
Custody and Visitation	114	▼	-46.2%	-98
Delinquency	133	A	+533.3%	+112

^{*} Compared to same time period as previous year

^{**} Case Type Categories are defined in the 2017 Virginia Judicial Workload Assessment

The data reported reflect the case management system. The case types reported may not necessitate judicial involvement.

January 2025 thru June 2025 Filings (Compared to January 2024 thru June 2024)

RadfordDistrict: 27 FIPS: 750

Juvenile Miscellaneous	15	A	+1,400.0%	+14
New to Workload Study	4	A	+100.0%	+2
Other	52	A	-27.8%	-20
Protective Orders	29	A	+3.6%	+1
Support	90	A	+69.8%	+37
Traffic	11	A	+57.1%	+4
GRAND TOTAL	565	A	2.9%	+16


^{*} Compared to same time period as previous year

 $^{^{\}star\star}$ Case Type Categories are defined in the 2017 Virginia Judicial Workload Assessment

January 2025 thru June 2025 Filings (Compared to January 2024 thru June 2024)

Wythe

District: 27 FIPS: 197



Filings by Division & Code

Division	Case Type Description	Code	Summary	Change	% Change	Absolute Change
Adult	Misdemeanor	CM	138	▼	-12.7%	-20
Adult	Felony	CF	125	A	+212.5%	+85
	Civil Support	VS	117	A	+6.4%	+7
	Other	ОТ	111	▼	-16.5%	-22
	Show Cause	SC	106	A	+19.1%	+17
	Family Abuse - Protective Order	FP	50	A	+4.2%	+2
	Motion - Protective Order	MP	11	A	+120.0%	+6
	Capias	CA	5	▼	-50.0%	-5
	Non-Family Abuse Protective Order	AP	5	A	+150.0%	+3
	Violation of Protective Order	PV	4	▼	-60.0%	-6
	Remand Support	RS	2	▼	-50.0%	-2
	Total	-	 674	A	10.7%	+65
Juvenile	Custody Visitation	CV	358	▼	-1.6%	-6
Javenne	Misdemeanor	DM	55	▼	-5.2%	-3
	Abuse and Neglect	AN	34	\Leftrightarrow		-
	Traffic	T	24	▼	-4.0%	-1
	Initial Foster Care	IF	16	A	+166.7%	+10
	Foster Care Review	FC	14	▼	-33.3%	-7
	Temporary Detention Order	TD	12	A	+200.0%	+8
	Permanency Planning	PH	10	▼	-23.1%	-3
	Status	ST	10	_	-78.7%	-37
	Non-Family Abuse Protective Order	AP	7	A	+250.0%	+5
	Paternity	PT	7	A	+16.7%	+1
	Show Cause	SC	7	A	+600.0%	+6
	Truancy	TR	7	A	+40.0%	+2
	Emergency Custody Order	EC	4	A	+100.0%	+2
	Motion - Protective Order	MP	4	\Leftrightarrow		-
	Remand Custody	RC	4	▼	-50.0%	-4
	Felony	DF	1	▼	-96.0%	-24
	Other	ОТ	1	\Leftrightarrow		-
	Voluntary Continuing Services and Suppor	t Agreen VA	1	\Leftrightarrow		-
	Child In Need of Services	CS	0	▼	-100.0%	-4
	Family Abuse - Protective Order	FP	Õ		-100.0%	-1
	Relief of Custody	CR	Ö	▼	-100.0%	-1
	Restoration of Parental Rights	RR	Õ	▼	-100.0%	-1
	Terminate Parental Rights	TP	0	· · · · · · · · · · · · · · · · · · ·	-100.0%	-7
	Total		576	▼	-10.1%	-65
	GRAND TOTAL		1,250	· · · · · · · · · · · · · · · · · · ·	0.0%	0

Category	Summary	Change	% Change	Absolute Change
Adult Criminal	331	A	+20.8%	+57
Child Dependency	75	▼	-9.6%	-8
Child in Need of Services/Supervision	7	▼	-30.0%	-3
Custody and Visitation	365	A	-1.4%	-5
Delinquency	63	A	-24.1%	-20
Juvenile Miscellaneous	10	A	-78.7%	-37

^{*} Compared to same time period as previous year

^{**} Case Type Categories are defined in the 2017 Virginia Judicial Workload Assessment

The data reported reflect the case management system. The case types reported may not necessitate judicial involvement.

	PSS - JCMS CASELOAD STATISTICS OF THE JUVENILE & DOMESTIC RELATIONS DISTRICT COURTS nuary 2025 thru June 2025 Filings (Compared to January 2024 thru June 2024)			Wythe 7 FIPS: 197
Other	134	A	-12.4%	-19
Protective Orders	77	A	+24.2%	+15
Support	164	A	+14.7%	+21
Traffic	24	▼	-4.0%	-1
GRAND TOTAL	1,250		0.0%	0

The data reported reflect the case management system. The case types reported may not necessitate judicial involvement.

^{*} Compared to same time period as previous year

^{**} Case Type Categories are defined in the 2017 Virginia Judicial Workload Assessment

January 2025 thru June 2025 Filings (Compared to January 2024 thru June 2024)

BristolDistrict: 28 FIPS: 520

2025 Overall GRAND TOTAL Distribution of Caseload Change* Percentage (%) of Caseload 2025 57.5% <u>2024</u> -32 58% 982 Adult 565 14.1% ▲ +70 Adult 48.8% -3.2% Juvenile 42% -19.7% **▼** -102 417 Juvenile 51.2% 42.5% 2025 **GRAND TOTAL** 982 100% -3.2% **▼** -32 **GRAND TOTAL** 100% 100% 2024

Filings by Division & Code

Division	Case Type Description	Code	Summary	Change	% Change	Absolute Change
Adult	Misdemeanor	CM	156	▼	-5.5%	-9
Aduit	Other	ОТ	86	_	-3.4%	-3
	Felony	CF	75	A	+167.9%	+47
	Show Cause	SC	71	▼	-4.1%	-3
	Civil Support	VS	65	A	+25.0%	+13
	Capias	CA	51	A	+59.4%	+19
	Family Abuse - Protective Order	FP	40	A	+17.6%	+6
	Violation of Protective Order	PV	11	A	+175.0%	+7
	Motion - Protective Order	MP	5	A	+150.0%	+3
	Remand Support	RS	3	▼	-76.9%	-10
	Non-Family Abuse Protective Order	AP	2	A	-	+2
	Protective Order	PC	0	▼	-100.0%	-1
	Violation Family Abuse Protective Order	PS	0		-100.0%	-1
	Total		565	A	14.1%	+70
Juvenile	Custody Visitation	CV	150	▼	-31.5%	-69
Javenne	Status	ST	66	A	+20.0%	+11
	Misdemeanor	DM	52	A	+6.1%	+3
	Traffic	Т	41	A	+51.9%	+14
	Foster Care Review	FC	19	▼	-34.5%	-10
	Abuse and Neglect	AN	16	A	+166.7%	+10
	Initial Foster Care	IF	13	A	+18.2%	+2
	Paternity	PT	12	<u> </u>	+50.0%	+4
	Permanency Planning	PH	12	▼	-45.5%	-10
	Felony	DF	11		-56.0%	-14
	Remand Custody	RC	4	▼	-84.0%	-21
	Remand Visitation	RV	4	▼	-84.0%	-21
	Terminate Parental Rights	TP	4	A	+100.0%	+2
	Mental Commitment	MC	2	A	-	+2
	Non-Family Abuse Protective Order	AP	2	A	-	+2
	Show Cause	SC	2		-	+2
	Truancy	TR	2		-60.0%	-3
	Voluntary Continuing Services and Suppor	-	2	▼	-60.0%	-3
	Capias	CA	1	↔		=
	Other	OT	1	A	-	+1
	Temporary Detention Order	TD	1	<u> </u>	-	+1
	Child at Risk	RI	0		-100.0%	-1
	Child In Need of Services	CS	0		-100.0%	-1
	Civil Violation	CI	0		-100.0%	-2
	Entrustment	ET	0		-100.0%	-1
	Total		417	▼	-19.7%	-102
	GRAND TOTAL		982	▼	-3.2%	-32

Category	Summary	Change	% Change	Absolute Change
Adult Criminal	332	A	+25.3%	+67
Child Dependency	66	▼	-14.3%	-11
Child in Need of Services/Supervision	2	▼	-66.7%	-4

^{*} Compared to same time period as previous year

^{**} Case Type Categories are defined in the 2017 Virginia Judicial Workload Assessment

The data reported reflect the case management system. The case types reported may not necessitate judicial involvement.

CPSS - JCMS CASELOAD STATISTICS OF THE JUVENILE & DOMESTIC RELATIONS DISTRICT COURTS	CPSS -	- JCMS CASELOAD	STATISTICS OF TH	E JUVENILE & DOMESTIC	RELATIONS DISTRICT COURTS
--	--------	-----------------	------------------	-----------------------	---------------------------

Bristol January 2025 thru June 2025 Filings (Compared to January 2024 thru June 2024) District: 28 FIPS: 520

Custody and Visitation	162	_	-28.6%	-65
Delinquency	66	A	-12.0%	-9
Juvenile Miscellaneous	66	A	+20.0%	+11
New to Workload Study	0	▼	-100.0%	-2
Other	101	A	-33.6%	-51
Protective Orders	49	A	+36.1%	+13
Support	97	A	+5.4%	+5
Traffic	41	A	+51.9%	+14
GRAND TOTAL	982	▼	-3.2%	-32

^{*} Compared to same time period as previous year

^{**} Case Type Categories are defined in the 2017 Virginia Judicial Workload Assessment

January 2025 thru June 2025 Filings (Compared to January 2024 thru June 2024)

Smyth
District: 28 FIPS: 173

2025 Overall GRAND TOTAL Distribution of Caseload Change* Percentage (%) of Caseload 2025 <u>2024</u> -128 Adult Adult 53% 53.5% 1,575 842 -5.7% **▼** -51 52.4% -7.5% Juvenile 47% -9.5% **T** -77 733 Juvenile 47.6% <u>46.5%</u> **GRAND TOTAL GRAND TOTAL** 2025 1,575 100% -7.5% **T** -128 100% 100% 2024

Filings by Division & Code

Division	Case Type Description	Code	Summary	Change	% Change	Absolute Change
Adult	Show Cause	SC	269	A	-3.9%	-11
Addit	Misdemeanor	CM	146	▼	-21.1%	-39
	Other	OT	118	▼	-18.1%	-26
	Civil Support	VS	110	▼	-0.9%	-1
	Capias	CA	74	A	-7.5%	-6
	Felony	CF	53	A	+51.4%	+18
	Family Abuse - Protective Order	FP	39	A	+8.3%	+3
	Violation of Protective Order	PV	14	A	+366.7%	+11
	Remand Support	RS	8	▼	-33.3%	-4
	Motion - Protective Order	MP	5	▼	-16.7%	-1
	Non-Family Abuse Protective Order	AP	3	A	+200.0%	+2
	Restricted License for Non-Support	SL	2	A	-	+2
	Protective Order	PC	1	A	-	+1
	Total		842	▼	-5.7%	-51
Juvenile	Custody Visitation	CV	403	A	+2.0%	+8
Javenne	Status	ST	79	▼	-19.4%	-19
	Misdemeanor	DM	51	▼	-45.2%	-42
	Foster Care Review	FC	30	A	+36.4%	+8
	Abuse and Neglect	AN	26	A	+550.0%	+22
	Motion - Protective Order	MP	19	▼	-17.4%	-4
	Traffic	Т	19	▼	-26.9%	-7
	Permanency Planning	PH	16	▼	-44.8%	-13
	Paternity	PT	15	▼	-40.0%	-10
	Remand Custody	RC	15	▼	-25.0%	-5
	Remand Visitation	RV	15	▼	-25.0%	-5
	Non-Family Abuse Protective Order	AP	12	A	+500.0%	+10
	Initial Foster Care	IF	8	A	+700.0%	+7
	Emergency Custody Order	EC	5	A	+150.0%	+3
	Felony	DF	4	▼	-84.0%	-21
	Show Cause	SC	4	▼	-50.0%	-4
	Temporary Detention Order	TD	4	▼	-42.9%	-3
	Relief of Custody	CR	2	\leftrightarrow		-
	Truancy	TR	2	▼	-50.0%	-2
	Entrustment	ET	1	A	-	+1
	Mental Commitment	MC	1	A	_	+1
	Terminate Parental Rights	TP	1	▼	-66.7%	-2
	Voluntary Continuing Services and Support Agreen	VA	1	A	-	+1
	Child In Need of Services	CS	0	▼	-100.0%	-1
	Total		733	▼	-9.5%	-77
GRAND TOTAL			1,575	▼	-7.5%	-128

Category	Summary	Change	% Change	Absolute Change
Adult Criminal	493	A	-7.5%	-40
Child Dependency	85	A	+39.3%	+24
Child in Need of Services/Supervision	2	▼	-60.0%	-3
Custody and Visitation	418	▼	-0.5%	-2

^{*} Compared to same time period as previous year

^{**} Case Type Categories are defined in the 2017 Virginia Judicial Workload Assessment

The data reported reflect the case management system. The case types reported may not necessitate judicial involvement.

January 2025 thru June 2025 Filings (Compared to January 2024 thru June 2024)			District: 28	Smyth FIPS: 173	
Delinquency	59	V	-53.2%	-67	
Juvenile Miscellaneous	79	▼	-19.4%	-19	
Other	166	A	-19.0%	-39	
Protective Orders	78	A	+14.7%	+10	
Support	176	A	+9.3%	+15	
Traffic	19	▼	-26.9%	-7	
GRAND TOTAL	1,575	▼	-7.5%	-128	


^{*} Compared to same time period as previous year

^{**} Case Type Categories are defined in the 2017 Virginia Judicial Workload Assessment

Washington

January 2025 thru June 2025 Filings (Compared to January 2024 thru June 2024)

District: 28 FIPS: 191



Filings by Division & Code

Division	Case Type Description	Code	Summary	Change	% Change	Absolute Change
A d 4	Misdemeanor	CM	200	▼	-10.7%	-24
Adult	Other	ОТ	163	A	+7.9%	+12
	Show Cause	SC	130	A	+62.5%	+50
	Felony	CF	109	▼	-16.8%	-22
	Civil Support	VS	101	A	+20.2%	+17
	Family Abuse - Protective Order	FP	66	A	+20.0%	+11
	Capias	CA	38	▼		-
	Motion - Protective Order	MP	16	A	+23.1%	+3
	Violation of Protective Order	PV	9	▼	-60.9%	-14
	Remand Support	RS	4	▼	-63.6%	-7
	Protective Order	PC	3	A	+50.0%	+1
	Restricted License for Non-Support	SL	1	▼	-50.0%	-1
	Violation Family Abuse Protective Order	PS	1	A	-	+1
	Bond Forfeiture	BF	0	▼	-100.0%	-3
	Total		841	A	2.9%	+24
Juvenile	Custody Visitation	CV	424	▼	-6.8%	-31
Javenne	Permanency Planning	PH	53	▼	-14.5%	-9
	Traffic	Т	48	A	+45.5%	+15
	Misdemeanor	DM	47	A	+34.3%	+12
	Foster Care Review	FC	39	▼	-4.9%	-2
	Status	ST	38	▼	-22.4%	-11
	Abuse and Neglect	AN	27	A	+42.1%	+8
	Remand Custody	RC	27	▼	-25.0%	-9
	Remand Visitation	RV	27	<u> </u>	-32.5%	-13
	Felony	DF	15	▼	-40.0%	-10
	Terminate Parental Rights	TP	14		-36.4%	-8
	Initial Foster Care	IF PT	12	*	-29.4%	-5 -4
	Paternity		10		-28.6%	-4 +3
	Other Family Abuse - Protective Order	OT FP	6	A	+100.0%	+3
	Motion - Protective Order	MP	3	A	-50.0%	+3
	Non-Family Abuse Protective Order	AP	3	· ·	-40.0%	-3 -2
	Relief of Custody	CR	3	× ×	+200.0%	+2
	Truancy	TR	3	—	-75.0%	-9
	Emergency Custody Order	EC	2	· ·	-33.3%	-1
	Temporary Detention Order	TD	2	· ·	-66.7%	-4
	Voluntary Continuing Services and Support		2		-60.0%	-3
	Child In Need of Services	CS	1	∀	00.070	-
	Civil Violation	CI	1	▼	-50.0%	-1
	Entrustment	ET	1	<u> </u>	-	+1
	Total		811	▼	-9.1%	-81
	GRAND TOTAL		1,652	▼	-3.3%	-57

Category	Summary	Change	% Change	Absolute Change
Adult Criminal	415	A	-14.1%	-68
Child Dependency	151	A	-9.6%	-16

^{*} Compared to same time period as previous year

^{**} Case Type Categories are defined in the 2017 Virginia Judicial Workload Assessment

The data reported reflect the case management system. The case types reported may not necessitate judicial involvement.

CPSS - JCMS CASELOAD STATISTICS OF THE JUVENILE & DOMESTIC RELATIONS DISTRICT COURTS
January 2025 thru June 2025 Filings (Compared to January 2024 thru June 2024)

vvasi	nington
District: 28	FIPS: 191

Child in Need of Services/Supervision	4	▼	-69.2%	-9
Custody and Visitation	434	▼	-7.5%	-35
Delinquency	62	▼	+3.3%	+2
Juvenile Miscellaneous	38	▼	-22.4%	-11
New to Workload Study	1	▼	-50.0%	-1
Other	231	▼	-7.6%	-19
Protective Orders	91	A	+15.2%	+12
Support	177	A	+70.2%	+73
Traffic	48	A	+45.5%	+15
GRAND TOTAL	1,652	▼	-3.3%	-57

^{*} Compared to same time period as previous year


^{**} Case Type Categories are defined in the 2017 Virginia Judicial Workload Assessment

Buchanan

FIPS: 027

January 2025 thru June 2025 Filings (Compared to January 2024 thru June 2024)

District: 29



Filings by Division & Code

Division	Case Type Description	Code	Summary	Change	% Change	Absolute Change
Adult	Misdemeanor	CM	71	A	+20.3%	+12
Adult	Other	ОТ	65	▼	-44.4%	-52
	Show Cause	SC	62	▼	-48.3%	-58
	Civil Support	VS	30	▼	-25.0%	-10
	Felony	CF	22	A	+37.5%	+6
	Family Abuse - Protective Order	FP	21	A	+16.7%	+3
	Capias	CA	17	▼	-48.5%	-16
	Non-Family Abuse Protective Order	AP	4	A	+300.0%	+3
	Remand Support	RS	3	▼	-25.0%	-1
	Motion - Protective Order	MP	2	▼	-33.3%	-1
	Restricted License for Non-Support	SL	2	\leftrightarrow		-
	Violation of Protective Order	PV	2	A	_	+2
	Total		301	▼	-27.1%	-112
Juvenile	Custody Visitation	CV	177	▼	-21.0%	-47
Juvernie	Foster Care Review	FC	20	A	+17.6%	+3
	Permanency Planning	PH	18	▼	-56.1%	-23
	Truancy	TR	16	▼	-36.0%	-9
	Child at Risk	RI	15	▼	-53.1%	-17
	Motion - Protective Order	MP	12	A	+200.0%	+8
	Abuse and Neglect	AN	6	▼	-64.7%	-11
	Misdemeanor	DM	6	▼	-53.8%	-7
	Remand Custody	RC	5	A	+66.7%	+2
	Voluntary Continuing Services and Suppor	rt Agreen VA	5	A	+66.7%	+2
	Initial Foster Care	IF	4	▼	-76.5%	-13
	Remand Visitation	RV	4	A	+33.3%	+1
	Traffic	T	4	▼	-50.0%	-4
	Child In Need of Services	CS	3	▼	-40.0%	-2
	Non-Family Abuse Protective Order	AP	3	A	+200.0%	+2
	Paternity	PT	3	\Leftrightarrow		-
	Status	ST	3			-
	Terminate Parental Rights	TP	3	▼	-92.1%	-35
	Emergency Custody Order	EC	2	A	_	+2
	Relief of Custody	CR	2	\Leftrightarrow		-
	Emancipation	EP	1	\leftrightarrow		-
	Felony	DF	1	▼	-50.0%	-1
	Other	ОТ	1	A	_	+1
	Show Cause	SC	1	A	-	+1
	Temporary Detention Order	TD	1	A	-	+1
	Capias	CA	Ö	▼	-100.0%	-1
	Civil Violation	CI	Ő	V	-100.0%	-2
	Entrustment	ET	0	▼	-100.0%	-10
	Total		316	▼	-33.5%	-159
	GRAND TOTAL		617	▼	-30.5%	-271

^{*} Compared to same time period as previous year

^{**} Case Type Categories are defined in the 2017 Virginia Judicial Workload Assessment

January 2025 thru June 2025 Filings (Compared to January 2024 thru June 2024)

GRAND TOTAL

BuchananDistrict: 29 FIPS: 027

-271

-30.5%

Filings by Major Case Category** Category Summary Change % Change **Absolute Change Adult Criminal** 149 -29.0% Child Dependency 73 -58.8% -104 Child in Need of Services/Supervision 19 -36.7% -11 **Custody and Visitation** 180 -20.7% -47 Delinquency 8 -50.0% -8 Juvenile Miscellaneous 4 0 0 -2 New to Workload Study -100.0% 81 Other -36.2% -46 42 **Protective Orders** ▲ +55.6% +15 57 -3 Support -5.0% Traffic 4 -50.0%

617


^{*} Compared to same time period as previous year

^{**} Case Type Categories are defined in the 2017 Virginia Judicial Workload Assessment

Dickenson

January 2025 thru June 2025 Filings (Compared to January 2024 thru June 2024)

District: 29 FIPS: 051



Filings by Division & Code

Division	Case Type Description	Code	Summary	Change	% Change	Absolute Change
	Misdemeanor	СМ	48	_	+41.2%	+14
Adult	Other	OT	42		T41.270	T 14
	Show Cause	SC	42		+2.4%	+1
	Civil Support	VS	33	-	-17.5%	-7
	Family Abuse - Protective Order	FP	24	À	+60.0%	+9
	Capias	CA	12	_	-40.0%	-8
	Felony	CF	11	<u> </u>	+266.7%	+8
	Non-Family Abuse Protective Order	AP	5	_	+400.0%	+4
	Motion - Protective Order	MP	4	A	+33.3%	+1
	Remand Support	RS	1	\Leftrightarrow		-
	Total		222	A	11.0%	+22
Juvenile	Custody Visitation	CV	195	A	+2.1%	+4
Juvernie	Misdemeanor	DM	32	A	+6.7%	+2
	Child at Risk	RI	12	A	+500.0%	+10
	Abuse and Neglect	AN	11	A	+450.0%	+9
	Permanency Planning	PH	10	▼	-16.7%	-2
	Truancy	TR	10	▼	-9.1%	-1
	Child In Need of Services	CS	6	A	+100.0%	+3
	Initial Foster Care	IF	6	\Leftrightarrow		-
	Foster Care Review	FC	4	A	+33.3%	+1
	Non-Family Abuse Protective Order	AP	3	A	-	+3
	Status	ST	3	▼	-57.1%	-4
	Traffic	T	3	\leftrightarrow		-
	Felony	DF	2	▼	-71.4%	-5
	Temporary Detention Order	TD	2	A	-	+2
	Motion - Protective Order	MP	1	\Leftrightarrow		-
	Paternity	PT	1	▼	-75.0%	-3
	Relief of Custody	CR	1	\leftrightarrow		-
	Entrustment	ET	0	▼	-100.0%	-6
	Other	OT	0	▼	-100.0%	-1
	Show Cause	SC	0	▼	-100.0%	-1
	Terminate Parental Rights	TP	0	▼	-100.0%	-4
	Voluntary Continuing Services and Suppo	rt Agreen VA	0	▼	-100.0%	-2
	Total		302	A	1.7%	+5

Filings by Major Case Category**

GRAND TOTAL

Summary	Change	% Change	Absolute Change
98	A	+25.6%	+20
44	A	+15.8%	+6
16	A	+14.3%	+2
196	▼	+0.5%	+1
34	▼	-10.5%	-4
3	▼	-57.1%	-4
45	A	+2.3%	+1
37	A	+85.0%	+17
	98 44 16 196 34 3 45	98 44 16 196 34 3 √ 45	98

524

 \blacktriangle

5.4%

+27

^{*} Compared to same time period as previous year

^{**} Case Type Categories are defined in the 2017 Virginia Judicial Workload Assessment

The data reported reflect the case management system. The case types reported may not necessitate judicial involvement.

January 2025 thru June 2025 Filings (Compared to January 2024 thru June 2024)

DickensonDistrict: 29 FIPS: 051

Support	48	•	-20.0%	-12
Traffic	3	\leftrightarrow		0
GRAND TOTAL	524	A	5.4%	+27


^{*} Compared to same time period as previous year

 $^{^{\}star\star}$ Case Type Categories are defined in the 2017 Virginia Judicial Workload Assessment

January 2025 thru June 2025 Filings (Compared to January 2024 thru June 2024)

Russell

District: 29 FIPS: 167



Filings by Division & Code

Division	Case Type Description	Code	Summary	Change	% Change	Absolute Change
Adult	Show Cause	SC	185	A	-13.6%	-29
Addit	Other	OT	84	▼	-27.6%	-32
	Felony	CF	77	A	+108.1%	+40
	Misdemeanor	CM	76	▼	-45.3%	-63
	Civil Support	VS	65	A	+16.1%	+9
	Capias	CA	39	A	+14.7%	+5
	Family Abuse - Protective Order	FP	28	▼	-28.2%	-11
	Motion - Protective Order	MP	14	A	+55.6%	+5
	Remand Support	RS	13	A	+8.3%	+1
	Violation of Protective Order	PV	4	▼	-20.0%	-1
	Non-Family Abuse Protective Order	AP	2	▼	-33.3%	-1
	Bond Forfeiture	BF	1	▼	-87.5%	-7
	Restricted License for Non-Support	SL	1	A	-	+1
	Violation Family Abuse Protective Order	PS	1	A	-	+1
	Total		590	▼	-12.2%	-82
Juvenile	Custody Visitation	CV	203	▼	-18.1%	-45
Javenne	Permanency Planning	PH	47	A	+42.4%	+14
	Foster Care Review	FC	33	A	+22.2%	+6
	Abuse and Neglect	AN	26	A	+8.3%	+2
	Remand Custody	RC	25	A	+78.6%	+11
	Initial Foster Care	IF	23	A	+64.3%	+9
	Remand Visitation	RV	22	A	+57.1%	+8
	Misdemeanor	DM	18	▼	-66.7%	-36
	Traffic	T	10	▼	-56.5%	-13
	Truancy	TR	10	▼	-23.1%	-3
	Entrustment	ET	7	▼	-73.1%	-19
	Felony	DF	7	A	+75.0%	+3
	Terminate Parental Rights	TP	6	▼	-76.9%	-20
	Motion - Protective Order	MP	5	▼	-50.0%	-5
	Paternity	PT	5	A	+150.0%	+3
	Status	ST	5	A	+150.0%	+3
	Show Cause	SC	3	A	+50.0%	+1
	Child In Need of Services	CS	2	▼	-50.0%	-2
	Relief of Custody	CR	2	▼	-66.7%	-4
	Voluntary Continuing Services and Suppo	rt Agreen VA	2	A	+100.0%	+1
	Emergency Custody Order	EC	1	▼	-50.0%	-1
	Temporary Detention Order	TD	1	▼	-50.0%	-1
	Capias	CA	0	▼	-100.0%	-1
	Mental Commitment	MC	0	▼	-100.0%	-1
	Non-Family Abuse Protective Order	AP	0	▼	-100.0%	-1
	Other	OT	0	▼	-100.0%	-2
	Total		463	•	-16.7%	-93
	GRAND TOTAL		1,053	▼	-14.3%	-175

^{*} Compared to same time period as previous year

^{**} Case Type Categories are defined in the 2017 Virginia Judicial Workload Assessment

January 2025 thru June 2025 Filings (Compared to January 2024 thru June 2024)

Russell
District: 29 FIPS: 167

Filings by Major Case Category**				
Category	Summary	Change	% Change	Absolute Change
Adult Criminal	296	A	-20.9%	-78
Child Dependency	146	A	-7.0%	-11
Child in Need of Services/Supervision	12	▼	-29.4%	-5
Custody and Visitation	208	A	-16.8%	-42
Delinquency	28	▼	-54.1%	-33
Juvenile Miscellaneous	5	A	+150.0%	+3
Other	146	▼	-10.4%	-17
Protective Orders	49	▼	-21.0%	-13
Support	153	A	+28.6%	+34
Traffic	10	▼	-56.5%	-13
GRAND TOTAL	1,053	▼	-14.3%	-175

^{*} Compared to same time period as previous year

 $^{^{\}star\star}$ Case Type Categories are defined in the 2017 Virginia Judicial Workload Assessment

Tazewell

January 2025 thru June 2025 Filings (Compared to January 2024 thru June 2024)

District: 29 FIPS: 185 2025 <u>2024</u> 55.0% 54.8%



Filings by Division & Code

Division	Case Type Description	Code	Summary	Change	% Change	Absolute Change
Adult	Show Cause	SC	201	A	+57.0%	+73
Aduit	Other	ОТ	172	▼	-5.5%	-10
	Misdemeanor	CM	164	▼	-31.1%	-74
	Civil Support	VS	96	▼	-1.0%	-1
	Felony	CF	65	▼	-15.6%	-12
	Family Abuse - Protective Order	FP	44	▼	-26.7%	-16
	Capias	CA	32	▼	-31.9%	-15
	Motion - Protective Order	MP	7	▼	-36.4%	-4
	Non-Family Abuse Protective Order	AP	5	\leftrightarrow		
	Remand Support	RS	3	▼	-40.0%	-2
	Restricted License for Non-Support	SL	0	▼	-100.0%	-1
	Total		789	▼	-7.3%	-62
Juvenile	Custody Visitation	CV	361	▼	-15.5%	-66
Javenne	Abuse and Neglect	AN	45	A	+114.3%	+24
	Misdemeanor	DM	34	A	+21.4%	+(
	Motion - Protective Order	MP	32	▼	-28.9%	-13
	Traffic	Т	32	A	+14.3%	+4
	Other	OT	21	A	+600.0%	+18
	Remand Custody	RC	20	▼	-4.8%	-1
	Truancy	TR	17	A	+21.4%	+3
	Initial Foster Care	IF	15	A	+25.0%	+3
	Felony	DF	13	A	+44.4%	+4
	Foster Care Review	FC	11	▼	-47.6%	-1(
	Entrustment	ET	8	A	-	+8
	Permanency Planning	PH	8	▼	-52.9%	-6
	Non-Family Abuse Protective Order	AP	4	A	+33.3%	+
	Paternity	PT	4	▼	-42.9%	-3
	Relief of Custody	CR	4	\leftrightarrow		
	Show Cause	SC	4	▼	-42.9%	-3
	Voluntary Continuing Services and Support Agree	r VA	4	A	+100.0%	+2
	Terminate Parental Rights	TP	3	\leftrightarrow		
	Emergency Custody Order	EC	2	A	+100.0%	+ ′
	Child In Need of Services	CS	1	▼	-75.0%	-3
	Protective Order	PC	1	A	-	+1
	Temporary Detention Order	TD	1	▼	-66.7%	-2
	Child at Risk	RI	0	▼	-100.0%	-2
	Status	ST	Ō	▼	-100.0%	-19
	Total		645	▼	-8.0%	-56
	GRAND TOTAL		1,434	▼	-7.6%	-118

Category	Summary	Change	% Change	Absolute Change
Adult Criminal	371	▼	-16.6%	-74
Child Dependency	98	A	+19.5%	+16
Child in Need of Services/Supervision	18	\blacksquare		0
Custody and Visitation	365	▼	-15.9%	-69
Delinquency	52	A	+18.2%	+8

^{*} Compared to same time period as previous year

^{**} Case Type Categories are defined in the 2017 Virginia Judicial Workload Assessment

The data reported reflect the case management system. The case types reported may not necessitate judicial involvement.

CPSS - JCMS (CASELOAD STA	ATISTICS OF THE	JUVENILE & [DOMESTIC RELA	ATIONS DISTRICT	COURTS
---------------	--------------	-----------------	--------------	---------------	-----------------	--------

January 2025 thru June 2025 Filings (Compared to January 2024 thru June 2024)

Tazewell District: 29 FIPS: 185

Juvenile Miscellaneous	0	▼	-100.0%	-19
Other	219	A	+1.9%	+4
Protective Orders	92	▼	-25.8%	-32
Support	187	A	+30.8%	+44
Traffic	32	A	+14.3%	+4
GRAND TOTAL	1,434	▼	-7.6%	-118

7/16/2025 10:09:40AM

^{*} Compared to same time period as previous year

^{**} Case Type Categories are defined in the 2017 Virginia Judicial Workload Assessment

January 2025 thru June 2025 Filings (Compared to January 2024 thru June 2024)

District: 30 FIPS: 105

Lee

2025 Overall GRAND TOTAL Distribution of Caseload Change* Percentage (%) of Caseload 2025 +102 Adult 50% 47.5% 50.3% 935 Adult 470 18.7% ▲ 12.2% Juvenile 50% 6.4% ▲ +28 465 Juvenile 52.5% <u>49.7%</u> 2025 **GRAND TOTAL** 935 100% 12.2% 🔺 +102**GRAND TOTAL** 100% 100% 2024

Filings by Division & Code

Division	Case Type Description	Code	Summary	Change	% Change	Absolute Change
Adult	Other	ОТ	114	A	+8.6%	+9
Adult	Show Cause	SC	113	A	+46.8%	+36
	Misdemeanor	CM	63	A	+3.3%	+2
	Civil Support	VS	53	A	+26.2%	+11
	Family Abuse - Protective Order	FP	38	A	+2.7%	+1
	Capias	CA	37	▼	+12.1%	+4
	Felony	CF	29	A	+81.3%	+13
	Motion - Protective Order	MP	13	A	+160.0%	+8
	Non-Family Abuse Protective Order	AP	7	A	+75.0%	+3
	Remand Support	RS	3	▼	-80.0%	-12
	Restricted License for Non-Support	SL	0	▼	-100.0%	-1
	Total		470	A	18.7%	+74
Juvenile	Custody Visitation	CV	258	A	+57.3%	+94
Juvenne	Permanency Planning	PH	37	A	+27.6%	+8
	Truancy	TR	32	A	+113.3%	+17
	Terminate Parental Rights	TP	30	A	+100.0%	+15
	Abuse and Neglect	AN	24	▼	-46.7%	-21
	Misdemeanor	DM	19	▼	-34.5%	-10
	Foster Care Review	FC	15	▼	-50.0%	-15
	Initial Foster Care	IF	8	▼	-65.2%	-15
	Remand Custody	RC	8	▼	-57.9%	-11
	Traffic	T	7	▼	-81.6%	-31
	Remand Visitation	RV	6	A	-	+6
	Show Cause	SC	5	\leftrightarrow		-
	Child In Need of Services	CS	4	A	+300.0%	+3
	Entrustment	ET	4	\leftrightarrow		-
	Felony	DF	2	A	+100.0%	+1
	Juvenile Support	JS	2	A	-	+2
	Capias	CA	1	A	_	+1
	Emergency Custody Order	EC	1	A	_	+1
	Other	ОТ	1	\leftrightarrow		-
	Paternity	PT	1	▼	-80.0%	-4
	Emancipation	EP	0	▼	-100.0%	-1
	Non-Family Abuse Protective Order	AP	0	▼	-100.0%	-4
	Relief of Custody	CR	0	▼	-100.0%	-3
	Status	ST	0	▼	-100.0%	-3
	Voluntary Continuing Services and Support	t Agreen VA	Ö	▼	-100.0%	-2
	Total		465	A	6.4%	+28

Filings by Major Case Category**

Category	Summary	Change	% Change	Absolute Change
Adult Criminal	165	A	+27.9%	+36
Child Dependency	118	▼	-21.9%	-33
Child in Need of Services/Supervision	39	A	+105.3%	+20
Custody and Visitation	260	A	+53.8%	+91
Delinquency	23	A	-28.1%	-9

935

GRAND TOTAL

12.2%

+102

^{*} Compared to same time period as previous year

^{**} Case Type Categories are defined in the 2017 Virginia Judicial Workload Assessment

The data reported reflect the case management system. The case types reported may not necessitate judicial involvement.

January 2025 thru June 2025 Filings (Compared to January 2024 thru June 2024)

District: 30 FIPS: 105

Lee

Juvenile Miscellaneous	0	▼	-100.0%	-4
Other	133	A	-5.0%	-7
Protective Orders	58	A	+16.0%	+8
Support	132	A	+30.7%	+31
Traffic	7	▼	-81.6%	-31
GRAND TOTAL	935	A	12.2%	+102

^{*} Compared to same time period as previous year

 $^{^{\}star\star}$ Case Type Categories are defined in the 2017 Virginia Judicial Workload Assessment

January 2025 thru June 2025 Filings (Compared to January 2024 thru June 2024)

Scott
District: 30 FIPS: 169

2025 Overall GRAND TOTAL Distribution of Caseload Change* Percentage (%) of Caseload <u>2024</u> 35.5% 2025 -101 Adult Adult 51% 50.7% **576** 292 21.7% 🔺 +52 -14.9% Juvenile 49% -35.0% **T** -153 <u>49.3%</u> 284 Juvenile 64.5% **GRAND TOTAL GRAND TOTAL** 2025 576 100% -14.9% **▼** -101 100% 100% 2024

Filings by Division & Code

Adult	+18 -5 -6 -6 -11 -6 -11 -3 -4 -6 -3 -4 -6 -3 -4 -6 -3 -4 -6 -4
Addit Other OT 59 ▼ -7.8° Show Cause SC 52 ▲ +85.7° Civil Support VS 28 ▼ -17.6° Family Abuse - Protective Order FP 27 ▲ +68.8° Capias CA 23 ▲ +27.8° Felony CF 19 ▼ -13.6° Motion - Protective Order MP 8 ▲ +100.0° Non-Family Abuse Protective Order AP 7 ▲ +600.0° Remand Support RS 2 ▼ -60.0° Restricted License for Non-Support SL 1 ▲	-5 -6 -6 -6 -7 -8 -1 -3 -4 -3 -4 -3 -1 -1
Addit Other OT 59 ▼ -7.8° Show Cause SC 52 ▲ +85.7° Civil Support VS 28 ▼ -17.6° Family Abuse - Protective Order FP 27 ▲ +68.8° Capias CA 23 ▲ +27.8° Felony CF 19 ▼ -13.6° Motion - Protective Order MP 8 ▲ +100.0° Non-Family Abuse Protective Order AP 7 ▲ +600.0° Remand Support RS 2 ▼ -60.0° Restricted License for Non-Support SL 1 ▲	% +24 % -6 % +11 % -3 % +4 % -6 % -3 - +1
Show Cause SC 52 ▲ +85.7° Civil Support VS 28 ▼ -17.6° Family Abuse - Protective Order FP 27 ▲ +68.8° Capias CA 23 ▲ +27.8° Felony CF 19 ▼ -13.6° Motion - Protective Order MP 8 ▲ +100.0° Non-Family Abuse Protective Order AP 7 ▲ +600.0° Remand Support RS 2 ▼ -60.0° Restricted License for Non-Support SL 1 ▲	6 -6 11 +5 6 -3 7 +6 7 -3 7 - +1
Civil Support VS 28 ▼ -17.6° Family Abuse - Protective Order FP 27 ▲ +68.8° Capias CA 23 ▲ +27.8° Felony CF 19 ▼ -13.6° Motion - Protective Order MP 8 ▲ +100.0° Non-Family Abuse Protective Order AP 7 ▲ +600.0° Remand Support RS 2 ▼ -60.0° Restricted License for Non-Support SL 1 ▲	% +11 % +5 % -3 % +6 % -3 - +1
Family Abuse - Protective Order FP 27 ▲ +68.8° Capias CA 23 ▲ +27.8° Felony CF 19 ▼ -13.6° Motion - Protective Order MP 8 ▲ +100.0° Non-Family Abuse Protective Order AP 7 ▲ +600.0° Remand Support RS 2 ▼ -60.0° Restricted License for Non-Support SL 1 ▲	% +5 % -3 % +4 % +6 % -3 - +1
Felony CF 19 ▼ -13.6' Motion - Protective Order MP 8 ▲ +100.0' Non-Family Abuse Protective Order AP 7 ▲ +600.0' Remand Support RS 2 ▼ -60.0' Restricted License for Non-Support SL 1 ▲	% -3 % +4 % +6 % -3 - +1
Motion - Protective OrderMP8▲+100.0°Non-Family Abuse Protective OrderAP7▲+600.0°Remand SupportRS2▼-60.0°Restricted License for Non-SupportSL1▲	% +4 % +6 % -3 - +1
Non-Family Abuse Protective Order AP 7	/6 +6 /6 -3 - +1
Remand Support RS 2 ▼ -60.0° Restricted License for Non-Support SL 1 ▲	% -3 - +1
Restricted License for Non-Support SL 1	- +1
Total 202 A 21.7	/ ===
Juvenile Custody Visitation CV 149 4.29	
Wisdemeanor DW 34 ▼ -72.0	
Traffic T 20 ▼ -56.5°	
Permanency Planning PH 15 ▼ -21.10	
Abuse and Neglect AN 11 ▲ +22.29	
Terminate Parental Rights TP 11 ▲ +10.0 ^t	
Truancy TR 9 ▼ -50.0 ^t	
Felony DF 6 ▼ -50.0 ⁴	
Foster Care Review FC 6 ▼ -57.19	
Entrustment ET 4	- +4
Non-Family Abuse Protective Order AP 4 + 100.0	
Remand Custody RC 3 ▼ -57.19	
Remand Visitation RV 3 ▼ -57.10	
Emergency Custody Order EC 2	- +2
Paternity PT 2 ▼ -60.0 ^t	
Child In Need of Services CS 1 ▼ -85.7°	-6
Civil Violation CI 1 ↔	-
Other OT 1 🔺	- +1
Show Cause SC 1 →	-
Voluntary Continuing Services and Support Agreen VA 1 ▼ -50.0 ^t	
Capias CA 0 ▼ -100.0 ^t	
Initial Foster Care IF 0 ▼ -100.0	
Total 284 ▼ -35.0°	⁶ -153
<i>GRAND TOTAL</i> 576 ▼ -14.99	√o −101

Category	Summary	Change	% Change	Absolute Change
Adult Criminal	125	A	+20.2%	+21
Child Dependency	48		-22.6%	-14
Child in Need of Services/Supervision	10	▼	-60.0%	-15
Custody and Visitation	151	▼	+1.3%	+2
Delinquency	41	▼	-70.3%	-97
New to Workload Study	1	\leftrightarrow		0
Other	70	A	-15.7%	-13

^{*} Compared to same time period as previous year

^{**} Case Type Categories are defined in the 2017 Virginia Judicial Workload Assessment

CPSS - JCMS CASELOAD STATISTICS OF THE JUVENILE & DOMESTIC RELATIONS DISTRICT COURTS January 2025 thru June 2025 Filings (Compared to January 2024 thru June 2024)			District: 30	Scott FIPS: 169	
Protective Orders	46	A	+100.0%	+23	
Support	64	A	+39.1%	+18	
Traffic	20	▼	-56.5%	-26	
GRAND TOTAL	576	▼	-14.9%	-101	

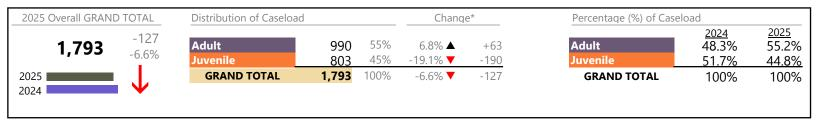
^{*} Compared to same time period as previous year

^{**} Case Type Categories are defined in the 2017 Virginia Judicial Workload Assessment

January 2025 thru June 2025 Filings (Compared to January 2024 thru June 2024)

Wise

District: 30 FIPS: 195



Filings by Division & Code

Division	Case Type Description	Code	Cition	Channa	% Change	Absolute Charact
			Summary	Change		Absolute Change
Adult	Misdemeanor	CM	264	<u> </u>	+25.7%	+54
	Other	OT SC	212	A	+2.9%	+6
	Show Cause	VS	197	A	+69.8% -20.2%	+81
	Civil Support		103	<u> </u>	-20.2% -16.7%	-26
	Family Abuse - Protective Order	FP	85	•		-17
	Felony	CF	62	Y	-31.1%	-28
	Capias	CA	40		-4.8%	-2
	Non-Family Abuse Protective Order	AP	13	_	+8.3%	+1
	Motion - Protective Order	MP	9	V	-47.1%	-8
	Remand Support	RS	3	A	+50.0%	+1
	Restricted License for Non-Support	SL	1	\leftrightarrow		
	Violation of Protective Order	PV	1		-	+1
	Total		990		6.8%	+63
Juvenile	Custody Visitation	CV	518	▼	-16.5%	-102
Juvenne	Misdemeanor	DM	40	▼	-42.9%	-30
	Abuse and Neglect	AN	38	▼	-5.0%	-2
	Permanency Planning	PH	34	A	+13.3%	+4
	Initial Foster Care	IF	33	A	+65.0%	+13
	Foster Care Review	FC	27	▼	-10.0%	-3
	Truancy	TR	20	▼	-41.2%	-14
	Child at Risk	RI	14	▼	-6.7%	-1
	Traffic	T	14	\leftrightarrow		
	Entrustment	ET	11	▼	-31.3%	-!
	Felony	DF	10	▼	-37.5%	-(
	Non-Family Abuse Protective Order	AP	10	▼	-44.4%	-8
	Terminate Parental Rights	TP	8	▼	-75.8%	-2!
	Other	OT	7	A	+75.0%	+3
	Relief of Custody	CR	5	▼	-50.0%	-!
	Status	ST	4	▼	-50.0%	-4
	Show Cause	SC	2	▼	-33.3%	
	Special Immigrant Juvenile Status	SI	2	A	-	+2
	Voluntary Continuing Services and Suppor	t Agreen VA	2	▼	-33.3%	-1
	Child In Need of Services	CS	1	▼	-80.0%	-2
	Emancipation	EP	1	A	-	+1
	Family Abuse - Protective Order	FP	1	A	-	+ 1
	Restoration of Parental Rights	RR	1	A	-	+ ′
	Capias	CA	0	▼	-100.0%	-3
	Remand Visitation	RV	0	▼	-100.0%	= "
	Total		803	▼	-19.1%	-190
GRAND TOTAL			1,793	▼	-6.6%	-127

Category	Summary	Change	% Change	Absolute Change
Adult Criminal	427	A	+3.6%	+15
Child Dependency	172	▼	-12.7%	-25
Child in Need of Services/Supervision	21	▼	-46.2%	-18
Custody and Visitation	518	▼	-16.5%	-102

^{*} Compared to same time period as previous year

^{**} Case Type Categories are defined in the 2017 Virginia Judicial Workload Assessment

The data reported reflect the case management system. The case types reported may not necessitate judicial involvement.

CPSS - JCMS CASELOAD STATISTICS OF THE JUVENILE & DOMESTIC RELATIONS DISTRICT COURTS January 2025 thru June 2025 Filings (Compared to January 2024 thru June 2024)			District: 30	Wise 30 FIPS: 195	
Delinquency	52	~	-43.5%	-40	
Juvenile Miscellaneous	5	A	-37.5%	-3	
New to Workload Study	2	A	-	+2	
Other	223	A	+4.7%	+10	
Protective Orders	118	A	-20.8%	-31	
Support	241	A	+36.9%	+65	
Traffic	14	\leftrightarrow		0	

GRAND TOTAL

1,793

-6.6%

^{*} Compared to same time period as previous year

^{**} Case Type Categories are defined in the 2017 Virginia Judicial Workload Assessment

Prince William

January 2025 thru June 2025 Filings (Compared to January 2024 thru June 2024)

District: 31 FIPS: 153



Filings by Division & Code

Division	Case Type Description	Code	Summary	Change	% Change	Absolute Change
Adult	Misdemeanor	CM	1,300	▼	-3.1%	-41
Aduit	Other	ОТ	970	▼	+5.5%	+51
	Show Cause	SC	658	▼	-0.6%	-4
	Civil Support	VS	618	▼	-23.2%	-187
	Felony	CF	507	A	+24.3%	+99
	Capias	CA	367	▼	+1.9%	+7
	Family Abuse - Protective Order	FP	341	▼	-1.4%	-5
	Remand Support	RS	35	A	+6.1%	+2
	Motion - Protective Order	MP	26	A	+4.0%	+1
	Protective Order	PC	25	A	+92.3%	+12
	Non-Family Abuse Protective Order	AP	24	▼	-17.2%	-5
	Violation of Protective Order	PV	13	▼	-13.3%	-2
	Restricted License for Non-Support	SL	0		-100.0%	-5
	Total		4,884	▼	-1.6%	-77
Juvenile	Custody Visitation	CV	2,087	▼	-8.3%	-188
Juvernie	Misdemeanor	DM	843	▼	-3.7%	-32
	Traffic	T	487	▼	-6.9%	-36
	Felony	DF	260	A	+3.6%	+9
	Abuse and Neglect	AN	89	A	+34.8%	+23
	Truancy	TR	78	▼	-8.2%	-7
	Status	ST	73	▼	-15.1%	-13
	Motion - Protective Order	MP	56	▼	-22.2%	-16
	Foster Care Review	FC	50	A	+25.0%	+10
	Remand Custody	RC	49	▼	-18.3%	-11
	Permanency Planning	PH	47	A	+14.6%	+6
	Remand Visitation	RV	41	▼	-30.5%	-18
	Initial Foster Care	IF	31	A	+63.2%	+12
	Child In Need of Services	CS	30	▼	-11.8%	-4
	Paternity	PT	30	▼	-26.8%	-11
	Terminate Parental Rights	TP	26	\leftrightarrow		-
	Non-Family Abuse Protective Order	AP	21	▼	-66.7%	-42
	Mental Commitment	MC	8	A	+166.7%	+5
	Voluntary Continuing Services and Suppor		8	A	+14.3%	+1
	Temporary Detention Order	TD	7	A	+133.3%	+4
	Child at Risk	RI	3	A	+200.0%	+2
	Relief of Custody	CR	2		75.00/	+2
	Family Abuse - Protective Order	FP	1	▼	-75.0%	-3
	Other	ОТ	1	▼	-75.0%	-3
	Emancipation	EP	0	<u> </u>	-100.0%	-1
	Juvenile Support	JS	0	▼	-100.0%	-1
	Show Cause	SC	0	▼	-100.0%	-4
	Violation Family Abuse Protective Order	PS	0	▼	-100.0% - 6.8%	-2
	Total		4,328			-318
	GRAND TOTAL		9,212	▼	-4.1%	-395

^{*} Compared to same time period as previous year

^{**} Case Type Categories are defined in the 2017 Virginia Judicial Workload Assessment

January 2025 thru June 2025 Filings (Compared to January 2024 thru June 2024)

Prince William
District: 31 FIPS: 153

Filings by Major Case Category**				
Category	Summary	Change	% Change	Absolute Change
Adult Criminal	2,686	A	+3.6%	+94
Child Dependency	256	A	+28.0%	+56
Child in Need of Services/Supervision	108	▼	-12.2%	-15
Custody and Visitation	2,117	▼	-8.6%	-199
Delinquency	1,103	▼	-2.2%	-25
Juvenile Miscellaneous	73	▼	-16.1%	-14
Other	1,111	A	+2.8%	+30
Protective Orders	469	▼	-13.0%	-70
Support	802	▼	-21.2%	-216
Traffic	487	▼	-6.9%	-36
GRAND TOTAL	9,212	▼	-4.1%	-395

^{*} Compared to same time period as previous year

 $^{^{\}star\star}$ Case Type Categories are defined in the 2017 Virginia Judicial Workload Assessment

Accomack

FIPS: 001

District: 32

January 2025 thru June 2025 Filings (Compared to January 2024 thru June 2024)

2025 Overall GRAND TOTAL Distribution of Caseload Change* Percentage (%) of Caseload 2025 <u>2024</u> +10252% Adult Adult 52.3% 837 438 33.1% ▲ +10944.8% 13.9% 399 48% -1.7% **T** Juvenile -7 Juvenile 55.2% <u>47.7%</u> 2025 **GRAND TOTAL** 837 100% 13.9% ▲ +102**GRAND TOTAL** 100% 100% 2024

Filings by Division & Code

Division	Case Type Description	Code	Summary	Change	% Change	Absolute Change
Adult	Show Cause	SC	100	A	+53.8%	+35
Adult	Misdemeanor	CM	96	▼	-8.6%	-9
	Other	ОТ	86	A	+41.0%	+25
	Civil Support	VS	79	A	+75.6%	+34
	Family Abuse - Protective Order	FP	30	A	+15.4%	+4
	Capias	CA	28	A	+100.0%	+14
	Felony	CF	10	A	+11.1%	+1
	Motion - Protective Order	MP	4	A	_	+4
	Non-Family Abuse Protective Order	AP	3	A	+50.0%	+ ′
	Criminal Support	CS	1	A	_	+1
	Remand Support	RS	1	▼	-50.0%	-1
	Total		438	A	33.1%	+109
Juvenile	Custody Visitation	CV	241	A	+4.3%	+10
Juvenile	Misdemeanor	DM	43	▼	-12.2%	-6
	Traffic	Т	32	A	+6.7%	+2
	Felony	DF	17	A	+6.3%	+1
	Truancy	TR	16	A	+60.0%	+(
	Abuse and Neglect	AN	10	A	+100.0%	+ 5
	Initial Foster Care	IF	6	A	+50.0%	+2
	Terminate Parental Rights	TP	6	▼	-25.0%	-2
	Permanency Planning	PH	5	▼	-37.5%	-3
	Foster Care Review	FC	4	▼	-42.9%	-3
	Paternity	PT	4	\leftrightarrow		
	Status	ST	4	A	-20.0%	_1
	Temporary Detention Order	TD	4	A	+33.3%	+1
	Voluntary Continuing Services and Support	t Agreen VA	3	A	_	+3
	Emergency Custody Order	EC	1	▼	-50.0%	2
	Other	ОТ	1	▼	-87.5%	- 7
	Show Cause	SC	1	A	-	+1
	Special Immigrant Juvenile Status	SI	1	A	_	+ 1
Fam Non Relie	Family Abuse - Protective Order	FP	0	▼	-100.0%	-2
	Non-Family Abuse Protective Order	AP	0	_	-100.0%	-1
	Relief of Custody	CR	Ö	<u>▼</u>	-100.0%	-2
	Remand Custody	RC	Ö	· ▼	-100.0%	_5
	Remand Visitation	RV	0	▼	-100.0%	-(
	Total		399	▼	-1.7%	-7
	GRAND TOTAL		837	A	13.9%	+102

Category	Summary	Change	% Change	Absolute Change
Adult Criminal	178	A	+6.6%	+11
Child Dependency	34	A		0
Child in Need of Services/Supervision	16	A	+60.0%	+6
Custody and Visitation	245	A	+4.3%	+10
Delinquency	61	A	-6.2%	-4
Juvenile Miscellaneous	4	A	-20.0%	-1
New to Workload Study	1	A	-	+1

^{*} Compared to same time period as previous year

^{**} Case Type Categories are defined in the 2017 Virginia Judicial Workload Assessment

The data reported reflect the case management system. The case types reported may not necessitate judicial involvement.

CPSS - JCMS CASELOAD STATISTICS OF THE JUVENILE & DOMESTIC RELATIONS DISTRICT COURT

January 2025 thru June 2025 Filings (Compared to January 2024 thru June 2024)

Accomack
District: 32 FIPS: 001

Other	93	•	+6.9%	+6
Protective Orders	37	A	+19.4%	+6
Support	136	A	+91.5%	+65
Traffic	32	A	+6.7%	+2
GRAND TOTAL	837	A	13.9%	+102

^{*} Compared to same time period as previous year

^{**} Case Type Categories are defined in the 2017 Virginia Judicial Workload Assessment

Northampton District: 32 FIPS: 131

January 2025 thru June 2025 Filings (Compared to January 2024 thru June 2024)

2025 <u>2024</u> 46.8% 49.4% 53.2%



Filings by Division & Code

Division	Case Type Description	Code	6	Channa	0/ Change	Absolute Change
Division	_		Summary	Change	% Change	Absolute Change
Adult	Misdemeanor	CM	69	A	+30.2%	+16
	Other	OT	33	A	-10.8%	-4
	Show Cause	SC	29	A	+20.8%	+5
	Civil Support	VS	28	A	+16.7%	+4
	Family Abuse - Protective Order	FP	13	\leftrightarrow		-
	Felony	CF	11	▼	-42.1%	-8
	Capias	CA	6	A	+20.0%	+1
	Motion - Protective Order	MP	1	\leftrightarrow		-
	Remand Support	RS	1			+1
	Total		191		8.5%	+15
Juvenile	Misdemeanor	DM	65	A	+41.3%	+19
	Custody Visitation	CV	55	▼	-49.1%	-53
	Truancy	TR	29	A	+480.0%	+24
	Traffic	T	14	▼	-12.5%	-2
	Felony	DF	12	A	+200.0%	+8
	Remand Custody	RC	4	A	-	+4
	Remand Visitation	RV	4	A	-	+4
	Other	OT	3	A	-	+3
	Abuse and Neglect	AN	2	▼	-83.3%	-10
	Child In Need of Services	CS	2	\Leftrightarrow		-
	Permanency Planning	PH	2	A	-	+2
	Status	ST	2	\Leftrightarrow		-
	Foster Care Review	FC	1	\Leftrightarrow		-
	Non-Family Abuse Protective Order	AP	1	A	-	+1
	Initial Foster Care	IF	0	▼	-100.0%	-1
	Mental Commitment	MC	0	▼	-100.0%	-1
	Special Immigrant Juvenile Status	SI	0	▼	-100.0%	-1
	Temporary Detention Order	TD	0	▼	-100.0%	-1
	Total		196	▼	-2.0%	-4
GRAND TOTAL			387	A	2.9%	+11

imigs by major case category				
Category	Summary	Change	% Change	Absolute Change
Adult Criminal	101	A	+8.6%	+8
Child Dependency	5	A	-64.3%	-9
Child in Need of Services/Supervision	31	A	+342.9%	+24
Custody and Visitation	55	▼	-49.1%	-53
Delinquency	77	A	+54.0%	+27
Juvenile Miscellaneous	2	\leftrightarrow		0
New to Workload Study	0	▼	-100.0%	-1
Other	45	A	+15.4%	+6
Protective Orders	15	A	+7.1%	+1
Support	42	A	+31.3%	+10
Traffic	14	▼	-12.5%	-2
GRAND TOTAL	387	A	2.9%	+11

^{*} Compared to same time period as previous year

^{**} Case Type Categories are defined in the 2017 Virginia Judicial Workload Assessment

The data reported reflect the case management system. The case types reported may not necessitate judicial involvement.

January 2025 thru June 2025 Filings (Compared to January 2024 thru June 2024)

Northampton
District: 32 FIPS: 131

* Compared to same time period as previous year

** Case Type Categories are defined in the 2017 Virginia Judicial Workload Assessment