
Virginia

January 2025 thru June 2025 Dispositions (Compared to January 2024 thru June 2024)



Dispositions by Division & Code

Division	Case Type Description	Code	Summary	Change	% Change	Absolute Change
Adult	Misdemeanor	CM	25,865	A	+0.3%	+66
Adult	Show Cause	SC	22,808	A	+18.4%	+3,552
	Civil Support	VS	20,042	▼	-2.9%	-593
	Other	OT	18,717	▼	-2.9%	-567
	Capias	CA	8,713	A	+17.5%	+1,297
	Family Abuse - Protective Order	FP	8,361	▼	-0.8%	-68
	Felony	CF	8,242	A	+1.6%	+127
	Remand Support	RS	1,439	▼	-20.9%	-380
	Motion - Protective Order	MP	1,150	A	+3.2%	+36
	Non-Family Abuse Protective Order	AP	642	▼	-12.5%	-92
	Violation of Protective Order	PV	577	A	+14.0%	+71
	Protective Order	PC	149	A	+41.9%	+44
	Restricted License for Non-Support	SL	141	A	+65.9%	+56
	Violation Family Abuse Protective Order	PS	33	A	+10.0%	+3
	Bond Forfeiture	BF	25	▼	-51.0%	-26
	Criminal Support	CS	11	~	-8.3%	-1
	Emergency Custody Order	EC	4	V	-42.9%	-3
	Mental Commitment	MC	2	À	+100.0%	+1
	Return of Desposit (Bondsman)	RD	1	~	-75.0%	-3
	Emergency Substantial Risk Order	SR	0	▼	-100.0%	-1
	Temporary Detention Order	TD	0	▼ T	-100.0%	-1
	Total	וט		<u> </u>	3.1%	+3,518
			116,922			
Juvenile	Custody Visitation	CV	54,574	▼	-6.8%	-3,967
	Misdemeanor	DM	11,240		+2.2%	+239
	Traffic	T	5,425	A	+1.4%	+77
	Felony	DF	4,285	A	+7.5%	+300
	Abuse and Neglect	AN	2,614	▼	-2.2%	-59
	Status	ST	2,360	▼	-16.3%	-460
	Permanency Planning	PH	2,204	A	+1.7%	+36
	Remand Custody	RC	2,080	▼	-16.4%	-409
	Foster Care Review	FC	1,935	▼	-0.3%	-5
	Remand Visitation	RV	1,785	▼	-21.5%	-490
	Paternity	PT	1,617	▼	-12.5%	-232
	Truancy	TR	1,314	▼	-7.9%	-113
	Special Immigrant Juvenile Status	SI	1,123	A	+58.8%	+416
	Initial Foster Care	IF	1,118	▼	-1.1%	-13
	Terminate Parental Rights	TP	1,026	▼	-1.2%	-12
	Show Cause	SC	969	A	+14.0%	+119
	Motion - Protective Order	MP	873	▼	-7.4%	-70
	Temporary Detention Order	TD	698	▼	-5.3%	-39
	Non-Family Abuse Protective Order	AP	695	▼	-26.2%	-247
	Child In Need of Services	CS	656	▼	-1.8%	-12
	Mental Commitment	MC	501	A	+4.4%	+21
	Civil Violation	CI	427	▼	-12.3%	-60
	Voluntary Continuing Services and Support Agreem	VA	351	A	+8.7%	+28
	Emergency Custody Order	EC	295	▼	-12.5%	-42
	Other	OT	238	▼	-34.3%	-124
	Entrustment	ET	227	A	+12.9%	+26
	Relief of Custody	CR	184	▼	-12.0%	-25
	Capias	CA	175	▼	-20.5%	-45
		RI	123	▼	-19.1%	-29
	Child at Risk	174				(J

^{*} Compared to same time period as previous year

^{**} Case Type Categories are defined in the 2017 Virginia Judicial Workload Assessment

The data reported reflect the case management system. The case types reported may not necessitate judicial involvement.

Virginia

January 2025 thru June 2025 Dispositions (Compared to January 2024 thru June 2024)

			Summary	Change	% Change	Absolute Change
Juvenile	Family Abuse - Protective Order	FP	88	▼	-12.0%	-12
Juvenne	Emancipation	EP	15	▼	-31.8%	-7
	Protective Order	PC	8	A	+166.7%	+5
	Violation Family Abuse Protective Order	PS	7	A	+133.3%	+4
	Juvenile Support	JS	4	▼	-42.9%	-3
	Restoration of Parental Rights	RR	3	\Leftrightarrow		-
	Violation of Protective Order	PV	3	A	+200.0%	+2
	Restricted Operators License	RL	2	\leftrightarrow		-
	Qualified Residential Treatment	QR	0	▼	-100.0%	-3
	Total		101,242	▼	-4.9%	-5,205
	GRAND TOTAL		218,164	▼	-0.8%	-1,687

Dispositions by Major Case Category**

Category	Summary	Change	% Change	Absolute Change
Adult Criminal	55,049	A	+3.1%	+1,652
Child Dependency	9,782	▼	-0.6%	-56
Child in Need of Services/Supervision	2,072	▼	-5.8%	-127
Custody and Visitation	56,195	▼	-7.0%	-4,208
Delinquency	16,581	A	+4.0%	+635
Juvenile Miscellaneous	2,379	▼	-16.5%	-471
New to Workload Study	1,550	▼	+29.7%	+355
Other	25,759	▼	-7.3%	-2,032
Protective Orders	11,809	▼	-3.7%	-453
Support	31,561	A	+10.3%	+2,941
Traffic	5,427	A	+1.4%	+77
GRAND TOTAL	218,164	▼	-0.8%	-1,687


^{*} Compared to same time period as previous year

^{**} Case Type Categories are defined in the 2017 Virginia Judicial Workload Assessment

Chesapeake

January 2025 thru June 2025 Dispositions (Compared to January 2024 thru June 2024)

District: 1 FIPS: 550



Dispositions by Division & Code

Division	Case Type Description	Code	Summary	Change	% Change	Absolute Change
Adult	Misdemeanor	CM	919	▼	-7.9%	-79
Addit	Show Cause	SC	835	A	+11.5%	+86
	Civil Support	VS	646	▼	-15.1%	-115
	Other	OT	588	▼	-6.8%	-43
	Capias	CA	271	▼	+8.0%	+20
	Family Abuse - Protective Order	FP	263	A	+0.4%	+1
	Felony	CF	258	▼	-18.9%	-60
	Remand Support	RS	219	▼	-21.2%	-59
	Non-Family Abuse Protective Order	AP	70	▼	-17.6%	-15
	Motion - Protective Order	MP	34	▼	-2.9%	-1
	Violation of Protective Order	PV	4	▼	-50.0%	-4
	Violation Family Abuse Protective Order	PS	3	▼	-72.7%	-8
	Restricted License for Non-Support	SL	1	▼	-50.0%	-1
	Total	-	4,111	▼	-6.3%	-278
Juvenile	Custody Visitation	CV	2,041	▼	-7.6%	-167
Javenne	Misdemeanor	DM	215	▼	-4.0%	-9
	Remand Custody	RC	192	▼	-9.9%	-21
	Felony	DF	138	▼	-12.1%	-19
	Remand Visitation	RV	81	▼	-31.9%	-38
	Traffic	T	64	A	+10.3%	+6
	Non-Family Abuse Protective Order	AP	52	▼	-21.2%	-14
	Truancy	TR	42	▼	-32.3%	-20
	Paternity	PT	40	▼	-14.9%	-7
	Abuse and Neglect	AN	22	A	+29.4%	+5
	Foster Care Review	FC	14	▼	-17.6%	-3
	Other	OT	11	▼	-65.6%	-21
	Initial Foster Care	IF	9	A	+125.0%	+5
	Special Immigrant Juvenile Status	SI	9	A	+200.0%	+6
	Status	ST	9	A	-18.2%	-2
	Child In Need of Services	CS	8	\leftrightarrow		-
	Motion - Protective Order	MP	7	▼	-22.2%	-2
	Relief of Custody	CR	7	A	+40.0%	+2
	Show Cause	SC	7	▼	-74.1%	-20
	Permanency Planning	PH	6	▼	-62.5%	-10
	Terminate Parental Rights	TP	6	▼	-40.0%	-4
	Emergency Custody Order	EC	5	▼	-37.5%	-3
	Temporary Detention Order	TD	4	▼	-50.0%	-4
	Violation Family Abuse Protective Order	PS	4	A	-	+4
	Voluntary Continuing Services and Support A	Agreen VA	3	\leftrightarrow		-
	Emancipation	EP	1	A	-	+1
	Entrustment	ET	1	▼	-50.0%	-1
	Family Abuse - Protective Order	FP	1	A	-	+1
	Mental Commitment	MC	1	▼	-88.9%	-8
	Civil Violation	CI	0	▼	-100.0%	-5
	Total		3,000	▼	-10.4%	-348
	GRAND TOTAL		7,111	▼	-8.1%	-626

^{*} Compared to same time period as previous year

^{**} Case Type Categories are defined in the 2017 Virginia Judicial Workload Assessment

The data reported reflect the case management system. The case types reported may not necessitate judicial involvement.

January 2025 thru June 2025 Dispositions (Compared to January 2024 thru June 2024)

ChesapeakeDistrict: 1 FIPS: 550


Dispositions by Major Case Category**				
Category	Summary	Change	% Change	Absolute Change
Adult Criminal	2,035	▼	-2.8%	-59
Child Dependency	68	A	-8.1%	-6
Child in Need of Services/Supervision	50	▼	-30.6%	-22
Custody and Visitation	2,081	▼	-7.7%	-174
Delinquency	364	A	-10.3%	-42
Juvenile Miscellaneous	10	A	-9.1%	-1
New to Workload Study	9	A	+12.5%	+1
Other	1,101	▼	-15.2%	-197
Protective Orders	427	A	-6.6%	-30
Support	902	▼	-10.2%	-102
Traffic	64	A	+10.3%	+6
GRAND TOTAL	7,111	▼	-8.1%	-626

^{*} Compared to same time period as previous year

^{**} Case Type Categories are defined in the 2017 Virginia Judicial Workload Assessment

January 2025 thru June 2025 Dispositions (Compared to January 2024 thru June 2024)

Virginia Beach
District: 2 FIPS: 810



Dispositions by Division & Code

Misdemeanor	Division	Case Type Description	Code	Summary	Change	% Change	Absolute Change
Misdemeanor	Adult	Show Cause	SC	1,398	A	+8.6%	+111
Civil Support	Aduit	Misdemeanor	CM		▼	-17.0%	-261
Other Capias		Civil Support	VS		▼	-13.5%	-184
Capias			OT		A	+1.4%	+15
Family Abuse - Protective Order FP 457 Y -3 Remand Support RS 257 Y -53 Felory CF 223 Y -34 Motion - Protective Order MP 52 Y -27 Available Av			CA		▼	+32.4%	+116
Remand Support RS 257 V -33 Felony CF 223 V -34 Motion - Protective Order MP 52 V -27 Non-Family Abuse Protective Order AP 41 A +46 Violation of Protective Order PV 33 A +106 Non-Family Abuse Protective Order PV 33 A +106 Restricted License for Non-Support SL 4 A +100 Bond Forfeiture BF 1 V -83 Civil (Jolation Family Abuse Protective Order PS 1 A Mental Commitment MC 0 V -100 Return of Desposit (Bondsman) RD 0 V -100 Return of Desposit (Bondsman) RD 0 V -100 Total						-3.4%	-16
Felony						-53.8%	-299
Motion - Protective Order MP 52						-34.2%	-116
Non-Family Abuse Protective Order						-27.8%	-20
Violation of Protective Order						+46.4%	+13
Restricted License for Non-Support SL 4 4 1-100 Bond Forfeiture BF 1 7 -83 Criminal Support CS 1 A Wiolation Family Abuse Protective Order PS 1 A Mental Commitment MC 0 0 7 -100 Return of Desposit (Bondsman) RD 0 7 -100 Total 6,482 7 -83 For Statistion CV 2,720 7 -22 Miscemeanor DM 516 A +11 Remand Visitation RV 359 7 -53 Remand Custody RC 353 7 -55 Traffic T 301 A +12 Felony DF 230 A +27 Abuse and Neglect AN 185 A +4 Motion - Protective Order MP 180 A +9 Permanency Planning PH 90 A +12 Foster Care Review FC 78 9 Foster Care Review FC 78 9 Foster Care Review FC 53 A +60 Show Cause SC 52 A +23 Patemity PT 51 7 -45 Status ST 50 7 -16 Terminate Parental Rights TP 24 7 -33 Truancy Child In Need of Services CS 16 A +100 Special Immigrant Juvenile Status SI 16 A +220 Copida Capias CA 12 A +200 Child In Need of Services and Support Agreen VA 10 A +233 Civil Violation CI 9 7 -57 Mental Commitment MC 8 A Emancipation EP 5 A +33 Mental Commitment MC 8 A Emancipation EP 5 A +25 Lemonton Entrement ET 1 7 -75 Temporary Detention Order TD 2 A +100 Lentustment ET 1 7 -75 Temporary Detention Order TD 2 A +100 Lentustment ET 1 7 -75 Truancy Trua					_	+106.3%	+17
Bond Forfeiture						+100.0%	+2
Criminal Support				4	-	-83.3%	-5
Violation Family Abuse Protective Order PS 1				I	•	-03.370	+1
Mental Commitment MC 0 ▼ -100 Return of Desposit (Bondsman) RD 0 ▼ -100 Total 6,482 ▼ -88 Juvenile				1		-	
Return of Desposit (Bondsman) RD 0 V -100 Total 6,482 V -8 Custody Visitation CV 2,720 V -22 Misdemeanor DM 516 A +1 Remand Visitation RV 359 V -53 Remand Custody RC 353 V -55 Traffic T 301 A +12 Felony DF 230 A +27 Abuse and Neglect AN 185 A +4 Motion - Protective Order MP 180 A +9 Permanency Planning PH 90 A +12 Foster Care Review FC 78 Non-Family Abuse Protective Order AP 56 V -9 Initial Foster Care IF 53 A +60 Show Cause SC 52 A +23 Paternity PT 51 V -45 Status ST 50 V -16 Terminate Parental Rights TP 24 V -33 Truancy TR 19 V -40 Child In Need of Services CS 16 A +1100 Special Immigrant Juvenile Status SI 16 A +220 Voluntary Continuing Services and Support Agreen VA 10 A +233 Civil Violation CT 9 V -43 Relief of Custody CR 9 A +80 Family Abuse - Protective Order FP 8 A +33 Mental Commitment MC 8 A Emancipation EP 55 A +25 Temporary Detention Order TD 2 A +100 Temporary Detention Order TD 2 A +125 Temporary Detention Order TD 2 A +120 Temporary Detention Order TD 2 A +125 Temporary Detention Order TD 2 A +120 Temporary Detention Order TD 2 A +125 Temporary Detention Order TD 2 A +120 Temporary Detention Order TD 2 A +125 Temporary Detention Order TD 2 A +125 Temporary Detention Order TD 2 A +125 Temporary Detention Order TD 2 A +120 Temporary Detention Order TD 2 A +				I		100.00/	+1
Total						-100.0%	-1
Custody Visitation			RD_			-100.0%	-1
Misdemeanor Remand Visitation RV 359 V -53 Remand Custody RC 353 V -55 Traffic T 301 A +12 Felony DF 230 A +27 Abuse and Neglect AN 185 A +4 Motion - Protective Order MP 180 A +9 Permanency Planning PH 90 A +12 Foster Care Review FC 78 Non-Family Abuse Protective Order AP 56 V -9 Initial Foster Care IF 53 A +60 Show Cause SC 52 A +23 Paternity PT 51 V -45 Status ST 50 V -16 Terminate Parental Rights TP 24 V -33 Truancy TR 19 V -40 Child In Need of Services CS 16 A +100 Special Immigrant Juvenile Status ST 16 A +200 Capias CA 12 A +200 Voluntary Continuing Services and Support Agreem VA 10 A +233 Civil Violation CI 9 V -57 Other Other OT 9 V -43 Relief of Custody CR 9 A +80 Family Abuse - Protective Order FP 8 A +33 Mental Commitment MC 8 Emancipation CI P 5 A +250 Temporary Detention Order TD 2 A +100 Entrustment ET 1 V -755						-8.8%	-627
Remand Visitation RV 359 Y 5-53	Juvenile					-22.1%	-773
Remand Custody RC 353 ▼ -55 Traffic T 301 ▲ +12 Felony DF 230 ▲ +27 Abuse and Neglect AN 185 ▲ +4 Motion - Protective Order MP 180 ▲ +9 Permanency Planning PH 90 ▲ +12 Foster Care Review FC 78 → Non-Family Abuse Protective Order AP 56 ▼ -9 Initial Foster Care IF 53 ▲ +60 Show Cause SC 52 ▲ +23 Paternity PT 51 ▼ -45 Show Cause SC 52 ▲ +23 Paternity PT 51 ▼ -45 Status ST 50 ▼ -16 Terminate Parental Rights TP 24 ▼ -33 Truancy TR 19						+1.6%	+8
Traffic T 301 ▲ +12 Felony DF 230 ▲ +27 Abuse and Neglect AN 185 ▲ +4 Motion - Protective Order MP 180 ▲ +9 Permanency Planning PH 90 ▲ +12 Foster Care Review FC 78 → Non-Family Abuse Protective Order AP 56 ▼ -9 Initial Foster Care IF 53 ▲ +60 Show Cause SC 52 ▲ +23 Paternity PT 51 ▼ -45 Status ST 50 ▼ -16 Status ST 50 ▼ -16 Terminate Parental Rights TP 24 ▼ -33 Truancy TR 19 ▼ -40 Child In Need of Services CS 16 ▲ +100 Special Immigrant Juvenile Status SI </td <td></td> <td></td> <td></td> <td></td> <td></td> <td>-53.7%</td> <td>-416</td>						-53.7%	-416
Felony					▼	-55.1%	-434
Abuse and Neglect Motion - Protective Order MP Permanency Planning PH 90 A +12 Foster Care Review FC 78 Non-Family Abuse Protective Order Initial Foster Care Initial Foster Care Show Cause SC Sc Sc Sc Status ST Trunncy T					A .	+12.7%	+34
Motion - Protective Order MP 180 ▲ +9 Permanency Planning PH 90 ▲ +12 Foster Care Review FC 78 → Non-Family Abuse Protective Order AP 56 ✓ -9 Initial Foster Care IF 53 Å +60 Show Cause SC 52 Å +23 Paternity PT 51 ▼ -45 Status ST 50 ▼ -16 Terminate Parental Rights TP 24 ▼ -33 Truancy TR 19 ▼ -40 Child In Need of Services CS 16 Å +100 Special Immigrant Juvenile Status SI 16 Å +220 Capias CA 12 Å +200 Voluntary Continuing Services and Support Agreen VA 10 Å +233 Civil Violation CI 9 ▼ -43 Relie					A	+27.8%	+50
Permanency Planning PH 90 ▲ +12 Foster Care Review FC 78 ↔ Non-Family Abuse Protective Order AP 56 ▼ -9 Initial Foster Care IF 53 ▲ +60 Show Cause SC 52 ▲ +23 Paternity PT 51 ▼ -45 Status ST 50 ▼ -16 Terminate Parental Rights TP 24 ▼ -33 Truancy TR 19 ▼ -40 Child In Need of Services CS 16 ▲ +100 Special Immigrant Juvenile Status SI 16 ▲ +220 Capias CA 12 ▲ +200 Voluntary Continuing Services and Support Agreen VA 10 ▲ +233 Civil Violation CI 9 ▼ -57 Other OT 9 ▼ -43 Relief of Custody CR 9 ▲ +80 Family Abuse - Protective Order FP 8 ▲ +33 Mental Commitment<			AN		A	+4.5%	+8
Foster Care Review Non-Family Abuse Protective Order AP Soft Initial Foster Care IF Soft Show Cause SC Status ST Status ST Truancy Child In Need of Services CS Special Immigrant Juvenile Status SI Capias Coulontary Continuing Services and Support Agreen VA Relief of Custody Remily Abuse - Protective Order Reminy Abuse - Protective Order FP Month Abuse - Protective Order FP Emancipation Fermiporary Detention Order FP Temporary Detention Order FF Te		Motion - Protective Order	MP		A	+9.8%	+16
Non-Family Abuse Protective Order AP 56		Permanency Planning	PH	90	A	+12.5%	+10
Initial Foster Care		Foster Care Review	FC	78	\leftrightarrow		-
Initial Foster Care		Non-Family Abuse Protective Order	AP	56	▼	-9.7%	-6
Show Cause SC 52 ▲ +23 Paternity PT 51 ▼ -45 Status ST 50 ▼ -16 Terminate Parental Rights TP 24 ▼ -33 Truancy TR 19 ▼ -40 Child In Need of Services CS 16 ▲ +100 Special Immigrant Juvenile Status SI 16 ▲ +220 Capias CA 12 ▲ +200 Voluntary Continuing Services and Support Agreen VA 10 ▲ +233 Civil Violation CI 9 ▼ -43 Relief of Custody CR 9 ▲ +80 Relief of Custody CR 9 ▲ +80 Family Abuse - Protective Order FP 8 ▲ +33 Mental Commitment MC 8 ▲ Emancipation EP 5 ▲ +25 Temporary Detention Order TD 2 ▲ +100 Entrustment TO		Initial Foster Care	IF		A	+60.6%	+20
Paternity PT 51 ▼ -45 Status ST 50 ▼ -16 Terminate Parental Rights TP 24 ▼ -33 Truancy TR 19 ▼ -40 Child In Need of Services CS 16 ▲ +100 Special Immigrant Juvenile Status SI 16 ▲ +220 Capias CA 12 ▲ +200 Voluntary Continuing Services and Support Agreer VA 10 ▲ +233 Civil Violation CI 9 ▼ -57 Other OT 9 ▼ -43 Relief of Custody CR 9 ▲ +80 Family Abuse - Protective Order FP 8 ▲ +33 Mental Commitment MC 8 ▲ Emancipation EP 5 ▲ +25 Temporary Detention Order TD 2 ▲ +100 Entrustment ET 1 ▼ -75		Show Cause	SC		A	+23.8%	+10
Status Terminate Parental Rights TP 24 V -33 Truancy TR 19 V -40 Child In Need of Services CS 16 Special Immigrant Juvenile Status SI Capias Voluntary Continuing Services and Support Agreer VA Voluntary Continuing Services and Support Agreer VA Voluntary Continuing Services and Support Agreer VA Tother Other Ot		Paternity	PT		▼	-45.2%	-42
Terminate Parental Rights Truancy TR 19 V -40 Child In Need of Services CS 16 A +100 Special Immigrant Juvenile Status SI Capias CA Voluntary Continuing Services and Support Agreem VA Civil Violation CI Other OT Relief of Custody Family Abuse - Protective Order FP Mental Commitment MC Emancipation Emancipation Entrustment FT 19 V -33 FR 19 V -40 A +100 A +220 A +200 A +220 CA 112 A +200 A +233 Civil Violation CI OT P V -57 Other P Relief of Custody CR P Relief of Custody FP Relief of C		•	ST		▼	-16.7%	-10
Truancy Child In Need of Services CS 16 A +100 Special Immigrant Juvenile Status SI Capias CA 12 Voluntary Continuing Services and Support Agreen VA Civil Violation CI Other OT Pamily Abuse - Protective Order FP Mental Commitment Emancipation Fer Entrustment FT 19 -40 -40 -40 -41 -41 -40 -40 -41 -420 -41 -420 -420 -420 -420 -420 -420 -420 -420		Terminate Parental Rights	TP		▼	-33.3%	-12
Child In Need of Services Special Immigrant Juvenile Status SI Capias CA 12 Voluntary Continuing Services and Support Agreen VA Civil Violation CI Other OT 9 ✓ -57 Other Relief of Custody Family Abuse - Protective Order FP Mental Commitment Emancipation Ep Temporary Detention Order Entrustment CS 16 ★ +100 ★ +220 ★ +200 ★ +200 ★ +200 ★ +233 Civil Violation CI 9 ✓ -57 CT 9 ✓ -57 CT 9 ✓ -57 CT 9 ✓ -57 -57 -57 -57 -57 -75 -75					▼	-40.6%	-13
Special Immigrant Juvenile Status Capias CA 12 Voluntary Continuing Services and Support Agreen VA Civil Violation CI 9 V-57 Other OT 9 V-43 Relief of Custody Family Abuse - Protective Order FP 8 Mental Commitment MC 8 Emancipation EP 5 Temporary Detention Order Entrustment FT 1 V-75					A	+100.0%	+8
Capias Capias Column ary Continuing Services and Support Agreen VA Civil Violation Civi						+220.0%	+11
Voluntary Continuing Services and Support Agreen VA10▲ +233Civil ViolationCI9▼ -57OtherOT9▼ -43Relief of CustodyCR9▲ +80Family Abuse - Protective OrderFP8▲ +33Mental CommitmentMC8▲EmancipationEP5▲ +25Temporary Detention OrderTD2▲ +100EntrustmentET1▼ -75						+200.0%	+8
Civil Violation CI 9 ▼ -57 Other OT 9 ▼ -43 Relief of Custody CR 9 ▲ +80 Family Abuse - Protective Order FP 8 ▲ +33 Mental Commitment MC 8 ▲ Emancipation EP 5 ▲ +25 Temporary Detention Order TD 2 ▲ +100 Entrustment ET 1 ▼ -75		Voluntary Continuing Services and Suppor				+233.3%	+7
Other OT 9 ▼ -43 Relief of Custody CR 9 ▲ +80 Family Abuse - Protective Order FP 8 ▲ +33 Mental Commitment MC 8 ▲ Emancipation EP 5 ▲ +25 Temporary Detention Order TD 2 ▲ +100 Entrustment ET 1 ▼ -75				0	_	-57.1%	-12
Relief of Custody CR 9 ▲ +80 Family Abuse - Protective Order FP 8 ▲ +33 Mental Commitment MC 8 ▲ Emancipation EP 5 ▲ +25 Temporary Detention Order TD 2 ▲ +100 Entrustment ET 1 ▼ -75					÷ i	-43.8%	-7
Family Abuse - Protective Order FP 8 ▲ +33 Mental Commitment MC 8 ▲ Emancipation EP 5 ▲ +25 Temporary Detention Order TD 2 ▲ +100 Entrustment ET 1 ▼ -75					, i	+80.0%	+4
Mental CommitmentMC8EmancipationEP5▲+25Temporary Detention OrderTD2▲+100EntrustmentET1▼-75					<u> </u>	+33.3%	+2
Emancipation EP 5 ▲ +25 Temporary Detention Order TD 2 ▲ +100 Entrustment ET 1 ▼ -75					7	1 33.3 70	+8
Temporary Detention Order TD 2 → +100 Entrustment ET 1 ▼ -75					7	+25.0%	+1
Entrustment ET 1 ▼ -75							+1
						-75.0%	
		Total	E1	5,422	<u>▼</u>	-75.0% - 21.9%	-3 -1,522
1000.						-15.3%	-2,149

^{*} Compared to same time period as previous year

^{**} Case Type Categories are defined in the 2017 Virginia Judicial Workload Assessment

The data reported reflect the case management system. The case types reported may not necessitate judicial involvement.

January 2025 thru June 2025 Dispositions (Compared to January 2024 thru June 2024)

Virginia Beach
District: 2 FIPS: 810

Dispositions by Major Case Category**

Category	Summary	Change	% Change	Absolute Change
Adult Criminal	2,953	A	-7.9%	-252
Child Dependency	450	A	+8.2%	+34
Child in Need of Services/Supervision	47	A	-13.0%	-7
Custody and Visitation	2,771	▼	-22.7%	-815
Delinquency	798	A	+10.8%	+78
Juvenile Miscellaneous	55	▼	-14.1%	-9
New to Workload Study	25	A	-3.8%	-1
Other	2,071	A	-35.4%	-1,134
Protective Orders	794	A	-1.4%	-11
Support	1,639	A	-3.9%	-66
Traffic	301	A	+12.7%	+34
GRAND TOTAL	11,904	▼	-15.3%	-2,149


 $[\]ensuremath{^{*}}$ Compared to same time period as previous year

^{**} Case Type Categories are defined in the 2017 Virginia Judicial Workload Assessment

Portsmouth

January 2025 thru June 2025 Dispositions (Compared to January 2024 thru June 2024)

District: 3 FIPS: 740



Dispositions by Division & Code

Division	Case Type Description	Code	Summary	Change	% Change	Absolute Change
A -l14	Show Cause	SC	665	A	+0.5%	+3
Adult	Misdemeanor	CM	607	_	+0.7%	+4
	Other	ОТ	522	<u> </u>	+7.2%	+35
	Civil Support	VS	452	▼	-12.6%	-65
	Capias	CA	285	A	+21.3%	+50
	Family Abuse - Protective Order	FP	167	▼	-5.6%	-10
	Felony	CF	125	▼	-6.0%	-8
	Remand Support	RS	25	▼	-35.9%	-14
	Motion - Protective Order	MP	24	A	+4.3%	+1
	Non-Family Abuse Protective Order	AP	19	▼	-61.2%	-30
	Restricted License for Non-Support	SL	4	\Leftrightarrow		-
	Violation of Protective Order	PV	3	A	+50.0%	+1
	Bond Forfeiture	BF	1	\leftrightarrow		-
	Criminal Support	CS	1	A	-	+1
	Total		2,900	▼	-1.1%	-32
Juvenile	Custody Visitation	CV	1,134	▼	-14.5%	-193
Javenne	Misdemeanor	DM	138	▼	-5.5%	-8
	Felony	DF	71	A	+2.9%	+2
	Paternity	PT	50	▼	-15.3%	-9
	Remand Custody	RC	37	▼	-24.5%	-12
	Remand Visitation	RV	30	▼	-38.8%	-19
	Status	ST	25	A	+31.6%	+6
	Abuse and Neglect	AN	20	A	+400.0%	+16
	Initial Foster Care	IF	18	<u> </u>	+350.0%	+14
	Traffic	Т	17	▼	-29.2%	-7
	Foster Care Review	FC	13	<u> </u>	+116.7%	+7
	Non-Family Abuse Protective Order	AP	11	.	-57.7%	-15
	Permanency Planning	PH	9	<u> </u>	+12.5%	+1
	Family Abuse - Protective Order Show Cause	FP	7	V	-30.0%	-3
		SC	7	A	+40.0% -25.0%	+2 -2
	Emergency Custody Order Child In Need of Services	EC CS	6		+400.0%	-2 +4
	Temporary Detention Order	TD	5 5	A	+400.0%	+4
	Mental Commitment	MC	5	A	+33.3%	+2
	Voluntary Continuing Services and Suppo		4	A	+100.0%	+1
	Special Immigrant Juvenile Status	SI SI	2		+100.076	+2
	Civil Violation	CI	1	—	-83.3%	-5
	Other	OT	1	× ×	-05.570	+1
	Motion - Protective Order	MP	0	~	-100.0%	-2
	Terminate Parental Rights	TP	0	· ·	-100.0%	-2
	Total		1,615	▼	-11.8%	-217
	GRAND TOTAL		4,515	▼	-5.2%	-249
	GRAIND I CIAL		4,313	▼	-3.270	-249

Dispositions by Major Case Category**

Category	Summary	Change	% Change	Absolute Change
Adult Criminal	1,407	A	-2.0%	-28
Child Dependency	64	A	+146.2%	+38

^{*} Compared to same time period as previous year

7/16/2025 10:10:52AM

^{**} Case Type Categories are defined in the 2017 Virginia Judicial Workload Assessment

The data reported reflect the case management system. The case types reported may not necessitate judicial involvement.

CPSS - JCMS (CASELOAD STA	ATISTICS OF THE	JUVENILE & [DOMESTIC RELA	ATIONS DISTRICT	COURTS
---------------	--------------	-----------------	--------------	---------------	-----------------	--------

January 2025 thru June 2025 Dispositions (Compared to January 2024 thru June 2024)

Port	smouth
District: 3	FIPS: 740

Child in Need of Services/Supervision	5	A	+400.0%	+4
Custody and Visitation	1,184	▼	-14.6%	-202
Delinquency	216	A	-1.8%	-4
Juvenile Miscellaneous	25	A	+31.6%	+6
New to Workload Study	3	A	-50.0%	-3
Other	630	A	-1.3%	-8
Protective Orders	228	▼	-20.6%	-59
Support	736	A	+1.9%	+14
Traffic	17	•	-29.2%	-7
GRAND TOTAL	4,515	▼	-5.2%	-249


^{*} Compared to same time period as previous year

^{**} Case Type Categories are defined in the 2017 Virginia Judicial Workload Assessment

Norfolk

January 2025 thru June 2025 Dispositions (Compared to January 2024 thru June 2024)

District: 4 FIPS: 710



Dispositions by Division & Code

Division	Case Type Description	Code	Summary	Change	% Change	Absolute Change
Adult	Misdemeanor	CM	1,428	A	+1.6%	+22
Addit	Other	OT	1,322	A	+22.3%	+241
	Civil Support	VS	863	▼	-9.0%	-85
	Show Cause	SC	776	A	+3.2%	+24
	Capias	CA	476	A	+19.9%	+79
	Family Abuse - Protective Order	FP	307	▼	-7.8%	-26
	Felony	CF	290	A	+13.7%	+35
	Remand Support	RS	34	A	+9.7%	+3
	Motion - Protective Order	MP	24	A	+14.3%	+3
	Violation of Protective Order	PV	18	A	+200.0%	+12
	Non-Family Abuse Protective Order	AP	15	▼	-40.0%	-10
	Protective Order	PC	6	▼	-60.0%	-9
	Violation Family Abuse Protective Order	PS	0		-100.0%	-1
	Total		5,559	A	5.5%	+288
Juvenile	Custody Visitation	CV	1,882	▼	-4.7%	-92
Juvernie	Misdemeanor	DM	254	▼	-5.2%	-14
	Abuse and Neglect	AN	188	A	+21.3%	+33
	Felony	DF	160	▼	-12.1%	-22
	Permanency Planning	PH	122	A	+7.0%	+8
	Mental Commitment	MC	113	A	+27.0%	+24
	Status	ST	84	A	+27.3%	+18
	Initial Foster Care	IF	83	A	+84.4%	+38
	Foster Care Review	FC	82	▼	-3.5%	-3
	Paternity	PT	57	▼	-31.3%	-26
	Remand Custody	RC	46	▼	-6.1%	-3
	Show Cause	SC	46	A	+53.3%	+16
	Remand Visitation	RV	45	▼	-4.3%	-2
	Other	OT	38	▼	-20.8%	-10
	Traffic	Т	37	▼	-22.9%	-11
	Temporary Detention Order	TD	30	A	+114.3%	+16
	Emergency Custody Order	EC	22	▼	-8.3%	-2
	Motion - Protective Order	MP	20	▼	-4.8%	-1
	Non-Family Abuse Protective Order	AP	20	▼	-78.3%	-72
	Child In Need of Services	CS	19	A	+11.8%	+2
	Terminate Parental Rights	TP	17	▼	-61.4%	-27
	Relief of Custody	CR	14	▼	-30.0%	-6
	Special Immigrant Juvenile Status	SI	13	A	+1,200.0%	+12
	Voluntary Continuing Services and Suppo	-	6	A	+20.0%	+1
	Truancy	TR	5		+400.0%	+4
	Family Abuse - Protective Order	FP	4	▼	-33.3%	-2
	Capias	CA	2	A	+100.0%	+1
	Emancipation	EP	1		-	+1
	Total		3,410		-3.4%	-119
	GRAND TOTAL		8,969	A	1.9%	+169

^{*} Compared to same time period as previous year

^{**} Case Type Categories are defined in the 2017 Virginia Judicial Workload Assessment

January 2025 thru June 2025 Dispositions (Compared to January 2024 thru June 2024)

Norfolk
District: 4 FIPS: 710


Dispositions by Major Case Category**				
Category	Summary	Change	% Change	Absolute Change
Adult Criminal	2,582	A	+3.1%	+78
Child Dependency	512	A	+9.4%	+44
Child in Need of Services/Supervision	50	A	+61.3%	+19
Custody and Visitation	1,939	▼	-5.7%	-118
Delinquency	436	A	-6.8%	-32
Juvenile Miscellaneous	85	A	+28.8%	+19
New to Workload Study	13	A	+1,200.0%	+12
Other	1,650	A	+19.3%	+267
Protective Orders	390	▼	-21.7%	-108
Support	1,275	A	-0.1%	-1
Traffic	37	▼	-22.9%	-11
GRAND TOTAL	8,969	A	1.9%	+169

^{*} Compared to same time period as previous year

^{**} Case Type Categories are defined in the 2017 Virginia Judicial Workload Assessment

January 2025 thru June 2025 Dispositions (Compared to January 2024 thru June 2024)

Franklin City
District: 5 FIPS: 620



Dispositions by Division & Code

Division	Case Type Description	Code	Summary	Change	% Change	Absolute Change
	Misdemeanor	CM	59		-11.9%	-8
Adult	Show Cause	SC	56	À	+64.7%	+22
	Civil Support	VS	55		+89.7%	+26
	Other	OT	44		-32.3%	-21
	Capias	CA	35		+118.8%	+19
	Family Abuse - Protective Order	FP	14	<u> </u>	+16.7%	+2
	Felony	CF	9	-	-55.0%	-11
	Non-Family Abuse Protective Order	AP	1	\leftrightarrow	33.070	
	Motion - Protective Order	MP	0	▼	-100.0%	-1
	Remand Support	RS	0	. · · · · · · · · · · · · · · · · · · ·	-100.0%	-4
	Total	1/2	273		9.6%	+24
1	Custody Visitation	CV	88	▼	-12.9%	-13
Juvenile	Misdemeanor	DM	63	<u> </u>	+152.0%	+38
	Felony	DF	20	A	+81.8%	+9
	Status	ST	11	A	+175.0%	+7
	Terminate Parental Rights	TP	10	A	+400.0%	+8
	Permanency Planning	PH	8	\leftrightarrow		-
	Truancy	TR	6	A	+100.0%	+3
	Paternity	PT	5	A	+150.0%	+3
	Emergency Custody Order	EC	4	A	+100.0%	+2
	Voluntary Continuing Services and Support	t Agreen VA	4	A	+300.0%	+3
	Abuse and Neglect	AN	3	▼	-66.7%	-6
	Non-Family Abuse Protective Order	AP	3	▼	-25.0%	-1
	Temporary Detention Order	TD	3	A	+50.0%	+1
	Civil Violation	CI	2	A	+100.0%	+1
	Foster Care Review	FC	2	▼	-75.0%	-6
	Show Cause	SC	2	A	+100.0%	+1
	Traffic	T	2	▼	-50.0%	-2
	Child In Need of Services	CS	1	A	-	+1
	Mental Commitment	MC	1	A	-	+1
	Initial Foster Care	IF	0	▼	-100.0%	-1
	Other	OT	0	▼	-100.0%	-1
	Relief of Custody	CR	0	▼	-100.0%	-1
	Remand Custody	RC	Ö	▼	-100.0%	-5
	Remand Visitation	RV	0	▼	-100.0%	-5
	Total		238	A	18.4%	+37
	GRAND TOTAL		511		13.6%	+61

Category	Summary	Change	% Change	Absolute Change
Adult Criminal	132	A	+3.9%	+5
Child Dependency	27	A	-10.0%	-3
Child in Need of Services/Supervision	8	A	+100.0%	+4
Custody and Visitation	93	A	-9.7%	-10
Delinquency	84	A	+133.3%	+48
Juvenile Miscellaneous	11	A	+175.0%	+7

^{*} Compared to same time period as previous year

^{**} Case Type Categories are defined in the 2017 Virginia Judicial Workload Assessment

The data reported reflect the case management system. The case types reported may not necessitate judicial involvement.

CPSS -	ICMS CASELOA	D STATISTICS OF	F THE ILIVENTIES	DOMESTIC RELA	TIONS DISTRICT COURTS
CF33	CHOIS CHOLLOP	ID STATISTICS OF	L LUE JOAFINITE 9	E DOMESTIC KELA	ITOMS DISTRICT COOKIS

January 2025 thru June 2025 Dispositions (Compared to January 2024 thru June 2024)

Franklin City
District: 5 FIPS: 620

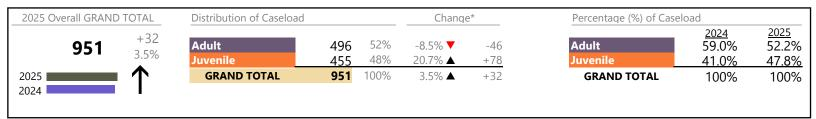
New to Workload Study	2	A	+100.0%	+1
Other	52	A	-38.1%	-32
Protective Orders	18	\blacksquare		0
Support	82	A	+110.3%	+43
Traffic	2	▼	-50.0%	-2
GRAND TOTAL	511	A	13.6%	+61

^{*} Compared to same time period as previous year

^{**} Case Type Categories are defined in the 2017 Virginia Judicial Workload Assessment

January 2025 thru June 2025 Dispositions (Compared to January 2024 thru June 2024)

Isle of WightDistrict: 5 FIPS: 093



Dispositions by Division & Code

Division	Case Type Description	Code	Cilpana	Chance	% Change	Absolute Change
	_		Summary	Change	% Change	
Adult	Show Cause Civil Support	SC VS	108 102	A	+5.9% +8.5%	+6 +8
	Misdemeanor	CM	89	•	-29.4%	-37
	Other	OT	55	. · · · · · · · · · · · · · · · · · · ·	-17.9%	-12
	Family Abuse - Protective Order	FP	49		+2.1%	+1
	Felony	CF	38	A	+2.7%	+1
	Capias	CA	34	•	-2.9%	-1
	Motion - Protective Order	MP	54 7	→	-36.4%	-4
	Remand Support	RS	5	. ·	-64.3%	-9
	Non-Family Abuse Protective Order	AP	4	· ·	-42.9%	-3
	Violation of Protective Order	PV	2	<u>,</u>	42.570	+2
	Protective Order	PC	1		_	+1
	Restricted License for Non-Support	SL	1		_	+1
	Violation Family Abuse Protective Order	PS	1	\Leftrightarrow		-
	Total		496	▼	-8.5%	-46
luvanila	Custody Visitation	CV	290	A	+13.7%	+35
Juvenile	Misdemeanor	DM	42	A	+110.0%	+22
	Traffic	Т	31	A	+82.4%	+14
	Felony	DF	16	A	+220.0%	+11
	Remand Custody	RC	11	▼	-38.9%	-7
	Remand Visitation	RV	11	▼	-38.9%	-7
	Show Cause	SC	8	A	+700.0%	+7
	Truancy	TR	8	A	+14.3%	+1
	Abuse and Neglect	AN	7	A	+250.0%	+5
	Paternity	PT	6	▼	-40.0%	-4
	Foster Care Review	FC	5	A	+66.7%	+2
	Status	ST	5	A	+150.0%	+3
	Permanency Planning	PH	4	A	+33.3%	+1
	Temporary Detention Order	TD	3	▼	-25.0%	-1
	Capias	CA	2	A	-	+2
	Initial Foster Care	IF	2	A	+100.0%	+1
	Non-Family Abuse Protective Order	AP	2	A	+100.0%	+1
	Child In Need of Services	CS	1	A	-	+1
	Emergency Custody Order	EC	1	▼	-50.0%	-1
	Relief of Custody	CR	0	▼	-100.0%	-1
	Terminate Parental Rights	TP	0	▼	-100.0%	-4
	Voluntary Continuing Services and Suppor	rt Agreen VA	0	▼	-100.0%	-3
	Total		455	A	20.7%	+78
	GRAND TOTAL		951	A	3.5%	+32

Category	Summary	Change	% Change	Absolute Change
Adult Criminal	237	A	-10.9%	-29
Child Dependency	18	A	+5.9%	+1
Child in Need of Services/Supervision	9	A	+28.6%	+2
Custody and Visitation	296	▼	+11.7%	+31
Delinquency	68	A	+161.5%	+42

^{*} Compared to same time period as previous year

^{**} Case Type Categories are defined in the 2017 Virginia Judicial Workload Assessment

The data reported reflect the case management system. The case types reported may not necessitate judicial involvement.

CPSS - JCMS CASELOAD STATISTICS OF THE JUVENILE & DOMESTIC RELATIONS DISTRICT COURT

January 2025 thru June 2025 Dispositions (Compared to January 2024 thru June 2024)

Isle of WightDistrict: 5 FIPS: 093

GRAND TOTAL	951	A	3.5%	+32
Traffic	31	A	+82.4%	+14
Support	139	A	+7.8%	+10
Protective Orders	62	A	-7.5%	-5
Other	86	▼	-30.1%	-37
Juvenile Miscellaneous	5	A	+150.0%	+3


^{*} Compared to same time period as previous year

^{**} Case Type Categories are defined in the 2017 Virginia Judicial Workload Assessment

January 2025 thru June 2025 Dispositions (Compared to January 2024 thru June 2024)

Southampton

District: 5 FIPS: 175



Dispositions by Division & Code

Division	Case Type Description	Code	Summary	Change	% Change	Absolute Change
0 1 14	Misdemeanor	CM	50	•	+6.4%	+3
Adult	Civil Support	VS	40	-	-20.0%	-10
	Other	OT	40	· ·	-20.0%	-10
	Show Cause	SC	37	· · · · · · · · · · · · · · · · · · ·	-24.5%	-12
	Capias	CA	15	<u>.</u>	+36.4%	+4
	Family Abuse - Protective Order	FP	13	_	-43.5%	-10
	Remand Support	RS	9	· · · · · · · · · · · · · · · · · · ·	-10.0%	-1
	Felony	CF	8	\leftrightarrow	10.070	-
	Non-Family Abuse Protective Order	AP	2	\leftrightarrow		-
	Motion - Protective Order	MP	1	▼	-83.3%	-5
	Violation of Protective Order	PV	Ö	▼	-100.0%	-4
	Total	-	215	▼	-17.3%	-45
Juvenile	Custody Visitation	CV	135	A	+35.0%	+35
Juvernie	Misdemeanor	DM	30	A	+87.5%	+14
	Traffic	T	19	A	+35.7%	+5
	Felony	DF	13	A	+550.0%	+11
	Remand Custody	RC	12	▼	-36.8%	-7
	Remand Visitation	RV	12	▼	-36.8%	-7
	Paternity	PT	4	A	+100.0%	+2
	Emergency Custody Order	EC	3	▼	-25.0%	-1
	Temporary Detention Order	TD	3	▼	-50.0%	-3
	Motion - Protective Order	MP	2	A	-	+2
	Show Cause	SC	2	A	-	+2
	Child In Need of Services	CS	1	A	-	+1
	Civil Violation	CI	1	A	-	+1
	Foster Care Review	FC	1	▼	-50.0%	-1
	Non-Family Abuse Protective Order	AP	1	▼	-66.7%	-2
	Permanency Planning	PH	1	\leftrightarrow		-
	Status	ST	1	A	-	+1
	Truancy	TR	1	A	-	+1
	Voluntary Continuing Services and Suppor	t Agreen VA	1	A	-	+1
	Abuse and Neglect	AN	0	▼	-100.0%	-1
	Initial Foster Care	IF	0	▼	-100.0%	-1
	Other	ОТ	0	▼	-100.0%	-2
	Total		243	A	26.6%	+51
	GRAND TOTAL		458	A	1.3%	+6

. , , , , , , , , , , , , , , , , , , ,				
Category	Summary	Change	% Change	Absolute Change
Adult Criminal	97	▼	-5.8%	-6
Child Dependency	3	A	-40.0%	-2
Child in Need of Services/Supervision	2	A	-	+2
Custody and Visitation	139	A	+36.3%	+37
Delinquency	45	A	+150.0%	+27
Juvenile Miscellaneous	1	A	-	+1
New to Workload Study	1	A	-	+1

^{*} Compared to same time period as previous year

^{**} Case Type Categories are defined in the 2017 Virginia Judicial Workload Assessment

The data reported reflect the case management system. The case types reported may not necessitate judicial involvement.

CPSS - JCMS CASELOAD STATISTICS OF THE JUVENILE & DOMESTIC RELATIONS DISTRICT COURTS
January 2025 thru June 2025 Dispositions (Compared to January 2024 thru June 2024)


SouthamptonDistrict: 5 FIPS: 175

Other	79	▼	-28.2%	-31
Protective Orders	19	A	-44.1%	-15
Support	53	▼	-19.7%	-13
Traffic	19	A	+35.7%	+5
GRAND TOTAL	458	A	1.3%	+6

January 2025 thru June 2025 Dispositions (Compared to January 2024 thru June 2024)

Suffolk

District: 5 FIPS: 800



Dispositions by Division & Code

Division	Case Type Description	Code	Summary	Change	% Change	Absolute Change
Adult	Show Cause	SC	390	A	+6.8%	+25
Addit	Civil Support	VS	322	▼	-13.4%	-50
	Misdemeanor	CM	297	▼	-1.7%	-[
	Other	ОТ	244	▼	-2.0%	-5
	Capias	CA	127	A	+39.6%	+36
	Family Abuse - Protective Order	FP	125	▼	-3.1%	-2
	Felony	CF	85	▼	-9.6%	-9
	Remand Support	RS	67	A	+19.6%	+11
	Motion - Protective Order	MP	10	▼	-28.6%	-4
	Non-Family Abuse Protective Order	AP	8	A	+300.0%	+6
	Restricted License for Non-Support	SL	1	\leftrightarrow		-
	Violation of Protective Order	PV	0	▼	-100.0%	-3
	Total	•	1,676	▼	-0.1%	
Juvenile	Custody Visitation	CV	802	A	+5.5%	+42
uverille	Misdemeanor	DM	129	▼	-10.4%	-15
	Remand Visitation	RV	91	A	+12.3%	+10
	Remand Custody	RC	87	A	+11.5%	+9
	Felony	DF	74	A	+12.1%	+8
	Status	ST	42	A	+31.3%	+10
	Traffic	Т	29	▼	-17.1%	-6
	Permanency Planning	PH	23	A	+130.0%	+13
	Temporary Detention Order	TD	21	A	+16.7%	+3
	Paternity	PT	13	▼	-50.0%	-13
	Non-Family Abuse Protective Order	AP	10	▼	-61.5%	-16
	Emergency Custody Order	EC	9	▼	-59.1%	-13
	Foster Care Review	FC	8	▼	-55.6%	-10
	Initial Foster Care	IF	6	▼	-53.8%	-7
	Terminate Parental Rights	TP	6	▼	-40.0%	-4
	Mental Commitment	MC	4	A	+100.0%	+2
	Abuse and Neglect	AN	3	▼	-70.0%	-7
	Capias	CA	3	V	-50.0%	-3
	Child at Risk	RI	2	A	-	+2
	Other	ОТ	2	▼	-77.8%	-7
	Voluntary Continuing Services and Support	Agreen VA	2	A	-	+2
	Relief of Custody	CR	1	_	-88.9%	-8
	Show Cause	SC	1	▼	-80.0%	-4
	Child In Need of Services	CS	0	. · · · · · · · · · · · · · · · · · · ·	-100.0%	-2
	Family Abuse - Protective Order	FP	0	· ·	-100.0%	-2
	Total		1,368	▼	-1.2%	-16
	* **		,			

Category	Summary	Change	% Change	Absolute Change
Adult Criminal	702	▼	-3.6%	-26
Child Dependency	51	A	-27.1%	-19
Child in Need of Services/Supervision	0	▼	-100.0%	-4
Custody and Visitation	815	▼	+3.7%	+29

^{*} Compared to same time period as previous year

^{**} Case Type Categories are defined in the 2017 Virginia Judicial Workload Assessment

The data reported reflect the case management system. The case types reported may not necessitate judicial involvement.

January 2025 thru June 2025 Dispositions (Compared to January 2024	District: 5 FIPS: 8			
Delinquency	207	~	-5.5%	-12
Juvenile Miscellaneous	42	A	+31.3%	+10
Other	525	A	+1.9%	+10
Protective Orders	153	A	-11.6%	-20
Support	520	A	+4.0%	+20
Traffic	29	▼	-17.1%	-6

3,044

-0.6%

-18

GRAND TOTAL

The data reported reflect the case management system. The case types reported may not necessitate judicial involvement.

7/16/2025 10:10:52AM

BrunswickDistrict: 6 FIPS: 025

January 2025 thru June 2025 Dispositions (Compared to January 2024 thru June 2024)

2025 Overall GRAND TOTAL Distribution of Caseload Change* Percentage (%) of Caseload <u>2024</u> 53.2% 2025 +1760% Adult Adult 16.0% 🔺 59.6% **500** 298 3.5% Juvenile 40% -10.6% **▼** -24 46.8% 40.4% 202 Juvenile **GRAND TOTAL GRAND TOTAL** 2025 **500** 100% 3.5% ▲ +17100% 100% 2024

Dispositions by Division & Code

Division	Case Type Description	Code	Summary	Change	% Change	Absolute Change
Adult	Show Cause	SC	65	A	+66.7%	+26
Aduit	Other	ОТ	57	A	+46.2%	+18
	Misdemeanor	CM	51	▼	-33.8%	-26
	Civil Support	VS	50	A	+31.6%	+12
	Capias	CA	40	A	+73.9%	+17
	Family Abuse - Protective Order	FP	17	A	+21.4%	+3
	Felony	CF	14	▼	-26.3%	-5
	Motion - Protective Order	MP	2	A	+100.0%	+1
	Non-Family Abuse Protective Order	AP	1	▼	-80.0%	-4
	Remand Support	RS	1	A	-	+1
	Emergency Substantial Risk Order	SR	0	▼	-100.0%	-1
	Violation of Protective Order	PV	0	▼	-100.0%	-1
	Total		298	A	16.0%	+41
Juvenile	Custody Visitation	CV	91	▼	-18.8%	-21
Javenne	Misdemeanor	DM	41	A	+17.1%	+6
	Traffic	Т	33	A	+65.0%	+13
	Abuse and Neglect	AN	10	▼	-33.3%	-5
	Felony	DF	5	▼	-58.3%	-7
	Terminate Parental Rights	TP	5	A	-	+5
	Non-Family Abuse Protective Order	AP	4	▼	-20.0%	-1
	Show Cause	SC	3	A	+50.0%	+1
	Truancy	TR	3	A	-	+3
	Emergency Custody Order	EC	2	A	+100.0%	+1
	Foster Care Review	FC	2	▼	-50.0%	-2
	Capias	CA	1	▼	-75.0%	-3
	Child In Need of Services	CS	1	\leftrightarrow		-
	Remand Custody	RC	1	\leftrightarrow		-
	Civil Violation	CI	0	▼	-100.0%	-3
	Initial Foster Care	IF	0	▼	-100.0%	-2
	Paternity	PT	0	▼	-100.0%	-5
	Permanency Planning	PH	0	▼	-100.0%	-3
	Remand Visitation	RV	0	▼	-100.0%	-1
	Total		202	▼	-10.6%	-24
	GRAND TOTAL		500	A	3.5%	+17

Category	Summary	Change	% Change	Absolute Change
Adult Criminal	103	▼	-22.6%	-30
Child Dependency	17	A	-29.2%	-7
Child in Need of Services/Supervision	4	A	+300.0%	+3
Custody and Visitation	91	▼	-22.2%	-26
Delinquency	50	▼	-5.7%	-3
New to Workload Study	0	▼	-100.0%	-4
Other	61	A	+45.2%	+19
Protective Orders	24	A	-4.0%	-1
Support	117	A	+82.8%	+53

^{*} Compared to same time period as previous year

^{**} Case Type Categories are defined in the 2017 Virginia Judicial Workload Assessment

The data reported reflect the case management system. The case types reported may not necessitate judicial involvement.

January 2025 thru June 2025 Dispositions (Compared to January 2024 thru June 2024)

BrunswickDistrict: 6 FIPS: 025


Traffic	33	A	+65.0%	+13
GRAND TOTAL	500	A	3.5%	+17

^{*} Compared to same time period as previous year

^{**} Case Type Categories are defined in the 2017 Virginia Judicial Workload Assessment

January 2025 thru June 2025 Dispositions (Compared to January 2024 thru June 2024)

Emporia District: 6 FIPS: 595



Dispositions by Division & Code

Division	Case Type Description	Code	Summary	Change	% Change	Absolute Change
Adult	Misdemeanor	CM	69	A	+40.8%	+20
Adult	Show Cause	SC	36	A	+9.1%	+3
	Civil Support	VS	28	A	+7.7%	+2
	Other	OT	28	A	+3.7%	+1
	Felony	CF	24	A	+166.7%	+15
	Capias	CA	16	A	+23.1%	+3
	Family Abuse - Protective Order	FP	11	▼	-21.4%	-3
	Motion - Protective Order	MP	0	▼	-100.0%	-2
	Non-Family Abuse Protective Order	AP	0	▼	-100.0%	-5
	Total	-	212	A	19.1%	+34
Juvenile	Custody Visitation	CV	66	▼	-32.7%	-32
Juvenne	Misdemeanor	DM	33	A	+43.5%	+10
	Felony	DF	19	A	+72.7%	+8
	Abuse and Neglect	AN	12	A	+500.0%	+10
	Foster Care Review	FC	10	A	+900.0%	+9
	Paternity	PT	8	A	+33.3%	+2
	Family Abuse - Protective Order	FP	4	A	-	+4
	Permanency Planning	PH	4	▼	-33.3%	-2
	Status	ST	3	▼	-50.0%	-3
	Capias	CA	2	A	-	+2
	Initial Foster Care	IF	2	\Leftrightarrow		-
	Traffic	T	2	▼	-66.7%	-4
	Voluntary Continuing Services and Support	: Agreen VA	2	A	+100.0%	+1
	Child In Need of Services	CS	1	A	-	+1
	Emergency Custody Order	EC	1	A	-	+1
	Show Cause	SC	1	A		-
	Temporary Detention Order	TD	1	A	-	+1
	Civil Violation	CI	0	▼	-100.0%	-1
	Remand Custody	RC	0	▼	-100.0%	-1
	Terminate Parental Rights	TP	0	▼	-100.0%	-5
	Total		171	A	0.6%	+1
	GRAND TOTAL		383		10.1%	+35

Dispositions by Major Case Category**

Category	Summary	Change	% Change	Absolute Change
Adult Criminal	124	A	+47.6%	+40
Child Dependency	30	A	+76.5%	+13
Child in Need of Services/Supervision	2	A	-	+2
Custody and Visitation	74	_	-28.8%	-30
Delinquency	54	A	+54.3%	+19
Juvenile Miscellaneous	3	▼	-50.0%	-3
New to Workload Study	0	▼	-100.0%	-1
Other	30	A	+7.1%	+2
Protective Orders	15	A	-28.6%	-6
Support	49	A	+6.5%	+3
Traffic	2	▼	-66.7%	-4

^{*} Compared to same time period as previous year

^{**} Case Type Categories are defined in the 2017 Virginia Judicial Workload Assessment

The data reported reflect the case management system. The case types reported may not necessitate judicial involvement.

January 2025 thru June 2025 Dispositions (Compared to January 2024 thru June 2024)

EmporiaDistrict: 6 FIPS: 595

GRAND TOTAL 383 ▲ 10.1% +35

January 2025 thru June 2025 Dispositions (Compared to January 2024 thru June 2024)

GreensvilleDistrict: 6 FIPS: 081

2025 Overall GRAND TOTAL Distribution of Caseload Change* Percentage (%) of Caseload 2025 <u>2024</u> +33 Adult Adult 51% 14.3% ▲ 51.4% 296 152 +19 50.6% 12.5% Juvenile 49% 10.8% +14 49.4% 144 Juvenile <u>48.6%</u> **GRAND TOTAL GRAND TOTAL** 2025 296 100% 12.5% +33 100% 100% 2024

Dispositions by Division & Code

Division	Case Type Description	Code	Summary	Change	% Change	Absolute Change
Adult	Other	ОТ	37	A	+54.2%	+13
Addit	Show Cause	SC	33	A	+106.3%	+17
	Civil Support	VS	27	A	+17.4%	+4
	Misdemeanor	CM	25	▼	-26.5%	-9
	Family Abuse - Protective Order	FP	12	A	+50.0%	+4
	Capias	CA	10	A	+233.3%	+7
	Felony	CF	8	▼	-66.7%	-16
	Restricted License for Non-Support	SL	0	▼	-100.0%	-1
	Total		152	A	14.3%	+19
Juvenile	Custody Visitation	CV	65	A	+4.8%	+3
Javenne	Misdemeanor	DM	24	▼	-4.0%	-1
	Traffic	Т	10	A	+42.9%	+3
	Foster Care Review	FC	8	\leftrightarrow		-
	Temporary Detention Order	TD	8	A	+166.7%	+5
	Felony	DF	7	\leftrightarrow		-
	Non-Family Abuse Protective Order	AP	5	A	+400.0%	+4
	Child at Risk	RI	4	A	-	+4
	Emergency Custody Order	EC	4	\leftrightarrow		-
	Show Cause	SC	3	A	-	+3
	Child In Need of Services	CS	2	A	-	+2
	Truancy	TR	2	A	+100.0%	+1
	Paternity	PT	1	▼	-50.0%	-1
	Special Immigrant Juvenile Status	SI	1	A	-	+1
	Abuse and Neglect	AN	0	▼	-100.0%	-2
	Permanency Planning	PH	0	▼	-100.0%	-3
	Remand Visitation	RV	0	▼	-100.0%	-1
	Status	ST	0		-100.0%	-4
	Total		144	A	10.8%	+14
	GRAND TOTAL		296	A	12.5%	+33

Category	Summary	Change	% Change	Absolute Change
Adult Criminal	62	A	-15.1%	-11
Child Dependency	12	A	-7.7%	-1
Child in Need of Services/Supervision	6	A	+500.0%	+5
Custody and Visitation	66	▼	+3.1%	+2
Delinquency	32	A		0
Juvenile Miscellaneous	0	▼	-100.0%	-4
New to Workload Study	1	A	-	+1
Other	49	A	+53.1%	+17
Protective Orders	17	A	+88.9%	+8
Support	41	A	+46.4%	+13
Traffic	10	A	+42.9%	+3
GRAND TOTAL	296	A	12.5%	+33

^{*} Compared to same time period as previous year

^{**} Case Type Categories are defined in the 2017 Virginia Judicial Workload Assessment

The data reported reflect the case management system. The case types reported may not necessitate judicial involvement.


GreensvilleDistrict: 6 FIPS: 081

^{*} Compared to same time period as previous year

Hopewell

January 2025 thru June 2025 Dispositions (Compared to January 2024 thru June 2024)

District: 6 FIPS: 670



Dispositions by Division & Code

Division Case Type	Description	Code	Summary	Change	% Change	Absolute Change
		CM	212	A	+57.0%	+77
Adult Misdemea Show Caus		SC	120	_	+1.7%	+2
Civil Suppo		VS	117	_	-9.3%	-12
Other		ОТ	89	.	+12.7%	+10
Capias		CA	62	_	+29.2%	+14
Felony		CF	59	_	+43.9%	+18
	ıse - Protective Order	FP	52	▼	-28.8%	-21
	of Protective Order	PV	6	\leftrightarrow		-
	rotective Order	MP	5	▼	-37.5%	-3
	y Abuse Protective Order	AP	2	A	+100.0%	+1
	License for Non-Support	SL	1	A	-	+1
Bond Forfe		BF	Ö	▼	-100.0%	-1
	amily Abuse Protective Order	PS	Ô	▼	-100.0%	-1
	Total		725	A	13.3%	+85
Juvenile Custody V	sitation	CV	292	▼	-8.8%	-28
Misdemea	nor	DM	47	A	+56.7%	+17
Foster Care	e Review	FC	28	▼	-3.4%	-1
Felony		DF	25	A	+38.9%	+7
Traffic		T	20	▼	-31.0%	-9
Abuse and	Neglect	AN	17	\Leftrightarrow		-
Permanen	cy Planning	PH	10	▼	-9.1%	-1
Paternity		PT	9	A	+80.0%	+4
Truancy		TR	9	A	+80.0%	+4
Show Caus	se	SC	7	\leftrightarrow	+16.7%	+1
Emergency	Custody Order	EC	5	▼	-37.5%	-3
Initial Fost	er Care	IF	4	▼	-55.6%	-5
	Parental Rights	TP	4	\Leftrightarrow		-
	y Abuse Protective Order	AP	3	▼	-72.7%	-8
	Continuing Services and Support	Agreen VA	3	A	+200.0%	+2
	eed of Services	CS	2	A	-	+2
Special Im	migrant Juvenile Status	SI	2	A	-	+2
Status		ST	2	▼	-50.0%	-2
Mental Co	mmitment	MC	1	▼	-66.7%	-2
Other		OT	1	A	-	+1
Relief of C		CR	1	▼	-50.0%	-1
	Detention Order	TD	1	▼	-83.3%	-5
Capias		CA	0	▼	-100.0%	-2
Remand C	ustody	RC	0	▼	-100.0%	-2
Remand V	isitation	RV	0	▼	-100.0%	-2
	Total		493	▼	-5.9%	-31
	RAND TOTAL		1,218	A	4.6%	+54

Category	Summary	Change	% Change	Absolute Change
Adult Criminal	400	▼	+35.1%	+104
Child Dependency	67	A	-8.2%	-6
Child in Need of Services/Supervision	12	A	+71.4%	+5

^{*} Compared to same time period as previous year

^{**} Case Type Categories are defined in the 2017 Virginia Judicial Workload Assessment

The data reported reflect the case management system. The case types reported may not necessitate judicial involvement.

CPSS - JC	MS CASELOAD	STATISTICS OF TH	E JUVENILE & DOMESTIC REL	ATIONS DISTRICT COURTS
-----------	-------------	------------------	---------------------------	------------------------

January 2025 thru June 2025 Dispositions (Compared to January 2024 thru June 2024)

Hopewell District: 6 FIPS: 670


Custody and Visitation	301	_	-7.4%	-24
Delinquency	78	A	+44.4%	+24
Juvenile Miscellaneous	2	▼	-50.0%	-2
New to Workload Study	2	A	-	+2
Other	97	A	-3.0%	-3
Protective Orders	62	▼	-33.3%	-31
Support	177	A	-3.3%	-6
Traffic	20	▼	-31.0%	-9
GRAND TOTAL	1,218	A	4.6%	+54

^{*} Compared to same time period as previous year

^{**} Case Type Categories are defined in the 2017 Virginia Judicial Workload Assessment

January 2025 thru June 2025 Dispositions (Compared to January 2024 thru June 2024)

Prince George
District: 6 FIPS: 149



Dispositions by Division & Code

Division	Case Type Description	Code	Summary	Change	% Change	Absolute Change
Adult	Civil Support	VS	167	A	+81.5%	+75
Addit	Show Cause	SC	123	A	+101.6%	+62
	Other	OT	113	A	+11.9%	+12
	Misdemeanor	CM	87	▼	-17.9%	-19
	Family Abuse - Protective Order	FP	59	▼	-6.3%	-4
	Felony	CF	46	A	+43.8%	+14
	Capias	CA	40	A	+37.9%	+11
	Motion - Protective Order	MP	6	A	+100.0%	+3
	Non-Family Abuse Protective Order	AP	6	A	+20.0%	+1
	Protective Order	PC	4	A	-	+4
	Remand Support	RS	2	\leftrightarrow		-
	Total		653	A	32.2%	+159
Juvenile	Custody Visitation	CV	290	▼	-5.5%	-17
Javenne	Misdemeanor	DM	63	A	+1.6%	+1
	Traffic	Т	45	A	+18.4%	+7
	Felony	DF	16	▼	-44.8%	-13
	Non-Family Abuse Protective Order	AP	15	▼	-21.1%	-4
	Show Cause	SC	9	A	+50.0%	+3
	Abuse and Neglect	AN	6	A	-	+6
	Civil Violation	CI	6	▼	-25.0%	-2
	Foster Care Review	FC	5	▼	-28.6%	-2
	Initial Foster Care	IF	2	A	-	+2
	Motion - Protective Order	MP	2	A	-	+2
	Permanency Planning	PH	2	A	+100.0%	+1
	Remand Custody	RC	2	▼	-33.3%	-1
	Remand Visitation	RV	2	A	+100.0%	+1
	Special Immigrant Juvenile Status	SI	2	A	-	+2
	Other	OT	1	A	-	+1
	Paternity	PT	1	▼	-50.0%	-1
	Capias	CA	0	▼	-100.0%	-6
	Family Abuse - Protective Order	FP	0	▼	-100.0%	-12
	Total		469	▼	-6.4%	-32
	GRAND TOTAL		1,122	A	12.8%	+127

Category	Summary	Change	% Change	Absolute Change
Adult Criminal	241	A	+11.6%	+25
Child Dependency	15	A	+87.5%	+7
Custody and Visitation	291	▼	-5.8%	-18
Delinquency	88	▼	-14.6%	-15
New to Workload Study	8	A		0
Other	120	A	+12.1%	+13
Protective Orders	88	_	-13.7%	-14
Support	226	A	+117.3%	+122
Traffic	45	A	+18.4%	+7

^{*} Compared to same time period as previous year

^{**} Case Type Categories are defined in the 2017 Virginia Judicial Workload Assessment

The data reported reflect the case management system. The case types reported may not necessitate judicial involvement.

January 2025 thru June 2025 Dispositions (Compared to January 2024 thru June 2024)

Prince GeorgeDistrict: 6 FIPS: 149

GRAND TOTAL 1,122 ▲ 12.8% +127

* Compared to same time period as previous year

** Case Type Categories are defined in the 2017 Virginia Judicial Workload Assessment

January 2025 thru June 2025 Dispositions (Compared to January 2024 thru June 2024)

Surry
District: 6 FIPS: 181

2025 Overall GRAND TOTAL Distribution of Caseload Change* Percentage (%) of Caseload 2025 +12 65% Adult 20.3% Adult 65.1% 146 +16 59.0% 9.0% Juvenile 35% -7.3% **T** 41.0% 34.9% 51 -4 Juvenile **GRAND TOTAL GRAND TOTAL** 2025 146 100% 9.0% ▲ +12 100% 100% 2024

Dispositions by Division & Code

Division	Case Type Description	Code	Summary	Change	% Change	Absolute Change
Adult	Civil Support	VS	21	▼	-12.5%	-3
Aduit	Misdemeanor	CM	17	A	+21.4%	+3
	Family Abuse - Protective Order	FP	16	A	+220.0%	+11
	Show Cause	SC	15	A	+15.4%	+2
	Other	OT	14	A	+7.7%	+1
	Felony	CF	8	A	+700.0%	+7
	Capias	CA	4	▼	-50.0%	-4
	Motion - Protective Order	MP	0	▼	-100.0%	-1
	Total		95	A	20.3%	+16
Juvenile	Custody Visitation	CV	38	▼	-24.0%	-12
Juvernie	Traffic	Т	6	A	+500.0%	+5
	Felony	DF	4	A	-	+4
	Misdemeanor	DM	2	A	+100.0%	+1
	Child In Need of Services	CS	1	A	-	+1
	Foster Care Review	FC	0	▼	-100.0%	-1
	Non-Family Abuse Protective Order	AP	0	▼	-100.0%	-2
	Total		51	▼	-7.3%	-4
	GRAND TOTAL		146	A	9.0%	+12

Dispositions by Major Case Category**

GRAND TOTAL	146	A	9.0%	+12
Traffic	6	A	+500.0%	+5
Support	31	▼	-11.4%	-4
Protective Orders	16	A	+100.0%	+8
Other	14	A	+7.7%	+1
Delinquency	6	A	+500.0%	+5
Custody and Visitation	38	▼	-24.0%	-12
Child in Need of Services/Supervision	1	A	-	+1
Child Dependency	0	▼	-100.0%	-1
Adult Criminal	34	A	+36.0%	+9
Category	Summary	Change	% Change	Absolute Change

^{*} Compared to same time period as previous year

^{**} Case Type Categories are defined in the 2017 Virginia Judicial Workload Assessment

January 2025 thru June 2025 Dispositions (Compared to January 2024 thru June 2024)

Sussex
District: 6 FIPS: 183

2025 Overall GRAND TOTAL Distribution of Caseload Change* Percentage (%) of Caseload 2025 <u>2024</u> +47Adult 53% 44.6% ▲ Adult 53.2% 378 201 +62 42.0% 14.2% Juvenile 47% -7.8% **▼** -15 58.0% 46.8% 177 Juvenile **GRAND TOTAL GRAND TOTAL** 2025 378 100% 14.2% ▲ +47 100% 100% 2024

Dispositions by Division & Code

Division	Case Type Description	Code	Summary	Change	% Change	Absolute Change
Adult	Other	ОТ	56	A	+143.5%	+33
Aduit	Civil Support	VS	43	A	+72.0%	+18
	Show Cause	SC	33	A	+6.5%	+2
	Misdemeanor	CM	24	▼	-11.1%	-3
	Capias	CA	17	A	+325.0%	+13
	Felony	CF	15	A	+114.3%	+8
	Family Abuse - Protective Order	FP	10	▼	-52.4%	-11
	Non-Family Abuse Protective Order	AP	2	A	-	+2
	Restricted License for Non-Support	SL	1	A	-	+1
	Motion - Protective Order	MP	0	▼	-100.0%	-1
	Total		201	A	44.6%	+62
Juvenile	Custody Visitation	CV	85	▼	-8.6%	-8
Juvernie	Misdemeanor	DM	33	A	+153.8%	+20
	Traffic	T	32	A	+60.0%	+12
	Permanency Planning	PH	10	▼	-47.4%	-9
	Foster Care Review	FC	7	▼	-56.3%	-9
	Felony	DF	3	▼	-57.1%	-4
	Truancy	TR	3	A	-	+3
	Show Cause	SC	2	A	+100.0%	+1
	Child In Need of Services	CS	1	\leftrightarrow		-
	Civil Violation	CI	1	A	-	+1
	Abuse and Neglect	AN	0	▼	-100.0%	-11
	Paternity	PT	0	▼	-100.0%	-3
	Special Immigrant Juvenile Status	SI	0	▼	-100.0%	-2
	Status	ST	0	▼	-100.0%	-3
	Temporary Detention Order	TD	0	▼	-100.0%	-2
	Terminate Parental Rights	TP	0		-100.0%	-1
	Total		177	▼	-7.8%	-15
	GRAND TOTAL		378	A	14.2%	+47

Dispositions by Major Case Category**

Category	Summary	Change	% Change	Absolute Change
Adult Criminal	71	A	+18.3%	+11
Child Dependency	17	▼	-63.8%	-30
Child in Need of Services/Supervision	4	A	+100.0%	+2
Custody and Visitation	85	▼	-11.5%	-11
Delinquency	38	A	+90.0%	+18
Juvenile Miscellaneous	0	▼	-100.0%	-3
New to Workload Study	1	A	-50.0%	-1
Other	56	A	+124.0%	+31
Protective Orders	12	A	-45.5%	-10
Support	62	A	+82.4%	+28
Traffic	32	A	+60.0%	+12
GRAND TOTAL	378	A	14.2%	+47

^{*} Compared to same time period as previous year

^{**} Case Type Categories are defined in the 2017 Virginia Judicial Workload Assessment

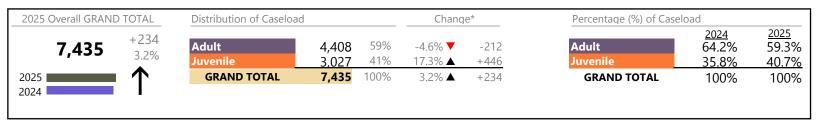
January 2025 thru June 2025 Dispositions (Compared to January 2024 thru June 2024)

District: 6 FIPS: 183

Sussex

January 2025 thru June 2025 Dispositions (Compared to January 2024 thru June 2024)

Newport News
District: 7 FIPS: 700



Dispositions by Division & Code

Division	Case Type Description	Code	Summary	Change	% Change	Absolute Change
Adult	Misdemeanor	CM	1,183	~	-8.4%	-109
Aduit	Civil Support	VS	756	A	+18.1%	+116
	Show Cause	SC	740	▼	-8.0%	-64
	Other	OT	633	A	-9.8%	-69
	Capias	CA	403	▼	-1.0%	-4
	Felony	CF	347	▼	-18.0%	-76
	Family Abuse - Protective Order	FP	262	▼	-12.4%	-37
	Violation of Protective Order	PV	22	A	+46.7%	+7
	Motion - Protective Order	MP	20	A	+66.7%	+8
	Non-Family Abuse Protective Order	AP	20	A	+25.0%	+4
	Remand Support	RS	13	A	+116.7%	+7
	Restricted License for Non-Support	SL	7	A	-	+7
	Bond Forfeiture	BF	2	▼	-33.3%	-1
	Protective Order	PC	0	▼	-100.0%	-1
	Total		4,408	▼	-4.6%	-212
Juvenile	Custody Visitation	CV	1,545	A	+14.7%	+198
Javenne	Misdemeanor	DM	403	A	+19.9%	+67
	Civil Violation	CI	197	A	+126.4%	+110
	Status	ST	164	A	+209.4%	+111
	Felony	DF	134	▼	-5.6%	-8
	Mental Commitment	MC	85	▼	-11.5%	-11
	Truancy	TR	67	▼	-13.0%	-10
	Traffic	T	58	A	+1.8%	+1
	Paternity	PT	54	A	+5.9%	+3
	Foster Care Review	FC	48	▼	-2.0%	-1
	Non-Family Abuse Protective Order	AP	46	•	-9.8%	-5
	Permanency Planning	PH	43		+30.3%	+10
	Abuse and Neglect	AN	37	V	-14.0%	-6
	Child In Need of Services	CS	32	<u> </u>	+39.1%	+9
	Initial Foster Care	IF	27	V	-28.9%	-11
	Terminate Parental Rights	TP	26	<u> </u>	+30.0%	+6
	Show Cause	SC SI	16	V	-46.7%	-14
	Special Immigrant Juvenile Status	RC	10	A	+66.7% +28.6%	+4
	Remand Custody Voluntary Continuing Services and Support Agreen		9		+80.0%	+4
	Entrustment	ET	4	-	+00.076	+4
	Other	OT	4	-	-75.0%	-12
	Family Abuse - Protective Order	FP	3	·	-40.0%	-2
	Relief of Custody	CR	3	<u>.</u>		+3
	Child at Risk	RI	1	_	_	+1
	Motion - Protective Order	MP	1	_	_	+1
	Remand Visitation	RV	1	\leftrightarrow		-
	Capias	CA	Ó	▼	-100.0%	-1
	Emergency Custody Order	EC	Õ	V	-100.0%	-2
	Temporary Detention Order	TD	0	· · · · · · · · · · · · · · · · · · ·	-100.0%	-5
	Total		3,027	A	17.3%	+446
	GRAND TOTAL		7,435	A	3.2%	+234

^{*} Compared to same time period as previous year

^{**} Case Type Categories are defined in the 2017 Virginia Judicial Workload Assessment

The data reported reflect the case management system. The case types reported may not necessitate judicial involvement.

January 2025 thru June 2025 Dispositions (Compared to January 2024 thru June 2024)

Newport News
District: 7 FIPS: 700

Dispositions by Major Case Category**				
Category	Summary	Change	% Change	Absolute Change
Adult Criminal	2,458	▼	-9.3%	-252
Child Dependency	198	A	+5.3%	+10
Child in Need of Services/Supervision	99	A	-1.0%	-1
Custody and Visitation	1,599	A	+14.4%	+201
Delinquency	553	▼	+8.6%	+44
Juvenile Miscellaneous	164	A	+203.7%	+110
New to Workload Study	207	A	+122.6%	+114
Other	745	A	-10.7%	-89
Protective Orders	352	A	-8.1%	-31
Support	1,002	A	+14.5%	+127
Traffic	58	A	+1.8%	+1
GRAND TOTAL	7,435	_	3.2%	+234


^{*} Compared to same time period as previous year

^{**} Case Type Categories are defined in the 2017 Virginia Judicial Workload Assessment

Hampton

January 2025 thru June 2025 Dispositions (Compared to January 2024 thru June 2024)

District: 8 FIPS: 650



Dispositions by Division & Code

Division	Case Type Description	Code	Summary	Change	% Change	Absolute Change
A d. 14	Show Cause	SC	761	A	+25.8%	+156
Adult	Misdemeanor	CM	758	_	+16.1%	+105
	Other	OT	590	A	+9.9%	+53
	Civil Support	VS	487	A	+12.7%	+55
	Capias	CA	315	A	+18.9%	+50
	Felony	CF	215	A	+13.2%	+25
	Family Abuse - Protective Order	FP	203	▼	-7.7%	-17
	Remand Support	RS	31	▼	-39.2%	-20
	Motion - Protective Order	MP	13	A	+30.0%	+3
	Violation of Protective Order	PV	13	A	+30.0%	+3
	Non-Family Abuse Protective Order	AP	12	A	+9.1%	+1
	Restricted License for Non-Support	SL	6	A	+200.0%	+4
	Bond Forfeiture	BF	0	▼	-100.0%	-1
	Criminal Support	CS	0	▼	-100.0%	-1
	Return of Desposit (Bondsman)	RD	0	▼	-100.0%	-1
	Total		3,404	A	13.9%	+415
Juvenile	Custody Visitation	CV	1,281	▼	-16.2%	-248
Juvenne	Misdemeanor	DM	280	A	+10.2%	+26
	Felony	DF	128	A	+52.4%	+44
	Truancy	TR	95		+43.9%	+29
	Status	ST	86	A	+17.8%	+13
	Paternity	PT	82	A	+28.1%	+18
	Remand Custody	RC	40	▼	-37.5%	-24
	Remand Visitation	RV	40	▼	-39.4%	-26
	Show Cause	SC	39	A	+77.3%	+17
	Traffic	T	39	▼	-7.1%	-3
	Foster Care Review	FC	33	▼	-15.4%	-6
	Abuse and Neglect	AN	26	▼	-10.3%	-3
	Permanency Planning	PH	23	▼	-39.5%	-15
	Voluntary Continuing Services and Suppo	rt Agreen VA	19	A	+26.7%	+4
	Non-Family Abuse Protective Order	AP	17	▼	-34.6%	-9
	Temporary Detention Order	TD	15	▼	-60.5%	-23
	Terminate Parental Rights	TP	12	▼	-47.8%	-11
	Emergency Custody Order	EC	11	▼	-31.3%	-5
	Initial Foster Care	IF	11	▼	-15.4%	-2
	Capias	CA	6	▼	-33.3%	-3
	Civil Violation	CI	5	A	+66.7%	+2
	Family Abuse - Protective Order	FP	5	▼	-37.5%	-3
	Other	OT	4	▼	-66.7%	-8
	Child In Need of Services	CS	3	A	+200.0%	+2
	Entrustment	ET	2	▼	-66.7%	-4
	Special Immigrant Juvenile Status	SI	2	A	+100.0%	+1
	Motion - Protective Order	MP	1	A	-	+1
	Relief of Custody	CR	1	\Leftrightarrow		-
	Juvenile Support	JS	0	▼	-100.0%	-1
	Mental Commitment	MC	0	▼	-100.0%	-2
	Total		2,306	V	-9.4%	-239
	GRAND TOTAL		5,710	A	3.2%	+176

^{*} Compared to same time period as previous year

^{**} Case Type Categories are defined in the 2017 Virginia Judicial Workload Assessment

The data reported reflect the case management system. The case types reported may not necessitate judicial involvement.

January 2025 thru June 2025 Dispositions (Compared to January 2024 thru June 2024)

Hampton District: 8 FIPS: 650


Dispositions by Major Case Category**						
Category	Summary	Change	% Change	Absolute Change		
Adult Criminal	1,810	▼	+17.1%	+264		
Child Dependency	127	▼	-22.6%	-37		
Child in Need of Services/Supervision	98	A	+46.3%	+31		
Custody and Visitation	1,363	A	-14.4%	-230		
Delinquency	453	A	+22.8%	+84		
Juvenile Miscellaneous	86	A	+17.8%	+13		
New to Workload Study	7	A	+75.0%	+3		
Other	731	▼	-7.1%	-56		
Protective Orders	251	A	-8.7%	-24		
Support	745	A	+21.3%	+131		
Traffic	39	▼	-7.1%	-3		
GRAND TOTAL	5,710		3.2%	+176		

^{*} Compared to same time period as previous year

^{**} Case Type Categories are defined in the 2017 Virginia Judicial Workload Assessment

January 2025 thru June 2025 Dispositions (Compared to January 2024 thru June 2024)

Charles City
District: 9 FIPS: 036



Dispositions by Division & Code

Division	Case Type Description	Code	Summary	Change	% Change	Absolute Change
Adult	Civil Support	VS	21	A	+75.0%	+9
	Show Cause	SC	20	A	+81.8%	+9
	Misdemeanor	CM	18	A	+20.0%	+3
	Other	OT	16	▼	+33.3%	+4
	Capias	CA	9	▼	+50.0%	+3
	Family Abuse - Protective Order	FP	4	▼	-55.6%	-5
	Felony	CF	2	▼	-66.7%	-4
	Motion - Protective Order	MP	1	\leftrightarrow		-
	Bond Forfeiture	BF	0	▼	-100.0%	-1
	Violation of Protective Order	PV	0	▼	-100.0%	-1
	Total		91	A	23.0%	+17
Juvenile	Custody Visitation	CV	49	A	+75.0%	+21
	Misdemeanor	DM	4	▼	-20.0%	-1
	Felony	DF	2	A	+100.0%	+1
	Non-Family Abuse Protective Order	AP	1	A	-	+1
	Traffic	Т	1	\leftrightarrow		-
	Abuse and Neglect	AN	0	▼	-100.0%	-8
	Show Cause	SC	0	▼	-100.0%	-2
	Truancy	TR	0	▼	-100.0%	-1
	Total		57		23.9%	+11
GRAND TOTAL		148	A	23.3%	+28	

Dispositions by Major Case Category**

Category	Summary	Change	% Change	Absolute Change
Adult Criminal	41	▼	+20.6%	+7
Child Dependency	0	▼	-100.0%	-8
Child in Need of Services/Supervision	0	▼	-100.0%	-1
Custody and Visitation	49	A	+75.0%	+21
Delinquency	6	▼	-25.0%	-2
Other	16	▼	+33.3%	+4
Protective Orders	6	A	-40.0%	-4
Support	29	A	+61.1%	+11
Traffic	1	\leftrightarrow		0
GRAND TOTAL	148	A	23.3%	+28


^{*} Compared to same time period as previous year

^{**} Case Type Categories are defined in the 2017 Virginia Judicial Workload Assessment

Gloucester

January 2025 thru June 2025 Dispositions (Compared to January 2024 thru June 2024)

District: 9 FIPS: 073



Dispositions by Division & Code

Division	Case Type Description	Code	Summary	Change	% Change	Absolute Change
Adult	Misdemeanor	CM	126	▼	-15.4%	-23
Adult	Other	ОТ	110	_	-2.7%	-3
	Show Cause	SC	96	A	+15.7%	+13
	Civil Support	VS	72	▼	-12.2%	-10
	Family Abuse - Protective Order	FP	47	▼	-7.8%	-2
	Felony	CF	29	A	+11.5%	+3
	Capias	CA	16	A	+23.1%	+3
	Remand Support	RS	11	▼	-35.3%	-6
	Violation of Protective Order	PV	8	▼	-20.0%	-2
	Motion - Protective Order	MP	7	▼	-58.8%	-10
	Non-Family Abuse Protective Order	AP	3	▼	-57.1%	-4
	Restricted License for Non-Support	SL	2	A	-	+2
	Bond Forfeiture	BF	1	A	-	+1
	Total		528	▼	-7.0%	-40
Juvenile	Custody Visitation	CV	300	▼	-7.7%	-25
Javenne	Misdemeanor	DM	28	▼	-49.1%	-27
	Traffic	Т	28	A	+40.0%	+8
	Remand Custody	RC	22	▼	-12.0%	-3
	Remand Visitation	RV	21	▼	-19.2%	-5
	Status	ST	18	▼	+12.5%	+2
	Paternity	PT	9	A	+350.0%	+ 7
	Motion - Protective Order	MP	8	\Leftrightarrow		-
	Show Cause	SC	8	A	+300.0%	+6
	Permanency Planning	PH	7	A	+75.0%	+3
	Non-Family Abuse Protective Order	AP	6	A	+20.0%	+1
	Foster Care Review	FC	4	▼	-42.9%	-3
	Child In Need of Services	CS	3	▼	-40.0%	-2
	Felony	DF	3	\leftrightarrow		-
	Entrustment	ET	2	A	_	+2
	Other	OT	2	▼	-60.0%	-3
	Temporary Detention Order	TD	2	▼	-77.8%	-7
	Terminate Parental Rights	TP	2	A	-	+2
	Truancy	TR	2	A	+100.0%	+1
	Abuse and Neglect	AN	1	▼	-50.0%	-1
	Initial Foster Care	IF	1	▼	-75.0%	-3
	Voluntary Continuing Services and Support	: Agreen VA	1	\leftrightarrow		-
	Emergency Custody Order	EC	0	▼	-100.0%	-1
	Relief of Custody	CR	0	▼	-100.0%	-1
	Total		478	▼	-9.3%	-49
	GRAND TOTAL		1,006	▼	-8.1%	-89

Category	Summary	Change	% Change	Absolute Change
Adult Criminal	255	A	-1.9%	-5
Child Dependency	18	A	-5.3%	-1
Child in Need of Services/Supervision	5	A	-16.7%	-1
Custody and Visitation	309	<u> </u>	-5.5%	-18

^{*} Compared to same time period as previous year

^{**} Case Type Categories are defined in the 2017 Virginia Judicial Workload Assessment

The data reported reflect the case management system. The case types reported may not necessitate judicial involvement.

January 2025 thru June 2025 Dispositions (Compared	District: 9 FIPS: 0		
Delinquency	39	-35.0%	-21
Juvenile Miscellaneous	18 ▼	+12.5%	+2
Other	168 ▼	-14.3%	-28
Protective Orders	71	-19.3%	-17
Support	95	-7.8%	-8
Traffic	28 ▲	+40.0%	+8

GRAND TOTAL

1,006

-89


-8.1%

The data reported reflect the case management system. The case types reported may not necessitate judicial involvement.

7/16/2025 10:10:52AM Source: SCV-SQL-Information

January 2025 thru June 2025 Dispositions (Compared to January 2024 thru June 2024)

King & Queen
District: 9 FIPS: 097



Dispositions by Division & Code

Division	Case Type Description	Code	Summary	Change	% Change	Absolute Change
Adult	Misdemeanor	CM	49	A	+63.3%	+19
Aduit	Other	ОТ	16	▼	-38.5%	-10
	Civil Support	VS	14	▼	-33.3%	-7
	Show Cause	SC	10	▼	-44.4%	-8
	Family Abuse - Protective Order	FP	9	▼	-40.0%	-6
	Felony	CF	6	A	+200.0%	+4
	Capias	CA	4	▼	-20.0%	-1
	Violation of Protective Order	PV	3	\leftrightarrow		-
	Non-Family Abuse Protective Order	AP	1	A	-	+1
	Protective Order	PC	1	A	-	+1
	Restricted License for Non-Support	SL	1	\leftrightarrow		-
	Motion - Protective Order	MP	0		-100.0%	-1
	Total		114	▼	-6.6%	-8
Juvenile	Custody Visitation	CV	49	▼	-30.0%	-21
Juvernie	Traffic	Т	16	A	+45.5%	+5
	Permanency Planning	PH	10	A	+900.0%	+9
	Misdemeanor	DM	8	▼	-38.5%	-5
	Abuse and Neglect	AN	5	▼	-37.5%	-3
	Foster Care Review	FC	3	▼	-72.7%	-8
	Paternity	PT	2	A	+100.0%	+1
	Remand Custody	RC	2	A	-	+2
	Remand Visitation	RV	2	A	-	+2
	Terminate Parental Rights	TP	2	A	-	+2
	Capias	CA	1	A	-	+1
	Child In Need of Services	CS	1	\leftrightarrow		-
	Felony	DF	1	▼	-75.0%	-3
	Initial Foster Care	IF	1	A	-	+1
	Non-Family Abuse Protective Order	AP	1	▼	-75.0%	-3
	Show Cause	SC	1	A	-	+1
	Truancy	TR	1	\leftrightarrow		-
	Other	OT	0	▼	-100.0%	-3
	Total		106	▼	-17.2%	-22
	GRAND TOTAL		220	▼	-12.0%	-30

Category	Summary	Change	% Change	Absolute Change
Adult Criminal	70	A	+37.3%	+19
Child Dependency	21	A	+5.0%	+1
Child in Need of Services/Supervision	2	\Leftrightarrow		0
Custody and Visitation	51	A	-28.2%	-20
Delinquency	11	A	-35.3%	-6
Other	20	A	-31.0%	-9
Protective Orders	11	A	-45.0%	-9
Support	18	▼	-37.9%	-11
Traffic	16	A	+45.5%	+5

^{*} Compared to same time period as previous year

^{**} Case Type Categories are defined in the 2017 Virginia Judicial Workload Assessment

The data reported reflect the case management system. The case types reported may not necessitate judicial involvement.

January 2025 thru June 2025 Dispositions (Compared to January 2024 thru June 2024)

King & Queen
District: 9 FIPS: 097


GRAND TOTAL 220 ▼ -12.0% -30

^{*} Compared to same time period as previous year

^{**} Case Type Categories are defined in the 2017 Virginia Judicial Workload Assessment

January 2025 thru June 2025 Dispositions (Compared to January 2024 thru June 2024)

King William
District: 9 FIPS: 101



Dispositions by Division & Code

Division	Case Type Description	Code	Summary	Change	% Change	Absolute Change
Adult	Show Cause	SC	65	A	+30.0%	+15
Addit	Civil Support	VS	63	A	+12.5%	+7
	Other	ОТ	58	▼	-28.4%	-23
	Misdemeanor	CM	51	▼	-35.4%	-28
	Family Abuse - Protective Order	FP	36	A	+20.0%	+6
	Felony	CF	21	A	+5.0%	+1
	Capias	CA	12	A	+71.4%	+5
	Motion - Protective Order	MP	2	▼	-33.3%	-1
	Non-Family Abuse Protective Order	AP	2	A	+100.0%	+1
	Criminal Support	CS	0	▼	-100.0%	-2
	Remand Support	RS	0	▼	-100.0%	-5
	Violation of Protective Order	PV	0		-100.0%	-5
	Total		310	▼	-8.6%	-29
Juvenile	Custody Visitation	CV	146	▼	-9.9%	-16
Juvernie	Misdemeanor	DM	20	▼	-45.9%	-17
	Traffic	Т	16	▼	-11.1%	-2
	Felony	DF	6	A	+20.0%	+1
	Foster Care Review	FC	3	▼	-25.0%	-1
	Truancy	TR	3	▼	-57.1%	-4
	Abuse and Neglect	AN	2	A	+100.0%	+1
	Special Immigrant Juvenile Status	SI	2	A	-	+2
	Child In Need of Services	CS	1	▼	-50.0%	-1
	Non-Family Abuse Protective Order	AP	1	▼	-75.0%	-3
	Paternity	PT	1	▼	-80.0%	-4
	Show Cause	SC	1	▼	-50.0%	-1
	Status	ST	1	\Leftrightarrow		-
	Temporary Detention Order	TD	1	A	-	+1
	Emergency Custody Order	EC	0	▼	-100.0%	-1
	Other	ОТ	0	▼	-100.0%	-1
	Remand Custody	RC	0	▼	-100.0%	-5
	Remand Visitation	RV	0	▼	-100.0%	-5
	Terminate Parental Rights	TP	0	▼	-100.0%	-6
	Total		204	▼	-23.3%	-62
	GRAND TOTAL		514	▼	-15.0%	-91

Category	Summary	Change	% Change	Absolute Change
Adult Criminal	105	▼	-25.0%	-35
Child Dependency	5	▼	-54.5%	-6
Child in Need of Services/Supervision	4	▼	-55.6%	-5
Custody and Visitation	147	▼	-12.0%	-20
Delinquency	27	▼	-38.6%	-17
Juvenile Miscellaneous	1	\leftrightarrow		0
New to Workload Study	2	A	-	+2
Other	59	A	-39.8%	-39
Protective Orders	41	A	+7.9%	+3

^{*} Compared to same time period as previous year

^{**} Case Type Categories are defined in the 2017 Virginia Judicial Workload Assessment

The data reported reflect the case management system. The case types reported may not necessitate judicial involvement.

January 2025 thru June 2025 Dispositions (Compared to January 2024 thru June 2024)

King WilliamDistrict: 9 FIPS: 101

Support	107	A	+35.4%	+28
Traffic	16	▼	-11.1%	-2
GRAND TOTAL	514	▼	-15.0%	-91

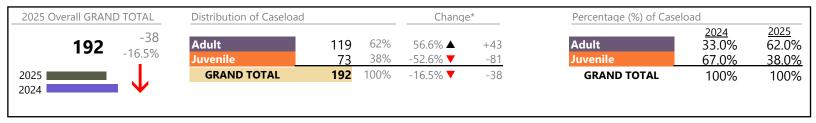
^{*} Compared to same time period as previous year

^{**} Case Type Categories are defined in the 2017 Virginia Judicial Workload Assessment

Mathews

January 2025 thru June 2025 Dispositions (Compared to January 2024 thru June 2024)

District: 9 FIPS: 115



Dispositions by Division & Code

Division	Case Type Description	Code	Summary	Change	% Change	Absolute Change
Adult	Misdemeanor	CM	28	A	+55.6%	+10
Addit	Show Cause	SC	24	A	+84.6%	+11
	Civil Support	VS	22	A	+46.7%	+7
	Other	OT	17	A	+30.8%	+4
	Family Abuse - Protective Order	FP	7	\leftrightarrow		-
	Felony	CF	7	A	+250.0%	+5
	Motion - Protective Order	MP	6	A	+500.0%	+5
	Capias	CA	5	A	+25.0%	+1
	Non-Family Abuse Protective Order	AP	2	A	+100.0%	+1
	Restricted License for Non-Support	SL	1	\leftrightarrow		-
	Violation of Protective Order	PV	0	▼	-100.0%	-1
	Total		119	A	56.6%	+43
Juvenile	Custody Visitation	CV	48	▼	-46.7%	-42
Juvenne	Misdemeanor	DM	6	▼	-53.8%	-7
	Traffic	T	5	▼	-50.0%	-5
	Foster Care Review	FC	4	A	+300.0%	+3
	Abuse and Neglect	AN	2	▼	-77.8%	-7
	Motion - Protective Order	MP	2	A	-	+2
	Permanency Planning	PH	2	▼	-66.7%	-4
	Felony	DF	1	▼	-80.0%	-4
	Initial Foster Care	IF	1	▼	-75.0%	-3
	Show Cause	SC	1	▼	-66.7%	-2
	Status	ST	1	▼	-87.5%	-7
	Other	OT	0	▼	-100.0%	-1
	Paternity	PT	0	▼	-100.0%	-1
	Truancy	TR	0	▼	-100.0%	-3
	Total		73	•	-52.6%	-81
	GRAND TOTAL		192	▼	-16.5%	-38

Dispositions by Major Case Category**

Category	Summary	Change	% Change	Absolute Change
Adult Criminal	58	A	+61.1%	+22
Child Dependency	9	A	-55.0%	-11
Child in Need of Services/Supervision	0	▼	-100.0%	-3
Custody and Visitation	48	▼	-47.3%	-43
Delinquency	8	▼	-61.9%	-13
Juvenile Miscellaneous	1	▼	-87.5%	-7
Other	17	A	+21.4%	+3
Protective Orders	17	A	+88.9%	+8
Support	29	A	+61.1%	+11
Traffic	5	▼	-50.0%	-5
GRAND TOTAL	192	▼	-16.5%	-38


^{*} Compared to same time period as previous year

^{**} Case Type Categories are defined in the 2017 Virginia Judicial Workload Assessment

Middlesex

January 2025 thru June 2025 Dispositions (Compared to January 2024 thru June 2024)

District: 9 FIPS: 119



Dispositions by Division & Code

Division	Case Type Description	Code	Summary	Change	% Change	Absolute Change
Adult	Misdemeanor	CM	40	A	+60.0%	+15
Aduit	Show Cause	SC	38	A	+22.6%	+7
	Civil Support	VS	32	A	+77.8%	+14
	Other	OT	22	▼	-31.3%	-10
	Family Abuse - Protective Order	FP	14	A	+7.7%	+1
	Capias	CA	9	▼	-10.0%	-1
	Motion - Protective Order	MP	9	A	+800.0%	+8
	Violation of Protective Order	PV	5	A	+66.7%	+2
	Felony	CF	4	▼	-71.4%	-10
	Remand Support	RS	3	A	+50.0%	+1
	Non-Family Abuse Protective Order	AP	2	\leftrightarrow		-
	Mental Commitment	MC	1		-	+1
	Total		179	A	18.5%	+28
Juvenile	Custody Visitation	CV	97	A	+31.1%	+23
Javenne	Felony	DF	26	A	+766.7%	+23
	Traffic	T	17	A	+750.0%	+15
	Status	ST	10	▼		-
	Misdemeanor	DM	7	▼	-41.7%	-5
	Motion - Protective Order	MP	7	A	+600.0%	+6
	Remand Custody	RC	7	A	+250.0%	+5
	Remand Visitation	RV	4	A	+33.3%	+1
	Initial Foster Care	IF	2	▼	-75.0%	-6
	Show Cause	SC	2	\Leftrightarrow		-
	Truancy	TR	2	A	+100.0%	+1
	Other	ОТ	1	\leftrightarrow		-
	Paternity	PT	1	▼	-50.0%	-1
	Relief of Custody	CR	1	A	-	+1
	Abuse and Neglect	AN	0	▼	-100.0%	-4
	Child In Need of Services	CS	0	▼	-100.0%	-1
	Civil Violation	CI	0	▼	-100.0%	-1
	Foster Care Review	FC	0	▼	-100.0%	-4
	Temporary Detention Order	TD	0		-100.0%	-1
	Total		184	A	39.4%	+52
	GRAND TOTAL		363	A	28.3%	+80

Category	Summary	Change	% Change	Absolute Change
Adult Criminal	84	A	+12.0%	+9
Child Dependency	3	A	-81.3%	-13
Child in Need of Services/Supervision	2	\leftrightarrow		0
Custody and Visitation	98	▼	+28.9%	+22
Delinquency	35	A	+105.9%	+18
Juvenile Miscellaneous	10	▼		0
New to Workload Study	0	▼	-100.0%	-1
Other	38	_	-7.3%	-3
Protective Orders	32	A	+88.2%	+15

^{*} Compared to same time period as previous year

^{**} Case Type Categories are defined in the 2017 Virginia Judicial Workload Assessment

The data reported reflect the case management system. The case types reported may not necessitate judicial involvement.

CPSS -	JCMS CASELOAD	STATISTICS OF THE	JUVENILE & DOMESTIC	RELATIONS DISTRICT COURTS
		• · · · · · · · · · · · · · · · · · · ·		

January 2025 thru June 2025 Dispositions (Compared to January 2024 thru June 2024)

MiddlesexDistrict: 9 FIPS: 119

Traffic 17 ▲ +750.0%	+15
Support 44 ▲ +69.2%	+18

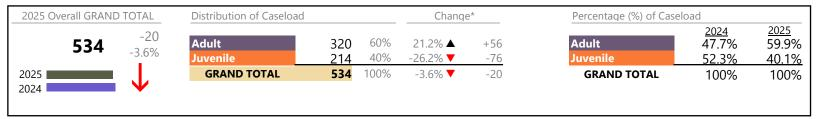
^{*} Compared to same time period as previous year

^{**} Case Type Categories are defined in the 2017 Virginia Judicial Workload Assessment

New Kent

January 2025 thru June 2025 Dispositions (Compared to January 2024 thru June 2024)

District: 9 FIPS: 127



Dispositions by Division & Code

Division	Case Type Description	Code	Summary	Change	% Change	Absolute Change
A dult	Misdemeanor	CM	61	A	+38.6%	+17
Adult	Show Cause	SC	60	A	+11.1%	+6
	Felony	CF	55	A	+129.2%	+31
	Other	ОТ	49	A	+36.1%	+13
	Family Abuse - Protective Order	FP	41	A	+24.2%	+8
	Civil Support	VS	37	▼	-35.1%	-20
	Capias	CA	9	A	+80.0%	+4
	Motion - Protective Order	MP	4	\leftrightarrow		-
	Non-Family Abuse Protective Order	AP	2	A	+100.0%	+1
	Criminal Support	CS	1	A	_	+1
	Remand Support	RS	1	▼	-75.0%	-3
	Violation of Protective Order	PV	Ò	▼	-100.0%	-2
	Total		320	A	21.2%	+56
Juvenile	Custody Visitation	CV	134	▼	-32.0%	-63
Juvernie	Misdemeanor	DM	25	▼	-26.5%	-9
	Traffic	T	11	▼	-47.6%	-10
	Felony	DF	10	A	+25.0%	+2
	Terminate Parental Rights	TP	6	A	-	+6
	Abuse and Neglect	AN	4	A	+33.3%	+1
	Child In Need of Services	CS	4	A	+300.0%	+3
	Permanency Planning	PH	4	A	+33.3%	+1
	Initial Foster Care	IF	3	A	+200.0%	+2
	Remand Custody	RC	3	A	+200.0%	+2
	Foster Care Review	FC	2	A	_	+2
	Remand Visitation	RV	2	A	+100.0%	+1
	Status	ST	2	A	_	+2
	Motion - Protective Order	MP	_ 1	▼	-50.0%	-1
	Non-Family Abuse Protective Order	AP	1	▼	-66.7%	-2
	Other	ОТ	1	\leftrightarrow		-
	Paternity	PT	1	▼	-85.7%	-6
	Entrustment	ET	Ó	· ▼	-100.0%	-1
	Mental Commitment	MC	0	▼	-100.0%	-1
	Relief of Custody	CR	0	. · · · · · · · · · · · · · · · · · · ·	-100.0%	-2
	Show Cause	SC	0	· ▼	-100.0%	-1
	Temporary Detention Order	TD	0	▼	-100.0%	-2
	Total		214	▼	-26.2%	-76
	GRAND TOTAL		534	▼	-3.6%	-20

Category	Summary	Change	% Change	Absolute Change
Adult Criminal	138	A	+46.8%	+44
Child Dependency	19	A	+90.0%	+9
Child in Need of Services/Supervision	4	A	+300.0%	+3
Custody and Visitation	135	▼	-33.8%	-69
Delinquency	35	▼	-18.6%	-8
Juvenile Miscellaneous	2	A	-	+2

^{*} Compared to same time period as previous year

^{**} Case Type Categories are defined in the 2017 Virginia Judicial Workload Assessment

The data reported reflect the case management system. The case types reported may not necessitate judicial involvement.

CPSS - JCMS CASELOAD STATISTICS OF THE JUVENILE & DOMESTIC RELATIONS DISTRICT COL	RTS
---	-----

January 2025 thru June 2025 Dispositions (Compared to January 2024 thru June 2024)

New KentDistrict: 9 FIPS: 127

Other	56	A	+21.7%	+10
Protective Orders	49	A	+14.0%	+6
Support	85	A	-7.6%	-7
Traffic	11	▼	-47.6%	-10
GRAND TOTAL	534	▼	-3.6%	-20


7/16/2025 10:10:52AM

^{*} Compared to same time period as previous year

^{**} Case Type Categories are defined in the 2017 Virginia Judicial Workload Assessment

January 2025 thru June 2025 Dispositions (Compared to January 2024 thru June 2024)

Williamsburg
District: 9 FIPS: 830



Dispositions by Division & Code

Division	Case Type Description	Code	Summary	Change	% Change	Absolute Change
Adult	Misdemeanor	CM	274	▼	-8.1%	-24
Adult	Show Cause	SC	261	A	+25.5%	+53
	Other	ОТ	223	A	+12.1%	+24
	Felony	CF	135	A	+3.1%	+4
	Civil Support	VS	130	A	+0.8%	+1
	Capias	CA	104	▼	+2.0%	+2
	Family Abuse - Protective Order	FP	60	A	+11.1%	+6
	Remand Support	RS	47	A	+38.2%	+13
	Motion - Protective Order	MP	23	A	+53.3%	+8
	Bond Forfeiture	BF	5	A	+400.0%	+4
	Restricted License for Non-Support	SL	3	A	-	+3
	Violation of Protective Order	PV	2	▼	-80.0%	-8
	Non-Family Abuse Protective Order	AP	1	▼	-50.0%	-1
	Total		1,268	A	7.2%	+85
Juvenile	Custody Visitation	CV	500	A	+8.7%	+40
Javenne	Misdemeanor	DM	101	▼	-11.4%	-13
	Remand Custody	RC	67	A	+15.5%	+9
	Remand Visitation	RV	67	A	+17.5%	+10
	Show Cause	SC	60	A	+30.4%	+14
	Truancy	TR	47	A	+51.6%	+16
	Felony	DF	39	A	+30.0%	+9
	Traffic	Т	37	A	+105.6%	+19
	Status	ST	23	A	-14.8%	-4
	Foster Care Review	FC	17	A	+183.3%	+11
	Abuse and Neglect	AN	15	A	+200.0%	+10
	Entrustment	ET	10	A	-	+10
	Terminate Parental Rights	TP	10	▼	-47.4%	-9
	Initial Foster Care	IF	9	A	+800.0%	+8
	Permanency Planning	PH	8	▼	-61.9%	-13
	Special Immigrant Juvenile Status	SI	8	▼	-42.9%	-6
	Temporary Detention Order	TD	7	▼	-12.5%	-1
	Capias	CA	6	A	+200.0%	+4
	Paternity	PT	5	▼	-50.0%	-5
	Civil Violation	CI	4	A	+300.0%	+3
	Motion - Protective Order	MP	4	▼	-42.9%	-3
	Other	ОТ	4	▼	-20.0%	-1
	Emergency Custody Order	EC	1	▼	-50.0%	-1
	Family Abuse - Protective Order	FP	1			-
	Non-Family Abuse Protective Order	AP	1	▼	-85.7%	-6
	Violation of Protective Order	PV	0	<u>▼</u>	-100.0%	-1
	Voluntary Continuing Services and Suppo	rt Agreen VA	0	<u>.</u>	-100.0%	-1
	Total		1,051	A	10.4%	+99
	GRAND TOTAL		2,319	A	8.6%	+184

^{*} Compared to same time period as previous year

^{**} Case Type Categories are defined in the 2017 Virginia Judicial Workload Assessment

The data reported reflect the case management system. The case types reported may not necessitate judicial involvement.

January 2025 thru June 2025 Dispositions (Compared to January 2024 thru June 2024)

Williamsburg
District: 9 FIPS: 830

Dispositions by Major Case Category**				
Category	Summary	Change	% Change	Absolute Change
Adult Criminal	708	A	+1.4%	+10
Child Dependency	69	A	+30.2%	+16
Child in Need of Services/Supervision	47	A	+51.6%	+16
Custody and Visitation	505	▼	+7.4%	+35
Delinquency	206	A	+6.7%	+13
Juvenile Miscellaneous	23	A	-14.8%	-4
New to Workload Study	12	A	-20.0%	-3
Other	416	A	+14.6%	+53
Protective Orders	90	▼	+4.7%	+4
Support	206	A	+13.8%	+25
Traffic	37	A	+105.6%	+19
GRAND TOTAL	2,319	A	8.6%	+184

^{*} Compared to same time period as previous year

^{**} Case Type Categories are defined in the 2017 Virginia Judicial Workload Assessment

January 2025 thru June 2025 Dispositions (Compared to January 2024 thru June 2024)

York

District: 9 FIPS: 199



Dispositions by Division & Code

Division	Case Type Description	Code	Summary	Change	% Change	Absolute Change
A duil#	Misdemeanor	CM	267	▼	-6.6%	-19
Adult	Other	ОТ	167	A	+20.1%	+28
	Civil Support	VS	164	▼	-13.7%	-2
	Show Cause	SC	140	▼	-26.3%	-5(
	Felony	CF	83	▼	-34.6%	-44
	Family Abuse - Protective Order	FP	71	~	-18.4%	-10
	Remand Support	RS	50	<u>.</u>	+51.5%	+1
	Capias	CA	44	_	-30.2%	-19
	Motion - Protective Order	MP	19	\leftrightarrow	30.270	1.
	Non-Family Abuse Protective Order	AP	5	▼	-50.0%	-!
	Restricted License for Non-Support	SL	J 1	\leftrightarrow	30.070	
	Total	3L	1,011	▼	-11.7%	-134
		CV	· · · · · · · · · · · · · · · · · · ·	<u> </u>	-8.9%	-5(
luvenile	Custody Visitation	DM	512		+22.5%	
	Misdemeanor		136	A		+25
	Traffic	T	77		+165.5%	+48
	Remand Custody	RC	71	A	+73.2%	+3(
	Remand Visitation	RV	68	A	+70.0%	+28
	Felony	DF	55		+41.0%	+16
	Abuse and Neglect	AN	20	V	-4.8%	-1
	Permanency Planning	PH	18	A	+100.0%	+9
	Show Cause	SC	17	A	+112.5%	+9
	Family Abuse - Protective Order	FP	9	A	+350.0%	+ 7
	Foster Care Review	FC	6	▼	-14.3%	-1
	Mental Commitment	MC	6	A	-	+6
	Status	ST	6	A	+100.0%	+3
	Truancy	TR	5	▼	-58.3%	-7
	Child at Risk	RI	4	A	+100.0%	+2
	Non-Family Abuse Protective Order	AP	4	▼	-63.6%	- 7
	Civil Violation	CI	3	A	+200.0%	+2
	Paternity	PT	3	▼	-57.1%	-4
	Entrustment	ET	2	A	+100.0%	+1
	Motion - Protective Order	MP	2	A	-	+2
	Other	OT	2	▼	-86.7%	-13
	Special Immigrant Juvenile Status	SI	2	A	-	+2
	Temporary Detention Order	TD	2	▼	-50.0%	-2
	Terminate Parental Rights	TP	2	▼	-80.0%	-8
	Capias	CA	1	▼	-50.0%	-1
	Child In Need of Services	CS	1	\Leftrightarrow		
	Emergency Custody Order	EC	1	▼	-66.7%	-2
Re Re	Relief of Custody	CR	1	A	_	+1
	Restricted Operators License	RL	1	_	_	+1
	Voluntary Continuing Services and Support Agreen VA		1	\leftrightarrow		
	Initial Foster Care	IF	Ö	•	-100.0%	-3
	Juvenile Support	JS	0	•	-100.0%	
	Qualified Residential Treatment	QR	0	▼	-100.0%	-1
	Total	4	1,038		9.6%	+91
	. 5 ta.		.,000			

^{*} Compared to same time period as previous year

^{**} Case Type Categories are defined in the 2017 Virginia Judicial Workload Assessment

January 2025 thru June 2025 Dispositions (Compared to January 2024 thru June 2024)

GRAND TOTAL

York District: 9 FIPS: 199

-43

-2.1%

Dispositions by Major Case Category** Category Summary Change % Change **Absolute Change Adult Criminal** 464 -22.7% -136 Child Dependency 54 -1.8% -1 9 Child in Need of Services/Supervision -30.8% -4 **Custody and Visitation** 515 -9.5% -54 Delinquency 206 +28.8% +46 Juvenile Miscellaneous 6 +100.0% +3 5 New to Workload Study +400.0% +4 367 Other +92 +33.5% 110 **Protective Orders** -14.7% -19 235 Support -23 -8.9% Traffic 78 ▲ +169.0% +49

2,049

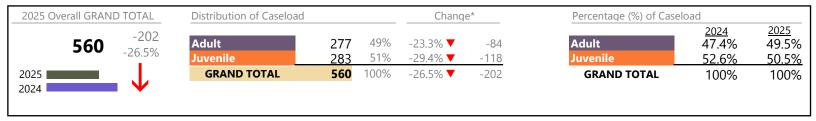
^{*} Compared to same time period as previous year

^{**} Case Type Categories are defined in the 2017 Virginia Judicial Workload Assessment

Appomattox

January 2025 thru June 2025 Dispositions (Compared to January 2024 thru June 2024)

District: 10 FIPS: 011



Dispositions by Division & Code

Division	Case Type Description	Code	Summary	Change	% Change	Absolute Change
0 -114	Show Cause	SC	67	•	+52.3%	+23
Adult	Misdemeanor	CM	59	<u>-</u>	-23.4%	-18
	Other	OT	48	_	+4.3%	+2
	Civil Support	VS	38	· ·	-34.5%	-20
	Family Abuse - Protective Order	FP	22	· ▼	-18.5%	-5
	Felony	CF	18	~	-76.9%	-60
	Capias	CA	15	· · · · · · · · · · · · · · · · · · ·	-16.7%	-3
	Non-Family Abuse Protective Order	AP	4	<u> </u>	+100.0%	+2
	Motion - Protective Order	MP	3	▼	-62.5%	-5
	Violation of Protective Order	PV	3	A	+50.0%	+1
	Remand Support	RS	0	▼	-100.0%	-1
	Total	-	277	▼	-23.3%	-84
Juvenile	Custody Visitation	CV	157	▼	-25.9%	-55
Juvernie	Traffic	T	26	A	+44.4%	+8
	Misdemeanor	DM	23	▼	-52.1%	-25
	Truancy	TR	22	▼	-29.0%	_G
	Abuse and Neglect	AN	8	A	+60.0%	+3
	Foster Care Review	FC	7	▼	-12.5%	-1
	Initial Foster Care	IF	5	▼	-16.7%	-1
	Paternity	PT	5	A	+150.0%	+3
	Permanency Planning	PH	4	▼	-55.6%	-5
	Relief of Custody	CR	4	\leftrightarrow		-
	Status	ST	4	▼	-83.3%	-20
	Child In Need of Services	CS	3	▼	-25.0%	-1
	Remand Custody	RC	3	▼	-25.0%	-1
	Remand Visitation	RV	3	▼	-25.0%	-1
	Entrustment	ET	2	A	-	+2
	Non-Family Abuse Protective Order	AP	2	▼	-71.4%	-5
	Temporary Detention Order	TD	2	A	+100.0%	+1
	Voluntary Continuing Services and Suppo	rt Agreen VA	2	A	-	+2
	Special Immigrant Juvenile Status	SI	1	A	-	+1
	Felony	DF	0	▼	-100.0%	-6
	Other	ОТ	0	▼	-100.0%	-3
	Terminate Parental Rights	TP	0	▼	-100.0%	-5
	Total		283	▼	-29.4%	-118
	GRAND TOTAL		560	▼	-26.5%	-202

Summary	Change	% Change	Absolute Change
130	▼	-36.0%	-73
32	A	-13.5%	-5
25	▼	-28.6%	-10
162	A	-24.3%	-52
23	▼	-57.4%	-31
4	▼	-83.3%	-20
1	A	-	+1
	130 32 25 162	130 V 32 A 25 V	130 ▼ -36.0% 32 ▲ -13.5% 25 ▼ -28.6% 162 ▲ -24.3% 23 ▼ -57.4%

^{*} Compared to same time period as previous year

^{**} Case Type Categories are defined in the 2017 Virginia Judicial Workload Assessment

The data reported reflect the case management system. The case types reported may not necessitate judicial involvement.

CPSS - JCMS CASELOAD STATISTICS OF THE JUVENILE & DOMESTIC RI	LATIONS DISTRICT COURTS
---	-------------------------

January 2025 thru June 2025 Dispositions (Compared to January 2024 thru June 2024)

Appomattox					
District: 10	FIPS: 011				

Other	56	▼	-5.1%	-3
Protective Orders	31	▼	-29.5%	-13
Support	70	A	-5.4%	-4
Traffic	26	A	+44.4%	+8
GRAND TOTAL	560	▼	-26.5%	-202

^{*} Compared to same time period as previous year

^{**} Case Type Categories are defined in the 2017 Virginia Judicial Workload Assessment

January 2025 thru June 2025 Dispositions (Compared to January 2024 thru June 2024)

BuckinghamDistrict: 10 FIPS: 029

2025 Overall GRAND TOTAL Distribution of Caseload Change* Percentage (%) of Caseload <u>2024</u> 55.3% 2025 Adult Adult 51% -21 453 230 -8.4% **T** 50.8% -0.2% Juvenile 49% 9.9% ▲ +20 49.2% 223 Juvenile 44.7% **GRAND TOTAL GRAND TOTAL** 2025 453 100% -0.2% **T** 100% 100% 2024

Dispositions by Division & Code

Division	Case Type Description	Code	Summary	Change	% Change	Absolute Change
Adult	Show Cause	SC	67	A	+34.0%	+17
Aduit	Civil Support	VS	43	A	+2.4%	+1
	Other	OT	39	▼	-31.6%	-18
	Misdemeanor	CM	32	▼	-31.9%	-15
	Family Abuse - Protective Order	FP	25	\leftrightarrow		-
	Capias	CA	13	A	+116.7%	+7
	Felony	CF	5	▼	-68.8%	-11
	Motion - Protective Order	MP	5	A	+66.7%	+2
	Non-Family Abuse Protective Order	AP	1	▼	-66.7%	-2
	Remand Support	RS	0	▼	-100.0%	-1
	Restricted License for Non-Support	SL	0	▼	-100.0%	-1
	Total		230	▼	-8.4%	-21
Juvenile	Custody Visitation	CV	170	A	+39.3%	+48
Juvenne	Misdemeanor	DM	14	A	+7.7%	+1
	Traffic	T	11	▼	-67.6%	-23
	Truancy	TR	11	A	+83.3%	+5
	Abuse and Neglect	AN	5	A	+25.0%	+1
	Permanency Planning	PH	4	A	+300.0%	+3
	Temporary Detention Order	TD	2	\leftrightarrow		-
	Felony	DF	1	▼	-80.0%	-4
	Foster Care Review	FC	1	▼	-66.7%	-2
	Initial Foster Care	IF	1	▼	-83.3%	-5
	Other	OT	1	\leftrightarrow		-
	Paternity	PT	1	A	_	+1
	Status	ST	1	A	-	+1
	Child In Need of Services	CS	0	▼	-100.0%	-1
	Civil Violation	CI	0	▼	-100.0%	-2
	Show Cause	SC	0	▼	-100.0%	-3
	Total		223	A	9.9%	+20
	GRAND TOTAL		453	▼	-0.2%	-1

Category	Summary	Change	% Change	Absolute Change
Adult Criminal	86	A	-14.9%	-15
Child Dependency	11	A	-21.4%	-3
Child in Need of Services/Supervision	11	▼	+10.0%	+1
Custody and Visitation	171	A	+40.2%	+49
Delinquency	15	▼	-16.7%	-3
Juvenile Miscellaneous	1	A	-	+1
New to Workload Study	0	▼	-100.0%	-2
Other	42	▼	-31.1%	-19
Protective Orders	31	\Leftrightarrow		0
Support	74	▼	+21.3%	+13
Traffic	11	▼	-67.6%	-23
GRAND TOTAL	453	▼	-0.2%	-1
	453	▼	-0.2%	

^{*} Compared to same time period as previous year

^{**} Case Type Categories are defined in the 2017 Virginia Judicial Workload Assessment

The data reported reflect the case management system. The case types reported may not necessitate judicial involvement.


BuckinghamDistrict: 10 FIPS: 029

^{*} Compared to same time period as previous year

Charlotte

January 2025 thru June 2025 Dispositions (Compared to January 2024 thru June 2024)

District: 10 FIPS: 037



Dispositions by Division & Code

Division	Case Type Description	Code	Summary	Change	% Change	Absolute Change
Adult	Misdemeanor	CM	36	A	+111.8%	+19
Aduit	Civil Support	VS	35	A	+25.0%	+7
	Other	ОТ	33	\leftrightarrow		-
	Show Cause	SC	33	A	+73.7%	+14
	Family Abuse - Protective Order	FP	19	▼	-9.5%	-2
	Felony	CF	12	A	+71.4%	+5
	Capias	CA	3	▼	-25.0%	-1
	Motion - Protective Order	MP	1	▼	-83.3%	-5
	Violation of Protective Order	PV	1	\leftrightarrow		-
	Non-Family Abuse Protective Order	AP	0	▼	-100.0%	-2
	Violation Family Abuse Protective Orde	r PS	0	▼	-100.0%	-1
	Total		173	A	24.5%	+34
Juvenile	Custody Visitation	CV	68	▼	-17.1%	-14
Juvernie	Felony	DF	28	A	+600.0%	+24
	Paternity	PT	9	A	+350.0%	+7
	Misdemeanor	DM	7	▼	-50.0%	-7
	Abuse and Neglect	AN	5	A	+25.0%	+1
	Foster Care Review	FC	5	A	+400.0%	+4
	Remand Custody	RC	5	A	-	+5
	Initial Foster Care	IF	4	A	+300.0%	+3
	Traffic	T	4	▼	-60.0%	-6
	Child In Need of Services	CS	3	A	+200.0%	+2
	Other	OT	3	\leftrightarrow		-
	Non-Family Abuse Protective Order	AP	2	▼	-50.0%	-2
	Temporary Detention Order	TD	2	\leftrightarrow		-
	Truancy	TR	1	▼	-75.0%	-3
	Voluntary Continuing Services and Sup		1	A	-	+1
	Emergency Custody Order	EC	0	▼	-100.0%	-1
	Motion - Protective Order	MP	0	▼	-100.0%	-6
	Permanency Planning	PH	0	▼	-100.0%	-1
	Relief of Custody	CR	0	▼	-100.0%	-4
	Status	ST	0		-100.0%	-2
	Total		147	A	0.7%	+1
	GRAND TOTAL			A	12.3%	+35

Category	Summary	Change	% Change	Absolute Change
Adult Criminal	67	A	+42.6%	+20
Child Dependency	15	A	+36.4%	+4
Child in Need of Services/Supervision	4	A	-20.0%	-1
Custody and Visitation	77	A	-8.3%	-7
Delinquency	35	A	+94.4%	+17
Juvenile Miscellaneous	0	▼	-100.0%	-2
Other	43	A	+10.3%	+4
Protective Orders	22	▼	-43.6%	-17
Support	53	A	+76.7%	+23

^{*} Compared to same time period as previous year

^{**} Case Type Categories are defined in the 2017 Virginia Judicial Workload Assessment

The data reported reflect the case management system. The case types reported may not necessitate judicial involvement.

January 2025 thru June 2025 Dispositions (Compared to January 2024 thru June 2024)

Charlotte
District: 10 FIPS: 037

Traffic	4	V	-60.0%	-6
GRAND TOTAL	320	A	12.3%	+35

^{*} Compared to same time period as previous year

^{**} Case Type Categories are defined in the 2017 Virginia Judicial Workload Assessment

January 2025 thru June 2025 Dispositions (Compared to January 2024 thru June 2024)

Cumberland
District: 10 FIPS: 049

2025 Overall GRAND TOTAL Distribution of Caseload Change* Percentage (%) of Caseload 2025 <u>2024</u> +4740% Adult Adult 298 118 -11.9% **T** -16 53.4% 39.6% 18.7% Juvenile 60% 53.8% ▲ +63 60.4% 180 Juvenile 46.6% **GRAND TOTAL GRAND TOTAL** 2025 298 100% 18.7% ▲ +47 100% 100% 2024

Dispositions by Division & Code

Case Type Description Civil Support	Code	Summary	Change	% Change	Absolute Change
Civil Support				3	
Civil Support	VS	40	A	+29.0%	+9
Show Cause	SC	25	A	+4.2%	+1
Other	OT	22	\leftrightarrow		-
Misdemeanor	CM	13	▼	-18.8%	-3
Family Abuse - Protective Order	FP	12	▼	-25.0%	-4
Capias	CA	6	▼	-45.5%	-5
Felony	CF	0	▼	-100.0%	-5
Motion - Protective Order	MP	0	▼	-100.0%	-5
Non-Family Abuse Protective Order	AP	0	▼	-100.0%	-3
Violation of Protective Order	PV	0	▼	-100.0%	-1
Total		118	▼	-11.9%	-16
Custody Visitation	CV	125	A	+64.5%	+49
Misdemeanor	DM	18	A	+28.6%	+4
Abuse and Neglect	AN	9	A	+350.0%	+7
Traffic	Т	8	A	+100.0%	+4
Motion - Protective Order	MP	7	A	+16.7%	+1
Felony	DF	4	A	+300.0%	+3
Paternity	PT	4	A	+300.0%	+3
Non-Family Abuse Protective Order	AP	2	A	+100.0%	+1
Child In Need of Services	CS	1	\leftrightarrow		-
Show Cause	SC	1	A	-	+1
Truancy	TR	1	▼	-75.0%	-3
Family Abuse - Protective Order	FP	0	▼	-100.0%	-2
Relief of Custody	CR	0	▼	-100.0%	-1
Remand Visitation	RV	0	▼	-100.0%	-2
Status	ST	0	▼	-100.0%	-2
Total		180	A	53.8%	+63
GRAND TOTAL		298	A	18.7%	+47
	Other Misdemeanor Family Abuse - Protective Order Capias Felony Motion - Protective Order Non-Family Abuse Protective Order Violation of Protective Order Total Custody Visitation Misdemeanor Abuse and Neglect Traffic Motion - Protective Order Felony Paternity Non-Family Abuse Protective Order Child In Need of Services Show Cause Truancy Family Abuse - Protective Order Relief of Custody Remand Visitation Status Total	Other Misdemeanor Family Abuse - Protective Order Capias Felony Motion - Protective Order Violation of Protective Order Custody Visitation Custody Visitation Custody Visitation Abuse and Neglect Traffic T Motion - Protective Order Felony Paternity Non-Family Abuse Protective Order Felony Paternity Non-Family Abuse Protective Order Child In Need of Services Show Cause Truancy Family Abuse - Protective Order Relief of Custody Remand Visitation RV Status Total	Other OT 22 Misdemeanor CM 13 Family Abuse - Protective Order FP 12 Capias CA 6 Felony CF 0 Motion - Protective Order MP 0 Non-Family Abuse Protective Order AP 0 Violation of Protective Order PV 0 Total 118 Custody Visitation CV 125 Misdemeanor DM 18 Abuse and Neglect AN 9 Traffic T 8 Motion - Protective Order MP 7 Felony DF 4 Paternity PT 4 Non-Family Abuse Protective Order AP 2 Child In Need of Services CS 1 Show Cause SC 1 Truancy TR 1 Family Abuse - Protective Order FP 0 Relief of Custody CR 0 <	Other OT 22 Misdemeanor CM 13 Family Abuse - Protective Order FP 12 Capias CA 6 Felony CF 0 Motion - Protective Order MP 0 Non-Family Abuse Protective Order AP 0 Violation of Protective Order PV 0 Total 118 ▼ Custody Visitation CV 125 △ Misdemeanor DM 18 △ Abuse and Neglect AN 9 △ Traffic T 8 △ Motion - Protective Order MP 7 △ Felony DF 4 △ Paternity PT 4 △ Non-Family Abuse Protective Order AP 2 △ Child In Need of Services CS 1 △ Show Cause SC 1 △ Truancy TR 1 ▼	Other OT 22 Misdemeanor CM 13 ▼ -18.8% Family Abuse - Protective Order FP 12 ▼ -25.0% Capias CA 6 ▼ -45.5% Felony CF 0 ▼ -100.0% Motion - Protective Order MP 0 ▼ -100.0% Non-Family Abuse Protective Order AP 0 ▼ -100.0% Non-Family Abuse Protective Order AP 0 ▼ -100.0% Violation of Protective Order AP 0 ▼ -100.0% Total 118 ▼ -11.9% Custody Visitation CV 125 A +64.5% Misdemeanor DM 18 A +28.6% Abuse and Neglect AN 9 A +350.0% Traffic T 8 A +100.0% Motion - Protective Order MP 7 A +16.7% Felony

Dispositions by Major Case Category**

Category Summary Change Absolute Change Adult Criminal 35 ▼ -28.6% -14 Child Dependency 9 ▲ +200.0% +6 Child in Need of Services/Supervision 2 ▼ -60.0% -3 Custody and Visitation 129 ▲ +67.5% +52 Delinquency 23 ▲ +53.3% +8 Juvenile Miscellaneous 0 ▼ -100.0% -2 Other 22 ▼ -8.3% -2 Protective Orders 21 ▼ -36.4% -12 Support 49 ▲ +25.6% +10 Traffic 8 ▲ +100.0% +4 GRAND TOTAL 298 ▲ 18.7% +47					
Child Dependency 9 ▲ +200.0% +6 Child in Need of Services/Supervision 2 ▼ -60.0% -3 Custody and Visitation 129 ▲ +67.5% +52 Delinquency 23 ▲ +53.3% +8 Juvenile Miscellaneous 0 ▼ -100.0% -2 Other 22 ▼ -8.3% -2 Protective Orders 21 ▼ -36.4% -12 Support 49 ▲ +25.6% +10 Traffic 8 ▲ +100.0% +4	Category	Summary	Change	% Change	Absolute Change
Child in Need of Services/Supervision 2 ▼ -60.0% -3 Custody and Visitation 129 ▲ +67.5% +52 Delinquency 23 ▲ +53.3% +8 Juvenile Miscellaneous 0 ▼ -100.0% -2 Other 22 ▼ -8.3% -2 Protective Orders 21 ▼ -36.4% -12 Support 49 ▲ +25.6% +10 Traffic 8 ▲ +100.0% +4	Adult Criminal	35	▼	-28.6%	-14
Custody and Visitation 129 ▲ +67.5% +52 Delinquency 23 ▲ +53.3% +8 Juvenile Miscellaneous 0 ▼ -100.0% -2 Other 22 ▼ -8.3% -2 Protective Orders 21 ▼ -36.4% -12 Support 49 ▲ +25.6% +10 Traffic 8 ▲ +100.0% +4	Child Dependency	9	A	+200.0%	+6
Delinquency 23 ▲ +53.3% +8 Juvenile Miscellaneous 0 ▼ -100.0% -2 Other 22 ▼ -8.3% -2 Protective Orders 21 ▼ -36.4% -12 Support 49 ▲ +25.6% +10 Traffic 8 ▲ +100.0% +4	Child in Need of Services/Supervision	2	▼	-60.0%	-3
Juvenile Miscellaneous 0 ▼ -100.0% -2 Other 22 ▼ -8.3% -2 Protective Orders 21 ▼ -36.4% -12 Support 49 ▲ +25.6% +10 Traffic 8 ▲ +100.0% +4	Custody and Visitation	129	A	+67.5%	+52
Other 22 ▼ -8.3% -2 Protective Orders 21 ▼ -36.4% -12 Support 49 ▲ +25.6% +10 Traffic 8 ▲ +100.0% +4	Delinquency	23	A	+53.3%	+8
Protective Orders 21 ▼ -36.4% -12 Support 49 ▲ +25.6% +10 Traffic 8 ▲ +100.0% +4	Juvenile Miscellaneous	0	▼	-100.0%	-2
Support 49 ▲ +25.6% +10 Traffic 8 ▲ +100.0% +4	Other	22	▼	-8.3%	-2
Traffic 8	Protective Orders	21	▼	-36.4%	-12
	Support	49	A	+25.6%	+10
GRAND TOTAL 298 ▲ 18.7% +47	Traffic	8	A	+100.0%	+4
	GRAND TOTAL	298	A	18.7%	+47

^{*} Compared to same time period as previous year

^{**} Case Type Categories are defined in the 2017 Virginia Judicial Workload Assessment

January 2025 thru June 2025 Dispositions (Compared to January 2024 thru June 2024)

Halifax
District: 10 FIPS: 083

2025 Overall GRAND TOTAL Distribution of Caseload Change* Percentage (%) of Caseload <u>2024</u> 56.1% 2025 +16260% 1,163 Adult 24.6% ▲ Adult 60.2% 700 16.2% Juvenile 40% 5.5% ▲ +24 Juvenile 43.9% 39.8% 463 **GRAND TOTAL GRAND TOTAL** 2025 1,163 100% 16.2% ▲ +162 100% 100% 2024

Dispositions by Division & Code

Division	Case Type Description	Code	Summary	Change	% Change	Absolute Change
Adult	Show Cause	SC	198	A	+130.2%	+112
Addit	Misdemeanor	CM	172	A	+7.5%	+12
	Civil Support	VS	115	\Leftrightarrow		-
	Other	OT	79	▼	-23.3%	-24
	Family Abuse - Protective Order	FP	53	A	+32.5%	+13
	Felony	CF	35	A	+40.0%	+10
	Capias	CA	27	A	+35.0%	+7
	Violation of Protective Order	PV	7	A	+133.3%	+4
		MP	4	A	+100.0%	+2
	Non-Family Abuse Protective Order	AP	3	A	+200.0%	+2
	Violation Family Abuse Protective Order	PS	3	\leftrightarrow		-
	Restricted License for Non-Support	SL	2	\leftrightarrow		_
	Criminal Support	CS	1		-	+1
	Remand Support	RS	1_	<u>▼</u> _	-50.0%	-1
	Total		700	<u> </u>	24.6%	+138
Juvenile	Custody Visitation	CV	264	A	+5.2%	+13
<i>5</i> 0. 7 0. 11. 10		DM	67	A	+11.7%	+7
	Traffic	Т	42	A	+110.0%	+22
	Felony	DF	26	A	+52.9%	+9
	Paternity	PT	17	.	+13.3%	+2
	Truancy	TR	8		+60.0%	+3
	Status	ST	6	A	- 400 000	+6
	Foster Care Review	FC	5	A	+400.0%	+4
	Voluntary Continuing Services and Support Agreem Child In Need of Services		5	× ·	-50.0% +33.3%	-5 . 1
		CS	4	_	+33.3%	+1
	• •	TD MP	4	A	+33.3%	+1 -11
	Relief of Custody	CR	3	× ×	+50.0%	+1
	•	AN	2		+100.0%	+1
	Civil Violation	CI	2	•	-33.3%	-1
	Non-Family Abuse Protective Order	AP	2	× ·	-60.0%	-3
	Emergency Custody Order	EC	1	. · · · · · · · · · · · · · · · · · · ·	-75.0%	-3
		MC	1	Å	7 3.0 70	+1
	Permanency Planning	PH	1	<u>-</u>	-80.0%	-4
	Capias	CA	Ö	▼	-100.0%	-1
	Family Abuse - Protective Order	FP	Ő	· · · · · · · · · · · · · · · · · · ·	-100.0%	-1
	Initial Foster Care	IF	ŏ	V	-100.0%	-1
	Other	ОТ	Ő	▼	-100.0%	-2
		QR	Ő	▼	-100.0%	-1
	Remand Custody	RC	Ö	▼	-100.0%	-4
	Remand Visitation	RV	0	▼	-100.0%	-4
	Terminate Parental Rights	TP	ŏ	▼	-100.0%	-6
	Total		463	A	5.5%	+24
	GRAND TOTAL		1,163	A	16.2%	+162

^{*} Compared to same time period as previous year

^{**} Case Type Categories are defined in the 2017 Virginia Judicial Workload Assessment

January 2025 thru June 2025 Dispositions (Compared to January 2024 thru June 2024)

District: 10 FIPS: 083


Dispositions by Major Case Category** Category	Summary	Change	% Change	Absolute Change
category	Summary	Change	70 Change	Absolute change
Adult Criminal	317	A	+18.3%	+49
Child Dependency	16	A	-40.7%	-11
Child in Need of Services/Supervision	12	A	+50.0%	+4
Custody and Visitation	281	A	+5.6%	+15
Delinquency	93	▼	+19.2%	+15
Juvenile Miscellaneous	6	A	-	+6
New to Workload Study	2	▼	-33.3%	-1
Other	86	A	-29.5%	-36
Protective Orders	65	A	+3.2%	+2
Support	243	A	+66.4%	+97
Traffic	42	A	+110.0%	+22
GRAND TOTAL	1 163	A	16.2%	+162

^{*} Compared to same time period as previous year

^{**} Case Type Categories are defined in the 2017 Virginia Judicial Workload Assessment

January 2025 thru June 2025 Dispositions (Compared to January 2024 thru June 2024)

LunenburgDistrict: 10 FIPS: 111



Dispositions by Division & Code

Division	Case Type Description	Code	Summary	Change	% Change	Absolute Change
Adult	Show Cause	SC	51	A	+82.1%	+23
Aduit	Misdemeanor	CM	38	▼	-17.4%	-8
	Other	ОТ	33	A	+32.0%	+8
	Civil Support	VS	27	▼	-38.6%	-17
	Family Abuse - Protective Order	FP	20	\leftrightarrow		-
	Capias	CA	6	▼	-14.3%	-1
	Felony	CF	4	▼	-55.6%	-5
	Motion - Protective Order	MP	4	A	+100.0%	+2
	Violation of Protective Order	PV	4	A	+33.3%	+1
	Protective Order	PC	1	A	_	+1
	Non-Family Abuse Protective Order	AP	0	▼	-100.0%	-1
	Total		188	A	1.6%	+3
Juvenile	Custody Visitation	CV	91	▼	-15.7%	-17
Juvernie	Misdemeanor	DM	61	A	+110.3%	+32
	Abuse and Neglect	AN	16	A	+1,500.0%	+15
	Traffic	Т	11	A	+57.1%	+4
	Truancy	TR	5	\Leftrightarrow		-
	Civil Violation	CI	3	A	-	+3
	Felony	DF	3	\leftrightarrow		-
	Motion - Protective Order	MP	3	A	-	+3
	Status	ST	3	▼	-50.0%	-3
	Temporary Detention Order	TD	3	A	+200.0%	+2
	Child In Need of Services	CS	2	▼	-33.3%	-1
	Foster Care Review	FC	2	A	+100.0%	+1
	Special Immigrant Juvenile Status	SI	2	A	-	+2
	Capias	CA	1	\leftrightarrow		-
	Initial Foster Care	IF	1	A	-	+1
	Permanency Planning	PH	1	▼	-75.0%	-3
	Relief of Custody	CR	1	A	-	+1
	Entrustment	ET	0	▼	-100.0%	-5
	Family Abuse - Protective Order	FP	0	▼	-100.0%	-1
	Non-Family Abuse Protective Order	AP	0	▼	-100.0%	-4
	Paternity	PT	0	▼	-100.0%	-4
	Show Cause	SC	0	▼	-100.0%	-2
	Terminate Parental Rights	TP	0	▼	-100.0%	-3
	Voluntary Continuing Services and Supp	ort Agreen VA	0	▼	-100.0%	-1
	Total		209	A	10.6%	+20
	GRAND TOTAL		397	A	6.1%	+23

Category	Summary	Change	% Change	Absolute Change
Adult Criminal	81	A	-5.8%	-5
Child Dependency	21	A	+40.0%	+6
Child in Need of Services/Supervision	7	▼	-12.5%	-1
Custody and Visitation	91	▼	-18.8%	-21
Delinquency	65	A	+85.7%	+30
Juvenile Miscellaneous	3	▼	-50.0%	-3

^{*} Compared to same time period as previous year

^{**} Case Type Categories are defined in the 2017 Virginia Judicial Workload Assessment

The data reported reflect the case management system. The case types reported may not necessitate judicial involvement.

January 2025 thru June 2025 Dispositions (Compared to January 2024 thru June 2024)

LunenburgDistrict: 10 FIPS: 111

GRAND TOTAL	397	•	6.1%	+23
Traffic	11	A	+57.1%	+4
Support	50	A	-2.0%	-1
Protective Orders	27	A	-3.6%	-1
Other	36	A	+38.5%	+10
New to Workload Study	5	A	-	+5

The data reported reflect the case management system. The case types reported may not necessitate judicial involvement.


7/16/2025 10:10:52AM

^{*} Compared to same time period as previous year

^{**} Case Type Categories are defined in the 2017 Virginia Judicial Workload Assessment

MecklenburgDistrict: 10 FIPS: 117

January 2025 thru June 2025 Dispositions (Compared to January 2024 thru June 2024)



Dispositions by Division & Code

Division	Case Type Description	Code	Summary	Change	% Change	Absolute Change
Adult	Show Cause	SC	129	A	+40.2%	+37
Addit	Misdemeanor	CM	109	A	+22.5%	+20
	Civil Support	VS	101	▼	-11.4%	-13
	Other	OT	70	▼	-4.1%	-3
	Felony	CF	58	A	+93.3%	+28
	Family Abuse - Protective Order	FP	27	▼	-44.9%	-22
	Capias	CA	17	\leftrightarrow		-
	Remand Support	RS	6	A	+500.0%	+5
	Motion - Protective Order	MP	4	▼	-50.0%	-4
	Non-Family Abuse Protective Order	AP	4	A	+300.0%	+3
	Violation of Protective Order	PV	3	A	+50.0%	+1
	Restricted License for Non-Support	SL	2	A	-	+2
	Protective Order	PC	0	▼	-100.0%	-3
	Violation Family Abuse Protective Order	PS	0	▼	-100.0%	-1
	Total		530	A	10.4%	+50
Juvenile	Custody Visitation	CV	267	A	+11.7%	+28
Juvernie	Misdemeanor	DM	81	A	+5.2%	+4
	Abuse and Neglect	AN	34	A	+466.7%	+28
	Motion - Protective Order	MP	29	▼	-23.7%	-9
	Traffic	T	26	▼	-23.5%	-8
	Paternity	PT	21	▼	-25.0%	-7
	Felony	DF	19		+216.7%	+13
	Foster Care Review	FC	9		+28.6%	+2
	Child In Need of Services	CS	8	A	+14.3%	+1
	Initial Foster Care	IF	8		+166.7%	+5
	Permanency Planning	PH	8	A	+33.3%	+2
	Remand Custody	RC	7	A	+600.0%	+6
	Remand Visitation	RV	7		+600.0%	+6
	Status	ST	6		+100.0%	+3
	Truancy	TR	6		+500.0%	+5
	Terminate Parental Rights	TP	5	A	+25.0%	+1
	Relief of Custody	CR	4	A	-	+4
	Emergency Custody Order	EC	3	\leftrightarrow		-
	Temporary Detention Order	TD	3	A	-	+3
	Non-Family Abuse Protective Order	AP	2		+100.0%	+1
	Civil Violation	CI	0		-100.0%	-1
	Voluntary Continuing Services and Suppor	rt Agreen VA	0	▼	-100.0%	-1
	Total		553	A	18.4%	+86
	GRAND TOTAL		1,083	A	14.4%	+136

Category	Summary	Change	% Change	Absolute Change
Adult Criminal	250	▼	+23.2%	+47
Child Dependency	68	A	+151.9%	+41
Child in Need of Services/Supervision	14	A	+75.0%	+6
Custody and Visitation	288	▼	+7.9%	+21
Delinquency	100	A	+20.5%	+17

^{*} Compared to same time period as previous year

^{**} Case Type Categories are defined in the 2017 Virginia Judicial Workload Assessment

The data reported reflect the case management system. The case types reported may not necessitate judicial involvement.

CPSS - JCMS CASELOAD STATISTICS OF THE JUVENILE & DOMESTIC RELATIONS DISTRICT COURT

January 2025 thru June 2025 Dispositions (Compared to January 2024 thru June 2024)

MecklenburgDistrict: 10 FIPS: 117

Juvenile Miscellaneous	6	A	+100.0%	+3
New to Workload Study	0	▼	-100.0%	-1
Other	96	A	+21.5%	+17
Protective Orders	66	A	-32.0%	-31
Support	169	A	+16.6%	+24
Traffic	26	▼	-23.5%	-8
GRAND TOTAL	1,083	A	14.4%	+136

7/16/2025 10:10:52AM


^{*} Compared to same time period as previous year

^{**} Case Type Categories are defined in the 2017 Virginia Judicial Workload Assessment

Prince Edward

January 2025 thru June 2025 Dispositions (Compared to January 2024 thru June 2024)

District: 10 FIPS: 147



Dispositions by Division & Code

Division	Case Type Description	Code	Summary	Change	% Change	Absolute Change
Adult	Show Cause	SC	64	A	+60.0%	+24
Addit	Civil Support	VS	58	▼	-24.7%	-19
	Other	ОТ	49	A	+8.9%	+4
	Misdemeanor	CM	46	A	+2.2%	+1
	Family Abuse - Protective Order	FP	25	▼	-10.7%	-3
	Felony	CF	21	A	+31.3%	+5
	Capias	CA	11	▼	-35.3%	-6
	Motion - Protective Order	MP	1	▼	-66.7%	-2
	Restricted License for Non-Support	SL	1	A	-	+1
	Non-Family Abuse Protective Order	AP	0	▼	-100.0%	-2
	Protective Order	PC	0	▼	-100.0%	-1
	Total		276	A	0.7%	+2
Juvenile	Custody Visitation	CV	151	▼	-10.7%	-18
Javenne	Traffic	Т	25	A	+38.9%	+7
	Felony	DF	21	A	+133.3%	+12
	Misdemeanor	DM	17	▼	-19.0%	-4
	Abuse and Neglect	AN	5	A	+25.0%	+1
	Motion - Protective Order	MP	5	▼	-16.7%	-1
	Paternity	PT	4	▼	-42.9%	-3
	Non-Family Abuse Protective Order	AP	3	A	+50.0%	+1
	Temporary Detention Order	TD	3	▼	-25.0%	-1
	Child In Need of Services	CS	2	▼	-66.7%	-4
	Emergency Custody Order	EC	2	\leftrightarrow		-
	Relief of Custody	CR	2	A	-	+2
	Show Cause	SC	2	A	+100.0%	+1
	Capias	CA	1	▼	-66.7%	-2
	Civil Violation	CI	1	\leftrightarrow		-
	Remand Custody	RC	1	\Leftrightarrow		-
	Remand Visitation	RV	1	A	-	+1
	Status	ST	1	A		-
	Foster Care Review	FC	0	▼	-100.0%	-1
	Permanency Planning	PH	0	▼	-100.0%	-1
	Truancy	TR	0	▼	-100.0%	-2
	Total		247	▼	-4.6%	-12
	GRAND TOTAL		523	▼	-1.9%	-10

Dispositions by Major Case Category**

Category	Summary	Change	% Change	Absolute Change
Adult Criminal	103	•	+8.4%	+8
Child Dependency	7	A	+16.7%	+1
Child in Need of Services/Supervision	2	▼	-75.0%	-6
Custody and Visitation	155	▼	-11.9%	-21
Delinquency	41	A	+20.6%	+7
Juvenile Miscellaneous	1	A		0
New to Workload Study	1	\Leftrightarrow		0
Other	56	A	+7.7%	+4

^{*} Compared to same time period as previous year

^{**} Case Type Categories are defined in the 2017 Virginia Judicial Workload Assessment

The data reported reflect the case management system. The case types reported may not necessitate judicial involvement.

CPSS - JCMS CASELOAD STATISTICS OF THE JUVENILE & DOMESTIC RELATIONS DISTRICT COURT

January 2025 thru June 2025 Dispositions (Compared to January 2024 thru June 2024)

Prince Edward
District: 10 FIPS: 147

GRAND TOTAL	523	▼	-1.9%	-10
Traffic	25	A	+38.9%	+7
Support	98	A	-3.0%	-3
Protective Orders	34	•	-17.1%	-7

^{*} Compared to same time period as previous year

^{**} Case Type Categories are defined in the 2017 Virginia Judicial Workload Assessment

January 2025 thru June 2025 Dispositions (Compared to January 2024 thru June 2024)

Amelia District: 11 FIPS: 007

2025 Overall GRAND TOTAL Distribution of Caseload Change* Percentage (%) of Caseload <u>2024</u> 56.2% 2025 +88 52% Adult Adult +29 52.2% **508** 265 12.3% 21.0% 48% 32.1% ▲ +59 Juvenile 243 Juvenile 43.8% 47.8% **GRAND TOTAL GRAND TOTAL** 2025 **508** 100% 21.0% 🔺 +88 100% 100% 2024

Dispositions by Division & Code

Division	Case Type Description	Code	Summary	Change	% Change	Absolute Change
عاديات	Show Cause	SC	61	A	+32.6%	+15
Adult	Civil Support	VS	54	A	+5.9%	+3
	Misdemeanor	CM	45	▼	-23.7%	-14
	Other	ОТ	40	\leftrightarrow		-
	Capias	CA	23	A	+43.8%	+7
	Family Abuse - Protective Order	FP	18	A	+80.0%	+8
	Felony	CF	14	A	+55.6%	+5
	Motion - Protective Order	MP	4	A	+100.0%	+2
	Non-Family Abuse Protective Order	AP	4	A	+300.0%	+3
	Remand Support	RS	1	▼	-50.0%	-1
	Restricted License for Non-Support	SL	1	A	-	+1
	Total		265	A	12.3%	+29
Juvenile	Custody Visitation	CV	114	A	+12.9%	+13
Juvenne	Show Cause	SC	74	A	+111.4%	+39
	Misdemeanor	DM	18	A	+63.6%	+7
	Truancy	TR	11	▼	-15.4%	-2
	Remand Custody	RC	5	A	+150.0%	+3
	Abuse and Neglect	AN	4	A	-	+4
	Felony	DF	4	A	+100.0%	+2
	Non-Family Abuse Protective Order	AP	3	A	+50.0%	+1
	Special Immigrant Juvenile Status	SI	2	\leftrightarrow		-
	Traffic	T	2	▼	-60.0%	-3
	Voluntary Continuing Services and Supp	ort Agreen VA	2	A	+100.0%	+1
	Child In Need of Services	CS	1	\leftrightarrow		-
	Other	OT	1	A	-	+1
	Paternity	PT	1	A	-	+1
	Permanency Planning	PH	11	\leftrightarrow		-
	Foster Care Review	FC	0	▼	-100.0%	-1
	Initial Foster Care	IF	0	▼	-100.0%	-1
	Temporary Detention Order	TD	0	V	-100.0%	-2
	Terminate Parental Rights	TP	0	▼	-100.0%	-4
	Total		243	A	32.1%	+59
	GRAND TOTAL		508	A	21.0%	+88

Dispositions by Major Case Category**

Category	Summary	Change	% Change	Absolute Change
Adult Criminal	106	A	-13.8%	-17
Child Dependency	7	A	-12.5%	-1
Child in Need of Services/Supervision	12	▼	-14.3%	-2
Custody and Visitation	115	A	+13.9%	+14
Delinquency	96	A	+100.0%	+48
New to Workload Study	2	\leftrightarrow		0
Other	47	A	+2.2%	+1
Protective Orders	29	A	+93.3%	+14
Support	92	A	+58.6%	+34
Traffic	2	_	60.0%	2

^{*} Compared to same time period as previous year

^{**} Case Type Categories are defined in the 2017 Virginia Judicial Workload Assessment

The data reported reflect the case management system. The case types reported may not necessitate judicial involvement.

January 2025 thru June 2025 Dispositions (Compared to January 2024 thru June 2024)


Amelia
District: 11 FIPS: 007

GRAND TOTAL 508 ▲ 21.0% +88

Dinwiddie

January 2025 thru June 2025 Dispositions (Compared to January 2024 thru June 2024)

District: 11 FIPS: 053



Dispositions by Division & Code

Division	Case Type Description	Code	Summary	Change	% Change	Absolute Change
Adult	Show Cause	SC	136	A	+83.8%	+62
	Misdemeanor	CM	120	A	+11.1%	+12
	Civil Support	VS	112	A	+19.1%	+18
	Other	OT	94	_	-5.1%	-5
	Felony	CF	44	▼	-30.2%	-19
	Capias	CA	41	A	+17.1%	+6
	Family Abuse - Protective Order	FP	33	A	+26.9%	+7
	Motion - Protective Order	MP	1	▼	-66.7%	-2
	Criminal Support	CS	0	▼	-100.0%	-1
	Non-Family Abuse Protective Order	AP	0	▼	-100.0%	-1
	Total		581	A	15.3%	+77
Juvenile	Custody Visitation	CV	264	▼	-11.4%	-34
Juvernie	Traffic	Т	57	A	+32.6%	+14
	Misdemeanor	DM	52	A	+18.2%	+8
	Abuse and Neglect	AN	15	▼	-16.7%	-3
	Permanency Planning	PH	15	A	+66.7%	+6
	Foster Care Review	FC	11	▼	-15.4%	-2
	Paternity	PT	6	A	+20.0%	+1
	Show Cause	SC	6	A	+100.0%	+3
	Child In Need of Services	CS	5	A	+25.0%	+1
	Felony	DF	5	▼	-77.3%	-17
	Temporary Detention Order	TD	3	\leftrightarrow		-
	Initial Foster Care	IF	2	▼	-75.0%	-6
	Other	OT	2	▼	-50.0%	-2
	Relief of Custody	CR	1	A	-	+1
	Terminate Parental Rights	TP	1	▼	-87.5%	-7
	Truancy	TR	1	\leftrightarrow		-
	Capias	CA	0	▼	-100.0%	-2
	Civil Violation	CI	0	▼	-100.0%	-1
	Emergency Custody Order	EC	0	▼	-100.0%	-4
	Non-Family Abuse Protective Order	AP	0	▼	-100.0%	-1
	Voluntary Continuing Services and Supp	oort Agreen VA	0	▼	-100.0%	-1
	Total			▼	-9.3%	-46
GRAND TOTAL			1,027	A	3.1%	+31

Summary	Change	% Change	Absolute Change
287	A	+20.1%	+48
45	A	-21.1%	-12
6	A	+20.0%	+1
270	_	-10.9%	-33
63	▼	-11.3%	-8
0	▼	-100.0%	-1
99	_	-10.0%	-11
34	▼	+9.7%	+3
166	▼	+22.1%	+30
	287 45 6 270 63 0 99	287	287

^{*} Compared to same time period as previous year

^{**} Case Type Categories are defined in the 2017 Virginia Judicial Workload Assessment

The data reported reflect the case management system. The case types reported may not necessitate judicial involvement.

January 2025 thru June 2025 Dispositions (Compared to January 2024 thru June 2024)

DinwiddieDistrict: 11 FIPS: 053


Traffic	57	A	+32.6%	+14
GRAND TOTAL	1,027	A	3.1%	+31

^{*} Compared to same time period as previous year

^{**} Case Type Categories are defined in the 2017 Virginia Judicial Workload Assessment

January 2025 thru June 2025 Dispositions (Compared to January 2024 thru June 2024)

Nottoway
District: 11 FIPS: 135



Dispositions by Division & Code

Division	Case Type Description	Code	Summary	Change	% Change	Absolute Change
Adult	Misdemeanor	CM	73	A	+82.5%	+33
	Other	ОТ	49	A	+6.5%	+3
	Show Cause	SC	48	A	+2.1%	+1
	Civil Support	VS	43	A	+10.3%	+4
	Capias	CA	31	A	+55.0%	+11
	Family Abuse - Protective Order	FP	15	A	+50.0%	+5
	Felony	CF	12	▼	-7.7%	-1
	Motion - Protective Order	MP	4	▼	-33.3%	-2
	Violation of Protective Order	PV	4	A	+33.3%	+1
	Protective Order	PC	2	A	+100.0%	+1
	Non-Family Abuse Protective Order	AP	0	▼	-100.0%	-2
	Total		281	A	23.8%	+54
Juvenile	Custody Visitation	CV	147	A	+37.4%	+40
Juvernie	Show Cause	SC	36	A	+200.0%	+24
	Misdemeanor	DM	19	A	+11.8%	+2
	Traffic	T	11	A	+37.5%	+3
	Abuse and Neglect	AN	9	▼	-30.8%	-4
	Truancy	TR	8	▼	-11.1%	-1
	Felony	DF	7	▼	-12.5%	-1
	Status	ST	4	\leftrightarrow	+33.3%	+1
	Child In Need of Services	CS	2	A	+100.0%	+1
	Initial Foster Care	IF	2	A	+100.0%	+1
	Paternity	PT	2	▼	-33.3%	-1
	Non-Family Abuse Protective Order	AP	1	\leftrightarrow		-
	Special Immigrant Juvenile Status	SI	1	A	-	+1
	Temporary Detention Order	TD	1	▼	-50.0%	-1
	Voluntary Continuing Services and Suppor	rt Agreen VA	1	▼	-66.7%	-2
	Civil Violation	CI	0	▼	-100.0%	-4
	Motion - Protective Order	MP	0	▼	-100.0%	-5
	Other	OT	0	▼	-100.0%	-1
	Terminate Parental Rights	TP	0	▼	-100.0%	-1
	Total		251	A	26.1%	+52
GRAND TOTAL			532	A	24.9%	+106

Category	Summary	Change	% Change	Absolute Change
Adult Criminal	130	A	+25.0%	+26
Child Dependency	12	▼	-33.3%	-6
Child in Need of Services/Supervision	10			0
Custody and Visitation	149	A	+35.5%	+39
Delinquency	62	A	+67.6%	+25
Juvenile Miscellaneous	4	\leftrightarrow	+33.3%	+1
New to Workload Study	1	A	-75.0%	-3
Other	50	A	+2.0%	+1
Protective Orders	20	▼	-16.7%	-4
Support	83	A	+40.7%	+24

^{*} Compared to same time period as previous year

^{**} Case Type Categories are defined in the 2017 Virginia Judicial Workload Assessment

The data reported reflect the case management system. The case types reported may not necessitate judicial involvement.

January 2025 thru June 2025 Dispositions (Compared to January 2024 thru June 2024)

Nottoway District: 11 FIPS: 135

 Traffic
 11
 ▲ +37.5%
 +3


 GRAND TOTAL
 532
 ▲ 24.9%
 +106

^{*} Compared to same time period as previous year

^{**} Case Type Categories are defined in the 2017 Virginia Judicial Workload Assessment

PetersburgDistrict: 11 FIPS: 730

January 2025 thru June 2025 Dispositions (Compared to January 2024 thru June 2024)



Dispositions by Division & Code

Division	Case Type Description	Code	Summary	Change	% Change	Absolute Change
Adult	Misdemeanor	CM	321	A	+9.2%	+27
Addit	Civil Support	VS	208	A	+24.6%	+41
	Other	ОТ	174	▼	-44.6%	-140
	Capias	CA	127	A	+41.1%	+37
	Show Cause	SC	113	▼	-17.5%	-24
	Felony	CF	85	A	+28.8%	+19
	Family Abuse - Protective Order	FP	62	A	+3.3%	+2
	Bond Forfeiture	BF	4	A	+33.3%	+1
	Motion - Protective Order	MP	3	▼	-50.0%	-3
	Non-Family Abuse Protective Order	AP	3	A	+200.0%	+2
	Restricted License for Non-Support	SL	2	A	-	+2
	Violation of Protective Order	PV	1	▼	-80.0%	-4
	Protective Order	PC	0	▼	-100.0%	-1
	Total	-	1,103	▼	-3.6%	-41
Juvenile	Custody Visitation	CV	337	A	+8.7%	+27
Javenne	Mental Commitment	MC	69	▼	-4.2%	-3
	Misdemeanor	DM	42	▼	-16.0%	-8
	Felony	DF	39	A	+2.6%	+1
	Traffic	Т	19	A	+137.5%	+11
	Abuse and Neglect	AN	15	A	+114.3%	+8
	Truancy	TR	13	▼	-7.1%	-1
	Paternity	PT	12	A	+9.1%	+1
	Foster Care Review	FC	10	A	+233.3%	+7
	Initial Foster Care	IF	9	A	+50.0%	+3
	Permanency Planning	PH	8	▼	-50.0%	-8
	Temporary Detention Order	TD	8	A	+14.3%	+1
	Non-Family Abuse Protective Order	AP	5	A	-	+5
	Show Cause	SC	5	▼	-66.7%	-10
	Terminate Parental Rights	TP	4	A	+100.0%	+2
	Emergency Custody Order	EC	3	▼	-50.0%	-3
	Child In Need of Services	CS	2	▼	-33.3%	-1
	Emancipation	EP	1	\leftrightarrow		-
	Special Immigrant Juvenile Status	SI	1	▼	-75.0%	-3
	Status	ST	1	▼	-75.0%	-3
	Voluntary Continuing Services and Suppor	t Agreen VA	1	▼	-50.0%	-1
	Family Abuse - Protective Order	FP	0	▼	-100.0%	-1
	Other	ОТ	Ŏ	V	-100.0%	-4
	Total		604	A	3.4%	+20
	GRAND TOTAL		1,707	▼	-1.2%	-21

Category	Summary	Change	% Change	Absolute Change
Adult Criminal	570	▼	+13.8%	+69
Child Dependency	47	A	+30.6%	+11
Child in Need of Services/Supervision	15	▼	-16.7%	-3
Custody and Visitation	349	A	+8.7%	+28
Delinquency	86	▼	-15.7%	-16

^{*} Compared to same time period as previous year

^{**} Case Type Categories are defined in the 2017 Virginia Judicial Workload Assessment

The data reported reflect the case management system. The case types reported may not necessitate judicial involvement.

CPSS - JCMS CASELOAD STATISTICS OF THE JUVENILE & DOMESTIC RELATIONS DISTRICT COURTS
January 2025 thru June 2025 Dispositions (Compared to January 2024 thru June 2024)

Pet	ersburg
District: 11	FIPS: 730

Juvenile Miscellaneous	2	▼	-60.0%	-3
New to Workload Study	1	▼	-75.0%	-3
Other	254	▼	-37.0%	-149
Protective Orders	73	A	+7.4%	+5
Support	291	A	+11.1%	+29
Traffic	19	A	+137.5%	+11
GRAND TOTAL	1,707	▼	-1.2%	-21


** Case Type Categories are defined in the 2017 Virginia Judicial Workload Assessment

7/16/2025 10:10:52AM

Powhatan

January 2025 thru June 2025 Dispositions (Compared to January 2024 thru June 2024)

District: 11 FIPS: 145



Dispositions by Division & Code

Division	Case Type Description	Code	Summary	Change	% Change	Absolute Change
Adult	Misdemeanor	CM	55	▼	-17.9%	-12
Aduit	Civil Support	VS	52	▼	-17.5%	-11
	Show Cause	SC	44	▼	-42.9%	-33
	Other	OT	36	▼	-10.0%	-4
	Family Abuse - Protective Order	FP	24	A	+26.3%	+5
	Felony	CF	18	▼	-5.3%	-1
	Capias	CA	17	▼	-10.5%	-2
	Motion - Protective Order	MP	4	▼	-20.0%	-1
	Non-Family Abuse Protective Order	AP	1	\leftrightarrow		-
	Remand Support	RS	0	▼	-100.0%	-8
	Violation of Protective Order	PV	0	▼	-100.0%	-1
	Total		251	▼	-21.3%	-68
Juvenile	Custody Visitation	CV	114	▼	-27.8%	-44
Javenne	Misdemeanor	DM	27	A	+92.9%	+13
	Felony	DF	16	A	+60.0%	+6
	Show Cause	SC	13	A	+550.0%	+11
	Traffic	T	13	A	+44.4%	+4
	Abuse and Neglect	AN	6	A	+50.0%	+2
	Initial Foster Care	IF	6	A	+500.0%	+5
	Foster Care Review	FC	5	A	+150.0%	+3
	Non-Family Abuse Protective Order	AP	4	A	-	+4
	Child In Need of Services	CS	3	▼	-25.0%	-1
	Truancy	TR	3	A	+50.0%	+1
	Voluntary Continuing Services and Supp	ort Agreen VA	3	A	-	+3
	Civil Violation	CI	2	A	+100.0%	+1
	Permanency Planning	PH	2	▼	-33.3%	-1
	Emergency Custody Order	EC	1	A	-	+1
	Other	OT	1	\leftrightarrow		-
	Paternity	PT	1	A	-	+1
	Temporary Detention Order	TD	1	A	-	+1
	Remand Custody	RC	0	▼	-100.0%	-5
	Remand Visitation	RV	0	▼	-100.0%	-5
	Status	ST	0	▼	-100.0%	-1
	Total		221	▼	-0.5%	-1
	GRAND TOTAL		472	▼	-12.8%	-69

Summary	Change	% Change	Absolute Change
101	▼	-33.1%	-50
22	A	+120.0%	+12
6	A		0
115	A	-27.2%	-43
56	A	+115.4%	+30
0	▼	-100.0%	-1
2	A	+100.0%	+1
39	A	-33.9%	-20
	101 22 6 115 56 0	101 V 22	101 ▼ -33.1% 22 ▲ +120.0% 6 ▲ 115 ▲ -27.2% 56 ▲ +115.4% 0 ▼ -100.0% 2 ▲ +100.0%

^{*} Compared to same time period as previous year

^{**} Case Type Categories are defined in the 2017 Virginia Judicial Workload Assessment

The data reported reflect the case management system. The case types reported may not necessitate judicial involvement.

CPSS - JC	MS CASELOAD	STATISTICS OF TH	E JUVENILE & DOMESTIC REL	ATIONS DISTRICT COURTS
-----------	-------------	------------------	---------------------------	------------------------

January 2025 thru June 2025 Dispositions (Compared to January 2024 thru June 2024)

Powhatan

District: 11 FIPS: 145

Protective Orders	33	A	+32.0%	+8
Support	85	▼	-10.5%	-10
Traffic	13	A	+44.4%	+4
GRAND TOTAL	472	▼	-12.8%	-69

7/16/2025 10:10:52AM

^{*} Compared to same time period as previous year

^{**} Case Type Categories are defined in the 2017 Virginia Judicial Workload Assessment

Chesterfield

January 2025 thru June 2025 Dispositions (Compared to January 2024 thru June 2024)

District: 12 FIPS: 041



Dispositions by Division & Code

Division	Case Type Description	Code	Summary	Change	% Change	Absolute Change
Adult	Civil Support	VS	1,146	▼	-3.2%	-38
Adult	Misdemeanor	CM	1,067	▼	-5.7%	-64
	Show Cause	SC	1,053	A	+8.6%	+83
	Other	OT	618	A	-25.8%	-215
	Family Abuse - Protective Order	FP	439	A	+6.3%	+26
	Capias	CA	360	A	+29.0%	+81
	Felony	CF	278	▼	-12.9%	-41
	Motion - Protective Order	MP	69	A	+27.8%	+15
	Remand Support	RS	55	▼	-36.8%	-32
	Violation of Protective Order	PV	33	A	+10.0%	+3
	Non-Family Abuse Protective Order	AP	26	A	+52.9%	+9
	Restricted License for Non-Support	SL	5	A	-	+5
	Bond Forfeiture	BF	1	A	-	+1
	Return of Desposit (Bondsman)	RD	0	▼	-100.0%	-1
	Temporary Detention Order	TD	0	▼	-100.0%	-1
	Total	-	5,150	▼	-3.2%	-169
Juvenile	Custody Visitation	CV	2,843	▼	-2.1%	-60
Juvenne	Misdemeanor	DM	602	▼	-22.1%	-171
	Traffic	T	272	A	+3.8%	+10
	Felony	DF	183	▼	-28.0%	-71
	Remand Custody	RC	112	▼	-13.2%	-17
	Remand Visitation	RV	110	▼	-13.4%	-17
	Special Immigrant Juvenile Status	SI	82	▼	-6.8%	-6
	Status	ST	37	▼	-53.2%	-42
	Permanency Planning	PH	34	A	+25.9%	+7
	Paternity	PT	33	▼	-17.5%	-7
	Foster Care Review	FC	31	A	+24.0%	+6
	Child In Need of Services	CS	30	A	+57.9%	+11
	Non-Family Abuse Protective Order	AP	22	A	+22.2%	+4
	Temporary Detention Order	TD	22	A	+29.4%	+5
	Terminate Parental Rights	TP	21	▼	-8.7%	-2
	Initial Foster Care	IF	15	▼	-6.3%	-1
	Truancy	TR	15	▼	-21.1%	-4
	Abuse and Neglect	AN	10	▼	-61.5%	-16
	Show Cause	SC	9	A	-10.0%	-1
	Relief of Custody	CR	8	A	+60.0%	+3
	Family Abuse - Protective Order	FP	7	A	+600.0%	+6
	Emergency Custody Order	EC	6	▼	-53.8%	-7
	Voluntary Continuing Services and Support A	Agreen VA	6	\Leftrightarrow		-
	Motion - Protective Order	MP	4	▼	-42.9%	-3
	Juvenile Support	JS	1	A	-	+1
	Capias	CA	0	▼	-100.0%	-1
	Civil Violation	CI	0	▼	-100.0%	-9
	Total		4,515	▼	-7.8%	-382
	GRAND TOTAL		9,665	▼	-5.4%	-551

^{*} Compared to same time period as previous year

^{**} Case Type Categories are defined in the 2017 Virginia Judicial Workload Assessment

The data reported reflect the case management system. The case types reported may not necessitate judicial involvement.

January 2025 thru June 2025 Dispositions (Compared to January 2024 thru June 2024)

ChesterfieldDistrict: 12 FIPS: 041

Dispositions by Major Case Category**				
Category	Summary	Change	% Change	Absolute Change
Adult Criminal	2,288	A	-1.8%	-43
Child Dependency	125	A	-2.3%	-3
Child in Need of Services/Supervision	46	A	+21.1%	+8
Custody and Visitation	2,876	▼	-2.3%	-67
Delinquency	793	▼	-23.6%	-245
Juvenile Miscellaneous	37	▼	-53.2%	-42
New to Workload Study	82	▼	-15.5%	-15
Other	923	▼	-23.6%	-285
Protective Orders	567	A	+11.2%	+57
Support	1,656	A	+4.7%	+74
Traffic	272	A	+3.8%	+10
GRAND TOTAL	9,665	▼	-5.4%	-551

^{*} Compared to same time period as previous year

^{**} Case Type Categories are defined in the 2017 Virginia Judicial Workload Assessment

January 2025 thru June 2025 Dispositions (Compared to January 2024 thru June 2024)

Colonial Heights
District: 12 FIPS: 570



Dispositions by Division & Code

Division	Case Type Description	Code	Summary	Change	% Change	Absolute Change
A -114	Misdemeanor	CM	98	A	+28.9%	+22
Adult	Show Cause	SC	73	<u> </u>	+4.3%	+3
	Civil Support	VS	62	▼	-19.5%	-15
	Other	OT	59	▼	-19.2%	-14
	Capias	CA	51	A	+37.8%	+14
	Felony	CF	46	A	+53.3%	+16
	Family Abuse - Protective Order	FP	30	▼	-33.3%	-15
	Motion - Protective Order	MP	8	A	+100.0%	+4
	Non-Family Abuse Protective Order	AP	5	A	-	+5
	Emergency Custody Order	EC	3	A	-	+3
	Total	-	435	A	5.6%	+23
Juvenile	Custody Visitation	CV	190	▼	-13.6%	-30
Juvenne	Misdemeanor	DM	46	▼	-31.3%	-21
	Felony	DF	18	A	+38.5%	+5
	Initial Foster Care	IF	10	A	-	+10
	Status	ST	10	A	-28.6%	-4
	Traffic	T	9	▼	-25.0%	-3
	Foster Care Review	FC	8	A	+14.3%	+1
	Show Cause	SC	6	A	+200.0%	+4
	Permanency Planning	PH	5	A	+25.0%	+1
	Child In Need of Services	CS	4	A	+33.3%	+1
	Remand Custody	RC	4	A	-	+4
	Remand Visitation	RV	4	A	-	+4
	Abuse and Neglect	AN	3	▼	-40.0%	-2
	Relief of Custody	CR	3	A	-	+3
	Truancy	TR	3	▼	-57.1%	-4
	Emergency Custody Order	EC	2	\leftrightarrow		-
	Non-Family Abuse Protective Order	AP	2	\leftrightarrow		-
	Temporary Detention Order	TD	2	▼	-33.3%	-1
	Paternity	PT	11	\leftrightarrow		-
	Special Immigrant Juvenile Status	SI	1	A	-	+1
	Capias	CA	0	▼	-100.0%	-1
	Terminate Parental Rights	TP	0		-100.0%	3-
	Total		331	▼	-10.8%	-40
	GRAND TOTAL		766	▼	-2.2%	-17

Category	Summary	Change	% Change	Absolute Change
Adult Criminal	225	A	+30.8%	+53
Child Dependency	29	A	+20.8%	+5
Child in Need of Services/Supervision	12	A	+20.0%	+2
Custody and Visitation	191	▼	-13.6%	-30
Delinquency	65	▼	-21.7%	-18
Juvenile Miscellaneous	10	A	-28.6%	-4
New to Workload Study	1	A	-	+1
Other	74		-5.1%	-4

^{*} Compared to same time period as previous year

^{**} Case Type Categories are defined in the 2017 Virginia Judicial Workload Assessment

The data reported reflect the case management system. The case types reported may not necessitate judicial involvement.

CPSS - JCMS CASELOAD STATISTICS OF THE JUVENILE & DON January 2025 thru June 2025 Dispositions (Compared to January 2		CT COURTS	Colonial District: 12	
Protective Orders	45	A	-11.8%	-6
Support	105	A	-11.0%	-13
Traffic	9	▼	-25.0%	-3
GRAND TOTAL	766	▼	-2.2%	-17

The data reported reflect the case management system. The case types reported may not necessitate judicial involvement.


7/16/2025 10:10:52AM Source: SCV-SQL-Information

^{**} Case Type Categories are defined in the 2017 Virginia Judicial Workload Assessment * Compared to same time period as previous year

Richmond

January 2025 thru June 2025 Dispositions (Compared to January 2024 thru June 2024)

District: 13 FIPS: 760



Dispositions by Division & Code

Division	Case Type Description	Code	Summary	Change	% Change	Absolute Change
Adult	Misdemeanor	CM	831	A	+10.1%	+76
Adult	Show Cause	SC	793	A	+4.6%	+35
	Other	ОТ	772	▼	-7.0%	-58
	Capias	CA	566	A	+36.4%	+151
	Civil Support	VS	464	▼	-15.0%	-82
	Family Abuse - Protective Order	FP	290	A	+7.0%	+19
	Felony	CF	253	A	+23.4%	+48
	Motion - Protective Order	MP	12	A	+71.4%	+5
	Non-Family Abuse Protective Order	AP	6	▼	-53.8%	-7
	Violation of Protective Order	PV	5	A	+66.7%	+2
	Restricted License for Non-Support	SL	2	▼	-33.3%	-1
	Remand Support	RS	1	<u> </u>	-75.0%	-3
	Criminal Support	CS	0		-100.0%	-1
	Total		3,995		4.8%	+184
Juvenile	Custody Visitation	CV	1,602	▼	-11.2%	-202
	Misdemeanor	DM	304	A	+8.2%	+23
	Felony	DF	148	▼	-16.4%	-29
	Paternity	PT	128	▼	-10.5%	-15
	Foster Care Review	FC	122	A	+27.1%	+26
	Permanency Planning	PH	115	▼	-1.7%	-2
	Special Immigrant Juvenile Status	SI	88	A	+49.2%	+29
	Traffic	Т	55	▼	-15.4%	-10
	Initial Foster Care	IF	41	▼	-25.5%	-14
	Terminate Parental Rights	TP	40	A	+66.7%	+16
	Abuse and Neglect	AN	38	▼	-53.1%	-43
	Temporary Detention Order	TD	31	▼	-11.4%	-4
	Show Cause	SC	25	A	+56.3%	+9
	Truancy	TR	20	A	+25.0%	+4
	Status	ST	19	<u> </u>	-13.6%	-3
	Mental Commitment	MC	14	▼	-46.2%	-12
	Voluntary Continuing Services and Suppor	_	9	▼	-10.0%	-1
	Non-Family Abuse Protective Order	AP	8	\leftrightarrow		-
	Child In Need of Services	CS	6	▼	-57.1%	-8
	Relief of Custody	CR	5	A	+25.0%	+1
	Family Abuse - Protective Order	FP	2	•	-33.3%	-1
	Motion - Protective Order	MP	1	A	-	+1
	Other	ОТ	1	▼	-83.3%	-5
	Protective Order	PC	1	A	_	+1
	Civil Violation	CI	0	▼	-100.0%	-2
	Emergency Custody Order	EC	0	▼	-100.0%	-3
	Juvenile Support	JS	0	▼	-100.0%	-2
	Qualified Residential Treatment	QR	0	V	-100.0%	-1
	Remand Custody	RC	0	▼	-100.0%	-11
	Remand Visitation	RV	0		-100.0%	-11
	Total		2,823	▼	-8.7%	-269
	GRAND TOTAL		6,818	▼	-1.2%	-85

^{*} Compared to same time period as previous year

^{**} Case Type Categories are defined in the 2017 Virginia Judicial Workload Assessment

January 2025 thru June 2025 Dispositions (Compared to January 2024 thru June 2024)

RichmondDistrict: 13 FIPS: 760

Dispositions by Major Case Category**				
Category	Summary	Change	% Change	Absolute Change
Adult Criminal	1,719	A	+7.4%	+119
Child Dependency	370	▼	-4.6%	-18
Child in Need of Services/Supervision	27	A	-10.0%	-3
Custody and Visitation	1,730	▼	-11.1%	-217
Delinquency	477	A	+0.6%	+3
Juvenile Miscellaneous	19	▼	-24.0%	-6
New to Workload Study	88	▼	+44.3%	+27
Other	819	▼	-11.3%	-104
Protective Orders	319	A	+5.6%	+17
Support	1,195	▼	+9.8%	+107
Traffic	55	▼	-15.4%	-10
GRAND TOTAL	6.818	▼	-1.2%	-85

^{*} Compared to same time period as previous year

^{**} Case Type Categories are defined in the 2017 Virginia Judicial Workload Assessment

January 2025 thru June 2025 Dispositions (Compared to January 2024 thru June 2024)

Henrico
District: 14 FIPS: 087



Dispositions by Division & Code

Division	Case Type Description	Code	Summary	Change	% Change	Absolute Change
Adult	Show Cause	SC	1,074	A	+7.5%	+7
Addit	Misdemeanor	CM	870	A	+10.3%	+8
	Civil Support	VS	788	▼	-22.2%	-22
	Capias	CA	617	A	+17.5%	+92
	Other	OT	494	▼	-18.8%	-114
	Family Abuse - Protective Order	FP	335	A	+1.8%	+ (
	Felony	CF	321	▼	-8.8%	-3
	Motion - Protective Order	MP	63	A	+23.5%	+12
	Violation of Protective Order	PV	23	A	+21.1%	+-
	Non-Family Abuse Protective Order	AP	16	A	+45.5%	+
	Remand Support	RS	15	▼	-66.7%	-30
	Restricted License for Non-Support	SL	9	\Leftrightarrow		
	Protective Order	PC	Ô	▼	-100.0%	
	Total		4,625	▼	-2.7%	-120
Juvenile	Custody Visitation	CV	2,438	▼	-14.5%	-413
Juvernie	Misdemeanor	DM	540	A	+6.9%	+3!
	Traffic	Т	271	▼	-12.0%	-37
	Felony	DF	253	A	+52.4%	+87
	Permanency Planning	PH	92	A	+31.4%	+22
	Show Cause	SC	92	A	+58.6%	+34
	Abuse and Neglect	AN	85	A	+77.1%	+3
	Special Immigrant Juvenile Status	SI	68	A	+7.9%	+!
	Foster Care Review	FC	64	▼	-5.9%	-4
	Paternity	PT	51	▼	-19.0%	-12
	Initial Foster Care	IF	45	V	-4.3%	-1
	Status	ST	39	A	+30.0%	+9
	Child In Need of Services	CS	37	_	+15.6%	+
	Terminate Parental Rights	TP	22	▼	-31.3%	-1(
	Temporary Detention Order	TD	19	▼	-13.6%	-:
	Non-Family Abuse Protective Order	AP	17	<u> </u>	+13.3%	+ 2
	Capias	CA	15		-16.7%	-3
	Remand Visitation	RV	12	▼	-72.1%	-3
	Relief of Custody	CR	11	À	+266.7%	+8
	Remand Custody	RC	11	-	-71.8%	-28
	Motion - Protective Order	MP	9	À	+125.0%	+!
	Truancy	TR	8	A	+300.0%	+(
	Mental Commitment	MC	5	\Leftrightarrow	+300.076	Т,
	Voluntary Continuing Services and Support A			A	+66.7%	+7
	Emergency Custody Order	EC EC	5	-		+ 1
			3	_	+50.0%	
	Other	OT	3		-25.0%	_*
	Family Abuse - Protective Order	FP	2	.	-50.0%	-2
	Child at Risk	RI	1	A	-	+
	Civil Violation	CI	1	↔		
	Entrustment	ET	1	A	-	+
	Violation Family Abuse Protective Order	PS	1	↔		
	Emancipation	EP	0	*	-100.0%	-1
	Total		4,221		-6.4%	-287
	GRAND TOTAL		8,846	▼	-4.5%	-413

^{*} Compared to same time period as previous year

^{**} Case Type Categories are defined in the 2017 Virginia Judicial Workload Assessment

January 2025 thru June 2025 Dispositions (Compared to January 2024 thru June 2024)

Henrico
District: 14 FIPS: 087

Dispositions by Major Case Category**				
Category	Summary	Change	% Change	Absolute Change
Adult Criminal	2,025	▼	+5.1%	+98
Child Dependency	326	A	+20.3%	+55
Child in Need of Services/Supervision	45	A	+32.4%	+11
Custody and Visitation	2,489	▼	-14.6%	-425
Delinquency	901	A	+20.5%	+153
Juvenile Miscellaneous	39	▼	+25.8%	+8
New to Workload Study	69	A	+7.8%	+5
Other	562	▼	-26.8%	-206
Protective Orders	442	A	+6.8%	+28
Support	1,677	A	-5.8%	-103
Traffic	271	▼	-12.0%	-37
GRAND TOTAL	8,846	▼	-4.5%	-413


^{*} Compared to same time period as previous year

^{**} Case Type Categories are defined in the 2017 Virginia Judicial Workload Assessment

Caroline

January 2025 thru June 2025 Dispositions (Compared to January 2024 thru June 2024)

District: 15 FIPS: 033



Dispositions by Division & Code

Division	Case Type Description	Code	Summary	Change	% Change	Absolute Change
Adult	Misdemeanor	CM	149	A	+6.4%	+9
Aduit	Show Cause	SC	133	A	+26.7%	+28
	Civil Support	VS	111	▼	-17.8%	-24
	Other	ОТ	109	A	+28.2%	+24
	Felony	CF	73	A	+49.0%	+24
	Capias	CA	60	A	+87.5%	+28
	Family Abuse - Protective Order	FP	53	▼	-5.4%	-3
	Non-Family Abuse Protective Order	AP	8	A	+60.0%	+3
	Remand Support	RS	3	▼	-40.0%	-2
	Restricted License for Non-Support	SL	3	A	+200.0%	+2
	Violation of Protective Order	PV	3	▼	-25.0%	-1
	Bond Forfeiture	BF	1	A	-	+1
	Motion - Protective Order	MP	1	▼	-85.7%	-6
	Violation Family Abuse Protective Order	PS	0	▼	-100.0%	-1
	Total		707	A	13.1%	+82
Juvenile	Custody Visitation	CV	284	▼	-37.0%	-167
Javenne	Traffic	Т	34	A	+126.7%	+19
	Misdemeanor	DM	32	A	+18.5%	+5
	Paternity	PT	15	A	+150.0%	+9
	Non-Family Abuse Protective Order	AP	14	A	+250.0%	+10
	Felony	DF	13	▼	-18.8%	-3
	Child In Need of Services	CS	10	A	+66.7%	+4
	Truancy	TR	9	A	+125.0%	+5
	Remand Custody	RC	5	A	+150.0%	+3
	Voluntary Continuing Services and Support	-	5	A	+400.0%	+4
	Foster Care Review	FC	4	A	+33.3%	+1
	Temporary Detention Order	TD	4	A	+100.0%	+2
	Civil Violation	CI	3	A	+200.0%	+2
	Remand Visitation	RV	3	A	+50.0%	+1
	Show Cause	SC	3	<u> </u>	-25.0%	-1
	Status	ST	3	▼	-40.0%	-2
	Emergency Custody Order	EC	2	\leftrightarrow	100.00/	-
	Initial Foster Care	IF	2	A	+100.0%	+1
	Other	OT	2	\leftrightarrow	100.00/	-
	Permanency Planning	PH	2	A	+100.0%	+1
	Abuse and Neglect	AN	1	\leftrightarrow		-
	Capias	CA	1	\leftrightarrow		-
	Relief of Custody	CR	1	<u> </u>	400.004	+1
	Special Immigrant Juvenile Status	SI	0		-100.0%	-2
	Total		452	▼	-19.1%	-107
	GRAND TOTAL		1,159	▼	-2.1%	-25

Category	Summary	Change	% Change	Absolute Change
Adult Criminal	292	A	+16.8%	+42
Child Dependency	15	A	+114.3%	+8
Child in Need of Services/Supervision	20	A	+81.8%	+9

^{*} Compared to same time period as previous year

^{**} Case Type Categories are defined in the 2017 Virginia Judicial Workload Assessment

The data reported reflect the case management system. The case types reported may not necessitate judicial involvement.

CPSS -	JCMS CASELOAD	STATISTICS OF 1	THE JUVENTIE &	DOMESTIC REL	ATIONS DISTRICT COURTS
CI 33	JCIVIS CASELOAD	JIAIIJIICJ OI	IIIL JOVLINILL Q	DOMESTIC KEL	ALIONS DISTINICE COOKIS

January 2025 thru June 2025 Dispositions (Compared to January 2024 thru June 2024)

Caroline
District: 15 FIPS: 033

Custody and Visitation	299	_	-34.6%	-158
Delinquency	48	•	+2.1%	+1
Juvenile Miscellaneous	3	▼	-40.0%	-2
New to Workload Study	3			0
Other	128	A	+28.0%	+28
Protective Orders	76	A	+5.6%	+4
Support	241	A	+11.1%	+24
Traffic	34	A	+126.7%	+19
GRAND TOTAL	1,159	▼	-2.1%	-25

^{*} Compared to same time period as previous year

^{**} Case Type Categories are defined in the 2017 Virginia Judicial Workload Assessment

January 2025 thru June 2025 Dispositions (Compared to January 2024 thru June 2024)

Essex District: 15 FIPS: 057

2025 Overall GRAND TOTAL Distribution of Caseload Change* Percentage (%) of Caseload 2025 <u>2024</u> +54 59% Adult 9.4% ▲ Adult 58.5% 209 +18 63.0% 357 17.8% Juvenile 41% 32.1% ▲ +36 37.0% 41.5% 148 Juvenile **GRAND TOTAL GRAND TOTAL** 2025 357 100% 17.8% 🔺 +54100% 100% 2024

Dispositions by Division & Code

Division	Case Type Description	Code	Summary	Change	% Change	Absolute Change
Adult	Show Cause	SC	53	A	+178.9%	+34
	Misdemeanor	CM	52	A	+8.3%	+4
	Other	ОТ	41	A	-18.0%	-9
	Civil Support	VS	30	▼	-14.3%	-5
	Felony	CF	13	▼	-35.0%	-7
	Family Abuse - Protective Order	FP	11	A	+22.2%	+2
	Capias	CA	8	A	+33.3%	+2
	Motion - Protective Order	MP	1	▼	-75.0%	-3
	Total		209	A	9.4%	+18
Juvenile	Custody Visitation	CV	68	A	+38.8%	+19
Juvernie	Show Cause	SC	38	A	+1,800.0%	+36
	Traffic	T	23	A	+53.3%	+8
	Status	ST	6	A		-
	Misdemeanor	DM	4	▼	-81.8%	-18
	Foster Care Review	FC	2	A	+100.0%	+1
	Paternity	PT	2	A	-	+2
	Child In Need of Services	CS	1	A	-	+1
	Felony	DF	1	▼	-88.9%	-8
	Permanency Planning	PH	1	▼	-50.0%	-1
	Special Immigrant Juvenile Status	SI	1	A	-	+1
	Truancy	TR	1	A	-	+1
	Abuse and Neglect	AN	0	▼	-100.0%	-2
	Emergency Custody Order	EC	0	▼	-100.0%	-1
	Mental Commitment	MC	0	▼	-100.0%	-3
	Total		148	A	32.1%	+36
	GRAND TOTAL		357	A	17.8%	+54

Dispositions by Major Case Category**


Category	Summary	Change	% Change	Absolute Change
Adult Criminal	109	A	+29.8%	+25
Child Dependency	3	▼	-40.0%	-2
Child in Need of Services/Supervision	2	A	-	+2
Custody and Visitation	70	A	+42.9%	+21
Delinquency	43	A	+30.3%	+10
Juvenile Miscellaneous	6	A		0
New to Workload Study	1	A	-	+1
Other	41	A	-24.1%	-13
Protective Orders	12	▼	-7.7%	-1
Support	47	A	+6.8%	+3
Traffic	23	A	+53.3%	+8
GRAND TOTAL	357	A	17.8%	+54

^{*} Compared to same time period as previous year

^{**} Case Type Categories are defined in the 2017 Virginia Judicial Workload Assessment

January 2025 thru June 2025 Dispositions (Compared to January 2024 thru June 2024)

Fredericksburg
District: 15 FIPS: 630



Dispositions by Division & Code

Division	Case Type Description	Code	Summary	Change	% Change	Absolute Change
Adult	Civil Support	VS	125	A	+25.0%	+25
Adult	Misdemeanor	CM	123	A	+7.9%	+9
	Other	ОТ	106	▼	-3.6%	-4
	Show Cause	SC	104	A	+65.1%	+41
	Family Abuse - Protective Order	FP	62	A	+29.2%	+14
	Capias	CA	42	A	+133.3%	+24
	Felony	CF	37	A	+48.0%	+12
	Motion - Protective Order	MP	7	\leftrightarrow	101070	_
	Violation of Protective Order	PV	7	A	+16.7%	+1
	Non-Family Abuse Protective Order	AP	1	_ ▼	-83.3%	-5
	Protective Order	PC	1	<u> </u>	-	+1
	Restricted License for Non-Support	SL	1	_	_	+1
	Remand Support	RS	0	-	-100.0%	-4
	Total	110	616	<u> </u>	23.0%	+115
Juvenile	Custody Visitation	CV	355	A	+36.0%	+94
Juvernie	Misdemeanor	DM	63	▼	-4.5%	-3
	Felony	DF	30	\leftrightarrow		-
	Permanency Planning	PH	18	A	+28.6%	+4
	Traffic	Т	17	▼	-59.5%	-25
	Foster Care Review	FC	15	▼	-44.4%	-12
	Initial Foster Care	IF	15	▼	-6.3%	-1
	Terminate Parental Rights	TP	14	▼	-6.7%	-1
	Abuse and Neglect	AN	13	▼	-50.0%	-13
	Mental Commitment	MC	13	<u>▼</u>	-18.8%	-3
	Paternity	PT	12	\Leftrightarrow		-
	Child In Need of Services	CS	6	•	+20.0%	+1
	Status	ST	5	<u>−</u>	-37.5%	-3
	Entrustment	ET	4	À	+300.0%	+3
	Temporary Detention Order	TD	4	_	+100.0%	+2
	Truancy	TR	4	-	+100.0%	+2
	Emergency Custody Order	EC	3	—	-25.0%	-1
	Motion - Protective Order	MP	3	Ă	+50.0%	+1
		SI		_	+ 30.0 /0	+3
	Special Immigrant Juvenile Status	CA	3		_	+2
	Capias		2	<u> </u>	22.20/	
	Relief of Custody	CR	2		-33.3%	-1
	Remand Custody	RC	2		-71.4%	-5
	Remand Visitation	RV	2	•	-71.4%	-5
	Voluntary Continuing Services and Suppor		2	A	-	+2
	Civil Violation	CI	1	\leftrightarrow		-
	Emancipation	EP	1	A	-	+1
	Other	ОТ	1	A		+1
	Show Cause	SC	11	▼	-75.0%	-3
	Family Abuse - Protective Order	FP	0	▼	-100.0%	-1
	Non-Family Abuse Protective Order	AP	0	•	-100.0%	-2
	Total		611		6.4%	+37
	GRAND TOTAL		1,227	A	14.1%	+152

^{*} Compared to same time period as previous year

^{**} Case Type Categories are defined in the 2017 Virginia Judicial Workload Assessment

The data reported reflect the case management system. The case types reported may not necessitate judicial involvement.

January 2025 thru June 2025 Dispositions (Compared to January 2024 thru June 2024)

Fredericksburg
District: 15 FIPS: 630

Dispositions by Major Case Category**				
Category	Summary	Change	% Change	Absolute Change
Adult Criminal	268	A	+32.7%	+66
Child Dependency	83	A	-18.6%	-19
Child in Need of Services/Supervision	10	A	+42.9%	+3
Custody and Visitation	367	A	+34.4%	+94
Delinquency	96	A	-4.0%	-4
Juvenile Miscellaneous	6	A	-25.0%	-2
New to Workload Study	4	A	+300.0%	+3
Other	131	A	-12.7%	-19
Protective Orders	73	▼	+10.6%	+7
Support	172	A	+38.7%	+48
Traffic	17	▼	-59.5%	-25
GRAND TOTAL	1,227	A	14.1%	+152


^{*} Compared to same time period as previous year

^{**} Case Type Categories are defined in the 2017 Virginia Judicial Workload Assessment

Hanover

January 2025 thru June 2025 Dispositions (Compared to January 2024 thru June 2024)

District: 15 FIPS: 085



Dispositions by Division & Code

Division	Case Type Description	Code	Summary	Change	% Change	Absolute Change
Adult	Misdemeanor	CM	259	A	+47.2%	+83
Adult	Civil Support	VS	237	A	+2.6%	+6
	Show Cause	SC	219	A	+33.5%	+55
	Other	OT	177	▼	+27.3%	+38
	Family Abuse - Protective Order	FP	106	A	+9.3%	+9
	Capias	CA	78	A	+16.4%	+11
	Felony	CF	77	A	+67.4%	+31
	Remand Support	RS	24	A	+2,300.0%	+23
	Violation of Protective Order	PV	20	A	+233.3%	+14
	Motion - Protective Order	MP	15	A	+150.0%	+9
	Non-Family Abuse Protective Order	AP	14	A	+16.7%	+2
	Restricted License for Non-Support	SL	3	A	-	+3
	Protective Order	PC	2	A	-	+2
	Total	-	1,231	A	30.3%	+286
Juvenile	Custody Visitation	CV	557	▼	-20.8%	-146
Juvellile	Misdemeanor	DM	142	A	+67.1%	+57
	Felony	DF	56	A	+51.4%	+19
	Traffic	Т	50	▼	-43.8%	-39
	Remand Custody	RC	38	A	+660.0%	+33
	Remand Visitation	RV	34	A	+580.0%	+29
	Show Cause	SC	18	A	+38.5%	+5
	Permanency Planning	PH	13	\leftrightarrow		-
	Foster Care Review	FC	11	▼	-67.6%	-23
	Paternity	PT	10	▼	-9.1%	-1
	Non-Family Abuse Protective Order	AP	9	A	+28.6%	+2
	Truancy	TR	9	A	+350.0%	+7
	Abuse and Neglect	AN	7	\Leftrightarrow		-
	Child In Need of Services	CS	5	▼	-61.5%	-8
	Initial Foster Care	IF	4	▼	-42.9%	-3
	Status	ST	4	▼	-33.3%	-2
	Terminate Parental Rights	TP	4	\Leftrightarrow	00.070	_
	Temporary Detention Order	TD	3	_	+200.0%	+2
	Voluntary Continuing Services and Suppor		3	_	-50.0%	-3
	Capias	CA	2	<u> </u>	-60.0%	-3
	Child at Risk	RI	2	À	-	+2
	Other	OT	2	\Leftrightarrow		-
	Entrustment	ET	1		-66.7%	-2
	Mental Commitment	MC	1		-	+1
	Emancipation	EP	0	Ţ	-100.0%	-1
	Family Abuse - Protective Order	FP	0	Ť	-100.0%	-1 -1
	Motion - Protective Order	MP	0	· ·	-100.0%	-1
	Relief of Custody	CR	-	_	-100.0%	- i - 1
	Special Immigrant Juvenile Status	SI	0	▼	-100.0%	-1 -1
	Total	31	985	<u>▼</u>	-7.3%	-78
	GRAND TOTAL		2,216	A	10.4%	+208

^{*} Compared to same time period as previous year

^{**} Case Type Categories are defined in the 2017 Virginia Judicial Workload Assessment

January 2025 thru June 2025 Dispositions (Compared to January 2024 thru June 2024)

Hanover
District: 15 FIPS: 085

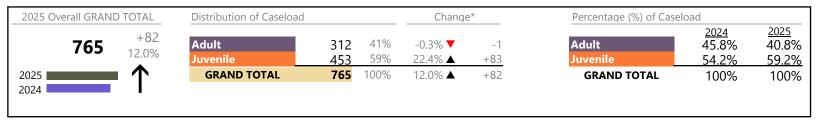
Summary	Change	% Change	Absolute Change
554	A	+62.5%	+213
45	A	-40.0%	-30
19	A	+26.7%	+4
567	▼	-20.6%	-147
213	A	+52.1%	+73
4	▼	-42.9%	-3
0	▼	-100.0%	-1
279	A	+82.4%	+126
144	A	+16.1%	+20
341	A	-2.3%	-8
50	▼	-43.8%	-39
2,216	A	10.4%	+208
	554 45 19 567 213 4 0 279 144 341 50	554	554

^{*} Compared to same time period as previous year

^{**} Case Type Categories are defined in the 2017 Virginia Judicial Workload Assessment

January 2025 thru June 2025 Dispositions (Compared to January 2024 thru June 2024)

King GeorgeDistrict: 15 FIPS: 099



Dispositions by Division & Code

Division	Case Type Description	Code	Summary	Change	% Change	Absolute Change
Adult	Misdemeanor	CM	60	A	+30.4%	+14
Addit	Show Cause	SC	57	A	+26.7%	+12
	Civil Support	VS	56	▼	-34.1%	-29
	Other	OT	42	▼	-17.6%	-9
	Family Abuse - Protective Order	FP	32	A	+33.3%	+8
	Capias	CA	26	A	+85.7%	+12
	Felony	CF	25	▼	-13.8%	-4
	Motion - Protective Order	MP	5	▼	-44.4%	-4
	Remand Support	RS	3	▼	-40.0%	-2
	Violation of Protective Order	PV	3	A	+50.0%	+1
	Non-Family Abuse Protective Order	AP	2	▼	-33.3%	-1
	Restricted License for Non-Support	SL	1	A	-	+1
	Total	-	312	▼	-0.3%	-1
Juvenile	Custody Visitation	CV	293	A	+24.7%	+58
Javenne	Misdemeanor	DM	59	A	+43.9%	+18
	Traffic	T	26	A	+85.7%	+12
	Truancy	TR	11	A	+120.0%	+6
	Child In Need of Services	CS	8	A	+60.0%	+3
	Paternity	PT	8	A	+60.0%	+3
	Permanency Planning	PH	7	\Leftrightarrow		-
	Abuse and Neglect	AN	6	▼	-45.5%	-5
	Civil Violation	CI	6	\Leftrightarrow		-
	Felony	DF	6	▼	-64.7%	-11
	Remand Custody	RC	4	▼	-20.0%	-1
	Remand Visitation	RV	4	▼	-20.0%	-1
	Voluntary Continuing Services and Suppor	rt Agreen VA	4	A	+100.0%	+2
	Non-Family Abuse Protective Order	AP	3	A	+200.0%	+2
	Show Cause	SC	2	A	-	+2
	Terminate Parental Rights	TP	2	A	+100.0%	+1
	Foster Care Review	FC	1	▼	-50.0%	-1
	Juvenile Support	JS	1	A	-	+1
	Motion - Protective Order	MP	1	A	_	+1
	Other	ОТ	1	A	_	+1
	Capias	CA	0	▼	-100.0%	-1
	Initial Foster Care	IF	Ö	▼	-100.0%	-4
	Special Immigrant Juvenile Status	SI	Ö	▼	-100.0%	-1
	Status	ST	Ö	▼	-100.0%	-2
	Total		453	A	22.4%	+83
						

Dispositions by Major Case Category**

GRAND TOTAL

Category	Summary	Change	% Change	Absolute Change
Adult Criminal	153	A	+25.4%	+31
Child Dependency	20	A	-25.9%	-7
Child in Need of Services/Supervision	20	A	+100.0%	+10
Custody and Visitation	301	A	+25.4%	+61
Delinquency	66	A	+11.9%	+7

765

+82

12.0%

^{*} Compared to same time period as previous year

^{**} Case Type Categories are defined in the 2017 Virginia Judicial Workload Assessment

The data reported reflect the case management system. The case types reported may not necessitate judicial involvement.

January 2025 thru June 2025 Dispositions (Compared to January 2024 thru June 2024)

King GeorgeDistrict: 15 FIPS: 099

Juvenile Miscellaneous	0	▼	-100.0%	-2
New to Workload Study	6	▼	-14.3%	-1
Other	54	A	-18.2%	-12
Protective Orders	43	A	+16.2%	+6
Support	76	_	-23.2%	-23
Traffic	26	A	+85.7%	+12
GRAND TOTAL	765	A	12.0%	+82

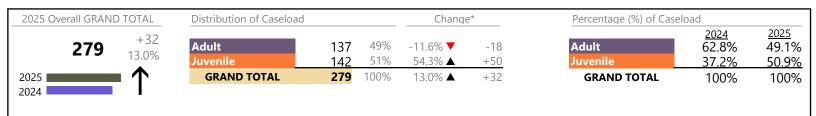
7/16/2025 10:10:52AM

^{*} Compared to same time period as previous year

^{**} Case Type Categories are defined in the 2017 Virginia Judicial Workload Assessment

January 2025 thru June 2025 Dispositions (Compared to January 2024 thru June 2024)

Lancaster
District: 15 FIPS: 103



Dispositions by Division & Code

Division	Case Type Description	Code	Summary	Change	% Change	Absolute Change
Adult	Misdemeanor	CM	40	A	+150.0%	+24
Adult	Show Cause	SC	27	▼	-28.9%	-11
	Other	OT	26	▼	-16.1%	-5
	Civil Support	VS	21	▼	-41.7%	-15
	Felony	CF	12	A	+500.0%	+10
	Family Abuse - Protective Order	FP	7	▼	-12.5%	-1
	Capias	CA	2	▼	-88.9%	-16
	Motion - Protective Order	MP	2	▼	-33.3%	-1
	Criminal Support	CS	0	▼	-100.0%	-1
	Non-Family Abuse Protective Order	AP	0		-100.0%	-2
	Total		137	▼	-11.6%	-18
Juvenile	Misdemeanor	DM	49	A	+226.7%	+34
Javenne	Custody Visitation	CV	47	▼	-21.7%	-13
	Abuse and Neglect	AN	8	A	-	+8
	Felony	DF	6	A	-	+6
	Foster Care Review	FC	6	A	+500.0%	+5
	Truancy	TR	6	A	+20.0%	+1
	Child In Need of Services	CS	5	A	+400.0%	+4
	Traffic	Т	5	A	+25.0%	+1
	Show Cause	SC	3	A	-	+3
	Violation of Protective Order	PV	3	A	-	+3
	Temporary Detention Order	TD	2	A	-	+2
	Initial Foster Care	IF	1	A	-	+1
	Paternity	PT	1	\Leftrightarrow		-
	Non-Family Abuse Protective Order	AP	0	▼	-100.0%	-1
	Remand Custody	RC	0	▼	-100.0%	-2
	Remand Visitation	RV	0		-100.0%	-2
	Total		142	A	54.3%	+50
	GRAND TOTAL		279	A	13.0%	+32

Dispositions by Major Case Category**


Category	Summary	Change	% Change	Absolute Change
Adult Criminal	70	A	+29.6%	+16
Child Dependency	15	A	+1,400.0%	+14
Child in Need of Services/Supervision	12	A	+100.0%	+6
Custody and Visitation	48	▼	-21.3%	-13
Delinquency	60	A	+300.0%	+45
Other	28	A	-20.0%	-7
Protective Orders	9	▼	-35.7%	-5
Support	32	▼	-43.9%	-25
Traffic	5	A	+25.0%	+1
GRAND TOTAL	279	A	13.0%	+32

^{*} Compared to same time period as previous year

^{**} Case Type Categories are defined in the 2017 Virginia Judicial Workload Assessment

January 2025 thru June 2025 Dispositions (Compared to January 2024 thru June 2024)

Northumberland
District: 15 FIPS: 133



Dispositions by Division & Code

Division	Case Type Description	Code	Summary	Change	% Change	Absolute Change
Adult	Misdemeanor	CM	47	▼	-9.6%	-5
Addit	Show Cause	SC	46	A	+119.0%	+25
	Other	OT	28	A	-3.4%	-1
	Civil Support	VS	26	\Leftrightarrow		-
	Violation of Protective Order	PV	21	A	+2,000.0%	+20
	Felony	CF	8	▼	-11.1%	-1
	Family Abuse - Protective Order	FP	7	▼	-56.3%	-9
	Capias	CA	2	▼	-66.7%	-4
	Non-Family Abuse Protective Order	AP	2	A	+100.0%	+1
	Motion - Protective Order	MP	0	▼	-100.0%	-1
	Total		187	A	15.4%	+25
Juvenile	Custody Visitation	CV	74	▼	-3.9%	-3
Juvernie	Misdemeanor	DM	35	A	+169.2%	+22
	Child In Need of Services	CS	5	A	+25.0%	+1
	Felony	DF	5	A	+400.0%	+4
	Truancy	TR	4	\leftrightarrow		-
	Foster Care Review	FC	3	A	+50.0%	+1
	Traffic	T	2	▼	-75.0%	-6
	Emergency Custody Order	EC	1	A	-	+1
	Paternity	PT	1	▼	-50.0%	-1
	Permanency Planning	PH	1	A	-	+1
	Status	ST	1	A		-
	Terminate Parental Rights	TP	1	A	-	+1
	Non-Family Abuse Protective Order	AP	0	▼	-100.0%	-1
	Show Cause	SC	0	▼	-100.0%	-3
	Temporary Detention Order	TD	0		-100.0%	-1
	Total		133	A	13.7%	+16
	GRAND TOTAL		320	A	14.7%	+41

Dispositions by Major Case Category**


Summary 111	Change	% Change	Absolute Change
111			
	A	+38.8%	+31
5	A	+150.0%	+3
9	A	+12.5%	+1
75	▼	-5.1%	-4
40	A	+135.3%	+23
1	A		0
29	A	-3.3%	-1
9	▼	-52.6%	-10
39	A	+11.4%	+4
2	▼	-75.0%	-6
320	A	14.7%	+41
	5 9 75 40 1 29 9 39	5	5

^{*} Compared to same time period as previous year

^{**} Case Type Categories are defined in the 2017 Virginia Judicial Workload Assessment

January 2025 thru June 2025 Dispositions (Compared to January 2024 thru June 2024)

Richmond County
District: 15 FIPS: 159



Dispositions by Division & Code

Division	Case Type Description	Code	Summary	Change	% Change	Absolute Change
Adult	Misdemeanor	CM	22	A	+69.2%	+9
Addit	Civil Support	VS	20	A	+122.2%	+11
	Show Cause	SC	20	A	+100.0%	+10
	Other	OT	17	A	+30.8%	+4
	Family Abuse - Protective Order	FP	12	A	+100.0%	+6
	Felony	CF	5	A	+25.0%	+1
	Capias	CA	3	▼	-25.0%	-1
	Protective Order	PC	1	A	-	+1
	Restricted License for Non-Support	SL	0	▼	-100.0%	-1
	Total		100	A	66.7%	+40
Juvenile	Custody Visitation	CV	51	A	+64.5%	+20
Juvernie	Felony	DF	4	A	-	+4
	Misdemeanor	DM	4	▼	-55.6%	-5
	Paternity	PT	2	A	-	+2
	Traffic	T	2	▼	-66.7%	-4
	Abuse and Neglect	AN	1	\leftrightarrow		-
	Capias	CA	1	A	-	+1
	Child In Need of Services	CS	1	▼	-75.0%	-3
	Show Cause	SC	1	▼	-75.0%	-3
	Status	ST	0	▼	-100.0%	-1
	Truancy	TR	0	▼	-100.0%	-3
	Total		67	A	13.6%	+8
	GRAND TOTAL		167		40.3%	+48

Category	Summary	Change	% Change	Absolute Change
Adult Criminal	44	A	+76.0%	+19
Child Dependency	1	\leftrightarrow		0
Child in Need of Services/Supervision	1	▼	-88.9%	-8
Custody and Visitation	53	A	+71.0%	+22
Delinquency	10	A	-9.1%	-1
Juvenile Miscellaneous	0	▼	-100.0%	-1
Other	17	A	+30.8%	+4
Protective Orders	12	A	+100.0%	+6
Support	27	A	+68.8%	+11
Traffic	2	▼	-66.7%	-4
GRAND TOTAL	167	A	40.3%	+48


^{*} Compared to same time period as previous year

^{**} Case Type Categories are defined in the 2017 Virginia Judicial Workload Assessment

The data reported reflect the case management system. The case types reported may not necessitate judicial involvement.

SpotsylvaniaDistrict: 15 FIPS: 177

January 2025 thru June 2025 Dispositions (Compared to January 2024 thru June 2024)



Dispositions by Division & Code

Division	Case Type Description	Code	Summary	Change	% Change	Absolute Change
A al14	Show Cause	SC	532	A	+29.4%	+121
Adult	Civil Support	VS	520	<u> </u>	+15.0%	+68
		CM	402	A	+22.6%	+74
	Other	ОТ	359	A	+11.5%	+37
	Family Abuse - Protective Order	FP	197	A	+19.4%	+32
	Felony	CF	191	▼	-0.5%	-1
	Capias	CA	160	A	+88.2%	+75
	Motion - Protective Order	MP	44	▼	-6.4%	-3
	Remand Support	RS	28	▼	-45.1%	-23
	Non-Family Abuse Protective Order	AP	18	A	+12.5%	+2
	Violation of Protective Order	PV	9	A	+200.0%	+6
	Protective Order	PC	2	A	-	+2
	Restricted License for Non-Support	SL	1	▼	-50.0%	-1
	Violation Family Abuse Protective Order	PS	1	A	-	+1
	Criminal Support	CS	0	▼	-100.0%	-3
	Total		2,464	A	18.6%	+387
Juvenile	Custody Visitation	CV	1,405	A	+5.6%	+75
Javenne	Misdemeanor	DM	178	▼	-9.6%	-19
	Felony	DF	82	A	+30.2%	+19
	Traffic	Т	67	A	+28.8%	+15
	Paternity	PT	61	A	+8.9%	+5
	Remand Custody	RC	44	▼	-39.7%	-29
	Remand Visitation	RV	43	▼	-40.3%	-29
	Special Immigrant Juvenile Status	SI	39	A	+1,200.0%	+36
	Foster Care Review	FC	37	A	+37.0%	+10
	Show Cause	SC	21	▼	-40.0%	-14
	Truancy	TR	21		-12.5%	-3
	Permanency Planning	PH	18	_	-25.0%	-6
	Status	ST	18	V	-18.2%	-4
	Initial Foster Care	IF	17		+112.5%	+9
	Voluntary Continuing Services and Support Agreen		14	_	-17.6%	-3
	Child In Need of Services	CS	13	▼	-13.3%	-2
	Abuse and Neglect	AN	12	<u> </u>	-50.0%	-12
	Non-Family Abuse Protective Order	AP	9	▼	-43.8%	-7
	Child at Risk	RI	7	\leftrightarrow	. 1 (70/	1
	Temporary Detention Order	TD	7	<u> </u>	+16.7%	+1
	Other	OT EC	6	V	-33.3%	-3
	Emergency Custody Order		5 4	A	+25.0%	+1
		MP	7	A	+100.0%	+2
	Capias Relief of Custody	CA	3	_	+50.0%	+1
		CR	3	· ·	-50.0%	-3
	Violation Family Abuse Protective Order	PS	۷	A	-	+2
	Entrustment Terminate Parental Pights	ET TP	1	•	07 E0/	+1
	Terminate Parental Rights Total	11"	2,138	_	-87.5% 1.7%	-7 + 36
					-	
	GRAND TOTAL		4,602	A	10.1%	+423

^{*} Compared to same time period as previous year

^{**} Case Type Categories are defined in the 2017 Virginia Judicial Workload Assessment

January 2025 thru June 2025 Dispositions (Compared to January 2024 thru June 2024)

SpotsylvaniaDistrict: 15 FIPS: 177

Dispositions by Major Case Category**				
Category	Summary	Change	% Change	Absolute Change
Adult Criminal	990	A	+27.9%	+216
Child Dependency	110	A	-9.1%	-11
Child in Need of Services/Supervision	34	▼	-15.0%	-6
Custody and Visitation	1,466	A	+5.8%	+80
Delinquency	286	A	-3.4%	-10
Juvenile Miscellaneous	18	▼	-18.2%	-4
New to Workload Study	39	A	+1,200.0%	+36
Other	492	▼	-8.4%	-45
Protective Orders	272	A	+10.6%	+26
Support	828	▼	+17.9%	+126
Traffic	67	A	+28.8%	+15
GRAND TOTAL	4,602	A	10.1%	+423

^{*} Compared to same time period as previous year

^{**} Case Type Categories are defined in the 2017 Virginia Judicial Workload Assessment

Stafford

January 2025 thru June 2025 Dispositions (Compared to January 2024 thru June 2024)

District: 15 FIPS: 179



Dispositions by Division & Code

Division	Case Type Description	Code	Summary	Change	% Change	Absolute Change
Adult	Misdemeanor	CM	509	A	+1.8%	+9
Adult	Civil Support	VS	473	A	+2.2%	+10
	Other	OT	409	A		-
	Show Cause	SC	319	A	-2.7%	-9
	Capias	CA	189	A	+27.7%	+41
	Family Abuse - Protective Order	FP	161	A	+12.6%	+18
	Felony	CF	150	▼	-25.0%	-50
	Motion - Protective Order	MP	17	A	+183.3%	+11
	Remand Support	RS	11	▼	-21.4%	-3
	Non-Family Abuse Protective Order	AP	7	▼	-63.2%	-12
	Violation of Protective Order	PV	5	A	+66.7%	+2
	Criminal Support	CS	4	A	+300.0%	+3
	Protective Order	PC	2	A	-	+2
	Violation Family Abuse Protective Order	PS	2	\leftrightarrow		-
	Emergency Custody Order	EC	1	▼	-50.0%	-1
	Restricted License for Non-Support	SL	1			
	Total		2,260		0.9%	+21
Juvenile	Custody Visitation	CV	1,218	A	+2.6%	+31
Javenne	Misdemeanor	DM	256	A	+8.5%	+20
	Paternity	PT	100	▼	-61.5%	-160
	Traffic	Т	92	▼	-6.1%	-6
	Felony	DF	64	▼	-30.4%	-28
	Permanency Planning	PH	43	.	+53.6%	+15
	Foster Care Review	FC	33		+17.9%	+5
	Status	ST	27	.	-18.2%	-6
	Capias	CA	20	A	+100.0%	+10
	Show Cause	SC	19		-13.6%	-3
	Special Immigrant Juvenile Status	SI	18	V	-43.8%	-14
	Non-Family Abuse Protective Order Child In Need of Services	AP CS	17 15	A	+70.0% +15.4%	+7
	Remand Visitation	RV	15 12	A	+100.0%	+2 +6
	Other	OT	12	_	-45.0%	+6 -9
	Remand Custody	RC	11		+83.3%	+5
	Temporary Detention Order	TD	11		+10.0%	+1
	Terminate Parental Rights	TP	11	-	-38.9%	-7
	Abuse and Neglect	AN	9	\leftrightarrow	-30.976	- /
	Truancy	TR	9	<u> </u>	+12.5%	+1
	Voluntary Continuing Services and Support A		5		- 12.570	+5
	Family Abuse - Protective Order	FP	<i>∆</i>	<u>_</u>	_	+4
	Initial Foster Care	IF	4	<u>−</u>	-60.0%	-6
	Emergency Custody Order	EC	3	V	-50.0%	-3
	Civil Violation	CI	2	<u>▼</u>	-91.3%	-21
	Entrustment	ET	1	<u> </u>	-	+1
	Child at Risk	RI	0	▼	-100.0%	-1
	Motion - Protective Order	MP	Õ	▼	-100.0%	-1
	Relief of Custody	CR	Ö	▼	-100.0%	-2
	Total		2,015	▼	-7.1%	-154
	GRAND TOTAL		4,275	▼	-3.0%	-133

^{*} Compared to same time period as previous year

^{**} Case Type Categories are defined in the 2017 Virginia Judicial Workload Assessment

The data reported reflect the case management system. The case types reported may not necessitate judicial involvement.

January 2025 thru June 2025 Dispositions (Compared to January 2024 thru June 2024)

StaffordDistrict: 15 FIPS: 179

Dispositions by Major Case Category**				
Category	Summary	Change	% Change	Absolute Change
Adult Criminal	1,033	A	-5.7%	-63
Child Dependency	106	A	+10.4%	+10
Child in Need of Services/Supervision	28	A	+16.7%	+4
Custody and Visitation	1,318	▼	-8.9%	-129
Delinquency	355	A	-0.6%	-2
Juvenile Miscellaneous	27	▼	-18.2%	-6
New to Workload Study	20	▼	-63.6%	-35
Other	469	A	-0.8%	-4
Protective Orders	206	A	+15.1%	+27
Support	621	A	+12.9%	+71
Traffic	92	▼	-6.1%	-6
GRAND TOTAL	4.275	▼	-3.0%	-133


^{*} Compared to same time period as previous year

^{**} Case Type Categories are defined in the 2017 Virginia Judicial Workload Assessment

Westmoreland

January 2025 thru June 2025 Dispositions (Compared to January 2024 thru June 2024)

District: 15 FIPS: 193



Dispositions by Division & Code

Division	Case Type Description	Code	Summary	Change	% Change	Absolute Change
Adult	Show Cause	SC	106	A	+53.6%	+37
Adult	Misdemeanor	CM	76	A	+43.4%	+23
	Civil Support	VS	63	▼	-6.0%	-2
	Other	ОТ	42	▼	-47.5%	-38
	Capias	CA	20	A	+53.8%	+7
	Family Abuse - Protective Order	FP	18	▼	-41.9%	-13
	Felony	CF	12	▼	-36.8%	-7
	Motion - Protective Order	MP	7	A	+75.0%	+3
	Non-Family Abuse Protective Order	AP	4	A	+100.0%	+2
	Remand Support	RS	1	▼	-66.7%	-2
	Restricted License for Non-Support	SL	1	A	-	+1
	Total		350	A	2.6%	+9
Juvenile	Custody Visitation	CV	227	▼	-8.8%	-22
Juvenne	Misdemeanor	DM	26	▼	-23.5%	3-
	Child In Need of Services	CS	14	A	+7.7%	+1
	Traffic	Т	10	\leftrightarrow		
	Truancy	TR	8	▼	-27.3%	-3
	Show Cause	SC	6	▼	-73.9%	-17
	Foster Care Review	FC	4	▼	-33.3%	-2
	Abuse and Neglect	AN	3	A	+200.0%	+2
	Felony	DF	3	A	-	+3
	Permanency Planning	PH	3	\leftrightarrow		
	Temporary Detention Order	TD	3	A	+200.0%	+2
	Emergency Custody Order	EC	2	A	+100.0%	+ ′
	Motion - Protective Order	MP	2	\leftrightarrow		
	Non-Family Abuse Protective Order	AP	2	▼	-33.3%	-1
	Paternity	PT	2	▼	-75.0%	-(
	Child at Risk	RI	1	▼	-85.7%	-(
	Civil Violation	CI	1	\leftrightarrow		
	Family Abuse - Protective Order	FP	1	A	-	+ ′
	Other	OT	1	▼	-50.0%	-1
	Terminate Parental Rights	TP	1	A	-	+1
	Initial Foster Care	IF	0	▼	-100.0%	-1
	Remand Custody	RC	0	▼	-100.0%	3-
	Remand Visitation	RV	0	▼	-100.0%	-8
	Voluntary Continuing Services and Supp	oort Agreen VA	0	▼	-100.0%	-1
	Total		320	▼	-18.6%	-73
	GRAND TOTAL		670	▼	-8.7%	-64

Category	Summary	Change	% Change	Absolute Change
Adult Criminal	183	A	+34.6%	+47
Child Dependency	12	A	-36.8%	-7
Child in Need of Services/Supervision	22	▼	-8.3%	-2
Custody and Visitation	229	▼	-10.9%	-28
Delinquency	35	A	-38.6%	-22
New to Workload Study	1	\leftrightarrow		0

^{*} Compared to same time period as previous year

^{**} Case Type Categories are defined in the 2017 Virginia Judicial Workload Assessment

The data reported reflect the case management system. The case types reported may not necessitate judicial involvement.

CPSS - JCMS CASELOAD STATISTICS OF THE JUVENILE & DOMESTIC RELATIONS DISTRICT COURTS	CPSS -	- JCMS CASELOAD	STATISTICS OF THE	JUVENILE & DOMESTIC I	RELATIONS DISTRICT COURTS
--	--------	-----------------	-------------------	----------------------------------	----------------------------------

January 2025 thru June 2025 Dispositions (Compared to January 2024 thru June 2024)

Westmoreland
District: 15 FIPS: 193

GRAND TOTAL	670	▼	-8.7%	-64
Traffic	10	\leftrightarrow		0
Support	95	A	+11.8%	+10
Protective Orders	34	A	-19.0%	-8
Other	49	▼	-52.4%	-54


^{*} Compared to same time period as previous year

^{**} Case Type Categories are defined in the 2017 Virginia Judicial Workload Assessment

Albemarle

January 2025 thru June 2025 Dispositions (Compared to January 2024 thru June 2024)

District: 16 FIPS: 003



Dispositions by Division & Code

Division	Case Type Description	Code	Summary	Change	% Change	Absolute Change
A al 14	Show Cause	SC	223	A	+8.3%	+17
Adult	Misdemeanor	CM	197	A	+2.1%	+4
	Civil Support	VS	173	A	+40.7%	+50
	Other	OT	137	▼	-24.7%	-45
	Capias	CA	64	A	+36.2%	+17
	Family Abuse - Protective Order	FP	54	▼	-10.0%	-6
	Remand Support	RS	45	A	+2,150.0%	+43
	Felony	CF	37	▼	-2.6%	-1
	Motion - Protective Order	MP	27	A	+58.8%	+10
	Violation of Protective Order	PV	15	A	+15.4%	+2
	Non-Family Abuse Protective Order	AP	3	▼	-90.9%	-30
	Violation Family Abuse Protective Order	PS	11	\leftrightarrow		
	Total		976	A	6.7%	+61
Juvenile	Custody Visitation	CV	471	A	+12.1%	+51
Juvernie	Misdemeanor	DM	63	▼	-4.5%	-3
	Traffic	T	57	▼	-32.1%	-27
	Permanency Planning	PH	54	A	+50.0%	+18
	Remand Custody	RC	49	A	+880.0%	+44
	Remand Visitation	RV	49	A	+880.0%	+44
	Abuse and Neglect	AN	34	▼	-15.0%	-6
	Special Immigrant Juvenile Status	SI	31	A	+55.0%	+11
	Foster Care Review	FC	27	▼	-6.9%	-2
	Felony	DF	26	A	+73.3%	+11
	Motion - Protective Order	MP	22	▼	-12.0%	-3
	Terminate Parental Rights	TP	20	A	+66.7%	+8
	Initial Foster Care	IF	18	▼	-21.7%	-5
	Paternity	PT	11	▼	-47.6%	-10
	Relief of Custody	CR	8	A	+60.0%	+3
	Status	ST	7	▼	-22.2%	-2
	Truancy	TR	6	▼	-33.3%	-3
	Child In Need of Services	CS	5	▼	-44.4%	-4
	Emergency Custody Order	EC	2	▼	-50.0%	-2
	Non-Family Abuse Protective Order	AP	2		-80.0%	-8
	Family Abuse - Protective Order	FP	1	▼	-75.0%	-3
	Other	ОТ	1	▼	-80.0%	-4
	Show Cause	SC	1		22.22/	-
	Temporary Detention Order	TD	1	▼	-90.9%	-10
	Voluntary Continuing Services and Support Agreem		1		100.00/	-
	Civil Violation	CI	0	<u> </u>	-100.0%	-2
	Restoration of Parental Rights	RR	0	V	-100.0%	<u>-1</u>
	Total		967		10.9%	+95
	GRAND TOTAL		1,943	A	8.7%	+156

Category	Summary	Change	% Change	Absolute Change
Adult Criminal	422	A	-2.1%	-9
Child Dependency	162	A	+11.0%	+16

^{*} Compared to same time period as previous year

^{**} Case Type Categories are defined in the 2017 Virginia Judicial Workload Assessment

The data reported reflect the case management system. The case types reported may not necessitate judicial involvement.

January 2025 thru June 2025 Dispositions (Compared to January 2024 thru June 2024)

Albemarle District: 16 FIPS: 003

Child in Need of Services/Supervision	11	▼	-38.9%	-7
Custody and Visitation	482	▼	+9.3%	+41
Delinquency	90	A	+9.8%	+8
Juvenile Miscellaneous	7	▼	-22.2%	-2
New to Workload Study	31	▼	+40.9%	+9
Other	284	A	+32.1%	+69
Protective Orders	109	▼	-26.8%	-40
Support	288	A	+51.6%	+98
Traffic	57	▼	-32.1%	-27
GRAND TOTAL	1,943	A	8.7%	+156

The data reported reflect the case management system. The case types reported may not necessitate judicial involvement.

7/16/2025 10:10:52AM

Source: SCV-SQL-Information


^{*} Compared to same time period as previous year

^{**} Case Type Categories are defined in the 2017 Virginia Judicial Workload Assessment

Charlottesville

January 2025 thru June 2025 Dispositions (Compared to January 2024 thru June 2024)

District: 16 FIPS: 540



Dispositions by Division & Code

Division	Case Type Description	Code	Summary	Change	% Change	Absolute Change
Adult	Misdemeanor	CM	153	A .	+15.9%	+21
Addit	Show Cause	SC	133	A	+6.4%	+8
	Other	OT	119	A	+11.2%	+12
	Civil Support	VS	75	A	+11.9%	+8
	Capias	CA	47	▼	-13.0%	-7
	Felony	CF	35	A	+66.7%	+14
	Family Abuse - Protective Order	FP	16	▼	-40.7%	-11
	Remand Support	RS	9	A	+800.0%	+8
	Violation of Protective Order	PV	8	▼	-11.1%	-1
	Non-Family Abuse Protective Order	AP	4	\leftrightarrow		-
	Motion - Protective Order	MP	3	▼	-25.0%	-1
	Total		602	A	9.3%	+51
Juvenile	Custody Visitation	CV	128	A	+4.9%	+6
Javenne	Permanency Planning	PH	57	A	+375.0%	+45
	Terminate Parental Rights	TP	38	A	+1,800.0%	+36
	Abuse and Neglect	AN	26	▼	-23.5%	-8
	Foster Care Review	FC	24	A	+50.0%	+8
	Initial Foster Care	IF	24	▼	-7.7%	-2
	Misdemeanor	DM	19	▼	-55.8%	-24
	Felony	DF	16	▼	-15.8%	-3
	Remand Custody	RC	11	A	-	+11
	Remand Visitation	RV	11	A	-	+11
	Traffic	T	10	▼	-50.0%	-10
	Emergency Custody Order	EC	9	A	-	+9
	Temporary Detention Order	TD	7	A	+133.3%	+4
	Special Immigrant Juvenile Status	SI	6	A	+20.0%	+1
	Voluntary Continuing Services and Support	rt Agreen VA	5	A	+150.0%	+3
	Motion - Protective Order	MP	4	A	+33.3%	+1
	Paternity	PT	4	▼	-55.6%	-5
	Entrustment	ET	3	A	-	+3
	Non-Family Abuse Protective Order	AP	3	A	+50.0%	+1
	Other	OT	3	▼		-
	Show Cause	SC	3	\leftrightarrow		-
	Truancy	TR	3	A	-	+3
	Child In Need of Services	CS	2	▼	-33.3%	-1
	Status	ST	2	A	+100.0%	+1
	Family Abuse - Protective Order	FP	0	▼	-100.0%	-2
	Total		418	A	26.7%	+88
	GRAND TOTAL		1,020	A	15.8%	+139

Category	Summary	Change	% Change	Absolute Change
Adult Criminal	277	A	+2.2%	+6
Child Dependency	177	A	+92.4%	+85
Child in Need of Services/Supervision	5	A	+66.7%	+2
Custody and Visitation	132	▼	+0.8%	+1
Delinquency	38	▼	-41.5%	-27

^{*} Compared to same time period as previous year

^{**} Case Type Categories are defined in the 2017 Virginia Judicial Workload Assessment

The data reported reflect the case management system. The case types reported may not necessitate judicial involvement.

January 2025 thru June 2025 Dispositions (Compared to January 2024 thru June 2024)

Charlottesville
District: 16 FIPS: 540

Juvenile Miscellaneous	2	\leftrightarrow		0
New to Workload Study	6	A	+20.0%	+1
Other	169	A	+49.6%	+56
Protective Orders	30	▼	-28.6%	-12
Support	174	A	+27.0%	+37
Traffic	10	▼	-50.0%	-10
GRAND TOTAL	1,020	A	15.8%	+139

^{*} Compared to same time period as previous year

^{**} Case Type Categories are defined in the 2017 Virginia Judicial Workload Assessment

January 2025 thru June 2025 Dispositions (Compared to January 2024 thru June 2024)

CulpeperDistrict: 16 FIPS: 047

2025 Overall GRAND TOTAL Distribution of Caseload Change* Percentage (%) of Caseload 2025 <u>2024</u> -55 1,714 Adult 53% Adult 53.2% 911 -1.9% **T** -18 52.5% -3.1% Juvenile 803 47% -4.4% **T** -37 47.5% 46.8% Juvenile **GRAND TOTAL GRAND TOTAL** 2025 1,714 100% -3.1% **▼** -55 100% 100% 2024

Dispositions by Division & Code

Division	Case Type Description	Code	Summary	Change	% Change	Absolute Change
Adult	Show Cause	SC	263	A	+11.4%	+27
Adult	Civil Support	VS	169	▼	-5.6%	-10
	Misdemeanor	CM	139	▼	-18.2%	-31
	Other	ОТ	96	▼	+2.1%	+2
	Felony	CF	90	A	+114.3%	+48
	Family Abuse - Protective Order	FP	68	A	+33.3%	+17
	Capias	CA	52	▼	-49.5%	-51
	Motion - Protective Order	MP	13	▼	-56.7%	-17
	Remand Support	RS	9	▼	-10.0%	-1
	Non-Family Abuse Protective Order	AP	5	A	+25.0%	+1
	Violation of Protective Order	PV	4	▼	-20.0%	-1
	Restricted License for Non-Support	SL	3	▼	-40.0%	-2
	Total		911	▼	-1.9%	-18
Juvenile	Custody Visitation	CV	517	A	+4.2%	+21
Juvernie	Misdemeanor	DM	72	▼	-34.5%	-38
	Traffic	T	42	▼	-14.3%	-7
	Special Immigrant Juvenile Status	SI	28	▼	-6.7%	-2
	Felony	DF	25	▼	-24.2%	-8
	Remand Custody	RC	15	A	+25.0%	+3
	Remand Visitation	RV	15	A	+25.0%	+3
	Show Cause	SC	13	A	+30.0%	+3
	Child In Need of Services	CS	12	▼	-29.4%	-5
	Non-Family Abuse Protective Order	AP	11	A	+175.0%	+7
	Abuse and Neglect	AN	10	A	+150.0%	+6
	Child at Risk	RI	8	A	+60.0%	+3
	Permanency Planning	PH	8	▼	-11.1%	-1
	Motion - Protective Order	MP	6	A	+50.0%	+2
	Foster Care Review	FC	3	_	+50.0%	+1
	Initial Foster Care	IF	3	_	+50.0%	+1
	Other	OT	3	<u> </u>	- 30.070	+3
	Capias	CA	2	\Leftrightarrow		-
	Entrustment	ET	2	A	+100.0%	+1
	Paternity	PT	2	-	-77.8%	-7
	Temporary Detention Order	TD	2	· ·	-71.4%	-5
	Family Abuse - Protective Order	FP	1	\leftrightarrow	-71.470	-3
	Status	ST	1	▼	-80.0%	-4
		TR	1	¥	-75.0%	-4
	Truancy Voluntary Continuing Services and Suppor		1	\leftrightarrow	-75.0%	-5
	, , , , , , , , , , , , , , , , , , , ,	5	1		100.00/	-
	Civil Violation	CI	0		-100.0%	-6 -1
	Emancipation	EP	0		-100.0%	
	Emergency Custody Order	EC	0		-100.0%	-1
	Relief of Custody	CR	0		-100.0%	-1
	Terminate Parental Rights	TP	0	<u> </u>	-100.0%	-2
	Total		803	▼	-4.4%	-37
	GRAND TOTAL		1,714	▼	-3.1%	-55

^{*} Compared to same time period as previous year

^{**} Case Type Categories are defined in the 2017 Virginia Judicial Workload Assessment

January 2025 thru June 2025 Dispositions (Compared to January 2024 thru June 2024)

CulpeperDistrict: 16 FIPS: 047

Dispositions by Major Case Category**				
Category	Summary	Change	% Change	Absolute Change
Adult Criminal	430	A	-2.9%	-13
Child Dependency	35	A	+29.6%	+8
Child in Need of Services/Supervision	24	▼	-14.3%	-4
Custody and Visitation	519	▼	+2.8%	+14
Delinquency	101	▼	-31.8%	-47
Juvenile Miscellaneous	1	▼	-83.3%	-5
New to Workload Study	28	▼	-22.2%	-8
Other	140	A	+2.9%	+4
Protective Orders	104	A	+10.6%	+10
Support	290	▼	-2.4%	-7
Traffic	42	▼	-14.3%	-7
GRAND TOTAL	1,714	▼	-3.1%	-55


^{*} Compared to same time period as previous year

^{**} Case Type Categories are defined in the 2017 Virginia Judicial Workload Assessment

Fluvanna

January 2025 thru June 2025 Dispositions (Compared to January 2024 thru June 2024)

District: 16 FIPS: 065



Dispositions by Division & Code

Division	Case Type Description	Code	Summary	Change	% Change	Absolute Change
A al 14	Show Cause	SC	80	A	+25.0%	+16
Adult	Other	ОТ	44	▼	-20.0%	-11
	Civil Support	VS	43	▼	-18.9%	-10
	Capias	CA	28	A	+154.5%	+17
	Misdemeanor	CM	25	▼	-34.2%	-13
	Family Abuse - Protective Order	FP	17	▼	-26.1%	-6
	Remand Support	RS	17	\Leftrightarrow		-
	Felony	CF	8	▼	-80.5%	-33
	Motion - Protective Order	MP	4	▼	-42.9%	-3
	Non-Family Abuse Protective Order	AP	2	▼	-50.0%	-2
	Violation of Protective Order	PV	1	▼	-50.0%	-1
	Total		269	▼	-14.6%	-46
Juvenile	Custody Visitation	CV	173	A	+10.9%	+17
Javenne	Misdemeanor	DM	20	▼	-16.7%	-4
	Remand Custody	RC	12	▼	-20.0%	-3
	Traffic	Т	12	▼	-14.3%	-2
	Permanency Planning	PH	11	▼	-26.7%	-4
	Abuse and Neglect	AN	10	\leftrightarrow		-
	Initial Foster Care	IF	8	A	+14.3%	+1
	Child In Need of Services	CS	7	A	+133.3%	+4
	Remand Visitation	RV	7	<u> </u>	-53.3%	-8
	Foster Care Review	FC	6		-40.0%	-4
	Felony	DF	5	V	-44.4%	-4
	Show Cause	SC	4	<u> </u>	+300.0%	+3
	Terminate Parental Rights	TP	4	<u> </u>	-	+4
	Civil Violation	CI	3	_	25.00/	+3
	Non-Family Abuse Protective Order	AP	3		-25.0%	-1
	Temporary Detention Order	TD	3		-25.0%	-1
	Truancy	TR	3	· ·	-57.1%	-4
	Relief of Custody Family Abuse - Protective Order	CR	2	A	-	+2
	Motion - Protective Order	FP	1		-	+1 +1
	Paternity	MP PT	1	A	-	+1
		SI	I		_	+1
	Special Immigrant Juvenile Status Status	ST	1		_	+1
	Other	OT	0	-	-100.0%	-3
	Voluntary Continuing Services and Suppo		0	¥	-100.0%	-3 -4
	Total	TAGICEII VA	298	<u> </u>	-1.0%	-4
				•		
	GRAND TOTAL		567	▼	-8.0%	-49

Category	Summary	Change	% Change	Absolute Change
Adult Criminal	101	▼	-28.4%	-40
Child Dependency	41	A	-10.9%	-5
Child in Need of Services/Supervision	10	_		0
Custody and Visitation	174	A	+11.5%	+18
Delinquency	29	A	-14.7%	-5

^{*} Compared to same time period as previous year

^{**} Case Type Categories are defined in the 2017 Virginia Judicial Workload Assessment

The data reported reflect the case management system. The case types reported may not necessitate judicial involvement.

CPSS	JCMS CASELOAD	STATISTICS OF TH	E JUVENILE & DOMESTIC RELA	ATIONS DISTRICT COURTS
------	---------------	------------------	----------------------------	------------------------

January 2025 thru June 2025 Dispositions (Compared to January 2024 thru June 2024)

Fluvanna District: 16 FIPS: 065

Juvenile Miscellaneous	1	A	-	+1
New to Workload Study	4	A	-	+4
Other	83	▼	-23.9%	-26
Protective Orders	28	A	-26.3%	-10
Support	84	A	+23.5%	+16
Traffic	12	▼	-14.3%	-2
GRAND TOTAL	567	▼	-8.0%	-49

The data reported reflect the case management system. The case types reported may not necessitate judicial involvement.

7/16/2025 10:10:52AM


^{*} Compared to same time period as previous year

^{**} Case Type Categories are defined in the 2017 Virginia Judicial Workload Assessment

Goochland

January 2025 thru June 2025 Dispositions (Compared to January 2024 thru June 2024)

District: 16 FIPS: 075



Dispositions by Division & Code

Division	Case Type Description	Code	Summary	Change	% Change	Absolute Change
Adult	Misdemeanor	CM	36	A	+5.9%	+2
Aduit	Other	ОТ	35	A	+9.4%	+3
	Civil Support	VS	34	A	+100.0%	+17
	Show Cause	SC	33	A	+43.5%	+10
	Felony	CF	12	▼	-20.0%	-3
	Family Abuse - Protective Order	FP	8	▼	-33.3%	-4
	Capias	CA	6	▼	-25.0%	-2
	Remand Support	RS	4	A	+300.0%	+3
	Violation of Protective Order	PV	4	A	+100.0%	+2
	Motion - Protective Order	MP	1	A	-	+1
	Non-Family Abuse Protective Order	AP	1	A	-	+1
	Total		174	A	20.8%	+30
Juvenile	Custody Visitation	CV	127	A	+29.6%	+29
Javenne	Misdemeanor	DM	37	▼	-35.1%	-20
	Traffic	T	30	▼	-14.3%	-5
	Felony	DF	8	A	+33.3%	+2
	Status	ST	6	A	+100.0%	+3
	Remand Visitation	RV	4	A	+33.3%	+1
	Capias	CA	3	▼		-
	Remand Custody	RC	3	\Leftrightarrow		-
	Foster Care Review	FC	2	A	+100.0%	+1
	Other	OT	2	A	+100.0%	+1
	Child In Need of Services	CS	1	\Leftrightarrow		-
	Paternity	PT	1	A	-	+1
	Permanency Planning	PH	1	▼	-85.7%	-6
	Abuse and Neglect	AN	0	▼	-100.0%	-1
	Civil Violation	CI	0	▼	-100.0%	-1
	Emergency Custody Order	EC	0	▼	-100.0%	-3
	Initial Foster Care	IF	0	▼	-100.0%	-1
	Motion - Protective Order	MP	0	▼	-100.0%	-5
	Non-Family Abuse Protective Order	AP	0	▼	-100.0%	-2
	Special Immigrant Juvenile Status	SI	0	▼	-100.0%	-1
	Voluntary Continuing Services and Supp	ort Agreen VA	0	▼	-100.0%	-2
	Total		225	▼	-3.8%	-9
	GRAND TOTAL		399	A	5.6%	+21

Category	Summary	Change	% Change	Absolute Change
Adult Criminal	83	A	+16.9%	+12
Child Dependency	3	▼	-75.0%	-9
Child in Need of Services/Supervision	1	\leftrightarrow		0
Custody and Visitation	128	A	+29.3%	+29
Delinquency	48	A	-26.2%	-17
Juvenile Miscellaneous	6	A	+100.0%	+3
New to Workload Study	0	▼	-100.0%	-2
Other	48	A	+11.6%	+5

^{*} Compared to same time period as previous year

^{**} Case Type Categories are defined in the 2017 Virginia Judicial Workload Assessment

The data reported reflect the case management system. The case types reported may not necessitate judicial involvement.

CPSS -	JCMS CASELOAD	STATISTICS OF 1	THE JUVENTIE &	DOMESTIC REL	ATIONS DISTRICT COURTS
CI 33	JCIVIS CASELOAD	JIAIIJIICJ OI	IIIL JOVLINILL Q	DOMESTIC KEL	ALIONS DISTINICE COOKIS

January 2025 thru June 2025 Dispositions (Compared to January 2024 thru June 2024)

GoochlandDistrict: 16 FIPS: 075

Protective Orders	10	A	-47.4%	-9
Support	42	▼	+50.0%	+14
Traffic	30	▼	-14.3%	-5
GRAND TOTAL	399	A	5.6%	+21

^{*} Compared to same time period as previous year

^{**} Case Type Categories are defined in the 2017 Virginia Judicial Workload Assessment

January 2025 thru June 2025 Dispositions (Compared to January 2024 thru June 2024)

GreeneDistrict: 16 FIPS: 079

2025 Overall GRAND TOTAL Distribution of Caseload Change* Percentage (%) of Caseload <u>2024</u> 45.9% 2025 -16 Adult Adult 49% 3.7% ▲ 574 281 +10 49.0% Juvenile 293 51% -8.2% **▼** -26 54.1% 51.0% Juvenile **GRAND TOTAL GRAND TOTAL** 2025 574 100% -2.7% **T** -16 100% 100% 2024

Dispositions by Division & Code

Adult							
Show Cause SC 66	Division	Case Type Description	Code	Summary	Change	% Change	Absolute Change
Show Cabe	Adult	Civil Support	VS	70	A	+18.6%	+11
Misdemeanor CM 37 -22.9% -11	Adult	Show Cause	SC	66	A	+15.8%	+9
Family Abuse - Protective Order		Other	OT	47	▼	+6.8%	+3
Capias		Misdemeanor	CM	37	▼	-22.9%	-11
Capias CA		Family Abuse - Protective Order	FP	23	▼	-20.7%	-6
Motion - Protective Order MP 10		Capias	CA	14	A	-12.5%	-2
Non-Family Abuse Protective Order AP 2			CF	10	A	+11.1%	+1
Non-Family Abuse Protective Order AP 2 Y -60.0% -3		Motion - Protective Order	MP	10	A	+233.3%	+7
Remand Support RS		Non-Family Abuse Protective Order	AP		▼	-60.0%	-3
Violation of Protective Order			RS	_ 1	A	_	+1
Total Z81			PV	1	\leftrightarrow		-
Traffic T 18				281	A	3.7%	+10
Misdemeanor	luvanila		CV	171	▼	-12.3%	
Foster Care Review	Juvenne	Traffic	T	18	▼		-7
Initial Foster Care		Misdemeanor	DM	16	▼		-4
Abuse and Neglect AN 10		Foster Care Review	FC	12	A	+50.0%	
Child In Need of Services CS 7 ▼ -22.2% -2 Permanency Planning PH 7 ↔ - Non-Family Abuse Protective Order AP 4 ▼ -63.6% -7 Paternity PT 4 ▲ +33.3% +1 Remand Custody RC 4 ▲ - +4 Remand Visitation RV 4 ▲ - - +4 Temporary Detention Order TD 4 ▲ 300.0% +3 Other OT 3 ↔ -4 Terminate Parental Rights TP 3 ▼ -25.0% -1 Truancy TR 3 ▲ - - +3 Child at Risk RI 2 ▲ - - +2 Felony DF 2 ▼ -71.4% -5 Special Immigrant Juvenile Status SI 2 ▼ -66.7% -4 Civil Violation CI 1 A +1 +1 Emergency Custody Order EC 1 → -66.7% - Entrustment ET <td></td> <td>Initial Foster Care</td> <td>IF</td> <td>11</td> <td>A</td> <td>+450.0%</td> <td>+9</td>		Initial Foster Care	IF	11	A	+450.0%	+9
Permanency Planning		Abuse and Neglect	AN	10	A	+100.0%	
Non-Family Abuse Protective Order AP		Child In Need of Services	CS	7	▼	-22.2%	-2
Paternity PT 4 ▲ +33.3% +1 Remand Custody RC 4 ▲ - +4 Remand Visitation RV 4 ▲ - +4 Temporary Detention Order TD 4 ▲ +300.0% +3 Other OT 3 ↔ -25.0% -1 Terminate Parental Rights TP 3 ▼ -25.0% -1 Truancy TR 3 ▲ - +3 Child at Risk RI 2 ▲ - +2 Felony DF 2 ▼ -71.4% -5 Special Immigrant Juvenile Status SI 2 ▼ -71.4% -5 Special Immigrant Juvenile Status SI 2 ▼ -66.7% -4 Civil Violation CI 1 A - +1 Emergency Custody Order EC 1 ⊕ - - Relief of Custody <td></td> <td>Permanency Planning</td> <td>PH</td> <td>7</td> <td>\leftrightarrow</td> <td></td> <td>-</td>		Permanency Planning	PH	7	\leftrightarrow		-
Remand Custody RC 4 ▲ - +4 Remand Visitation RV 4 ▲ - +4 Temporary Detention Order TD 4 ▲ +300.0% +3 Other OT 3 ↔ - -5 Terminate Parental Rights TP 3 ▼ -25.0% -1 Truancy TR 3 ▲ - +3 Child at Risk RI 2 ▲ - +3 Child at Risk RI 2 ▼ -71.4% -5 Special Immigrant Juvenile Status SI 2 ▼ -66.7% -4 Civil Violation CI 1 ▲ - +1 Emergency Custody Order EC 1 ↔ - +1 Entrustment ET 1 → -75.0% -3 Voluntary Continuing Services and Support Agreen VA 1 ▼ -66.7% -2 Status ST 0 ▼ -100.0% -4 - Conting the Continuing Serv		Non-Family Abuse Protective Order	AP	4	▼	-63.6%	-7
Remand Visitation RV 4 ▲ - +44 Temporary Detention Order TD 4 ▲ +300.0% +3 Other OT 3 ↔ - - Terminate Parental Rights TP 3 ▼ -25.0% -1 Truancy TR 3 ▲ - +3 Child at Risk RI 2 ▲ - +2 Felony DF 2 ▼ -71.4% -5 Special Immigrant Juvenile Status SI 2 ▼ -71.4% -5 Special Immigrant Juvenile Status SI 2 ▼ -66.7% -4 Emergency Custody Order EC 1 A - +1 Emergency Custody Order EC 1 A - +1 Relief of Custody CR 1 A - +1 Show Cause SC 1 ▼ -75.0% -3 Voluntary Continuing Services and Support Agreen VA 1 ▼ -66.7% -2			PT	4	A	+33.3%	+1
Temporary Detention Order TD 4 ▲ +300.0% +3 Other OT 3 ↔ Terminate Parental Rights TP 3 ▼ -25.0% -1 Truancy TR 3 ▲ - +3 Child at Risk RI 2 ▲ - +2 Felony DF 2 ▼ -71.4% -5 Special Immigrant Juvenile Status SI 2 ▼ -66.7% -4 Civil Violation CI 1 ▲ - +1 Emergency Custody Order EC 1 → - +1 Emergency Custody Order EC 1 → - - +1 Relief of Custody CR 1 A - +1 - - +1 Show Cause SC 1 ▼ -75.0% -3 -3 -75.0% -3 -3 -75.0% -3 -2 -100.0% -4 -4 -100.0% -4 -4 -100.0%		Remand Custody	RC	4	A	-	+4
Other OT 3 → -25.0% -1 Terminate Parental Rights TP 3 ▼ -25.0% -1 Truancy TR 3 ▲ - +3 Child at Risk RI 2 ▲ - +2 Felony DF 2 ▼ -71.4% -5 Special Immigrant Juvenile Status SI 2 ▼ -66.7% -4 Civil Violation CI 1 ▲ - +1 Emergency Custody Order EC 1 → - +1 Emergency Custody Order ET 1 → - +1 Relief of Custody CR 1 → - +1 Show Cause SC 1 ▼ -75.0% -3 Voluntary Continuing Services and Support Agreen VA 1 ▼ -66.7% -2 Status ST 0 ▼ -100.0% -4 Total 293 ▼ -8.2% -26		Remand Visitation	RV	4	A	-	+4
Other OT 3 → -25.0% -1 Treminate Parental Rights TP 3 ▼ -25.0% -1 Truancy TR 3 ▲ - +3 Child at Risk RI 2 ▲ - +2 Felony DF 2 ▼ -71.4% -5 Special Immigrant Juvenile Status SI 2 ▼ -66.7% -4 Civil Violation CI 1 ▲ - +1 Emergency Custody Order EC 1 → - +1 Emergency Custody Order ET 1 → - +1 Relief of Custody CR 1 → - +1 Show Cause SC 1 ▼ -75.0% -3 Voluntary Continuing Services and Support Agreen VA 1 ▼ -66.7% -2 Status ST 0 ▼ -100.0% -4 Total 293 ▼ -8.2% -26		Temporary Detention Order	TD	4	A	+300.0%	+3
Truancy TR 3 ▲ - +3 Child at Risk RI 2 ▲ - +2 Felony DF 2 ▼ -71.4% -5 Special Immigrant Juvenile Status SI 2 ▼ -66.7% -4 Civil Violation CI 1 ▲ - +1 Emergency Custody Order EC 1 ↔ - +1 Entrustment ET 1 ↔ - +1 Relief of Custody CR 1 ★ - +1 Show Cause SC 1 ▼ -75.0% -3 Voluntary Continuing Services and Support Agreen VA 1 ▼ -66.7% -2 Status ST 0 ▼ -100.0% -4 Total 293 ▼ -8.2% -26			ОТ	3	\leftrightarrow		-
Truancy TR 3 ▲ - +3 Child at Risk RI 2 ▲ - +2 Felony DF 2 ▼ -71.4% -5 Special Immigrant Juvenile Status SI 2 ▼ -66.7% -4 Civil Violation CI 1 ▲ - +1 Emergency Custody Order EC 1 ↔ - +1 Entrustment ET 1 ↔ - +1 Relief of Custody CR 1 ▲ - +1 Show Cause SC 1 ▼ -75.0% -3 Voluntary Continuing Services and Support Agreen VA 1 ▼ -66.7% -2 Status ST 0 ▼ -100.0% -4 Total 293 ▼ -8.2% -26		Terminate Parental Rights	TP	3	▼	-25.0%	-1
Child at Risk RI 2 ▲ - +2 Felony DF 2 ▼ -71.4% -5 Special Immigrant Juvenile Status SI 2 ▼ -66.7% -4 Civil Violation CI 1 ▲ - +1 Emergency Custody Order EC 1 → - +1 Entrustment ET 1 → - +1 Relief of Custody CR 1 ▲ - +1 Show Cause SC 1 ▼ -75.0% -3 Voluntary Continuing Services and Support Agreen VA 1 ▼ -66.7% -2 Status ST 0 ▼ -100.0% -4 Total 293 ▼ -8.2% -26			TR		A	-	+3
Felony			RI		A	-	+2
Special Immigrant Juvenile Status SI 2 ▼ -66.7% -4 Civil Violation CI 1 ▲ - +1 Emergency Custody Order EC 1 ⇔ - +1 Entrustment ET 1 ⇔ - +1 Relief of Custody CR 1 ▲ - +1 Show Cause SC 1 ▼ -75.0% -3 Voluntary Continuing Services and Support Agreen VA 1 ▼ -66.7% -2 Status ST 0 ▼ -100.0% -4 Total 293 ▼ -8.2% -26		Felony	DF		▼	-71.4%	
Civil Violation CI 1 ▲ - +1 Emergency Custody Order EC 1 ↔ - Entrustment ET 1 ↔ - Relief of Custody CR 1 ▲ - +1 Show Cause SC 1 ▼ -75.0% -3 Voluntary Continuing Services and Support Agreen VA 1 ▼ -66.7% -2 Status ST 0 ▼ -100.0% -4 Total 293 ▼ -8.2% -26			SI		▼		
Emergency Custody Order EC 1 → - Entrustment ET 1 → - - Relief of Custody CR 1 ▲ - +1 Show Cause SC 1 ▼ -75.0% -3 Voluntary Continuing Services and Support Agreen VA 1 ▼ -66.7% -2 Status ST 0 ▼ -100.0% -4 Total 293 ▼ -8.2% -26			CI	1	A	-	
Entrustment ET 1 → - - Relief of Custody CR 1 ▲ - +1 Show Cause SC 1 ▼ -75.0% -3 Voluntary Continuing Services and Support Agreen VA 1 ▼ -66.7% -2 Status ST 0 ▼ -100.0% -4 Total 293 ▼ -8.2% -26			EC	1	\Leftrightarrow		-
Relief of Custody CR 1 ▲ - +1 Show Cause SC 1 ▼ -75.0% -3 Voluntary Continuing Services and Support Agreen VA 1 ▼ -66.7% -2 Status ST 0 ▼ -100.0% -4 Total 293 ▼ -8.2% -26			ET	1	\leftrightarrow		-
Show Cause SC 1 ▼ -75.0% -3 Voluntary Continuing Services and Support Agreen VA 1 ▼ -66.7% -2 Status ST 0 ▼ -100.0% -4 Total 293 ▼ -8.2% -26			CR	1	A	_	+1
Voluntary Continuing Services and Support Agreen VA 1 ▼ -66.7% -2 Status ST 0 ▼ -100.0% -4 Total 293 ▼ -8.2% -26				1	<u></u>	-75.0%	
Status ST 0 ▼ -100.0% -4 Total 293 ▼ -8.2% -26				1			-2
Total 293 ▼ -8.2% -26				Ó			
GRAND TOTAL 574 ▼ -2.7% -16							
		GRAND TOTAL		574	▼	-2 7%	-16

Category	Summary	Change	% Change	Absolute Change
Adult Criminal	91	▼	-16.5%	-18
Child Dependency	48	A	+60.0%	+18
Child in Need of Services/Supervision	10	A	+11.1%	+1
Custody and Visitation	175	A	-11.6%	-23

^{*} Compared to same time period as previous year

^{**} Case Type Categories are defined in the 2017 Virginia Judicial Workload Assessment

The data reported reflect the case management system. The case types reported may not necessitate judicial involvement.

CPSS - JCMS CASELOAD STATISTICS OF THE JUVENILE & DOMESTIC RELATIONS DISTRICT COURTS January 2025 thru June 2025 Dispositions (Compared to January 2024 thru June 2024)				Greene FIPS: 079	
Dalinguage	10	_	20.70/	12	
Delinquency	19	•	-38.7%	-12	
Juvenile Miscellaneous	0	▼	-100.0%	-4	
New to Workload Study	3	A	-50.0%	-3	
Other	64	A	+30.6%	+15	
Protective Orders	39	A	-18.8%	-9	
Support	107	A	+32.1%	+26	
Traffic	18	▼	-28.0%	-7	

GRAND TOTAL

574

The data reported reflect the case management system. The case types reported may not necessitate judicial involvement.

-16

-2.7%


^{*} Compared to same time period as previous year

^{**} Case Type Categories are defined in the 2017 Virginia Judicial Workload Assessment

January 2025 thru June 2025 Dispositions (Compared to January 2024 thru June 2024)

Louisa

District: 16 FIPS: 109



Dispositions by Division & Code

Division	Case Type Description	Code	Summary	Change	% Change	Absolute Change
Adult	Show Cause	SC	169	A	+59.4%	+63
Adult	Other	ОТ	133	A	+8.1%	+1(
	Misdemeanor	CM	112	▼	-27.7%	-43
	Civil Support	VS	80	▼	-11.1%	-1(
	Capias	CA	49	A	+32.4%	+1
	Felony	CF	34	▼	-38.2%	-2
	Family Abuse - Protective Order	FP	29	▼	-17.1%	-
	Motion - Protective Order	MP	9	▼	-10.0%	-
	Violation of Protective Order	PV	4	▼	-71.4%	-1
	Remand Support	RS	2	▼	-50.0%	-
	Restricted License for Non-Support	SL	1	▼	-75.0%	-,
	Bond Forfeiture	BF	0	▼	-100.0%	-1
	Non-Family Abuse Protective Order	AP	0	▼	-100.0%	-2
	Total		622	▼	-2.2%	-14
Juvenile	Custody Visitation	CV	296	▼	-17.3%	-62
	Misdemeanor	DM	36	A	+9.1%	+3
	Traffic	T	23	▼	-59.6%	-3-
	Motion - Protective Order	MP	15	A	+200.0%	+1
	Felony	DF	10	A	+66.7%	+-
	Paternity	PT	8	▼	-20.0%	-7
	Permanency Planning	PH	7	▼	-36.4%	
	Abuse and Neglect	AN	6	A	+20.0%	+
	Child In Need of Services	CS	5	▼	-61.5%	-
	Remand Custody	RC	5	▼	-16.7%	-
	Remand Visitation	RV	5	▼	-16.7%	-
	Temporary Detention Order	TD	5	A	+400.0%	+
	Foster Care Review	FC	4	▼	-33.3%	-7
	Initial Foster Care	IF	4	A	+100.0%	+
	Non-Family Abuse Protective Order	AP	4	A	+33.3%	+
	Terminate Parental Rights	TP	4	▼	-20.0%	-
	Civil Violation	CI	3	▼	-25.0%	-
	Other	OT	2	A	-	+
	Show Cause	SC	2	A	+100.0%	+
	Capias	CA	1	▼	-75.0%	-:
	Truancy	TR	1	▼	-80.0%	-4
	Emergency Custody Order	EC	0	▼	-100.0%	-
	Entrustment	ET	0	▼	-100.0%	-3
	Status	ST	0	▼	-100.0%	
	Voluntary Continuing Services and Suppor	t Agreen VA	0	▼	-100.0%	- 3
	Total		446	▼	-18.8%	-103
	GRAND TOTAL		1,068	▼	-9.9%	-117

Category	Summary	Change	% Change	Absolute Change
Adult Criminal	255	▼	-17.7%	-55
Child Dependency	25	▼	-28.6%	-10
Child in Need of Services/Supervision	6	▼	-66.7%	-12

^{*} Compared to same time period as previous year

^{**} Case Type Categories are defined in the 2017 Virginia Judicial Workload Assessment

The data reported reflect the case management system. The case types reported may not necessitate judicial involvement.

CPSS - JCMS CASELOAD STATISTICS OF THE JUVENILE & DOMESTIC RELATIONS D	DISTRICT COURTS
--	-----------------

January 2025 thru June 2025 Dispositions (Compared to January 2024 thru June 2024)

Louisa District: 16 FIPS: 109

Custody and Visitation	304	▼	-17.4%	-64
Delinquency	49	A	+11.4%	+5
Juvenile Miscellaneous	0	▼	-100.0%	-1
New to Workload Study	3	▼	-25.0%	-1
Other	152	A	+7.8%	+11
Protective Orders	57	A	+3.6%	+2
Support	194	A	+27.6%	+42
Traffic	23	▼	-59.6%	-34
GRAND TOTAL	1,068	▼	-9.9%	-117

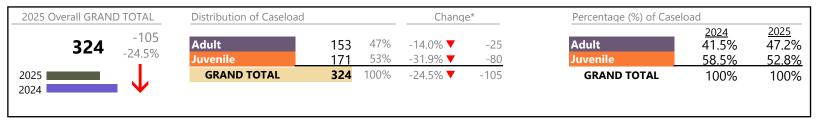
^{*} Compared to same time period as previous year

^{**} Case Type Categories are defined in the 2017 Virginia Judicial Workload Assessment

Madison

January 2025 thru June 2025 Dispositions (Compared to January 2024 thru June 2024)

District: 16 FIPS: 113



Dispositions by Division & Code

Division	Case Type Description	Code	Summary	Change	% Change	Absolute Change
Adult	Show Cause	SC	43	▼	-10.4%	-5
Adult	Civil Support	VS	29	▼	-3.3%	-1
	Misdemeanor	CM	25	▼	-34.2%	-13
	Other	OT	21	A	+10.5%	+2
	Family Abuse - Protective Order	FP	14	▼	-12.5%	-2
	Capias	CA	8	A	+14.3%	+1
	Felony	CF	6	▼	-33.3%	-3
	Non-Family Abuse Protective Order	AP	3	\leftrightarrow		-
	Motion - Protective Order	MP	2	▼	-50.0%	-2
	Restricted License for Non-Support	SL	1	A	-	+1
	Violation of Protective Order	PV	1	▼	-75.0%	-3
	Total		153	▼	-14.0%	-25
Juvenile	Custody Visitation	CV	109	▼	-31.4%	-50
Juvernie	Foster Care Review	FC	11	A	+450.0%	+9
	Misdemeanor	DM	11	▼	-26.7%	-4
	Abuse and Neglect	AN	9	▼	-25.0%	-3
	Initial Foster Care	IF	8	▼	-38.5%	-5
	Permanency Planning	PH	8	▼	-52.9%	-9
	Traffic	T	5	▼	-37.5%	-3
	Paternity	PT	3	A	-	+3
	Voluntary Continuing Services and Suppor	t Agreen VA	3	A	-	+3
	Entrustment	ET	1	\leftrightarrow		-
	Felony	DF	1	▼	-66.7%	-2
	Status	ST	1	▼	-50.0%	-1
	Terminate Parental Rights	TP	1	▼	-87.5%	-7
	Child In Need of Services	CS	0	▼	-100.0%	-3
	Civil Violation	CI	0	▼	-100.0%	-6
	Non-Family Abuse Protective Order	AP	0	▼	-100.0%	-2
	Total		171	▼	-31.9%	-80
	GRAND TOTAL		324	▼	-24.5%	-105

Category	Summary	Change	% Change	Absolute Change
Adult Criminal	44	▼	-41.3%	-31
Child Dependency	41	A	-22.6%	-12
Child in Need of Services/Supervision	0	▼	-100.0%	-3
Custody and Visitation	112	A	-29.6%	-47
Delinquency	12	▼	-33.3%	-6
Juvenile Miscellaneous	1	▼	-50.0%	-1
New to Workload Study	0	▼	-100.0%	-6
Other	21	A	+10.5%	+2
Protective Orders	19	▼	-24.0%	-6
Support	69	A	+13.1%	+8
Traffic	5	▼	-37.5%	-3
GRAND TOTAL	324	•	-24.5%	-105

^{*} Compared to same time period as previous year

^{**} Case Type Categories are defined in the 2017 Virginia Judicial Workload Assessment

The data reported reflect the case management system. The case types reported may not necessitate judicial involvement.

District: 16 FIPS: 113

January 2025 thru June 2025 Dispositions (Compared to January 2024 thru June 2024)

7/16/2025 10:10:52AM Source: SCV-SQL-Information

January 2025 thru June 2025 Dispositions (Compared to January 2024 thru June 2024)

Orange
District: 16 FIPS: 137

2025 Overall GRAND TOTAL Distribution of Caseload Change* Percentage (%) of Caseload 2025 <u>2024</u> -133 56% Adult Adult 599 -2.4% **T** -15 51.0% 56.0% -11.1% Juvenile 44% -20.0% **▼** -118 49.0% 44.0% 471 Juvenile **GRAND TOTAL GRAND TOTAL** 2025 1,070 100% -11.1% **▼** -133 100% 100% 2024

Dispositions by Division & Code

Division	Case Type Description	Code	Summary	Change	% Change	Absolute Change
Adult	Show Cause	SC	127	▼	-27.0%	-47
Adult	Civil Support	VS	122	▼	-4.7%	-6
	Misdemeanor	CM	102	A	+1.0%	+1
	Other	ОТ	88	A	+29.4%	+20
	Family Abuse - Protective Order	FP	52	▼	-1.9%	-1
	Capias	CA	46	A	+31.4%	+11
	Felony	CF	40	A	+25.0%	+8
	Motion - Protective Order	MP	8	\leftrightarrow		-
	Non-Family Abuse Protective Order	AP	5	A	+25.0%	+1
	Violation of Protective Order	PV	4	A	+33.3%	+1
	Restricted License for Non-Support	SL	3	A	-	+3
	Remand Support	RS	1	▼	-85.7%	-6
	Return of Desposit (Bondsman)	RD	1	A	-	+1
	Bond Forfeiture	BF	0	▼	-100.0%	-1
	Total	-	599	▼	-2.4%	-15
Juvenile	Custody Visitation	CV	320	▼	-13.5%	-50
Juvenne	Misdemeanor	DM	17	▼	-46.9%	-15
	Permanency Planning	PH	16	▼	-5.9%	-1
	Status	ST	16	A	+14.3%	+2
	Traffic	T	13	A	+18.2%	+2
	Voluntary Continuing Services and Support A	green VA	12	A	+71.4%	+5
	Foster Care Review	FC	11	▼	-8.3%	-1
	Child In Need of Services	CS	10	▼	-44.4%	-8
	Paternity	PT	9	A	+80.0%	+4
	Felony	DF		▼	-70.8%	-17
	Remand Custody	RC	7	▼	-22.2%	-2
	Remand Visitation	RV	7	▼	-30.0%	-3
	Truancy	TR	6	\leftrightarrow		-
	Abuse and Neglect	AN	5	\leftrightarrow		-
	Initial Foster Care	IF	5	▼	-28.6%	-2
	Entrustment	ET	4	<u> </u>	-	+4
	Temporary Detention Order	TD	2		-33.3%	-1
	Terminate Parental Rights	TP	2	•	-85.7%	-12
	Capias	CA	1	<u> </u>	- 02.20/	+1
	Other	OT	1		-83.3%	-5
	Civil Violation	CI	0		-100.0%	-8 -1
	Emancipation	EP EC	0	*	-100.0%	- I -1
	Emergency Custody Order		0	•	-100.0%	
	Family Abuse - Protective Order	FP	0	*	-100.0%	-1
	Motion - Protective Order	MP	0		-100.0%	-2
	Non-Family Abuse Protective Order Special Immigrant Juvenile Status	AP SI	0	*	-100.0% -100.0%	-4 -2
	Total	21	471	<u>▼</u>	-100.0% - 20.0 %	- <u>-</u>
	GRAND TOTAL		1,070	▼	-11.1%	-133

^{*} Compared to same time period as previous year

^{**} Case Type Categories are defined in the 2017 Virginia Judicial Workload Assessment

January 2025 thru June 2025 Dispositions (Compared to January 2024 thru June 2024)

Orange
District: 16 FIPS: 137

Dispositions by Major Case Category**				
Category	Summary	Change	% Change	Absolute Change
Adult Criminal	269	▼	-8.5%	-25
Child Dependency	55	A	-11.3%	-7
Child in Need of Services/Supervision	16	▼	-33.3%	-8
Custody and Visitation	329	A	-12.3%	-46
Delinquency	25	A	-55.4%	-31
Juvenile Miscellaneous	16	▼	+6.7%	+1
New to Workload Study	0	▼	-100.0%	-10
Other	107	A	+2.9%	+3
Protective Orders	65	▼	-9.7%	-7
Support	175	A	-2.8%	-5
Traffic	13	A	+18.2%	+2
GRAND TOTAL	1,070		-11.1%	-133


^{*} Compared to same time period as previous year

^{**} Case Type Categories are defined in the 2017 Virginia Judicial Workload Assessment

Arlington

January 2025 thru June 2025 Dispositions (Compared to January 2024 thru June 2024)

District: 17 FIPS: 013



Dispositions by Division & Code

Division	Case Type Description	Code	Summary	Change	% Change	Absolute Change
Adult	Misdemeanor	CM	285	A	+4.8%	+13
Aduit	Civil Support	VS	202	▼	-4.7%	-10
	Other	ОТ	175	A	+40.0%	+50
	Show Cause	SC	171	A	-0.6%	-1
	Felony	CF	126	A	+41.6%	+37
	Capias	CA	115	A		-
	Family Abuse - Protective Order	FP	79	A	+17.9%	+12
	Motion - Protective Order	MP	9	▼	-10.0%	-1
	Non-Family Abuse Protective Order	AP	7	A	+75.0%	+3
	Restricted License for Non-Support	SL	6	A	+500.0%	+5
	Protective Order	PC	4	A	-	+4
	Violation Family Abuse Protective Order	PS	1	A	-	+1
	Violation of Protective Order	PV	0	▼	-100.0%	-1
	Total		1,180	A	10.5%	+112
Juvenile	Custody Visitation	CV	428	A	+2.6%	+11
Juvernie	Misdemeanor	DM	222	A	+26.9%	+47
	Felony	DF	158	A	+15.3%	+21
	Civil Violation	CI	106	▼	-14.5%	-18
	Special Immigrant Juvenile Status	SI	63	A	+600.0%	+54
	Status	ST	54	▼	-28.0%	-21
	Traffic	T	45	A	+18.4%	+7
	Abuse and Neglect	AN	43	A	+13.2%	+5
	Child In Need of Services	CS	38	A	+26.7%	+8
	Paternity	PT	35	A	+94.4%	+17
	Truancy	TR	28	▼	-36.4%	-16
	Show Cause	SC	26	▼	-58.7%	-37
	Foster Care Review	FC	19	A	+46.2%	+6
	Permanency Planning	PH	19	▼	-40.6%	-13
	Non-Family Abuse Protective Order	AP	14	▼	-46.2%	-12
	Terminate Parental Rights	TP	14	▼	-6.7%	-1
	Capias	CA	13	A	+85.7%	+6
	Initial Foster Care	IF	8	▼	-20.0%	-2
	Motion - Protective Order	MP	5	A	+150.0%	+3
	Protective Order	PC	2	A	-	+2
	Voluntary Continuing Services and Support	•	2	▼	-33.3%	-1
	Other	OT	1	A	-	+1
	Emergency Custody Order	EC	0	▼	-100.0%	-1
	Entrustment	ET	0	▼	-100.0%	-4
	Family Abuse - Protective Order	FP	0	▼	-100.0%	-1
	Mental Commitment	MC	0	▼	-100.0%	-1
	Relief of Custody	CR	0	▼	-100.0%	-1
	Remand Custody	RC	0	<u> </u>	-100.0%	-1
	Temporary Detention Order	TD	0	<u>▼</u>	-100.0%	-1
	Total		1,343	A	4.4%	+57
	GRAND TOTAL		2,523	A	7.2%	+169

^{*} Compared to same time period as previous year

^{**} Case Type Categories are defined in the 2017 Virginia Judicial Workload Assessment

The data reported reflect the case management system. The case types reported may not necessitate judicial involvement.

January 2025 thru June 2025 Dispositions (Compared to January 2024 thru June 2024)

ArlingtonDistrict: 17 FIPS: 013

Dispositions by Major Case Category**				
Category	Summary	Change	% Change	Absolute Change
Adult Criminal	607	A	+4.5%	+26
Child Dependency	105	▼	-9.5%	-11
Child in Need of Services/Supervision	76	A	-7.3%	-6
Custody and Visitation	463	A	+6.4%	+28
Delinquency	411	A	+9.9%	+37
Juvenile Miscellaneous	54	▼	-28.0%	-21
New to Workload Study	169	A	+27.1%	+36
Other	176	A	+36.4%	+47
Protective Orders	114	A	+3.6%	+4
Support	303	A	+7.8%	+22
Traffic	45	A	+18.4%	+7
GRAND TOTAL	2,523	A	7.2%	+169

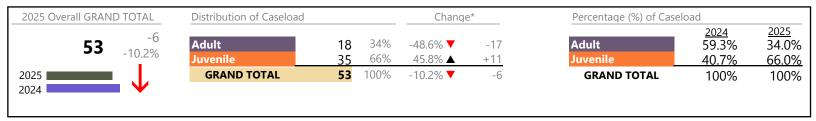
^{*} Compared to same time period as previous year

^{**} Case Type Categories are defined in the 2017 Virginia Judicial Workload Assessment

Falls Church

January 2025 thru June 2025 Dispositions (Compared to January 2024 thru June 2024)

District: 17 FIPS: 610



Dispositions by Division & Code

Division	Case Type Description	Code	Summary	Change	% Change	Absolute Change
Adult	Misdemeanor	CM	6	▼	-14.3%	-1
Adult	Other	ОТ	6	▼	-14.3%	-1
	Civil Support	VS	3	▼	-25.0%	-1
	Family Abuse - Protective Order	FP	1	▼	-66.7%	-2
	Non-Family Abuse Protective Order	AP	1	A	-	+1
	Violation of Protective Order	PV	1	A	-	+1
	Capias	CA	0	▼	-100.0%	-3
	Felony	CF	0	▼	-100.0%	-8
	Show Cause	SC	0		-100.0%	-3
	Total		18	▼	-48.6%	-17
Juvenile	Custody Visitation	CV	11	A	+175.0%	+7
Juvenne	Traffic	T	8	A	+60.0%	+3
	Misdemeanor	DM	6	▼	-33.3%	-3
	Felony	DF	4	A	+100.0%	+2
	Status	ST	2	A	+100.0%	+1
	Truancy	TR	2	A	-	+2
	Abuse and Neglect	AN	1	\leftrightarrow		-
	Special Immigrant Juvenile Status	SI	1	\Leftrightarrow		-
	Child In Need of Services	CS	0	▼	-100.0%	-1
	Total		35	A	45.8%	+11
	GRAND TOTAL		53	▼	-10.2%	-6

Category	Summary	Change	% Change	Absolute Change
Adult Criminal	7	A	-65.0%	-13
Child Dependency	1	\leftrightarrow		0
Child in Need of Services/Supervision	2	A	+100.0%	+1
Custody and Visitation	11	A	+175.0%	+7
Delinquency	10	A	-9.1%	-1
Juvenile Miscellaneous	2	A	+100.0%	+1
New to Workload Study	1	\leftrightarrow		0
Other	6	▼	-14.3%	-1
Protective Orders	2	A	-33.3%	-1
Support	3	▼	-40.0%	-2
Traffic	8	A .	+60.0%	+3
GRAND TOTAL	53	▼	-10.2%	-6

^{*} Compared to same time period as previous year


^{**} Case Type Categories are defined in the 2017 Virginia Judicial Workload Assessment

The data reported reflect the case management system. The case types reported may not necessitate judicial involvement.

Alexandria

January 2025 thru June 2025 Dispositions (Compared to January 2024 thru June 2024)

District: 18 FIPS: 510



Dispositions by Division & Code

Division	Case Type Description	Code	Summary	Change	% Change	Absolute Change
Adult	Misdemeanor	CM	278	▼	-4.5%	-13
Aduit	Other	OT	236	▼	-9.6%	-25
	Civil Support	VS	225	A	+13.6%	+27
	Family Abuse - Protective Order	FP	88	▼	-7.4%	-7
	Felony	CF	77	▼	-9.4%	-8
	Show Cause	SC	75	A	+4.2%	+3
	Capias	CA	62	A	-12.7%	-9
	Protective Order	PC	32	A	+166.7%	+20
	Motion - Protective Order	MP	15	A	+87.5%	+7
	Restricted License for Non-Support	SL	7	A	-	+7
	Non-Family Abuse Protective Order	AP	4	\leftrightarrow		-
	Violation of Protective Order	PV	4	▼	-33.3%	-2
	Bond Forfeiture	BF	3	▼	-76.9%	-10
	Total		1,106	▼	-0.9%	-10
Juvenile	Custody Visitation	CV	442	▼	-11.2%	-56
Javenne	Misdemeanor	DM	154	A	+10.8%	+15
	Status	ST	93	▼	-1.1%	-1
	Felony	DF	68	A	+15.3%	+9
	Paternity	PT	56	A	+300.0%	+42
	Abuse and Neglect	AN	24	A	+50.0%	+8
	Traffic	Т	22	▼	-18.5%	-5
	Foster Care Review	FC	17	▼	-22.7%	-5
	Initial Foster Care	IF	15	▼	-6.3%	-1
	Permanency Planning	PH	15	▼	-42.3%	-11
	Temporary Detention Order	TD	12	A	+33.3%	+3
	Motion - Protective Order	MP	9	▼	-75.0%	-27
	Non-Family Abuse Protective Order	AP	8	▼	-33.3%	-4
	Truancy	TR	7	▼	-53.3%	-8
	Emergency Custody Order	EC	6	A	+20.0%	+1
	Special Immigrant Juvenile Status	SI	6	▼	-60.0%	-9
	Voluntary Continuing Services and Support Agreer	Y VA	6	A	+100.0%	+3
	Other	OT	5	▼	-75.0%	-15
	Relief of Custody	CR	4	\leftrightarrow		-
	Terminate Parental Rights	TP	3	▼	-66.7%	-6
	Child In Need of Services	CS	1	▼	-50.0%	-1
	Show Cause	SC	1	A	-87.5%	-7
	Civil Violation	CI	0	▼	-100.0%	-7
	Entrustment	ET	0	▼	-100.0%	-2
	Family Abuse - Protective Order	FP	0	▼	-100.0%	-2
	Mental Commitment	MC	0	▼	-100.0%	-2
	Protective Order	PC	0	▼	-100.0%	-1
	Total		974	▼	-8.4%	-89
	GRAND TOTAL		2,080	▼	-4.5%	-99

^{*} Compared to same time period as previous year

^{**} Case Type Categories are defined in the 2017 Virginia Judicial Workload Assessment

The data reported reflect the case management system. The case types reported may not necessitate judicial involvement.

District: 18 FIPS: 510

Alexandria

January 2025 thru June 2025 Dispositions (Compared to January 2024 thru June 2024)

District: 1

Dispositions by Major Case Category**				
Category	Summary	Change	% Change	Absolute Change
Adult Criminal	485	A	-6.0%	-31
Child Dependency	84	▼	-14.3%	-14
Child in Need of Services/Supervision	9	A	-47.1%	-8
Custody and Visitation	498	A	-2.7%	-14
Delinquency	222	▼	+7.2%	+15
Juvenile Miscellaneous	93	▼	-1.1%	-1
New to Workload Study	6	▼	-72.7%	-16
Other	259	▼	-12.8%	-38
Protective Orders	124	▼	-21.0%	-33
Support	278	A	+19.8%	+46
Traffic	22	▼	-18.5%	-5
GRAND TOTAL	2,080	▼	-4.5%	-99

^{*} Compared to same time period as previous year

^{**} Case Type Categories are defined in the 2017 Virginia Judicial Workload Assessment

January 2025 thru June 2025 Dispositions (Compared to January 2024 thru June 2024)

Fairfax District: 19 FIPS: 059

2025 Overall GRAND TOTAL Distribution of Caseload Change* Percentage (%) of Caseload 2025 <u>2024</u> -344 Adult Adult 48% 12,118 5,844 -2.3% **T** -140 48.0% 48.2% -2.8% Juvenile 52% -3.1% **T** -204 52.0% 51.8% 6,274 Juvenile **GRAND TOTAL** 12,118 100% -2.8% **T** -344 **GRAND TOTAL** 100% 100% 2024

Dispositions by Division & Code

Division	Case Type Description	Code	Summary	Change	% Change	Absolute Change
Adult	Misdemeanor	CM	1,516	▼	-7.4%	-121
Addit	Civil Support	VS	1,189	A	+10.9%	+117
	Other	OT	902	▼	-17.6%	-193
	Show Cause	SC	697	A	+14.8%	+90
	Felony	CF	558	▼	-7.0%	-42
	Family Abuse - Protective Order	FP	544	▼	-4.9%	-28
	Capias	CA	343	A	+14.3%	+43
	Remand Support	RS	39	A	+21.9%	+7
	Protective Order	PC	22	▼	-29.0%	-9
	Non-Family Abuse Protective Order	AP	21	▼	-30.0%	-9
	Violation of Protective Order	PV	8	A	+60.0%	+3
	Motion - Protective Order	MP	3	A	-	+3
	Violation Family Abuse Protective Order	PS	2	\leftrightarrow		_
	Bond Forfeiture	BF	0	▼	-100.0%	-1
	Total		5,844	▼	-2.3%	-140
Juvenile	Custody Visitation	CV	2,617	▼	-1.2%	-33
Javenne		DM	822	A	+4.1%	+32
	Status	ST	672	A	-27.7%	-258
	Traffic	T	666	A	+19.6%	+109
	Felony	DF	381	▼	-6.2%	-25
	Special Immigrant Juvenile Status	SI	357	A	+69.2%	+146
	Temporary Detention Order	TD	125	▼	-3.1%	-4
	Permanency Planning	PH	88	A	+46.7%	+28
	Paternity	PT	84	▼	-29.4%	-35
	Show Cause	SC	72	▼	-16.3%	-14
	Abuse and Neglect	AN	66	▼	-35.9%	-37
	Foster Care Review	FC	44	▼	-29.0%	-18
	Terminate Parental Rights	TP	40	A	+73.9%	+17
	Capias	CA	36	▼	-57.1%	-48
	Remand Custody	RC	32	▼	-13.5%	-5
	Remand Visitation	RV	32	▼	-13.5%	-5
	Voluntary Continuing Services and Support Agreem	VA	28	A	+86.7%	+13
	Non-Family Abuse Protective Order	AP	25	▼	-43.2%	-19
	Initial Foster Care	IF	23	▼	-37.8%	-14
	Truancy	TR	22	▼	-18.5%	-5
	Emergency Custody Order	EC	14	▼	-12.5%	-2
	Child In Need of Services	CS	9	A	+80.0%	+4
	Civil Violation	CI	7	▼	-79.4%	-27
	Family Abuse - Protective Order	FP	5	A	+400.0%	+4
		MP	4	\leftrightarrow		-
	Other	ОТ	1	▼	-88.9%	-8
	Protective Order	PC	1	\leftrightarrow		-
	Relief of Custody	CR	1	A	-	+1
	Emancipation	EP	0	▼	-100.0%	-1
	Total		6,274	▼	-3.1%	-204
	GRAND TOTAL		12,118	▼	-2.8%	-344

^{*} Compared to same time period as previous year

^{**} Case Type Categories are defined in the 2017 Virginia Judicial Workload Assessment

January 2025 thru June 2025 Dispositions (Compared to January 2024 thru June 2024)

District: 19 FIPS: 059


Dispositions by Major Case Category**				
Category	Summary	Change	% Change	Absolute Change
Adult Criminal	2,673	▼	-6.4%	-182
Child Dependency	290	A	-3.3%	-10
Child in Need of Services/Supervision	34	A	-8.1%	-3
Custody and Visitation	2,703	▼	-2.7%	-76
Delinquency	1,307	▼	-3.3%	-45
Juvenile Miscellaneous	672	▼	-27.8%	-259
New to Workload Study	364	▼	+48.6%	+119
Other	1,145	▼	-15.5%	-210
Protective Orders	602	A	-7.5%	-49
Support	1,662	A	+18.7%	+262
Traffic	666	A	+19.6%	+109
GRAND TOTAL	12,118	▼	-2.8%	-344

^{*} Compared to same time period as previous year

^{**} Case Type Categories are defined in the 2017 Virginia Judicial Workload Assessment

January 2025 thru June 2025 Dispositions (Compared to January 2024 thru June 2024)

Fauquier District: 20 FIPS: 061



Dispositions by Division & Code

Division	Case Type Description	Code	Summary	Change	% Change	Absolute Change
Adult	Civil Support	VS	119	▼	-4.0%	-5
Aduit	Misdemeanor	CM	97	▼	-13.4%	-15
	Show Cause	SC	78	▼	-22.8%	-23
	Other	ОТ	49	▼	-31.9%	-23
	Family Abuse - Protective Order	FP	45	▼	-18.2%	-10
	Felony	CF	31	▼	-43.6%	-24
	Capias	CA	23	▼	-36.1%	-13
	Remand Support	RS	18	A	+20.0%	+3
	Motion - Protective Order	MP	14	A	+16.7%	+2
	Violation of Protective Order	PV	7	A	+75.0%	+3
	Non-Family Abuse Protective Order	AP	2	A	+100.0%	+1
	Protective Order	PC	0		-100.0%	-1
	Total		483	▼	-17.9%	-105
Juvenile	Custody Visitation	CV	382	▼	-17.7%	-82
Javenne	Misdemeanor	DM	90	A	+9.8%	+8
	Traffic	Т	65	▼	-16.7%	-13
	Remand Custody	RC	25	A	+47.1%	+8
	Remand Visitation	RV	25	A	+56.3%	+9
	Felony	DF	17	A	+30.8%	+4
	Abuse and Neglect	AN	15	▼	-54.5%	-18
	Foster Care Review	FC	15	A	+7.1%	+1
	Permanency Planning	PH	11	A	+22.2%	+2
	Initial Foster Care	IF	8	\leftrightarrow		-
	Truancy	TR	6	\leftrightarrow	222 221	-
	Civil Violation	CI	4	A	+300.0%	+3
	Entrustment	ET	4	\leftrightarrow	40.007	-
	Motion - Protective Order	MP	4	V	-42.9%	-3
	Show Cause	SC	4	A	-	+4
	Temporary Detention Order	TD	4	<u> </u>	+33.3%	+1
	Terminate Parental Rights	TP	4		-77.8%	-14
	Paternity	PT	3		-40.0%	-2
	Status	ST	3	▼	-25.0%	-1
	Voluntary Continuing Services and Suppo		3	\leftrightarrow	. 100 00/	-
	Family Abuse - Protective Order	FP	2	_	+100.0%	+1
	Non-Family Abuse Protective Order	AP	1	_	-75.0%	-3
	Child at Risk	RI	0		-100.0%	-4
	Child In Need of Services	CS OT	0		-100.0%	-10
	Other		0	▼	-100.0%	-3
	Relief of Custody	CR	0 695	▼ ▼	-100.0% - 14.1%	- <u>2</u>
	Total			*	-14.1%	-114
	GRAND TOTAL		1,178	▼	-15.7%	-219

Dispositions by Major Case Category**

Category	Summary	Change	% Change	Absolute Change
Adult Criminal	209	▼	-24.0%	-66
Child Dependency	60	▼	-36.8%	-35
Child in Need of Services/Supervision	9	A	-43.8%	-7

^{*} Compared to same time period as previous year

^{**} Case Type Categories are defined in the 2017 Virginia Judicial Workload Assessment

The data reported reflect the case management system. The case types reported may not necessitate judicial involvement.

CPSS - JCMS (CASELOAD STA	ATISTICS OF THE	JUVENILE & [DOMESTIC RELA	ATIONS DISTRICT	COURTS
---------------	--------------	-----------------	--------------	---------------	-----------------	--------

January 2025 thru June 2025 Dispositions (Compared to January 2024 thru June 2024)

	Fauquier
District: 20	FIPS: 061

Custody and Visitation	385	▼	-17.9%	-84
Delinquency	108	A	+13.7%	+13
Juvenile Miscellaneous	3	▼	-25.0%	-1
New to Workload Study	4	A	+300.0%	+3
Other	121	_	-4.0%	-5
Protective Orders	68	_	-15.0%	-12
Support	146	▼	-7.6%	-12
Traffic	65	▼	-16.7%	-13
GRAND TOTAL	1,178	▼	-15.7%	-219

^{*} Compared to same time period as previous year

^{**} Case Type Categories are defined in the 2017 Virginia Judicial Workload Assessment

Loudoun

January 2025 thru June 2025 Dispositions (Compared to January 2024 thru June 2024)

District: 20 FIPS: 107



Dispositions by Division & Code

Division	Case Type Description	Code	Summary	Change	% Change	Absolute Change
Adult	Misdemeanor	CM	334	▼	-26.9%	-123
Addit	Show Cause	SC	278	A	+1.8%	+5
	Civil Support	VS	256	▼	-12.9%	-38
	Other	OT	197	▼	-25.7%	-68
	Felony	CF	145	▼	-6.5%	-10
	Family Abuse - Protective Order	FP	135	▼	-18.7%	-31
	Capias	CA	89	A	-21.2%	-24
	Remand Support	RS	21	A	+61.5%	+8
	Motion - Protective Order	MP	17	▼	-34.6%	-9
	Violation of Protective Order	PV	11	▼	-71.1%	-27
	Non-Family Abuse Protective Order	AP	5	A	+25.0%	+1
	Violation Family Abuse Protective Order	PS	1	A	_	+1
	Restricted License for Non-Support	SL	0	▼	-100.0%	-1
	Total		1,489	▼	-17.5%	-316
Juvenile	Custody Visitation	CV	723	▼	-18.4%	-163
Javenne	Traffic	T	314	▼	-7.1%	-24
	Misdemeanor	DM	310	▼	-6.9%	-23
	Felony	DF	185	A	+66.7%	+74
	Mental Commitment	MC	71	A	+317.6%	+54
	Special Immigrant Juvenile Status	SI	64	A	-	+64
	Remand Custody	RC	37	A	+164.3%	+23
	Remand Visitation	RV	31	A	+121.4%	+17
	Permanency Planning	PH	21	A	+31.3%	+5
	Abuse and Neglect	AN	16	A	+6.7%	+1
	Temporary Detention Order	TD	16	▼	-38.5%	-10
	Terminate Parental Rights	TP	16	▼	-23.8%	-5
	Foster Care Review	FC	15	▼	-21.1%	-4
	Truancy	TR	15	A	+66.7%	+6
	Non-Family Abuse Protective Order	AP	13	A	+62.5%	+5
	Show Cause	SC	11	▼	-8.3%	-1
	Capias	CA	10	A	+66.7%	+4
	Status	ST	10	▼	-44.4%	-8
	Paternity	PT	8	A	+60.0%	+3
	Emergency Custody Order	EC	6	▼	-25.0%	-2
	Motion - Protective Order	MP	6	▼	-33.3%	-3
	Child In Need of Services	CS	5	A	+25.0%	+1
	Initial Foster Care	IF	5		-61.5%	-8
	Voluntary Continuing Services and Support		4	À	+100.0%	+2
	Family Abuse - Protective Order	FP	3	_	-	+3
	Entrustment	ET	2	_	_	+2
	Child at Risk	RI	1	_	_	+1
	Other	OT	1 1	A	_	+1
	Relief of Custody	CR	1	\leftrightarrow		-
	Civil Violation	CI	0	▼	-100.0%	-1
	Total		1,920	A	0.7%	+14
	GRAND TOTAL		3,409	▼	-8.1%	-302

^{*} Compared to same time period as previous year

^{**} Case Type Categories are defined in the 2017 Virginia Judicial Workload Assessment

January 2025 thru June 2025 Dispositions (Compared to January 2024 thru June 2024)

GRAND TOTAL

LoudounDistrict: 20 FIPS: 107

-302

-8.1%

Dispositions by Major Case Category** Category Summary Change % Change **Absolute Change** 731 **Adult Criminal** -21.9% -205 Child Dependency 81 -6.9% -6 20 Child in Need of Services/Supervision +53.8% +7 **Custody and Visitation** 731 -18.0% -160 Delinquency 516 +11.7% +54 Juvenile Miscellaneous 10 -8 -44.4% 64 New to Workload Study +6,300.0% +63 380 Other +6.4% +23 179 **Protective Orders** -16.0% -34 383 Support -12 -3.0% Traffic 314 ▼ -7.1% -24


3,409

^{*} Compared to same time period as previous year

^{**} Case Type Categories are defined in the 2017 Virginia Judicial Workload Assessment

January 2025 thru June 2025 Dispositions (Compared to January 2024 thru June 2024)

Rappahannock
District: 20 FIPS: 157



Dispositions by Division & Code

Division	Case Type Description	Code	Summary	Change	% Change	Absolute Change
Adult	Misdemeanor	CM	25	A	+257.1%	+18
Aduit	Other	ОТ	17	A	+88.9%	+8
	Felony	CF	12	A	+20.0%	+2
	Show Cause	SC	10	\leftrightarrow	+42.9%	+3
	Civil Support	VS	8	A	+14.3%	+1
	Family Abuse - Protective Order	FP	4	▼	-20.0%	-1
	Capias	CA	2	A	+100.0%	+1
	Mental Commitment	MC	1	A	-	+1
	Remand Support	RS	1	▼	-66.7%	-2
	Violation of Protective Order	PV	1	A	-	+1
	Motion - Protective Order	MP	0	▼	-100.0%	-2
	Non-Family Abuse Protective Order	AP	0	▼	-100.0%	-1
	Total		81	A	55.8%	+29
Juvenile	Custody Visitation	CV	46	▼	-16.4%	-9
Juvernie	Misdemeanor	DM	13	▼	-48.0%	-12
	Traffic	Т	9	▼	-60.9%	-14
	Remand Visitation	RV	6	\leftrightarrow		-
	Remand Custody	RC	5	▼	-16.7%	-1
	Felony	DF	4	A	-	+4
	Child In Need of Services	CS	3	A	+200.0%	+2
	Foster Care Review	FC	3	A	-	+3
	Paternity	PT	2	A	-	+2
	Capias	CA	1	A	-	+1
	Non-Family Abuse Protective Order	AP	1	A	-	+1
	Permanency Planning	PH	1	A	-	+1
	Show Cause	SC	1	A	-	+1
	Initial Foster Care	IF	0		-100.0%	-1
	Total		95	•	-18.8%	-22
	GRAND TOTAL		176	A	4.1%	+7

Dispositions by Major Case Category**

Summary	Change	% Change	Absolute Change
50	A	+117.4%	+27
4	A	+300.0%	+3
4	A	+300.0%	+3
48	A	-12.7%	-7
18	A	-28.0%	-7
30	A	+25.0%	+6
5	A	-37.5%	-3
8	▼	-11.1%	-1
9	▼	-60.9%	-14
176	A	4.1%	+7
	50 4 4 48 18 30 5 8	50	50


^{*} Compared to same time period as previous year

^{**} Case Type Categories are defined in the 2017 Virginia Judicial Workload Assessment

January 2025 thru June 2025 Dispositions (Compared to January 2024 thru June 2024)

Henry
District: 21 FIPS: 089

District: 21 FIPS: 089



Dispositions by Division & Code

Division	Case Type Description	Code	Summary	Change	% Change	Absolute Change
Adult	Show Cause	SC	225	A	+52.0%	+77
Aduit	Civil Support	VS	202	▼	-18.5%	-46
	Misdemeanor	CM	153	▼	-15.5%	-28
	Other	OT	111	▼	-13.3%	-17
	Felony	CF	79	\leftrightarrow		-
	Capias	CA	63	▼	-11.3%	-8
	Family Abuse - Protective Order	FP	61	▼	-6.2%	-4
	Motion - Protective Order	MP	16	A	+23.1%	+3
	Violation of Protective Order	PV	6	A	+100.0%	+3
	Non-Family Abuse Protective Order	AP	4	A	+100.0%	+2
	Remand Support	RS	4	A	+33.3%	+1
	Restricted License for Non-Support	SL	2	▼	-33.3%	-1
	Protective Order	PC	1	▼	-85.7%	-6
	Bond Forfeiture	BF	0	▼	-100.0%	-1
	Total		927	▼	-2.6%	-25
Juvenile	Custody Visitation	CV	562	▼	-25.1%	-188
Javenne	Misdemeanor	DM	60	A	+13.2%	+7
	Abuse and Neglect	AN	37	▼	-15.9%	-7
	Permanency Planning	PH	30	A	+20.0%	+5
	Status	ST	30	▼	-28.6%	-12
	Foster Care Review	FC	27	▼	-27.0%	-10
	Paternity	PT	22	▼	-33.3%	-11
	Traffic	Т	21	▼	-16.0%	-4
	Temporary Detention Order	TD	17	A	+41.7%	+5
	Initial Foster Care	IF	16	▼	-36.0%	-9
	Felony	DF	12	▼	-55.6%	-15
	Terminate Parental Rights	TP	11	A	+22.2%	+2
	Remand Custody	RC	8	A	+60.0%	+3
	Remand Visitation	RV	8	A	+60.0%	+3
	Mental Commitment	MC	6	A	+500.0%	+5
	Emergency Custody Order	EC	3	A	+200.0%	+2
	Relief of Custody	CR	3	▼	-50.0%	-3
	Child at Risk	RI	2	A	-	+2
	Child In Need of Services	CS	2	A	+100.0%	+1
	Motion - Protective Order	MP	2	A	+100.0%	+1
	Non-Family Abuse Protective Order	AP	2	A	-	+2
	Other	ОТ	2	A	+100.0%	+1
	Voluntary Continuing Services and Suppor	rt Agreen VA	2	A	-	+2
	Capias	CA	1	▼	-50.0%	-1
	Entrustment	ET	1	A	-	+1
	Show Cause	SC	1	\leftrightarrow		-
	Special Immigrant Juvenile Status	SI	1	▼	-75.0%	-3
	Emancipation	EP	Ö	▼	-100.0%	-1
	Truancy	TR	Ö	▼	-100.0%	-3
	Total		889	▼	-20.2%	-225
	GRAND TOTAL		1,816	▼	-12.1%	-250

^{*} Compared to same time period as previous year

^{**} Case Type Categories are defined in the 2017 Virginia Judicial Workload Assessment

January 2025 thru June 2025 Dispositions (Compared to January 2024 thru June 2024)

Henry
District: 21 FIPS: 089

Dispositions by Major Case Category**				
Category	Summary	Change	% Change	Absolute Change
Adult Criminal	382	▼	-12.6%	-55
Child Dependency	129	A	-11.6%	-17
Child in Need of Services/Supervision	2	\leftrightarrow	-50.0%	-2
Custody and Visitation	584	▼	-25.4%	-199
Delinquency	74	▼	-10.8%	-9
Juvenile Miscellaneous	31	A	-27.9%	-12
New to Workload Study	1	▼	-75.0%	-3
Other	158	A	+1.3%	+2
Protective Orders	85	A	+4.9%	+4
Support	349	A	+14.8%	+45
Traffic	21	▼	-16.0%	-4
GRAND TOTAL	1.816		-12.1%	-250

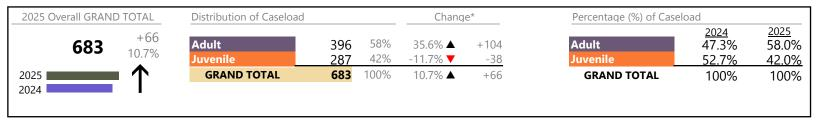
^{*} Compared to same time period as previous year

^{**} Case Type Categories are defined in the 2017 Virginia Judicial Workload Assessment

Martinsville

January 2025 thru June 2025 Dispositions (Compared to January 2024 thru June 2024)

District: 21 FIPS: 690



Dispositions by Division & Code

Division	Case Type Description	Code	Summary	Change	% Change	Absolute Change
Adult	Show Cause	SC	136	A	+94.3%	+66
Addit	Civil Support	VS	71	▼	-9.0%	-7
	Misdemeanor	CM	68	A	+11.5%	+7
	Other	OT	50	A	+25.0%	+10
	Felony	CF	26	A	+160.0%	+16
	Capias	CA	21	A	+31.3%	+5
	Family Abuse - Protective Order	FP	16	A	+60.0%	+6
	Motion - Protective Order	MP	5	A	+150.0%	+3
	Protective Order	PC	1	\Leftrightarrow		-
	Restricted License for Non-Support	SL	1	A	-	+1
	Violation of Protective Order	PV	1	▼	-75.0%	-3
	Total		396	A	35.6%	+104
Juvenile	Custody Visitation	CV	190	▼	-9.5%	-20
Javenne	Misdemeanor	DM	24	A	+14.3%	+3
	Abuse and Neglect	AN	14	A	+250.0%	+10
	Traffic	Т	14	▼	-30.0%	-6
	Emergency Custody Order	EC	10	A	+150.0%	+6
	Felony	DF	7	▼	-56.3%	-9
	Temporary Detention Order	TD	6	▼	-14.3%	-1
	Paternity	PT	5	▼	-44.4%	-4
	Capias	CA	3	A	+200.0%	+2
	Permanency Planning	PH	3	▼	-50.0%	-3
	Child In Need of Services	CS	2	\Leftrightarrow		-
	Foster Care Review	FC	2	A	+100.0%	+1
	Initial Foster Care	IF	2	A	+100.0%	+1
	Truancy	TR	2	▼	-50.0%	-2
	Non-Family Abuse Protective Order	AP	1	A	-	+1
	Remand Custody	RC	1	\leftrightarrow		-
	Voluntary Continuing Services and Suppor	t Agreen VA	1	A	-	+1
	Child at Risk	RI	0	▼	-100.0%	-12
	Motion - Protective Order	MP	0	▼	-100.0%	-3
	Relief of Custody	CR	0	▼	-100.0%	-1
	Remand Visitation	RV	0	▼	-100.0%	-1
	Special Immigrant Juvenile Status	SI	0	▼	-100.0%	-1
	Total		287	▼	-11.7%	-38
	GRAND TOTAL		683	A	10.7%	+66

Category	Summary	Change	% Change	Absolute Change
Adult Criminal	169	A	+31.0%	+40
Child Dependency	22	A	-12.0%	-3
Child in Need of Services/Supervision	4	▼	-33.3%	-2
Custody and Visitation	195	▼	-11.0%	-24
Delinquency	34	A	-10.5%	-4
New to Workload Study	0	▼	-100.0%	-1
Other	67	A	+26.4%	+14

^{*} Compared to same time period as previous year

^{**} Case Type Categories are defined in the 2017 Virginia Judicial Workload Assessment

The data reported reflect the case management system. The case types reported may not necessitate judicial involvement.

CPSS - JCMS CASELOAD STATISTICS OF THE JUVEN January 2025 thru June 2025 Dispositions (Compare		DISTRICT COUR	TS Distri	Martinsvil ct: 21 FIPS: 69	
Protective Orders	22 156	A	+46.7%		+7
Support Traffic	14	▲ ▼	+40.5%	+	+45 -6

683

+66

10.7%

GRAND TOTAL


* Compared to same time period as previous year ** Case Type Categories are defined in the 2017 Virginia Judicial Workload Assessment The data reported reflect the case management system. The case types reported may not necessitate judicial involvement.

7/16/2025 10:10:52AM Source: SCV-SQL-Information

January 2025 thru June 2025 Dispositions (Compared to January 2024 thru June 2024)

Patrick

District: 21 FIPS: 141



Dispositions by Division & Code

Division	Case Type Description	Code	C	Change	0/ Change	Alexalista Classica
	_		, , , , , , , , , , , , , , , , , , ,	Change	% Change	Absolute Change
Adult	Show Cause	SC	100	A	+112.8%	+53
	Civil Support	VS	87	A	+55.4%	+31
	Misdemeanor	CM	62	A	+24.0%	+12
	Other	OT	29		+11.5%	+3
	Family Abuse - Protective Order	FP	18		-21.7%	-5
	Felony	CF	12	▼	-70.0%	-28
	Capias	CA	11		+83.3%	+5
	Motion - Protective Order	MP	7	▼	-22.2%	-2
	Remand Support	RS	1	▼	-50.0%	-1
	Restricted License for Non-Support	SL	1	A	-	+1
Violation Family Abuse Protective O		PS	1	A	-	+1
	Non-Family Abuse Protective Order	AP	0		-100.0%	-2
	Total		329	A	26.1%	+68
Juvenile	Custody Visitation	CV	224	A	+8.7%	+18
Javenne	Abuse and Neglect	AN	29	▼	-51.7%	-31
	Permanency Planning	PH	27	▼	-27.0%	-10
	Misdemeanor	DM	21	A	+133.3%	+12
	Traffic	Т	11	A	+57.1%	+4
	Paternity	PT	9	A	+125.0%	+5
	Felony	DF	7	A	+600.0%	+6
	Temporary Detention Order	TD	6	A	+500.0%	+5
	Terminate Parental Rights	TP	6	▼	-50.0%	-6
	Foster Care Review	FC	5	▼	-68.8%	-11
	Initial Foster Care	IF	4	▼	-76.5%	-13
	Relief of Custody	CR	4	A	+300.0%	+3
	Emergency Custody Order	EC	3	A	+200.0%	+2
	Remand Custody	RC	3	▼	-57.1%	-4
	Remand Visitation	RV	3	▼	-57.1%	-4
	Family Abuse - Protective Order	FP	2	•	+100.0%	+1
	Non-Family Abuse Protective Order	AP	2	\Leftrightarrow	1001070	_
	Show Cause	SC	2	A	_	+2
	Status	ST	2	<u>−</u>		-
	Voluntary Continuing Services and Support Agre		2	\Leftrightarrow		_
	Child In Need of Services	CS	1	\Leftrightarrow		_
	Entrustment	ET	1	•	_	+1
	Motion - Protective Order	MP	1	-	-66.7%	-2
	Capias	CA	Ů	→	-100.0%	-1
	Total	CA	375	<u> </u>	-5.8%	-23
	GRAND TOTAL		704	A	6.8%	+45

Category	Summary	Change	% Change	Absolute Change
Adult Criminal	151	A	+11.9%	+16
Child Dependency	78	A	-46.2%	-67
Child in Need of Services/Supervision	1	\leftrightarrow		0
Custody and Visitation	233	A	+11.0%	+23
Delinquency	30	A	+172.7%	+19

^{*} Compared to same time period as previous year

^{**} Case Type Categories are defined in the 2017 Virginia Judicial Workload Assessment

The data reported reflect the case management system. The case types reported may not necessitate judicial involvement.

CPSS - JCMS CASELOAD STATISTICS OF THE JUVENILE & DOMESTIC RELATIONS DISTRICT COURTS
January 2025 thru June 2025 Dispositions (Compared to January 2024 thru June 2024)

Patrick
District: 21 FIPS: 141

Juvenile Miscellaneous	2	\leftrightarrow		0
Other	45	A	+2.3%	+1
Protective Orders	30	▼	-25.0%	-10
Support	123	A	+92.2%	+59
Traffic	11	A	+57.1%	+4
GRAND TOTAL	704	A	6.8%	+45


^{*} Compared to same time period as previous year

^{**} Case Type Categories are defined in the 2017 Virginia Judicial Workload Assessment

January 2025 thru June 2025 Dispositions (Compared to January 2024 thru June 2024)

Danville

District: 22 FIPS: 590



Dispositions by Division & Code

Division	Case Type Description	Code	Summary	Change	% Change	Absolute Change
A d 14	Misdemeanor	CM	366	A	+6.1%	+21
Adult	Show Cause	SC	306	A	+61.1%	+116
	Other	ОТ	292	A	+7.4%	+20
	Capias	CA	211	A	+1.0%	+2
	Civil Support	VS	166	▼	-2.4%	-4
	Felony	CF	81	A	+50.0%	+27
	Family Abuse - Protective Order	FP	80	A	+70.2%	+33
	Non-Family Abuse Protective Order	AP	9	A	+50.0%	+3
	Motion - Protective Order	MP	2	\leftrightarrow		-
	Restricted License for Non-Support	SL	2	A	_	+2
	Violation of Protective Order	PV	1	▼	-50.0%	-1
	Total		1,516	A	16.9%	+219
Juvenile	Custody Visitation	CV	245	▼	-23.2%	-74
Javenne	Misdemeanor	DM	87	▼	-21.6%	-24
	Truancy	TR	58	▼	-25.6%	-20
	Felony	DF	48	A	+17.1%	+7
	Status	ST	46	A	+2.2%	+1
	Permanency Planning	PH	18	\Leftrightarrow		-
	Foster Care Review	FC	16	A	+60.0%	+6
	Traffic	Т	16	A	+14.3%	+2
	Paternity	PT	12	A	+50.0%	+4
	Initial Foster Care	IF	11	A	+83.3%	+5
	Terminate Parental Rights	TP	9	A	-	+9
	Child In Need of Services	CS	8	\Leftrightarrow		-
	Mental Commitment	MC	7	A	+250.0%	+5
	Abuse and Neglect	AN	6	▼	-14.3%	-1
	Temporary Detention Order	TD	6	A	+50.0%	+2
	Other	OT	5	\leftrightarrow		-
	Family Abuse - Protective Order	FP	4	A	-	+4
	Non-Family Abuse Protective Order	AP	2	▼	-80.0%	-8
	Relief of Custody	CR	2	A	-	+2
	Special Immigrant Juvenile Status	SI	2	A	+100.0%	+1
	Emergency Custody Order	EC	1	\Leftrightarrow		-
	Civil Violation	CI	0	▼	-100.0%	-3
	Emancipation	EP	0	▼	-100.0%	-1
	Entrustment	ET	0	▼	-100.0%	-1
	Voluntary Continuing Services and Suppor	rt Agreen VA	0	▼	-100.0%	-1
	Total		609	▼	-12.2%	-85
	GRAND TOTAL		2,125	A	6.7%	+134

Category	Summary	Change	% Change	Absolute Change
Adult Criminal	819	A	+9.6%	+72
Child Dependency	62	A	+44.2%	+19
Child in Need of Services/Supervision	66	▼	-23.3%	-20
Custody and Visitation	257	A	-21.4%	-70
Delinquency	135	▼	-11.2%	-17

^{*} Compared to same time period as previous year

^{**} Case Type Categories are defined in the 2017 Virginia Judicial Workload Assessment

The data reported reflect the case management system. The case types reported may not necessitate judicial involvement.

CPSS - JCMS CASELOAD STATISTICS OF THE JUVENILE & DOMESTIC RELATIONS DISTRICT COL	RTS
---	-----

January 2025 thru June 2025 Dispositions (Compared to January 2024 thru June 2024)

DanvilleDistrict: 22 FIPS: 590

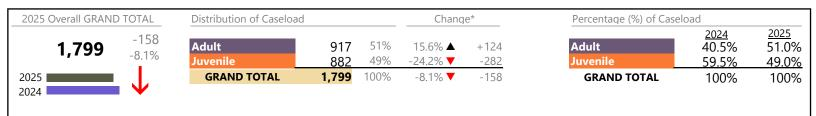
Juvenile Miscellaneous	46	A		0
New to Workload Study	2	\leftrightarrow	-50.0%	-2
Other	311	A	+9.5%	+27
Protective Orders	97	A	+49.2%	+32
Support	314	A	+40.8%	+91
Traffic	16	A	+14.3%	+2
GRAND TOTAL	2,125	A	6.7%	+134

^{*} Compared to same time period as previous year

^{**} Case Type Categories are defined in the 2017 Virginia Judicial Workload Assessment

January 2025 thru June 2025 Dispositions (Compared to January 2024 thru June 2024)

Franklin County
District: 22 FIPS: 067



Dispositions by Division & Code

Division	Case Type Description	Code	Summary	Change	% Change	Absolute Change
	Civil Support	VS	217	△	+5.9%	+12
Adult	Show Cause	SC	184	Ā	+85.9%	+85
	Misdemeanor	CM	174	-	-5.9%	-11
	Other	OT	130	▼	-11.6%	-17
	Felony	CF	93	A	+287.5%	+69
	Family Abuse - Protective Order	FP	47	_	-27.7%	-18
	Capias	CA	36	<u>.</u>	+20.0%	+6
	Non-Family Abuse Protective Order	AP	14	<u></u>	-39.1%	-9
	Motion - Protective Order	MP	10	A	+42.9%	+3
	Violation of Protective Order	PV	10	A	+100.0%	+5
	Remand Support	RS	1	<u></u>	-66.7%	-2
	Restricted License for Non-Support	SL	1	<u> </u>	-	+1
	Total		917	A	15.6%	+124
luuranila	Custody Visitation	CV	474	▼	-25.6%	-163
Juvenile	Misdemeanor	DM	91	▼	-45.5%	-76
	Abuse and Neglect	AN	69	▼	-30.3%	-30
	Felony	DF	33	A	+106.3%	+17
	Permanency Planning	PH	31	A	+10.7%	+3
	Traffic	Т	31	A	+24.0%	+6
	Motion - Protective Order	MP	30	A	+30.4%	+7
	Status	ST	23	▼	-41.0%	-16
	Child In Need of Services	CS	21	▼	-16.0%	-4
	Foster Care Review	FC	14	▼	-33.3%	-7
	Initial Foster Care	IF	13	A	+8.3%	+1
	Temporary Detention Order	TD	8	A	-	+8
	Truancy	TR	8	▼	-46.7%	-7
	Paternity	PT	7	A	+40.0%	+2
	Emergency Custody Order	EC	5	A	-	+5
	Terminate Parental Rights	TP	5	▼	-16.7%	-1
	Entrustment	ET	4	A	-	+4
	Non-Family Abuse Protective Order	AP	4	A	+33.3%	+1
	Remand Custody	RC	2	▼	-86.7%	-13
	Remand Visitation	RV	2	▼	-88.2%	-15
	Restoration of Parental Rights	RR	2	A	-	+2
	Voluntary Continuing Services and Support A	Agreen VA	2	A	-	+2
	Civil Violation	CI	1	\leftrightarrow		-
	Mental Commitment	MC	1	A	-	+1
	Relief of Custody	CR	1	▼	-87.5%	-7
	Capias	CA	0	▼	-100.0%	-1
	Special Immigrant Juvenile Status	SI	0	▼	-100.0%	-1
	Total		882	▼	-24.2%	-282
GRAND TOTAL			1,799	▼	-8.1%	-158

Category	Summary	Change	% Change	Absolute Change
Adult Criminal	358	A	+23.9%	+69
Child Dependency	139	A	-20.1%	-35

^{*} Compared to same time period as previous year

^{**} Case Type Categories are defined in the 2017 Virginia Judicial Workload Assessment

The data reported reflect the case management system. The case types reported may not necessitate judicial involvement.

January 2025 thru June 2025 Dispositions (Compared to January	iary 2024 thru June 2024)	!4 thru June 2024)		FIPS: 067	
Child in Need of Services/Supervision	29	▼	-27.5%	-11	
Custody and Visitation	481	A	-25.1%	-161	
Delinquency	124	▼	-32.6%	-60	
Juvenile Miscellaneous	23	▼	-41.0%	-16	
New to Workload Study	1	▼	-50.0%	-1	
Other	151	A	-17.0%	-31	
Protective Orders	105	A	-13.2%	-16	
Support	357	A	+37.8%	+98	
Traffic	31	A	+24.0%	+6	

1,799

CPSS - JCMS CASELOAD STATISTICS OF THE JUVENILE & DOMESTIC RELATIONS DISTRICT COURTS

GRAND TOTAL

The data reported reflect the case management system. The case types reported may not necessitate judicial involvement.

Franklin County

-8.1%

^{*} Compared to same time period as previous year

^{**} Case Type Categories are defined in the 2017 Virginia Judicial Workload Assessment

Pittsylvania District: 22 FIPS: 143

January 2025 thru June 2025 Dispositions (Compared to January 2024 thru June 2024)

2025 <u>2024</u> 46.6% 46.1% 53.4% 53.9%



Dispositions by Division & Code

Division	Case Type Description	Code	Summary	Change	% Change	Absolute Change
Adult	Civil Support	VS	209	▼	-12.2%	-29
	Misdemeanor	CM	179	▼	-9.1%	-18
	Other	OT	145	\blacksquare		-
	Show Cause	SC	143	A	+12.6%	+16
	Family Abuse - Protective Order	FP	67	▼	-6.9%	-5
	Capias	CA	29	A	+11.5%	+3
	Felony	CF	28	A	+27.3%	+6
	Motion - Protective Order	MP	9	▼	-10.0%	-1
	Violation of Protective Order	PV	7	▼	-12.5%	-1
	Non-Family Abuse Protective Order	AP	4	\Leftrightarrow		-
	Remand Support	RS	2	A	+100.0%	+1
	Restricted License for Non-Support	SL	2	A	-	+2
	Violation Family Abuse Protective Order	PS	1		-50.0%	-1
	Total		825	▼	-3.2%	-27
Juvenile	Custody Visitation	CV	571	▼	-17.1%	-118
Javenne	Misdemeanor	DM	93	A	+232.1%	+65
	Permanency Planning	PH	42	A	+55.6%	+15
	Abuse and Neglect	AN	37	A	+5.7%	+2
	Felony	DF	28	A	+460.0%	+23
	Child In Need of Services	CS	25	A	+13.6%	+3
	Traffic	Т	23	▼	-37.8%	-14
	Foster Care Review	FC	20	\leftrightarrow		-
	Status	ST	19	A	+90.0%	+9
	Child at Risk	RI	13	▼	-23.5%	-4
	Initial Foster Care	IF	12	▼	-25.0%	-4
	Non-Family Abuse Protective Order	AP	12	A	+100.0%	+6
	Paternity	PT	12	▼	-29.4%	-5
	Remand Custody	RC	9	A	-	+9
	Remand Visitation	RV	9	A	-	+9
	Voluntary Continuing Services and Supp	ort Agreen VA	9	▼	-59.1%	-13
	Truancy	TR	8	A	+33.3%	+2
	Temporary Detention Order	TD	7	A	+40.0%	+2
	Terminate Parental Rights	TP	6	\Leftrightarrow		-
	Emergency Custody Order	EC	4	A	+100.0%	+2
	Capias	CA	2	A	-	+2
	Motion - Protective Order	MP	1	▼	-50.0%	-1
	Other	ОТ	1	A	-	+1
	Relief of Custody	CR	1	▼	-50.0%	-1
	Show Cause	SC	1	A	-	+1
	Special Immigrant Juvenile Status	SI	1	A	-	+1
	Civil Violation	CI	0	▼	-100.0%	-1
	Emancipation	EP	Ö	▼	-100.0%	-1
	Total		966	▼	-1.0%	-10
GRAND TOTAL			1,791	▼	-2.0%	-37

^{*} Compared to same time period as previous year

^{**} Case Type Categories are defined in the 2017 Virginia Judicial Workload Assessment

The data reported reflect the case management system. The case types reported may not necessitate judicial involvement.

January 2025 thru June 2025 Dispositions (Compared to January 2024 thru June 2024)

PittsylvaniaDistrict: 22 FIPS: 143

Dispositions by Major Case Category**				
Category	Summary	Change	% Change	Absolute Change
Adult Criminal	333	▼	-7.5%	-27
Child Dependency	140	▼	-3.4%	-5
Child in Need of Services/Supervision	33	A	+17.9%	+5
Custody and Visitation	583	▼	-17.4%	-123
Delinquency	124	A	+275.8%	+91
Juvenile Miscellaneous	19	▼	+72.7%	+8
New to Workload Study	1	A		0
Other	177	A	+15.7%	+24
Protective Orders	93	A	-1.1%	-1
Support	265	A	+1.9%	+5
Traffic	23	▼	-37.8%	-14
GRAND TOTAL	1,791	▼	-2.0%	-37


^{*} Compared to same time period as previous year

^{**} Case Type Categories are defined in the 2017 Virginia Judicial Workload Assessment

Roanoke

January 2025 thru June 2025 Dispositions (Compared to January 2024 thru June 2024)

District: 23 FIPS: 770



Dispositions by Division & Code

Division Case Type Des	scription	Code	Summary	Change	% Change	Absolute Change
Adult Misdemeano	r	CM	649	•	+17.6%	+97
Show Cause		SC	492	A	+94.5%	+239
Other		OT	404	▼	-2.4%	-10
Civil Support		VS	375	▼	-15.2%	-67
	e - Protective Order	FP	214	A	+3.4%	+7
Felony		CF	105	A	+8.2%	+8
	Protective Order	PV	26	A	+100.0%	+13
Motion - Pro	tective Order	MP	23	▼	-8.0%	-2
Non-Family A	Abuse Protective Order	AP	23	A	+53.3%	+8
Capias		CA	19	A	+18.8%	+3
Remand Sup	port	RS	3	▼	-72.7%	-8
	cense for Non-Support	SL	2	▼ 1	-60.0%	-3
Criminal Sup	port	CS	1	A	-	+1
Protective Or		PC	1	A	-	+1
Bond Forfeitu	ure	BF	0	▼	-100.0%	-1
	Total	-	2,337	A	13.9%	+286
Juvenile Custody Visit	ation	CV	1,442	A	+16.0%	+199
Misdemeano		DM	242	A	+33.0%	+60
Permanency	Planning	PH	127	A	+13.4%	+15
Traffic	-	Т	94	A	+23.7%	+18
Abuse and N	eglect	AN	93	▼	-34.5%	-49
Truancy		TR	88	A	+27.5%	+19
Foster Care R	Review	FC	71	▼	-9.0%	-7
Terminate Pa	rental Rights	TP	67	A	+15.5%	+9
Special Immi	grant Juvenile Status	SI	61	A	+79.4%	+27
Status		ST	53	A	+103.8%	+27
Felony		DF	50	A	+42.9%	+15
Initial Foster	Care	IF	46	▼	-20.7%	-12
Temporary D	etention Order	TD	42	▼	-34.4%	-22
Paternity		PT	28	A	+64.7%	+11
Mental Comr	mitment	MC	25	▼	-35.9%	-14
Motion - Pro	tective Order	MP	22	▼	-48.8%	-21
Non-Family A	Abuse Protective Order	AP	17	A	+30.8%	+4
Relief of Cust	tody	CR	15	▼	-16.7%	-3
Voluntary Co	ntinuing Services and Support Agreen	r VA	15	A	+400.0%	+12
Entrustment		ET	11	A	+120.0%	+6
Remand Cust	tody	RC	11	▼	-47.6%	-10
Child In Need	d of Services	CS	10	▼	-9.1%	-1
Emergency C	Custody Order	EC	7	▼	-50.0%	-7
Remand Visit	tation	RV	5	▼	-70.6%	-12
Capias		CA	4			-
Other		OT	3	A	+200.0%	+2
Civil Violation	n	CI	1	A	-	+1
Family Abuse	e - Protective Order	FP	0	▼	-100.0%	-4
Restricted Op	perators License	RL	0	▼	-100.0%	-1
	Total		2,650	A	11.0%	+262
GRA	AND TOTAL		4,987	A	12.3%	+548

^{*} Compared to same time period as previous year

^{**} Case Type Categories are defined in the 2017 Virginia Judicial Workload Assessment

The data reported reflect the case management system. The case types reported may not necessitate judicial involvement.

January 2025 thru June 2025 Dispositions (Compared to January 2024 thru June 2024)

Roanoke District: 23 FIPS: 770

Dispositions by Major Case Category**				
Category	Summary	Change	% Change	Absolute Change
Adult Criminal	951	A	+17.6%	+142
Child Dependency	445	A	-6.1%	-29
Child in Need of Services/Supervision	98	A	+22.5%	+18
Custody and Visitation	1,470	▼	+16.6%	+209
Delinquency	296	A	+34.5%	+76
Juvenile Miscellaneous	56	A	+107.4%	+29
New to Workload Study	62	A	+82.4%	+28
Other	497	▼	-14.3%	-83
Protective Orders	299	▼	-2.6%	-8
Support	719	A	+26.1%	+149
Traffic	94	▼	+22.1%	+17
GRAND TOTAL	4,987		12.3%	+548

^{*} Compared to same time period as previous year

^{**} Case Type Categories are defined in the 2017 Virginia Judicial Workload Assessment

January 2025 thru June 2025 Dispositions (Compared to January 2024 thru June 2024)

Roanoke County
District: 23 FIPS: 161

2025 Overall GRAND TOTAL Distribution of Caseload Change* Percentage (%) of Caseload 2024 39.4% 2025 -232 Adult Adult 48% 2,177 1,049 10.5% +100 48.2% -9.6% Juvenile Juvenile 1,128 52% -22.7% **▼** -332 51.8% 60.6% **GRAND TOTAL GRAND TOTAL** 2025 2,177 100% -9.6% **▼** -232 100% 100% 2024

Dispositions by Division & Code

Division	Case Type Description	Code	Summary	Change	% Change	Absolute Change
Adult	Misdemeanor	CM	293	A	+30.2%	+68
Adult	Civil Support	VS	214	▼	-5.7%	-13
	Show Cause	SC	210	A	+38.2%	+58
	Other	OT	142	A	+0.7%	+1
	Family Abuse - Protective Order	FP	89	▼	-8.2%	-8
	Felony	CF	49	A	+22.5%	+9
	Capias	CA	17	▼	-22.7%	-5
	Remand Support	RS	16	▼	-5.9%	-1
	Motion - Protective Order	MP	11	▼	-8.3%	-1
	Non-Family Abuse Protective Order	AP	5	· · · · · · · · · · · · · · · · · · ·	-64.3%	-9
	Protective Order	PC	1		-	+1
	Restricted License for Non-Support	SL	1	<u>−</u>		_
	Violation of Protective Order	PV	1	\leftrightarrow		_
	Total		1,049	A	10.5%	+100
	Custody Visitation	CV	586		-21.4%	-160
Juvenile	Misdemeanor	DM	153	▼	-4.4%	- 160 - 7
	Abuse and Neglect	AN	66	· ·	-2.9%	-2
	Traffic	T	54	¥	-29.9%	-23
		PH	45	▼	-11.8%	-25 -6
	Permanency Planning Truancy	TR	28	•	+33.3%	-0 +7
	Foster Care Review			_		
	Felony	FC DF	27	<u> </u>	+22.7% -67.2%	+5 -45
			22	<u></u>		
	Initial Foster Care	IF	20	▼	-25.9%	-7
	Voluntary Continuing Services and Support Agreem		20	\leftrightarrow	45 50/	-
	Remand Custody	RC	16	<u> </u>	+45.5%	+5
	Status	ST	14	▼	-83.5%	-71
	Motion - Protective Order	MP	12	V	-14.3%	-2
	Child In Need of Services	CS	11	<u> </u>	+10.0%	+1
	Terminate Parental Rights	TP	10	▼	-64.3%	-18
	Non-Family Abuse Protective Order	AP	8	▼	-46.7%	-7
	Temporary Detention Order	TD	8	A	+14.3%	+1
	Entrustment	ET	5	A	+150.0%	+3
	Paternity	PT	5	▼	-58.3%	-7
	Relief of Custody	CR	5	A	+25.0%	+1
	Special Immigrant Juvenile Status	SI	5	▼	-16.7%	-1
	Capias	CA	2	A	+100.0%	+1
	Civil Violation	CI	2	▼	-60.0%	-3
	Other	ОТ	2	A	-	+2
	Emergency Custody Order	EC	1	A	-	+1
	Remand Visitation	RV	1	A	-	+1
	Emancipation	EP	0		-100.0%	-1
	Total		1,128	▼	-22.7%	-332
	GRAND TOTAL		2,177	▼	-9.6%	-232

^{*} Compared to same time period as previous year

^{**} Case Type Categories are defined in the 2017 Virginia Judicial Workload Assessment

January 2025 thru June 2025 Dispositions (Compared to January 2024 thru June 2024)

Roanoke County
District: 23 FIPS: 161

Dispositions by Major Case Category**				
Category	Summary	Change	% Change	Absolute Change
Adult Criminal	453	A	+20.8%	+78
Child Dependency	198	A	-10.8%	-24
Child in Need of Services/Supervision	39	A	+25.8%	+8
Custody and Visitation	591	▼	-22.0%	-167
Delinquency	177	A	-22.4%	-51
Juvenile Miscellaneous	14	▼	-83.7%	-72
New to Workload Study	7	▼	-36.4%	-4
Other	186	A	+5.7%	+10
Protective Orders	125	▼	-17.8%	-27
Support	333	A	+13.7%	+40
Traffic	54	▼	-29.9%	-23
GRAND TOTAL	2,177	▼	-9.6%	-232


^{*} Compared to same time period as previous year

^{**} Case Type Categories are defined in the 2017 Virginia Judicial Workload Assessment

January 2025 thru June 2025 Dispositions (Compared to January 2024 thru June 2024)

Salem

District: 23 FIPS: 775



Dispositions by Division & Code

Division	Case Type Description	Code	Summary	Change	% Change	Absolute Change
Adult	Misdemeanor	CM	82	▼	-28.7%	-33
Adult	Civil Support	VS	65	A	+6.6%	+4
	Show Cause	SC	61	A	+90.6%	+29
	Other	ОТ	59	▼	-3.3%	-2
	Family Abuse - Protective Order	FP	32	A	+10.3%	+3
	Capias	CA	26	A	+13.0%	+3
	Felony	CF	21	A	+16.7%	+3
	Remand Support	RS	10	A	+150.0%	+6
	Motion - Protective Order	MP	3	\leftrightarrow		
	Non-Family Abuse Protective Order	AP	3	A	-	+3
	Criminal Support	CS	1	A	-	+1
	Violation of Protective Order	PV	1	\leftrightarrow		-
	Total	-	364	A	4.9%	+17
Juvenile	Custody Visitation	CV	153	▼	-11.6%	-20
Juvenne	Misdemeanor	DM	80	▼	-3.6%	-3
	Abuse and Neglect	AN	34	A	+13.3%	+4
	Traffic	Т	34	▼	-27.7%	-13
	Permanency Planning	PH	22	A	+214.3%	+15
	Remand Custody	RC	22	A	+340.0%	+17
	Remand Visitation	RV	22	A	+340.0%	+17
	Felony	DF	16	A	+60.0%	+6
	Foster Care Review	FC	13	▼	-18.8%	-3
	Status	ST	13	▼	-35.0%	-7
	Motion - Protective Order	MP	7	\Leftrightarrow		-
	Temporary Detention Order	TD	7	\leftrightarrow		-
	Initial Foster Care	IF	5	▼	-50.0%	-5
	Voluntary Continuing Services and Support	Agreem VA	5	▼	-28.6%	-2
	Emergency Custody Order	EC	2	À	+100.0%	+1
	Terminate Parental Rights	TP	2	_	-	+2
	Child In Need of Services	CS	1	$\stackrel{-}{\Leftrightarrow}$		-
	Paternity	PT	1	\Leftrightarrow		_
	Relief of Custody	CR	1	▼	-50.0%	-1
	Special Immigrant Juvenile Status	SI	1	Å	-	+1
	Mental Commitment	MC	Ó		-100.0%	-19
	Non-Family Abuse Protective Order	AP	0	. v	-100.0%	-1
	Total	7 NI	441	▼	-2.4%	-11
	GRAND TOTAL		805	A	0.8%	+6

Category	Summary	Change	% Change	Absolute Change
Adult Criminal	159	A	-10.7%	-19
Child Dependency	82	A	+13.9%	+10
Child in Need of Services/Supervision	1	\Leftrightarrow		0
Custody and Visitation	154	▼	-11.5%	-20
Delinquency	96	A	+3.2%	+3
Juvenile Miscellaneous	13	▼	-35.0%	-7

^{*} Compared to same time period as previous year

^{**} Case Type Categories are defined in the 2017 Virginia Judicial Workload Assessment

The data reported reflect the case management system. The case types reported may not necessitate judicial involvement.

January 2025 thru June 2025 Dispositions (Compared to January 2024 thru June 2024)

Salem
District: 23 FIPS: 775

GRAND TOTAL	805	A	0.8%	+6
Traffic	34	▼	-27.7%	-13
Support	98	A	+36.1%	+26
Protective Orders	45	A	+12.5%	+5
Other	122	A	+19.6%	+20
New to Workload Study	1	A	-	+1

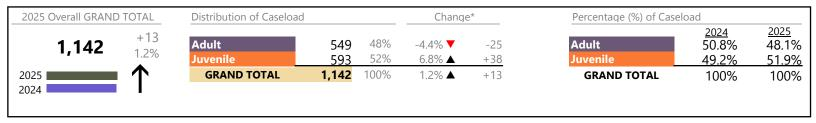
^{*} Compared to same time period as previous year

^{**} Case Type Categories are defined in the 2017 Virginia Judicial Workload Assessment

Amherst

January 2025 thru June 2025 Dispositions (Compared to January 2024 thru June 2024)

District: 24 FIPS: 009



Dispositions by Division & Code

Division	Case Type Description	Code	Summary	Change	% Change	Absolute Change
	Civil Support	VS	_		+7.5%	+8
Adult	Show Cause	SC	115 105	A	+8.2%	+8
	Misdemeanor	CM	98	-	-14.0%	-16
	Other	OT	88	, v	-9.3%	-10
	Felony	CF	55	\leftrightarrow	5.570	_
	Family Abuse - Protective Order	FP	49	▼	-16.9%	-10
	Capias	CA	21	, i	+40.0%	+6
	Motion - Protective Order	MP	12	-	-7.7%	-1
	Remand Support	RS	3	· ·	-50.0%	-3
	Violation of Protective Order	PV	2	· ·	-66.7%	-4
	Non-Family Abuse Protective Order	AP	1	· •	-80.0%	-4
	Total	AI	549	▼	-4.4%	-25
Lucanila	Custody Visitation	CV	351	▼	-1.4%	-5
Juvenile	Misdemeanor	DM	58	A	+41.5%	+17
	Traffic	Т	42	A	+55.6%	+15
	Paternity	PT	20	A	+81.8%	+9
	Truancy	TR	18	A	+125.0%	+10
	Abuse and Neglect	AN	16	▼	-20.0%	-4
	Felony	DF	12	▼	-20.0%	-3
	Child In Need of Services	CS	10	A	+233.3%	+7
	Status	ST	10	A	+25.0%	+2
	Remand Custody	RC	7	▼	-22.2%	-2
	Remand Visitation	RV	7	▼	-22.2%	-2
	Foster Care Review	FC	6	▼	-25.0%	-2
	Initial Foster Care	IF	6	A	+50.0%	+2
	Permanency Planning	PH	4	▼	-50.0%	-4
	Relief of Custody	CR	4	A	-	+4
	Temporary Detention Order	TD	4	▼	-60.0%	-6
	Non-Family Abuse Protective Order	AP	3	▼	-50.0%	-3
	Other	ОТ	3	A	-	+3
	Terminate Parental Rights	TP	3	A	-	+3
	Voluntary Continuing Services and Suppo	ort Agreen VA	3	A	+200.0%	+2
	Emergency Custody Order	EC	2	A	-	+2
	Entrustment	ET	2	▼	-60.0%	-3
	Emancipation	EP	1	A	-	+1
	Motion - Protective Order	MP	1	▼	-80.0%	-4
	Special Immigrant Juvenile Status	SI	0	▼	-100.0%	-1
	Total		593	A	6.8%	+38
	GRAND TOTAL		1,142	A	1.2%	+13

Category	Summary	Change	% Change	Absolute Change
Adult Criminal	236	▼	-5.2%	-13
Child Dependency	44	A	-4.3%	-2
Child in Need of Services/Supervision	28	A	+154.5%	+17
Custody and Visitation	371	A	+1.1%	+4
Delinquency	70	A	+25.0%	+14

^{*} Compared to same time period as previous year

^{**} Case Type Categories are defined in the 2017 Virginia Judicial Workload Assessment

The data reported reflect the case management system. The case types reported may not necessitate judicial involvement.

CPSS - JCMS CASELOAD STATISTICS OF THE JUVENILE & DOMESTIC RELATIONS DISTRICT COURTS
--

January 2025 thru June 2025 Dispositions (Compared to January 2024 thru June 2024)

Amherst
District: 24 FIPS: 009

Other Protective Orders	114 66	A	-13.0% -25.0%	-17 -22
Support	160	A	+10.3%	+15
Traffic	42	A	+55.6%	+15
GRAND TOTAL	1,142		1.2%	+13

^{*} Compared to same time period as previous year

^{**} Case Type Categories are defined in the 2017 Virginia Judicial Workload Assessment

January 2025 thru June 2025 Dispositions (Compared to January 2024 thru June 2024)

BedfordDistrict: 24 FIPS: 019

2025 Overall GRAND TOTAL Distribution of Caseload Change* Percentage (%) of Caseload 2024 44.2% 2025 +245 Adult 50% 25.2% ▲ Adult 50.0% 2,539 1,270 +256 10.7% Juvenile 50% -0.9% **T** 55.8% 50.0% Juvenile 1,269 -11 **GRAND TOTAL** 2025 2,539 100% 10.7% ▲ +245 **GRAND TOTAL** 100% 100% 2024

Dispositions by Division & Code

Division	Case Type Description	Code	Summary	Change	% Change	Absolute Change
^	Show Cause	SC	294	A	+59.8%	+110
Adult	Misdemeanor	CM	279	_	+48.4%	+91
	Civil Support	VS	223	▼	-18.9%	-52
	Other	ОТ	181	A	+70.8%	+75
	Family Abuse - Protective Order	FP	102	A	+22.9%	+19
	Felony	CF	69	A	+32.7%	+17
	Capias	CA	50	A	+16.3%	+7
	Motion - Protective Order	MP	30	▼	-21.1%	-8
	Remand Support	RS	25	▼	-10.7%	-3
	Violation of Protective Order	PV	7	▼	-41.7%	-5
	Violation Family Abuse Protective Order	PS	4	A	+300.0%	+3
	Non-Family Abuse Protective Order	AP	3	\Leftrightarrow		=
	Restricted License for Non-Support	SL	2	A	+100.0%	+1
	Protective Order	PC	1	<u> </u>	-	+1
	Total		1,270	<u> </u>	25.2%	+256
Juvenile	Custody Visitation	CV	728	▼	-8.1%	-64
	Abuse and Neglect	AN	109	.	+194.6%	+72
	Truancy	TR	50	A	+78.6%	+22
	Misdemeanor	DM	44	<u> </u>	+15.8%	+6
	Status	ST	37	▼	-7.5%	-3
	Remand Custody	RC	34		-33.3%	-17
	Remand Visitation	RV	34	▼	-30.6%	-15
	Permanency Planning	PH	33	V	-2.9%	-1
	Entrustment	ET	28		+600.0%	+24
	Traffic	T	27		-15.6%	-5
	Foster Care Review	FC	26	V	-36.6%	-15
	Terminate Parental Rights	TP	24		+242.9%	+17
	Motion - Protective Order	MP	20	V	-37.5%	-12
	Initial Foster Care	IF PT	15	A	+87.5%	+7
	Paternity Voluntary Continuing Services and Support		13	A	+30.0% -7.1%	+3 -1
	Felony	-	13	▼	-7.1%	- I - 5
	Child In Need of Services	DF CS	8	*	-38.5% -22.2%	-5 -2
	Temporary Detention Order	TD	7 7	▼	-22.2%	-2 -2
	Non-Family Abuse Protective Order	AP	5	▼ ·	-64.3%	-2 -9
	Show Cause	SC	3	. · · · · · · · · · · · · · · · · · · ·	-25.0%	-9 -1
	Relief of Custody	CR	2	¥	-75.0%	-1 -6
	Civil Violation	CI	1	Ă	1 3.0 70	+1
	Special Immigrant Juvenile Status	SI	1	T	_	+1
	Emancipation	EP	0	~	-100.0%	-1
	Emergency Custody Order	EC	0	· ·	-100.0%	-2
	Juvenile Support	JS	0	· ·	-100.0%	-1
	Other	ОТ	0	· •	-100.0%	-2
	Total		1,269	▼	-0.9%	-11
	GRAND TOTAL		2,539	A	10.7%	+245

^{*} Compared to same time period as previous year

^{**} Case Type Categories are defined in the 2017 Virginia Judicial Workload Assessment

January 2025 thru June 2025 Dispositions (Compared to January 2024 thru June 2024)

District: 24 FIPS: 019


Dispositions by Major Case Category**				
Category	Summary	Change	% Change	Absolute Change
Adult Criminal	601	A	+49.1%	+198
Child Dependency	250	A	+63.4%	+97
Child in Need of Services/Supervision	57	▼	+50.0%	+19
Custody and Visitation	741	A	-7.6%	-61
Delinquency	55	▼	+1.9%	+1
Juvenile Miscellaneous	37	▼	-9.8%	-4
New to Workload Study	2	A	-	+2
Other	281	A	+13.8%	+34
Protective Orders	160	▼	-5.9%	-10
Support	328	A	-7.3%	-26
Traffic	27	▼	-15.6%	-5
GRAND TOTAL	2,539	A	10.7%	+245

 $[\]ensuremath{^{*}}$ Compared to same time period as previous year

^{**} Case Type Categories are defined in the 2017 Virginia Judicial Workload Assessment

January 2025 thru June 2025 Dispositions (Compared to January 2024 thru June 2024)

Campbell District: 24 FIPS: 031



Dispositions by Division & Code

Division	Case Type Description	Code	Summary	Change	% Change	Absolute Change
Adult	Misdemeanor	CM	185	A	+45.7%	+58
Addit	Civil Support	VS	173	▼	-26.7%	-63
	Show Cause	SC	162	A	+15.7%	+22
	Other	OT	101	A	-19.8%	-25
	Family Abuse - Protective Order	FP	91	A	+40.0%	+26
	Felony	CF	53	A	+51.4%	+18
	Capias	CA	47	A	+9.3%	+4
	Motion - Protective Order	MP	6	▼	-40.0%	-4
	Violation of Protective Order	PV	6	A	-	+6
	Non-Family Abuse Protective Order	AP	4	A	+33.3%	+1
	Remand Support	RS	3	A	-	+3
	Total		831	A	5.9%	+46
Juvenile	Custody Visitation	CV	539	▼	-7.1%	-41
Juvernie	Misdemeanor	DM	59	▼	-16.9%	-12
	Status	ST	38	A	+123.5%	+21
	Terminate Parental Rights	TP	36	A	+3,500.0%	+35
	Traffic	Т	35	A	+20.7%	+6
	Abuse and Neglect	AN	31	\Leftrightarrow		-
	Foster Care Review	FC	21	A	+5.0%	+1
	Felony	DF	20	A	+185.7%	+13
	Remand Visitation	RV	19	A	-	+19
	Remand Custody	RC	18	A	-	+18
	Truancy	TR	17	A	+30.8%	+4
	Motion - Protective Order	MP	12	▼	-7.7%	-1
	Permanency Planning	PH	11	▼	-38.9%	-7
	Paternity	PT	8	A	+14.3%	+1
	Child In Need of Services	CS	6	A	+200.0%	+4
	Initial Foster Care	IF	6	▼	-66.7%	-12
	Relief of Custody	CR	5	A	-	+5
	Special Immigrant Juvenile Status	SI	4	A	+300.0%	+3
	Temporary Detention Order	TD	4	V	-42.9%	-3
	Civil Violation	CI	2	A	-	+2
	Non-Family Abuse Protective Order	AP	2	▼	-77.8%	-7
	Other	OT	1	▼	-66.7%	-2
	Emergency Custody Order	EC	0	_	-100.0%	-1
	Voluntary Continuing Services and Support		0	<u>▼</u>	-100.0%	-1
	Total	<u> </u>	894	A	5.3%	+45
	GRAND TOTAL		1,725		5.6%	+91

Category	Summary	Change	% Change	Absolute Change
Adult Criminal	382	A	+28.2%	+84
Child Dependency	110	A	+23.6%	+21
Child in Need of Services/Supervision	23	A	+53.3%	+8
Custody and Visitation	547	A	-6.8%	-40
Delinquency	79	A	+1.3%	+1
Juvenile Miscellaneous	38	A	+123.5%	+21

^{*} Compared to same time period as previous year

^{**} Case Type Categories are defined in the 2017 Virginia Judicial Workload Assessment

The data reported reflect the case management system. The case types reported may not necessitate judicial involvement.

January 2025 thru June 2025 Dispositions (Compared to January 2024 thru June 2024)

Campbell District: 24 FIPS: 031


+15 -39 -46
+15
-
7 7
+9
+5

^{*} Compared to same time period as previous year

^{**} Case Type Categories are defined in the 2017 Virginia Judicial Workload Assessment

January 2025 thru June 2025 Dispositions (Compared to January 2024 thru June 2024)

Lynchburg District: 24 FIPS: 680



Dispositions by Division & Code

Division	Case Type Description	Code	Summary	Change	% Change	Absolute Change
Adult	Show Cause	SC	456	A	+67.0%	+183
Addit	Misdemeanor	CM	408	▼	-7.9%	-35
	Other	OT	318	A	-4.8%	-16
	Civil Support	VS	245	▼	-18.3%	-5!
	Felony	CF	148	▼	-24.1%	-4
	Capias	CA	116	lacktriangledown	+52.6%	+4(
	Family Abuse - Protective Order	FP	105	▼	-15.3%	-19
	Motion - Protective Order	MP	21	▼	-27.6%	-8
	Non-Family Abuse Protective Order	AP	7	▼	-22.2%	-2
	Remand Support	RS	6	A	+50.0%	+ 2
	Restricted License for Non-Support	SL	3	\leftrightarrow		
	Total		1,833		2.4%	+43
Juvenile	Custody Visitation	CV	711	A	+3.3%	+23
Javenne	Misdemeanor	DM	173	▼	-3.4%	-6
	Terminate Parental Rights	TP	127	A	+21.0%	+22
	Abuse and Neglect	AN	91	A	+8.3%	+ 7
	Foster Care Review	FC	81	▼	-8.0%	-7
	Permanency Planning	PH	77	A	+5.5%	+4
	Traffic	Т	51	A	+37.8%	+14
	Entrustment	ET	48	▼	-9.4%	-1
	Felony	DF	47	▼	-6.0%	-3
	Initial Foster Care	IF	44	▼	-8.3%	-2
	Paternity	PT	37	A	+23.3%	+ 7
	Truancy	TR	36	▼	-14.3%	-(
	Child at Risk	RI	30	A	+11.1%	+3
	Emergency Custody Order	EC	28	\leftrightarrow		
	Mental Commitment	MC	24	V	-33.3%	-12
	Child In Need of Services	CS	17		-29.2%	-7
	Temporary Detention Order	TD	17	V	-26.1%	-(
	Non-Family Abuse Protective Order	AP	13		+160.0%	+8
	Status	ST	11	▼	-66.7%	-22
	Special Immigrant Juvenile Status	SI	7	<u> </u>	+250.0%	+!
	Voluntary Continuing Services and Support	_	7		-30.0%	-3
	Motion - Protective Order	MP	6		-40.0%	-2
	Other	OT	6	▼	-14.3%	-1
	Remand Custody	RC	5		-28.6%	-2
	Civil Violation	CI	0		-100.0%	-2
	Protective Order	PC	0		-100.0%	-1
	Remand Visitation	RV	0	▼ ▼	-100.0%	-4
	Total		1,694	▼	-0.1%	-2
	GRAND TOTAL		3,527	A	1.2%	+41

Category	Summary	Change	% Change	Absolute Change
Adult Criminal	944	A	+5.0%	+45
Child Dependency	505	▼	+3.5%	+17
Child in Need of Services/Supervision	53	▼	-19.7%	-13

^{*} Compared to same time period as previous year

^{**} Case Type Categories are defined in the 2017 Virginia Judicial Workload Assessment

The data reported reflect the case management system. The case types reported may not necessitate judicial involvement.

January 2025 thru June 2025 Dispositions (Compared to January 2024 thru June 2024)

LynchburgDistrict: 24 FIPS: 680

Custody and Visitation	748	A	+4.2%	+30
Delinquency	220	▼	-4.3%	-10
Juvenile Miscellaneous	11	▼	-66.7%	-22
New to Workload Study	7	A	+75.0%	+3
Other	404	A	-8.8%	-39
Protective Orders	152	A	-14.1%	-25
Support	432	▼	+10.5%	+41
Traffic	51	A	+37.8%	+14
GRAND TOTAL	3,527	A	1.2%	+41


^{*} Compared to same time period as previous year

^{**} Case Type Categories are defined in the 2017 Virginia Judicial Workload Assessment

January 2025 thru June 2025 Dispositions (Compared to January 2024 thru June 2024)

Nelson

District: 24 FIPS: 125



Dispositions by Division & Code

Division	Case Type Description	Code	Summary	Change	% Change	Absolute Change
Adult	Misdemeanor	CM	94	▼	-49.2%	-91
Aduit	Show Cause	SC	53	▼	-10.2%	-6
	Other	ОТ	33	▼	-5.7%	-2
	Civil Support	VS	23	▼	-43.9%	-18
	Capias	CA	16	▼	-27.3%	-6
	Violation of Protective Order	PV	16	A	+33.3%	+4
	Family Abuse - Protective Order	FP	11	▼	-15.4%	-2
	Felony	CF	10	▼	-41.2%	-7
	Protective Order	PC	3	A	-	+3
	Motion - Protective Order	MP	1	▼	-80.0%	-4
	Non-Family Abuse Protective Order	AP	1	A	-	+1
	Remand Support	RS	1	A	-	+1
	Total		262	▼	-32.6%	-127
Juvenile	Custody Visitation	CV	94	▼	-24.2%	-30
Javenne	Misdemeanor	DM	19	A	+35.7%	+5
	Abuse and Neglect	AN	12	A	+300.0%	+9
	Felony	DF	12	A	-	+12
	Foster Care Review	FC	10	A	+100.0%	+5
	Traffic	T	8	A	+14.3%	+1
	Terminate Parental Rights	TP	6	▼	-50.0%	-6
	Truancy	TR	6	▼	-25.0%	-2
	Child In Need of Services	CS	5	A	+150.0%	+3
	Initial Foster Care	IF	5	A	+150.0%	+3
	Permanency Planning	PH	2	▼	-71.4%	-5
	Remand Custody	RC	2	A	-	+2
	Child at Risk	RI	1	▼	-75.0%	-3
	Mental Commitment	MC	1	\leftrightarrow		-
	Non-Family Abuse Protective Order	AP	1	A	-	+1
	Paternity	PT	1	▼	-66.7%	-2
	Temporary Detention Order	TD	1	\leftrightarrow		-
	Entrustment	ET	0	▼	-100.0%	-6
	Motion - Protective Order	MP	0	▼	-100.0%	-4
	Other	OT	0	▼	-100.0%	-1
	Restricted Operators License	RL	0	▼	-100.0%	-1
	Status	ST	0	▼	-100.0%	-8
	Total		186	▼	-12.7%	-27
	GRAND TOTAL		448	▼	-25.6%	-154

Category	Summary	Change	% Change	Absolute Change
Adult Criminal	167	A	-39.3%	-108
Child Dependency	36	A	-7.7%	-3
Child in Need of Services/Supervision	11	A	+10.0%	+1
Custody and Visitation	95	▼	-25.2%	-32
Delinquency	31	A	+121.4%	+17
Juvenile Miscellaneous	0	▼	-100.0%	-8

^{*} Compared to same time period as previous year

^{**} Case Type Categories are defined in the 2017 Virginia Judicial Workload Assessment

The data reported reflect the case management system. The case types reported may not necessitate judicial involvement.

District: 24 FIPS: 125

Nelson

January 2025 thru June 2025 Dispositions (Compared to January 2024 thru June 2024)

Other	38	A		0
Protective Orders	14	A	-36.4%	-8
Support	48	▼	-21.3%	-13
Traffic	8	_		0
GRAND TOTAL	448	•	-25.6%	-154

The data reported reflect the case management system. The case types reported may not necessitate judicial involvement.

7/16/2025 10:10:52AM

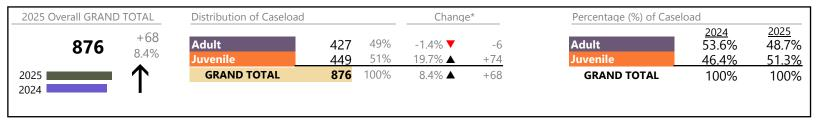
^{*} Compared to same time period as previous year

^{**} Case Type Categories are defined in the 2017 Virginia Judicial Workload Assessment

Alleghany

January 2025 thru June 2025 Dispositions (Compared to January 2024 thru June 2024)

District: 25 FIPS: 005



Dispositions by Division & Code

	GRAND TOTAL		876	A	8.4%	+
	Total		449	A	19.7%	+
	Emancipation	EP	0	<u> </u>	-100.0%	
	Civil Violation	CI	0	-	-100.0%	
	Capias Entrustment	CA ET	 		-	
Relief of Custody		CR	2	\leftrightarrow		
	Other	OT	2	▼	-50.0%	
Emergency Custody Order		EC	3	\leftrightarrow		
	Temporary Detention Order	TD	4	\Leftrightarrow		
	Paternity	PT	4	A	+33.3%	
	Show Cause	SC	5	A	+150.0%	
	Non-Family Abuse Protective Order	AP	5	▼	-16.7%	
Child In Need of Services	Child In Need of Services	CS	7	\leftrightarrow		
	Truancy	TR	11	▼	-8.3%	
	Remand Visitation	RV	13	A	-	
	Remand Custody	RC	13	A	+85.7%	
	Foster Care Review	FC	15	A	+400.0%	
	Status	ST	16	<u> </u>	-50.0%	
	Initial Foster Care	IF	16	A	+1,500.0%	
	Felony	DF	16	\leftrightarrow	. 130.070	
	Permanency Planning	PH	22	_	+450.0%	
	Motion - Protective Order	MP	23	<u> </u>	+283.3%	
	Misdemeanor	DM	31	1	+106.7%	
	Traffic	T	33	1	+26.9%	
uvenile	Abuse and Neglect	AN	46	Ă	+666.7%	
• • •	Custody Visitation	CV	160	▼	-24.5%	
	Total		427	<u> </u>	-1.4%	
Other Civil Support Show Cause Family Abuse - Protective Order Felony Capias Violation of Protective Order Non-Family Abuse Protective Order Remand Support Motion - Protective Order Restricted License for Non-Support Protective Order	PC	0	Ť	-100.0%		
	SL	1	-	-50.0%		
	MP	7 6	A	+40.0%		
	Pomand Support	AP RS	7	A	+250.0%	
		PV	9	A	+28.6% +250.0%	
		CA	15		+7.1%	
		CF	24	V	-56.4%	
		FP	28	▼	-15.2%	
		SC	64	▼	-8.6%	
		VS	72	A	+4.3%	
	Other	OT	80	A	+19.4%	
Adult	Misdemeanor	CM	114	A	+8.6%	
Division	Case Type Description		Summary		% Change	Absolute Ch

Category	Summary	Change	% Change	Absolute Change
Adult Criminal	196	▼	-12.1%	-27
Child Dependency	102	A	+537.5%	+86
Child in Need of Services/Supervision	19	▼	-5.0%	-1

^{*} Compared to same time period as previous year

^{**} Case Type Categories are defined in the 2017 Virginia Judicial Workload Assessment

The data reported reflect the case management system. The case types reported may not necessitate judicial involvement.

January 2025 thru June 2025 Dispositions (Compared to January 2024 thru June 2024)

AlleghanyDistrict: 25 FIPS: 005

Custody and Visitation	165	_	-23.3%	-50
Delinquency	51	A	+59.4%	+19
Juvenile Miscellaneous	16	A	-52.9%	-18
New to Workload Study	0	▼	-100.0%	-2
Other	122	A	+35.6%	+32
Protective Orders	69	A	+38.0%	+19
Support	103	▼	+3.0%	+3
Traffic	33	A	+26.9%	+7
GRAND TOTAL	876	A	8.4%	+68

^{*} Compared to same time period as previous year

^{**} Case Type Categories are defined in the 2017 Virginia Judicial Workload Assessment

Augusta
District: 25 FIPS: 015

January 2025 thru June 2025 Dispositions (Compared to January 2024 thru June 2024)

2025 Overall GRAND TOTAL Distribution of Caseload Change* Percentage (%) of Caseload <u>2024</u> 45.3% 2025 +76 Adult 52% 18.6% ▲ Adult 2,164 1,122 51.8% 3.6% Juvenile 48% -8.8% **T** -100 Juvenile 48.2% 1,042 54.7% **GRAND TOTAL GRAND TOTAL** 2025 2,164 100% 3.6% ▲ +76 100% 100% 2024

Dispositions by Division & Code

Division	Case Type Description	Code	Summary	Change	% Change	Absolute Change
Adult	Show Cause	SC	264	A	+63.0%	+102
Addit	Misdemeanor	CM	228	A	+26.0%	+47
	Civil Support	VS	195	A	+2.1%	+4
	Other	OT	130	▼	-9.7%	-14
	Family Abuse - Protective Order	FP	97	A	+27.6%	+21
	Capias	CA	89	A	+20.3%	+15
	Felony	CF	68	A	+3.0%	+2
	Remand Support	RS	22	A	+4.8%	+1
	Motion - Protective Order	MP	13	▼	-18.8%	-3
	Restricted License for Non-Support	SL	6	A	+500.0%	+5
	Non-Family Abuse Protective Order	AP	5	▼	-58.3%	-7
	Violation of Protective Order	PV	4	A	+100.0%	+2
	Violation Family Abuse Protective Order	PS	1_		-	+1
	Total		1,122	A	18.6%	+176
Juvenile	Custody Visitation	CV	470	▼	-24.9%	-156
Juvernie	Misdemeanor	DM	111	A	+5.7%	+6
	Traffic	T	104	A	+96.2%	+51
	Foster Care Review	FC	50	A	+22.0%	+9
	Abuse and Neglect	AN	38	▼	-26.9%	-14
	Remand Custody	RC	32	A	+6.7%	+2
	Remand Visitation	RV	32	A	+6.7%	+2
	Initial Foster Care	IF	28	A	+250.0%	+20
	Felony	DF	24	A	+26.3%	+5
	Temporary Detention Order	TD	23	A	+21.1%	+4
	Permanency Planning	PH	22	A	+29.4%	+5
	Emergency Custody Order	EC	19	\leftrightarrow		-
	Motion - Protective Order	MP	16	A	+14.3%	+2
	Terminate Parental Rights	TP	16	A	+128.6%	+9
	Child In Need of Services	CS	11	▼	-26.7%	-4
	Truancy	TR	9	▼	-79.1%	-34
	Voluntary Continuing Services and Support Agreer		9	A	+12.5%	+1
	Status	ST	7	A	+40.0%	+2
	Non-Family Abuse Protective Order	AP	4	▼	-42.9%	-3
	Special Immigrant Juvenile Status	SI	4	A	+100.0%	+2
	Paternity	PT	3	▼	-66.7%	-6
	Show Cause	SC	3	\leftrightarrow		-
	Relief of Custody	CR	2	A	+100.0%	+1
	Civil Violation	CI	1	▼	-80.0%	-4
	Emancipation	EP	1	\leftrightarrow		-
	Family Abuse - Protective Order	FP	1	\leftrightarrow		-
	Other	OT	1	▼	-50.0%	-1
	Restricted Operators License	RL	1_			+1
	Total		1,042	V	-8.8%	-100
	GRAND TOTAL		2,164	A	3.6%	+76

^{*} Compared to same time period as previous year

^{**} Case Type Categories are defined in the 2017 Virginia Judicial Workload Assessment

The data reported reflect the case management system. The case types reported may not necessitate judicial involvement.

January 2025 thru June 2025 Dispositions (Compared to January 2024 thru June 2024)

Augusta
District: 25 FIPS: 015

Dispositions by Major Case Category**				
Category	Summary	Change	% Change	Absolute Change
Adult Criminal	503	A	+26.1%	+104
Child Dependency	165	A	+23.1%	+31
Child in Need of Services/Supervision	20	▼	-65.5%	-38
Custody and Visitation	473	▼	-25.5%	-162
Delinquency	138	A	+8.7%	+11
Juvenile Miscellaneous	8	A	+14.3%	+1
New to Workload Study	5	_	-28.6%	-2
Other	259	A	-1.9%	-5
Protective Orders	136	▼	+7.9%	+10
Support	352	A	+26.6%	+74
Traffic	105	A	+98.1%	+52
GRAND TOTAL	2,164	A	3.6%	+76

^{*} Compared to same time period as previous year

^{**} Case Type Categories are defined in the 2017 Virginia Judicial Workload Assessment

January 2025 thru June 2025 Dispositions (Compared to January 2024 thru June 2024)

Bath District: 25 FIPS: 017

2025 Overall GRAND TOTAL Distribution of Caseload Change* Percentage (%) of Caseload 2025 <u>2024</u> +25 56% Adult Adult 81.6% ▲ 123 69 +31 38.8% 56.1% 25.5% Juvenile 44% -10.0% **▼** 61.2% 43.9% -6 Juvenile **GRAND TOTAL GRAND TOTAL** 2025 123 100% 25.5% +25 100% 100% 2024

Dispositions by Division & Code

Division	Case Type Description	Code	Summary	Change	% Change	Absolute Change
Adult	Felony	CF	25	A	+733.3%	+22
Adult	Other	OT	13	A	+30.0%	+3
	Misdemeanor	CM	10	A	+100.0%	+5
	Civil Support	VS	9	▼	-18.2%	-2
	Show Cause	SC	5	A	+150.0%	+3
	Capias	CA	2	A		-
	Family Abuse - Protective Order	FP	2	▼	-50.0%	-2
	Non-Family Abuse Protective Order	AP	2	A	-	+2
	Motion - Protective Order	MP	1	\leftrightarrow		-
	Total		69	A	81.6%	+31
Juvenile	Custody Visitation	CV	19	▼	-57.8%	-26
Juvernie	Traffic	T	9	A	+125.0%	+5
	Misdemeanor	DM	8	A	+33.3%	+2
	Abuse and Neglect	AN	6	A	-	+6
	Remand Custody	RC	3	A	-	+3
	Non-Family Abuse Protective Order	AP	2	A	-	+2
	Paternity	PT	2	A	-	+2
	Civil Violation	CI	1	\Leftrightarrow		-
	Felony	DF	1	\leftrightarrow		-
	Foster Care Review	FC	1	A	-	+1
	Initial Foster Care	IF	1	A	-	+1
	Show Cause	SC	1	A	-	+1
	Child In Need of Services	CS	0	▼	-100.0%	-2
	Emergency Custody Order	EC	0	▼	-100.0%	-1
	Total		54	▼	-10.0%	-6
	GRAND TOTAL		123	A	25.5%	+25

Dispositions by Major Case Category**

Category	Summary	Change	% Change	Absolute Change
Adult Criminal	37	A	+270.0%	+27
Child Dependency	8	A	-	+8
Child in Need of Services/Supervision	1	A	-50.0%	-1
Custody and Visitation	21	A	-53.3%	-24
Delinquency	9	A	+28.6%	+2
New to Workload Study	1	\Leftrightarrow		0
Other	16	A	+45.5%	+5
Protective Orders	7	A	+40.0%	+2
Support	14	A	+7.7%	+1
Traffic	9	A	+125.0%	+5
GRAND TOTAL	123	A	25.5%	+25

^{*} Compared to same time period as previous year

^{**} Case Type Categories are defined in the 2017 Virginia Judicial Workload Assessment

BotetourtDistrict: 25 FIPS: 023

January 2025 thru June 2025 Dispositions (Compared to January 2024 thru June 2024)

2025 Overall GRAND TOTAL Distribution of Caseload Change* Percentage (%) of Caseload <u>2024</u> 46.9% 2025 -38 50% Adult 1.5% ▲ +5 Adult 50.2% 340 -5.3% Juvenile 50% -11.3% **▼** -43 53.1% 49.8% 337 Juvenile **GRAND TOTAL GRAND TOTAL** 2025 677 100% -5.3% **▼** -38 100% 100% 2024

Dispositions by Division & Code

Division	Case Type Description	Code	Summary	Change	% Change	Absolute Change
Adult	Misdemeanor	CM	76	A	+1.3%	+1
Addit	Other	ОТ	75	A	+8.7%	+6
	Civil Support	VS	56	▼	-29.1%	-23
	Show Cause	SC	47	A	+80.8%	+21
	Family Abuse - Protective Order	FP	30	A	+11.1%	+3
	Felony	CF	26	A	+30.0%	+6
	Capias	CA	9	A	+125.0%	+5
	Motion - Protective Order	MP	8	\leftrightarrow		
	Remand Support	RS	7	▼	-61.1%	-1
	Non-Family Abuse Protective Order	AP	5	▼	-37.5%	-3
	Protective Order	PC	1	\leftrightarrow		
	Total		340	A	1.5%	+5
Juvenile	Custody Visitation	CV	142	▼	-8.4%	-13
Javenne	Misdemeanor	DM	55	A	+61.8%	+21
	Traffic	Т	30	▼	-37.5%	-18
	Remand Custody	RC	19	▼	-54.8%	-23
	Remand Visitation	RV	19	▼	-53.7%	-22
	Felony	DF	18	A	+800.0%	+16
	Abuse and Neglect	AN	13	A	+30.0%	+3
	Truancy	TR	8	A	+33.3%	+ 2
	Child In Need of Services	CS	6	▼	-33.3%	-3
	Civil Violation	CI	5	▼	-54.5%	-(
	Initial Foster Care	IF	4	A	+300.0%	+3
	Non-Family Abuse Protective Order	AP	3	A	-	+ 3
	Emergency Custody Order	EC	2	▼	-60.0%	-3
	Foster Care Review	FC	2	\leftrightarrow		
	Motion - Protective Order	MP	2	A	+100.0%	+
	Permanency Planning	PH	2	A	+100.0%	+
	Special Immigrant Juvenile Status	SI	2	A	-	+2
	Terminate Parental Rights	TP	2	A	-	+2
	Paternity	PT	1	A	-	+
	Show Cause	SC	1	\leftrightarrow		
	Status	ST	1	▼	-50.0%	-
	Family Abuse - Protective Order	FP	0	▼	-100.0%	-3
	Mental Commitment	MC	0	▼	-100.0%	-2
	Relief of Custody	CR	0	▼	-100.0%	-
	Restoration of Parental Rights	RR	0	▼	-100.0%	-2
	Temporary Detention Order	TD	0	▼	-100.0%	-1
	Total		337	▼	-11.3%	-43
	GRAND TOTAL		677	▼	-5.3%	-38

Dispositions by Major Case Category**

Category	Summary	Change	% Change	Absolute Change
Adult Criminal	131	A	+15.9%	+18
Child Dependency	23	A	+53.3%	+8
Child in Need of Services/Supervision	14	\leftrightarrow	-6.7%	-1
Custody and Visitation	143	A	-7.7%	-12

^{*} Compared to same time period as previous year

7/16/2025 10:10:52AM

^{**} Case Type Categories are defined in the 2017 Virginia Judicial Workload Assessment

The data reported reflect the case management system. The case types reported may not necessitate judicial involvement.

CPSS - JCMS CASELOAD STATISTICS OF THE JUVENILE & DOMESTIC RELA	TIONS DISTRICT COURTS
--	-----------------------

January 2025 thru June 2025 Dispositions (Compared to January 2024 thru June 2024)

BotetourtDistrict: 25 FIPS: 023

Delinquency	74	A	+100.0%	+37
Juvenile Miscellaneous	1	▼	-50.0%	-1
New to Workload Study	7	A	-36.4%	-4
Other	122	▼	-32.2%	-58
Protective Orders	48	A	+2.1%	+1
Support	84	A	-8.7%	-8
Traffic	30	▼	-37.5%	-18
GRAND TOTAL	677	▼	-5.3%	-38

The data reported reflect the case management system. The case types reported may not necessitate judicial involvement.

7/16/2025 10:10:52AM

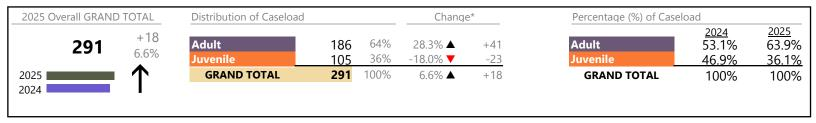
^{*} Compared to same time period as previous year

^{**} Case Type Categories are defined in the 2017 Virginia Judicial Workload Assessment

Buena Vista

January 2025 thru June 2025 Dispositions (Compared to January 2024 thru June 2024)

District: 25 FIPS: 530



Dispositions by Division & Code

Division	Case Type Description	Code	Summary	Change	% Change	Absolute Change
Adult	Misdemeanor	CM	57	A	+90.0%	+27
Addit	Other	OT	39	▼	+50.0%	+13
	Civil Support	VS	30	▼	-11.8%	-4
	Show Cause	SC	27	A	+22.7%	+5
	Felony	CF	12	A	+20.0%	+2
	Family Abuse - Protective Order	FP	11	▼	-31.3%	-5
	Capias	CA	6	A	+50.0%	+2
	Motion - Protective Order	MP	3	A	+200.0%	+2
	Non-Family Abuse Protective Order	AP	1	A	-	+1
	Remand Support	RS	0	▼	-100.0%	-2
	Total		186	A	28.3%	+41
Juvenile	Custody Visitation	CV	51	A	+2.0%	+1
Javenne	Misdemeanor	DM	11	A	+57.1%	+4
	Motion - Protective Order	MP	8	A	+100.0%	+4
	Paternity	PT	6	A	-	+6
	Permanency Planning	PH	6	▼	-45.5%	-5
	Child In Need of Services	CS	4	\Leftrightarrow		-
	Abuse and Neglect	AN	3	▼	-70.0%	-7
	Felony	DF	3	A	-	+3
	Foster Care Review	FC	3	A	+50.0%	+1
	Terminate Parental Rights	TP	2	A	-	+2
	Traffic	T	2	▼	-50.0%	-2
	Truancy	TR	2	▼	-84.6%	-11
	Civil Violation	CI	1	▼	-50.0%	-1
	Non-Family Abuse Protective Order	AP	1	▼	-50.0%	-1
	Protective Order	PC	1	A	-	+1
	Remand Custody	RC	1	▼	-83.3%	-5
	Emergency Custody Order	EC	0	▼	-100.0%	-1
	Initial Foster Care	IF	0	▼	-100.0%	-5
	Remand Visitation	RV	0	▼	-100.0%	-3
	Show Cause	SC	0	▼	-100.0%	-1
	Status	ST	0	▼	-100.0%	-1
	Temporary Detention Order	TD	0	▼	-100.0%	-1
	Voluntary Continuing Services and Suppo	rt Agreen VA	0	▼	-100.0%	-1
	Total		105	▼	-18.0%	-23
	GRAND TOTAL		291	A	6.6%	+18

Category	Summary	Change	% Change	Absolute Change
Adult Criminal	86	A	+65.4%	+34
Child Dependency	14	A	-51.7%	-15
Child in Need of Services/Supervision	6	▼	-66.7%	-12
Custody and Visitation	57	A	+14.0%	+7
Delinquency	15	A	+114.3%	+8
Juvenile Miscellaneous	0	▼	-100.0%	-1
New to Workload Study	1	▼	-50.0%	-1

^{*} Compared to same time period as previous year

^{**} Case Type Categories are defined in the 2017 Virginia Judicial Workload Assessment

The data reported reflect the case management system. The case types reported may not necessitate judicial involvement.

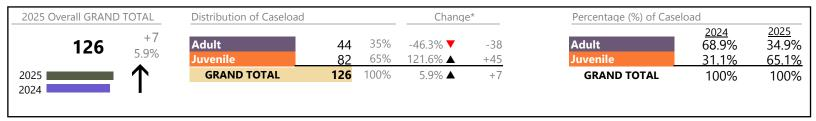
CPSS - JCMS CASELOAD STATISTICS OF THE JUVENILE & DOMESTIC RELATIONS DISTRICT COURTS
January 2025 thru June 2025 Dispositions (Compared to January 2024 thru June 2024)

Buena VistaDistrict: 25 FIPS: 530

GRAND TOTAL	291	A	6.6%	+18
Traffic	2	▼	-50.0%	-2
Support	46	A	-4.2%	-2
Protective Orders	24	A	+4.3%	+1
Other	40	•	+2.6%	+1

January 2025 thru June 2025 Dispositions (Compared to January 2024 thru June 2024)

Craig
District: 25 FIPS: 045



Dispositions by Division & Code

Division	Case Type Description	Code	Summary	Change	% Change	Absolute Change
Adult	Misdemeanor	CM	11	▼	-52.2%	-12
	Civil Support	VS	7	▼	-50.0%	-7
	Other	OT	7	A	-30.0%	-3
	Felony	CF	6	▼	-53.8%	-7
	Non-Family Abuse Protective Order	AP	5	A	+150.0%	+3
	Show Cause	SC	4	▼	-73.3%	-11
	Motion - Protective Order	MP	2	A	+100.0%	+1
	Capias	CA	1	A	-	+1
	Protective Order	PC	1	A	-	+1
	Family Abuse - Protective Order	FP	0	▼	-100.0%	-4
	Total		44	▼	-46.3%	-38
Juvenile	Custody Visitation	CV	53	A	+278.6%	+39
Juvernie	Permanency Planning	PH	7	A	-	+7
	Traffic	T	5	A	+25.0%	+1
	Abuse and Neglect	AN	4	A	+33.3%	+1
	Misdemeanor	DM	4	A	+33.3%	+1
	Felony	DF	2	A	+100.0%	+1
	Foster Care Review	FC	2	▼	-33.3%	-1
	Terminate Parental Rights	TP	2	A	+100.0%	+1
	Initial Foster Care	IF	1	▼	-66.7%	-2
	Remand Custody	RC	1	\leftrightarrow		-
	Truancy	TR	1	A	-	+1
	Motion - Protective Order	MP	0	▼	-100.0%	-1
	Remand Visitation	RV	0	▼	-100.0%	-1
	Status	ST	0	▼	-100.0%	-1
	Temporary Detention Order	TD	0		-100.0%	
	Total		82	A	121.6%	+45
	GRAND TOTAL		126	A	5.9%	+7

Dispositions by Major Case Category**


Category	Summary	Change	% Change	Absolute Change
Adult Criminal	20	A	-54.5%	-24
Child Dependency	16	A	+60.0%	+6
Child in Need of Services/Supervision	1	A	-	+1
Custody and Visitation	53	A	+278.6%	+39
Delinquency	6	A	+50.0%	+2
Juvenile Miscellaneous	0	▼	-100.0%	-1
Other	8	▼	-38.5%	-5
Protective Orders	7	A	-12.5%	-1
Support	10	▼	-52.4%	-11
Traffic	5	A	+25.0%	+1
GRAND TOTAL	126	A	5.9%	+7

^{*} Compared to same time period as previous year

^{**} Case Type Categories are defined in the 2017 Virginia Judicial Workload Assessment

January 2025 thru June 2025 Dispositions (Compared to January 2024 thru June 2024)

HighlandDistrict: 25 FIPS: 091



Dispositions by Division & Code

Division	Case Type Description	Code	Summary	Change	% Change	Absolute Change
Adult	Felony	CF	94	A	+3,033.3%	+91
Addit	Misdemeanor	CM	4	▼	-55.6%	-5
	Show Cause	SC	3	\blacksquare		-
	Other	OT	2	▼	-50.0%	-2
	Family Abuse - Protective Order	FP	1	A	-	+1
	Restricted License for Non-Support	SL	1	A	-	+1
	Capias	CA	0	▼	-100.0%	-2
	Civil Support	VS	0	▼	-100.0%	-1
	Non-Family Abuse Protective Order	AP	0	▼	-100.0%	-1
	Remand Support	RS	0	▼	-100.0%	-1
	Total		105	A	337.5%	+81
Juvenile	Custody Visitation	CV	9	A	+200.0%	+6
Juvernie	Abuse and Neglect	AN	3	A	-	+3
	Traffic	Т	3	▼	-57.1%	-4
	Initial Foster Care	IF	1	A	-	+1
	Status	ST	1	A	-	+1
	Remand Custody	RC	0	▼	-100.0%	-2
	Remand Visitation	RV	0	▼	-100.0%	-2
	Total		17	•	21.4%	+3
GRAND TOTAL			122	A	221.1%	+84

Dispositions by Major Case Category**


Category	Summary	Change	% Change	Absolute Change
Adult Criminal	98	A	+600.0%	+84
Child Dependency	4	A	-	+4
Custody and Visitation	9	A	+200.0%	+6
Juvenile Miscellaneous	1	A	-	+1
Other	2	▼	-77.8%	-7
Protective Orders	1			0
Support	4	A		0
Traffic	3	▼	-57.1%	-4
GRAND TOTAL	122	A	221.1%	+84

^{*} Compared to same time period as previous year

^{**} Case Type Categories are defined in the 2017 Virginia Judicial Workload Assessment

January 2025 thru June 2025 Dispositions (Compared to January 2024 thru June 2024)

Rockbridge
District: 25 FIPS: 163



Dispositions by Division & Code

Division	Case Type Description	Code	Summary	Change	% Change	Absolute Change
Adult	Civil Support	VS	77	A	+13.2%	+9
Addit	Show Cause	SC	77	A	+113.9%	+41
	Misdemeanor	CM	67	A	+4.7%	+3
	Other	OT	63	▼	+26.0%	+13
	Felony	CF	48	A	+60.0%	+18
	Family Abuse - Protective Order	FP	28	▼	-3.4%	-1
	Capias	CA	19	A	+72.7%	+8
	Remand Support	RS	11	A	+450.0%	+9
	Motion - Protective Order	MP	6	\Leftrightarrow		-
	Violation of Protective Order	PV	3	▼	-25.0%	-1
	Non-Family Abuse Protective Order	AP	1	▼	-83.3%	-5
	Total	-	400	A	30.7%	+94
Juvenile	Custody Visitation	CV	142	▼	-26.4%	-51
Juvenne	Remand Custody	RC	25	A	-	+25
	Misdemeanor	DM	24	▼	-27.3%	-9
	Remand Visitation	RV	23	A	-	+23
	Truancy	TR	15	▼	-6.3%	-1
	Abuse and Neglect	AN	14	A	+27.3%	+3
	Traffic	Т	12	▼	-33.3%	-6
	Initial Foster Care	IF	10	A	+150.0%	+6
	Permanency Planning	PH	8	A	+33.3%	+2
	Foster Care Review	FC	7	A	+133.3%	+4
	Motion - Protective Order	MP	7	▼	-46.2%	-6
	Paternity	PT	6	A	+100.0%	+3
	Felony	DF	4	\leftrightarrow		-
	Relief of Custody	CR	2	\leftrightarrow		-
	Temporary Detention Order	TD	2	▼	-33.3%	-1
	Child In Need of Services	CS	1	▼	-80.0%	-4
	Civil Violation	CI	1	\leftrightarrow		-
	Emancipation	EP	1	A	-	+1
	Show Cause	SC	1	V	-85.7%	-6
	Status	ST	1	A	-83.3%	-5
	Emergency Custody Order	EC	0	▼	-100.0%	-1
	Non-Family Abuse Protective Order	AP	0	▼	-100.0%	-1
	Total		306	▼	-7.3%	-24
	GRAND TOTAL		706	A	11.0%	+70

Category	Summary	Change	% Change	Absolute Change
Adult Criminal	185	A	+42.3%	+55
Child Dependency	41	A	+57.7%	+15
Child in Need of Services/Supervision	16	▼	-27.3%	-6
Custody and Visitation	148	A	-24.5%	-48
Delinquency	29	▼	-32.6%	-14
Juvenile Miscellaneous	2	A	-66.7%	-4
New to Workload Study	1	\leftrightarrow		0

^{*} Compared to same time period as previous year

^{**} Case Type Categories are defined in the 2017 Virginia Judicial Workload Assessment

The data reported reflect the case management system. The case types reported may not necessitate judicial involvement.

CPSS - JCMS CASELOAD STATISTICS OF THE JUVENILE & DOMESTIC RELATIONS DISTRICT COL	RTS
---	-----

January 2025 thru June 2025 Dispositions (Compared to January 2024 thru June 2024)

RockbridgeDistrict: 25 FIPS: 163

Other	124	A	+121.4%	+68
Protective Orders	42	▼	-23.6%	-13
Support	106	A	+27.7%	+23
Traffic	12	▼	-33.3%	-6
GRAND TOTAL	706	A	11.0%	+70

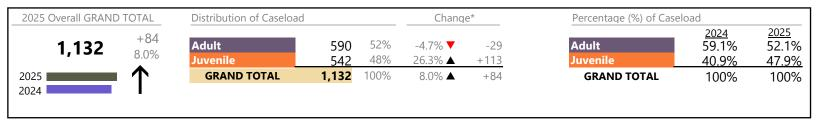
^{*} Compared to same time period as previous year

^{**} Case Type Categories are defined in the 2017 Virginia Judicial Workload Assessment

Staunton

January 2025 thru June 2025 Dispositions (Compared to January 2024 thru June 2024)

District: 25 FIPS: 790



Dispositions by Division & Code

	GRAND TOTAL		1,132		8.0%	+84
	Total	-	542	A	26.3%	+113
	Status	ST	0	• ▼	-100.0%	-1 -1
	Special Immigrant Juvenile Status	SI	1	Ť	-75.0%	-5 -1
	Motion - Protective Order	MP	2	A	+ 100.0% -75.0%	+1
	Show Cause Voluntary Continuing Services and Support	SC Agroom VA	2	A	+100.0%	+2
	Initial Foster Care	IF S.C.	2	Y	-83.3%	-10
	Paternity	PT	3		-25.0%	-1
	Emergency Custody Order	EC	3	<u> </u>	+200.0%	+2
	Truancy	TR	4	\leftrightarrow		-
	Non-Family Abuse Protective Order	AP	5	A	+25.0%	+1
	Child In Need of Services	CS	5	\leftrightarrow		_
	Temporary Detention Order	TD	6	A	+100.0%	+3
	Abuse and Neglect	AN	6	▼	-85.0%	-34
	Remand Visitation	RV	9	▼	-10.0%	-1
	Remand Custody	RC	9	▼	-10.0%	-1
	Terminate Parental Rights	TP	23	A	+109.1%	+12
	Permanency Planning	PH	23	A	+187.5%	+15
	Traffic	T	25	A	+31.6%	+6
	Mental Commitment	MC	27	\leftrightarrow	•	_
	Felony	DF	29	_	+1,350.0%	+27
	Foster Care Review	FC	46	_	+100.0%	+23
Juvenile	Misdemeanor	DM	101	•	+274.1%	- i +74
	Custody Visitation	CV	210		-0.5%	-1
	Total		590	▼	-4.7%	-29
	Non-Family Abuse Protective Order	AP	0	▼	-100.0%	-1
	Restricted License for Non-Support	SL	1		-50.0%	-1
	Violation of Protective Order	PV	4		+33.3%	+1
	Remand Support	RS	8 8	A	+33.3%	+3
	Felony Motion - Protective Order	CF MP	41	V	-68.7% +60.0%	-90 +3
	Capias	CA	48	_	+20.0%	+8
	Family Abuse - Protective Order	FP	51	A	+27.5%	+11
	Other	OT	82	▼	+22.4%	+15
	Civil Support	VS	99	A	+41.4%	+29
Addit	Misdemeanor	CM	105	▼	-15.3%	-19
Adult	Show Cause	SC	143	A	+10.0%	+13
Division	Case Type Description	Code	Summary	Change	% Change	Absolute Change

Category	Summary	Change	% Change	Absolute Change
Adult Criminal	247	▼	-32.3%	-118
Child Dependency	102	A	+7.4%	+7
Child in Need of Services/Supervision	9	\Leftrightarrow		0
Custody and Visitation	213	▼	-0.9%	-2
Delinquency	132	A	+355.2%	+103
Juvenile Miscellaneous	0	▼	-100.0%	-1

^{*} Compared to same time period as previous year

^{**} Case Type Categories are defined in the 2017 Virginia Judicial Workload Assessment

The data reported reflect the case management system. The case types reported may not necessitate judicial involvement.

January 2025 thru June 2025 Dispositions (Compared to January 2024 thru June 2024)

StauntonDistrict: 25 FIPS: 790

GRAND TOTAL	1,132	A	8.0%	+84
Traffic	25	A	+31.6%	+6
Support	194	A	+43.7%	+59
Protective Orders	65	▼	+20.4%	+11
Other	144	A	+16.1%	+20
New to Workload Study	1	▼	-50.0%	-1


^{*} Compared to same time period as previous year

^{**} Case Type Categories are defined in the 2017 Virginia Judicial Workload Assessment

Waynesboro

January 2025 thru June 2025 Dispositions (Compared to January 2024 thru June 2024)

District: 25 FIPS: 820



Dispositions by Division & Code

Division	Case Type Description	Code	Summary	Change	% Change	Absolute Change
Adult	Show Cause	SC	204	A	+100.0%	+102
Adult	Civil Support	VS	135	A	+2.3%	+3
	Felony	CF	108	A	+107.7%	+56
	Misdemeanor	CM	104	A	+22.4%	+19
	Capias	CA	90	A	+73.1%	+38
	Other	OT	83	A	+15.3%	+11
	Family Abuse - Protective Order	FP	38	▼	-11.6%	-5
	Motion - Protective Order	MP	8	A	+14.3%	+1
	Remand Support	RS	7	\leftrightarrow		-
	Non-Family Abuse Protective Order	AP	1	▼	-80.0%	-4
	Restricted License for Non-Support	SL	1	▼	-50.0%	-1
	Violation of Protective Order	PV	0	▼	-100.0%	-1
	Total		779	A	39.1%	+219
Juvenile	Custody Visitation	CV	238	A	+5.8%	+13
Juvernie	Foster Care Review	FC	33	▼	-10.8%	-4
	Misdemeanor	DM	21	▼	-62.5%	-35
	Permanency Planning	PH	14	▼	-33.3%	-7
	Terminate Parental Rights	TP	12	A	+71.4%	+5
	Traffic	Т	11	A	+22.2%	+2
	Remand Custody	RC	9	▼	-18.2%	-2
	Remand Visitation	RV	9	▼	-18.2%	-2
	Abuse and Neglect	AN	8	\Leftrightarrow		-
	Felony	DF	8	▼	-83.3%	-40
	Initial Foster Care	IF	6	\Leftrightarrow		-
	Paternity	PT	6	▼	-14.3%	-1
	Motion - Protective Order	MP	5	A	+66.7%	+2
	Show Cause	SC	5	A	+66.7%	+2
	Temporary Detention Order	TD	5	▼	-50.0%	-5
	Truancy	TR	5	▼	-50.0%	-5
	Non-Family Abuse Protective Order	AP	4	A	+33.3%	+1
	Voluntary Continuing Services and Suppor	rt Agreen VA	4	\Leftrightarrow		-
	Other	OT	3	A	-	+3
	Status	ST	3	A	+50.0%	+1
	Child In Need of Services	CS	2	▼	-50.0%	-2
	Emergency Custody Order	EC	2	A	-	+2
	Family Abuse - Protective Order	FP	11	A	-	+1
	Total		414	▼	-14.6%	-71
	GRAND TOTAL		1,193	A	14.2%	+148

Category	Summary	Change	% Change	Absolute Change
Adult Criminal	391	A	+60.2%	+147
Child Dependency	77		-7.2%	-6
Child in Need of Services/Supervision	7	▼	-50.0%	-7
Custody and Visitation	244	▼	+5.2%	+12
Delinquency	34	▼	-68.2%	-73
Juvenile Miscellaneous	3	A	+50.0%	+1

^{*} Compared to same time period as previous year

^{**} Case Type Categories are defined in the 2017 Virginia Judicial Workload Assessment

The data reported reflect the case management system. The case types reported may not necessitate judicial involvement.

January 2025 thru June 2025 Dispositions (Compared to January 2024 thru June 2024)

WaynesboroDistrict: 25 FIPS: 820

Other	118	A	+6.3%	+7
Protective Orders	57	A	-6.6%	-4
Support	251	A	+37.9%	+69
Traffic	11	A	+22.2%	+2
GRAND TOTAL	1,193	A	14.2%	+148


^{*} Compared to same time period as previous year

^{**} Case Type Categories are defined in the 2017 Virginia Judicial Workload Assessment

January 2025 thru June 2025 Dispositions (Compared to January 2024 thru June 2024)

Clarke

District: 26 FIPS: 043



Dispositions by Division & Code

Division	Case Type Description	Code	Summary	Change	% Change	Absolute Change
Adult	Misdemeanor	CM	22	V	-12.0%	-3
	Show Cause	SC	19	<u> </u>	-9.5%	-2
	Civil Support	VS	16	A	+6.7%	+1
	Family Abuse - Protective Order	FP	13	A	+85.7%	+6
	Felony	CF	12	A	+500.0%	+10
	Other	OT	9	▼	-18.2%	-2
	Capias	CA	6	A	+20.0%	+1
	Remand Support	RS	5	A	+25.0%	+1
	Motion - Protective Order	MP	2	▼	-50.0%	-2
	Violation of Protective Order	PV	1	A	-	+1
	Non-Family Abuse Protective Order	AP	0	▼	-100.0%	-1
	Total		105	A	10.5%	+10
Juvenile	Custody Visitation	CV	61	▼	-22.8%	-18
Javenne	Misdemeanor	DM	9	▼	-59.1%	-13
	Paternity	PT	8	A	+100.0%	+4
	Remand Custody	RC	8	A	+33.3%	+2
	Remand Visitation	RV	8	A	+33.3%	+2
	Traffic	Т	7	▼	-12.5%	-1
	Emergency Custody Order	EC	5	A	+150.0%	+3
	Foster Care Review	FC	4	A	+33.3%	+1
	Permanency Planning	PH	4	A	+33.3%	+1
	Temporary Detention Order	TD	3	A	+200.0%	+2
	Motion - Protective Order	MP	2	\leftrightarrow		-
	Special Immigrant Juvenile Status	SI	2	A	_	+2
	Status	ST	2	A	-50.0%	-2
	Terminate Parental Rights	TP	2	A	-	+2
	Abuse and Neglect	AN	_ 1	\Leftrightarrow		-
	Felony	DF	1	\Leftrightarrow		-
	Voluntary Continuing Services and Support	rt Aareen VA	1	A	-	+1
	Capias	CA	0	▼	-100.0%	-1
	Civil Violation	CI	0	V	-100.0%	-10
	Entrustment	ET	0	_	-100.0%	-1
	Initial Foster Care	IF	0	▼	-100.0%	-2
	Non-Family Abuse Protective Order	AP	0	V	-100.0%	-1
	Other	ОТ	0	· ·	-100.0%	-1
	Show Cause	SC	0	· · · · · · · · · · · · · · · · · · ·	-100.0%	-3
	Truancy	TR	0	<u> </u>	-100.0%	-2
	Total	112	128	▼	-21.5%	-35
					0.70/	-25
	GRAND TOTAL		233	▼	-9.7%	-25

Category	Summary	Change	% Change	Absolute Change
Adult Criminal	43	A	-10.4%	-5
Child Dependency	12	A	+20.0%	+2
Child in Need of Services/Supervision	0	▼	-100.0%	-2
Custody and Visitation	69	A	-16.9%	-14
Delinquency	10	▼	-63.0%	-17

^{*} Compared to same time period as previous year

^{**} Case Type Categories are defined in the 2017 Virginia Judicial Workload Assessment

The data reported reflect the case management system. The case types reported may not necessitate judicial involvement.

CPSS - JCMS CASELOAD STATISTICS OF THE JUVENILE & DON January 2025 thru June 2025 Dispositions (Compared to January 2	District: 26	Clarke FIPS: 043		
Juvenile Miscellaneous	2	•	-50.0%	-2
New to Workload Study	2	_	-80.0%	-8
Other	38	A	+22.6%	+7
Protective Orders	17	▼	+13.3%	+2
Support	33	A	+65.0%	+13
Traffic	7	▼	-12.5%	-1
GRAND TOTAL	233	▼	-9.7%	-25

The data reported reflect the case management system. The case types reported may not necessitate judicial involvement.

7/16/2025 10:10:52AM Source: SCV-SQL-Information


^{*} Compared to same time period as previous year

^{**} Case Type Categories are defined in the 2017 Virginia Judicial Workload Assessment

Frederick

January 2025 thru June 2025 Dispositions (Compared to January 2024 thru June 2024)

District: 26 FIPS: 069



Dispositions by Division & Code

Division	Casa Type Description	Codo	S	Channe	0/ 6	Absolute Change
	Case Type Description	Code	Summary	Change	% Change	Absolute Change
Adult	Show Cause	SC	241	<u> </u>	+8.6%	+19
	Civil Support	VS	221	A	+14.5%	+28
	Misdemeanor	CM	218	A	+16.6%	+31
	Other	OT	145	A	+22.9%	+27
	Family Abuse - Protective Order	FP	87	A	+52.6%	+30
	Felony	CF	52	<u> </u>	+52.9%	+18
	Capias	CA	46	V	-45.9%	-39
	Remand Support	RS	18	A	+12.5% +140.0%	+2 +7
	Violation of Protective Order	PV	12	A		
	Non-Family Abuse Protective Order	AP	10	A	+233.3%	+7
	Protective Order	PC	10	A	+400.0%	+8
	Motion - Protective Order	MP SL	8 2	\leftrightarrow		
	Restricted License for Non-Support	3L	_ ,	A	45.40/	+2
	Total		1,070		15.1%	+140
Juvenile	Custody Visitation	CV	667	▼	-3.2%	-22
	Misdemeanor	DM	129	A	+17.3%	+19
	Traffic	Т	65	▼	-8.5%	-6
	Remand Custody	RC	31		-3.1%	-1
	Remand Visitation	RV	31		-3.1%	-1
	Paternity	PT	21		-8.7%	-2
	Status	ST	20	•	-16.7%	-4
	Foster Care Review	FC	19	A	+18.8%	+3
	Non-Family Abuse Protective Order	AP	15	A	+275.0%	+11
	Special Immigrant Juvenile Status	SI	15	<u> </u>	+66.7%	+6
	Abuse and Neglect	AN	14	<u> </u>	+7.7%	+1
	Truancy	TR	13	Y	-31.6% +33.3%	-6 +3
	Permanency Planning	PH DF	12	<u> </u>	-60.7%	+3 -17
	Felony Civil Violation	CI	11		+125.0%	-17 +5
	Other	OT	9		+200.0%	+6
	Initial Foster Care	IF	8		+33.3%	+0
	Motion - Protective Order	MP	7	—	-36.4%	+2 -4
	Temporary Detention Order	TD	7	× ×	+40.0%	+2
	Terminate Parental Rights	TP	4	\Leftrightarrow	740.070	T Z
	Emergency Custody Order	EC	3	▼	-40.0%	-2
	Emancipation	EP	3 1	Å	-40.076	+1
	Voluntary Continuing Services and Suppo		1	\Leftrightarrow		-
	Child In Need of Services	CS	0	▼	-100.0%	-1
	Family Abuse - Protective Order	FP	0	. ·	-100.0%	-2
	Show Cause	SC	0	→	-100.0%	-1
	Total	50	1,112	▼	-0.9%	-10
					6.30/	430
	GRAND TOTAL		2,182	A	6.3%	+130

Dispositions by Major Case Category**

Category	Summary	Change	% Change	Absolute Change
Adult Criminal	507	A	+12.2%	+55
Child Dependency	58	A	+18.4%	+9

^{*} Compared to same time period as previous year

7/16/2025 10:10:52AM

^{**} Case Type Categories are defined in the 2017 Virginia Judicial Workload Assessment

The data reported reflect the case management system. The case types reported may not necessitate judicial involvement.

January 2025 thru June 2025 Dispositions (Compared to January 2024 thru June 2024)

FrederickDistrict: 26 FIPS: 069

Child in Need of Services/Supervision	13	▼	-35.0%	-7
Custody and Visitation	688	▼	-3.4%	-24
Delinquency	140	▼	+0.7%	+1
Juvenile Miscellaneous	21	A	-12.5%	-3
New to Workload Study	24	A	+84.6%	+11
Other	244	A	+15.6%	+33
Protective Orders	127	A	+49.4%	+42
Support	295	A	+6.9%	+19
Traffic	65	▼	-8.5%	-6
GRAND TOTAL	2,182	A	6.3%	+130


^{*} Compared to same time period as previous year

^{**} Case Type Categories are defined in the 2017 Virginia Judicial Workload Assessment

January 2025 thru June 2025 Dispositions (Compared to January 2024 thru June 2024)

Page

District: 26 FIPS: 139



Dispositions by Division & Code

Division	Case Type Description	Code	Summary	Change	% Change	Absolute Change
Adult	Misdemeanor	CM	106	A	+53.6%	+37
Adult	Civil Support	VS	86	A	+34.4%	+22
	Show Cause	SC	63	▼	-7.4%	-5
	Other	OT	52	▼	-21.2%	-14
	Felony	CF	51	A	+64.5%	+20
	Family Abuse - Protective Order	FP	40	\leftrightarrow		-
	Capias	CA	14	▼	-60.0%	-21
	Motion - Protective Order	MP	9	A	+80.0%	+4
	Non-Family Abuse Protective Order	AP	3	A	+50.0%	+1
	Remand Support	RS	0	▼	-100.0%	-2
	Total	-	424	A	11.0%	+42
Juvenile	Custody Visitation	CV	268	A	+2.7%	+7
Juvernie	Misdemeanor	DM	26	▼	-49.0%	-25
	Traffic	Т	26	A	+8.3%	+2
	Status	ST	25	A	+25.0%	+5
	Permanency Planning	PH	16	▼	-11.1%	-2
	Abuse and Neglect	AN	15	A	+400.0%	+12
	Initial Foster Care	IF	9	A	+200.0%	+6
	Paternity	PT	8	A	+300.0%	+6
	Show Cause	SC	7	A	+40.0%	+2
	Truancy	TR	6	A	+20.0%	+1
	Felony	DF	4	\leftrightarrow		-
	Foster Care Review	FC	4	A	+33.3%	+1
	Non-Family Abuse Protective Order	AP	4	▼	-20.0%	-1
	Voluntary Continuing Services and Support Agr	reen VA	3	▼	-25.0%	-1
	Capias	CA	2	▼	-33.3%	-1
	Special Immigrant Juvenile Status	SI	2	A	-	+2
	Terminate Parental Rights	TP	2	\leftrightarrow		-
	Temporary Detention Order	TD	1	\leftrightarrow		-
	Child In Need of Services	CS	0	▼	-100.0%	-3
	Emergency Custody Order	EC	0	▼	-100.0%	-1
	Family Abuse - Protective Order	FP	0	▼	-100.0%	-1
	Motion - Protective Order	MP	0	▼	-100.0%	-2
	Other	OT	0	▼	-100.0%	-4
	Remand Custody	RC	0	▼	-100.0%	-3
	Remand Visitation	RV	0	▼	-100.0%	-3
	Total	-	428	▼	-0.7%	-3
	GRAND TOTAL		852		4.8%	+39

Category	Summary	Change	% Change	Absolute Change
Adult Criminal	209	A	+25.1%	+42
Child Dependency	49	A	+48.5%	+16
Child in Need of Services/Supervision	6	▼	-25.0%	-2
Custody and Visitation	276	A	+4.9%	+13
Delinquency	39	▼	-38.1%	-24
Juvenile Miscellaneous	25	A	+25.0%	+5

^{*} Compared to same time period as previous year

^{**} Case Type Categories are defined in the 2017 Virginia Judicial Workload Assessment

The data reported reflect the case management system. The case types reported may not necessitate judicial involvement.

January 2025 thru June 2025 Dispositions (Compared to January 2024 thru June 2024)

Page District: 26 FIPS: 139

New to Workload Study	2	A	-	+2
Other	53	▼	-33.8%	-27
Protective Orders	56	▼	+1.8%	+1
Support	111	▼	+11.0%	+11
Traffic	26	A	+8.3%	+2
GRAND TOTAL	852	A	4.8%	+39

The data reported reflect the case management system. The case types reported may not necessitate judicial involvement.


7/16/2025 10:10:52AM

^{*} Compared to same time period as previous year

^{**} Case Type Categories are defined in the 2017 Virginia Judicial Workload Assessment

January 2025 thru June 2025 Dispositions (Compared to January 2024 thru June 2024)

RockinghamDistrict: 26 FIPS: 165



Dispositions by Division & Code

Division	Case Type Description	Code	Summary	Change	% Change	Absolute Change
Adult	Show Cause	SC	390	A	+49.4%	+129
Aduit	Misdemeanor	CM	328	▼	-10.9%	-40
	Civil Support	VS	317	A	+10.8%	+31
	Other	OT	192	▼	+2.7%	+5
	Felony	CF	183	A	+21.2%	+32
	Family Abuse - Protective Order	FP	141	▼	-2.1%	-3
	Capias	CA	127	A	+69.3%	+52
	Motion - Protective Order	MP	14	▼	-6.7%	-1
	Violation Family Abuse Protective Order	PS	8	A	-	+8
	Violation of Protective Order	PV	8	A	+14.3%	+1
	Non-Family Abuse Protective Order	AP	7	▼	-30.0%	-3
	Remand Support	RS	7	▼	-22.2%	-2
	Restricted License for Non-Support	SL	3	A	_	+3
	Protective Order	PC	1	A	-	+1
	Return of Desposit (Bondsman)	RD	0	▼	-100.0%	-1
	Total		1,726	A	14.0%	+212
Juvenile	Custody Visitation	CV	770	▼	-5.1%	-41
Juvernie	Misdemeanor	DM	246	A	+19.4%	+40
	Traffic	T	194	A	+22.8%	+36
	Abuse and Neglect	AN	147	▼	-10.4%	-17
	Permanency Planning	PH	67	▼	-4.3%	-3
	Motion - Protective Order	MP	46	\leftrightarrow		-
	Special Immigrant Juvenile Status	SI	44	A	+29.4%	+10
	Foster Care Review	FC	40	▼	-11.1%	-5
	Initial Foster Care	IF	39	▼	-4.9%	-2
	Paternity	PT	36	▼	-2.7%	-1
	Entrustment	ET	33	A	+106.3%	+17
	Felony	DF	33	A	+37.5%	+9
	Terminate Parental Rights	TP	33	A	+65.0%	+13
	Truancy	TR	28	A	+40.0%	+8
	Show Cause	SC	22	▼	-21.4%	-6
	Remand Custody	RC	21	▼	-4.5%	-1
	Remand Visitation	RV	21	▼	-4.5%	-1
	Civil Violation	CI	14	A	+75.0%	+6
	Temporary Detention Order	TD	12	A	+200.0%	+8
	Non-Family Abuse Protective Order	AP	10	▼	-33.3%	-5
	Status	ST	8	▼	-57.9%	-11
	Relief of Custody	CR	6	A	+50.0%	+2
	Voluntary Continuing Services and Support	Agreen VA	6	▼	-40.0%	-4
	Capias	CA	5	\leftrightarrow		-
	Child In Need of Services	CS	5	▼	-50.0%	-5
	Emergency Custody Order	EC	4	A	+33.3%	+1
	Family Abuse - Protective Order	FP	2	A	+100.0%	+1
	Other	ОТ	2	\leftrightarrow		-
	Emancipation	EP	<u>-</u> 1	A	-	+1
	Mental Commitment	MC	Ö	▼	-100.0%	-1
	Total	-	1,895	A	2.7%	+49
	<u> </u>					

^{*} Compared to same time period as previous year

^{**} Case Type Categories are defined in the 2017 Virginia Judicial Workload Assessment

The data reported reflect the case management system. The case types reported may not necessitate judicial involvement.

January 2025 thru June 2025 Dispositions (Compared to January 2024 thru June 2024)

RockinghamDistrict: 26 FIPS: 165

Dispositions by Major Case Category**				
Category	Summary	Change	% Change	Absolute Change
Adult Criminal	789	A	+7.8%	+57
Child Dependency	371	A	+0.3%	+1
Child in Need of Services/Supervision	34	▼	-12.8%	-5
Custody and Visitation	806	▼	-5.0%	-42
Delinquency	305	A	+20.1%	+51
Juvenile Miscellaneous	9	A	-52.6%	-10
New to Workload Study	58	A	+38.1%	+16
Other	259	▼	+3.2%	+8
Protective Orders	220	A	-4.8%	-11
Support	576	A	+38.5%	+160
Traffic	194	A	+22.8%	+36
GRAND TOTAL	3,621	A	7.8%	+261

^{*} Compared to same time period as previous year

^{**} Case Type Categories are defined in the 2017 Virginia Judicial Workload Assessment

Shenandoah District: 26 FIPS: 171

January 2025 thru June 2025 Dispositions (Compared to January 2024 thru June 2024)

2025 Overall GRAND TOTAL Distribution of Caseload Change* Percentage (%) of Caseload 2025 <u>2024</u> -14 Adult Adult 44% 1.0% ▲ 44.5% 1,394 620 +6 43.6% -1.0% Juvenile 56% -2.5% **T** -20 56.4% 55.5% 774 Juvenile **GRAND TOTAL GRAND TOTAL** 2025 1,394 100% -1.0% **T** -14 100% 100% 2024

Dispositions by Division & Code

Division	Case Type Description	Code	Summary	Change	% Change	Absolute Change
Adult	Show Cause	SC	136	A	+1.5%	+2
Adult	Civil Support	VS	116	▼	-12.1%	-16
		CM	110	\leftrightarrow		-
		ОТ	93	A	+9.4%	+8
	Felony	CF	48	▼	-4.0%	-2
		CA	45	▼	+28.6%	+10
	Family Abuse - Protective Order	FP	44	A	+4.8%	+2
		MP	11	A	+37.5%	+3
	Non-Family Abuse Protective Order	AP	5	<u> </u>	+25.0%	+1
	Violation of Protective Order	PV	5	_ _	+150.0%	+3
	Remand Support	RS	4	▼	-42.9%	-3
	Restricted License for Non-Support	SL	3	A	+50.0%	+1
	Emergency Custody Order	EC	0		-100.0%	-3
	Total		620	A	1.0%	+6
Juvenile		CV	401	▼	-13.2%	-61
Juvenne	•	DM	131	A	+48.9%	+43
	Traffic	Т	35	A	+29.6%	+8
	Show Cause	SC	33	▼	+10.0%	+3
	Felony	DF	29	A	+141.7%	+17
	•	MP	17	A	+325.0%	+13
		TR	17	▼	-29.2%	-7
	Foster Care Review	FC	16	A	+100.0%	+8
		AN	15	A	+50.0%	+5
	Status	ST	15	A	-57.1%	-20
	Paternity	PT	13	A	+30.0%	+3
	Initial Foster Care	IF	10	<u> </u>	+400.0%	+8
	Remand Custody	RC	10	_ _	+25.0%	+2
	Remand Visitation	RV	10		+25.0%	+2
	Child In Need of Services	CS	8	▼	-50.0%	-8
		AP	4	▼	-20.0%	-1
	The state of the s	PH	3	· ▼	-83.3%	-15
	Voluntary Continuing Services and Support Agreen		3	<u> </u>	-	+3
	Emergency Custody Order	EC	2	\leftrightarrow		_
	Special Immigrant Juvenile Status	SI	1	▼	-83.3%	-5
		TD	1	\leftrightarrow		-
	Civil Violation	CI	Ö	▼	-100.0%	-9
	Emancipation	EP	Ö	.	-100.0%	-1
	Entrustment	ET	0	<u>,</u>	-100.0%	-2
		JS	0	▼	-100.0%	-1
		OT	0	<u>.</u>	-100.0%	-1
	Relief of Custody	CR	0	. ·	-100.0%	-4
	Total		774	▼	-2.5%	-20
	GRAND TOTAL		1,394	▼	-1.0%	-14

^{*} Compared to same time period as previous year

^{**} Case Type Categories are defined in the 2017 Virginia Judicial Workload Assessment

January 2025 thru June 2025 Dispositions (Compared to January 2024 thru June 2024)

ShenandoahDistrict: 26 FIPS: 171

Dispositions by Major Case Category**				
Category	Summary	Change	% Change	Absolute Change
Adult Criminal	312	A	+4.3%	+13
Child Dependency	47	A	+6.8%	+3
Child in Need of Services/Supervision	27	▼	-49.1%	-26
Custody and Visitation	414	A	-12.3%	-58
Delinquency	191	A	+63.2%	+74
Juvenile Miscellaneous	15	▼	-58.3%	-21
New to Workload Study	1	▼	-93.3%	-14
Other	120	▼	+4.3%	+5
Protective Orders	81	A	+28.6%	+18
Support	151	▼	-9.6%	-16
Traffic	35	A	+29.6%	+8
GRAND TOTAL	1.394	▼	-1.0%	-14

^{*} Compared to same time period as previous year


^{**} Case Type Categories are defined in the 2017 Virginia Judicial Workload Assessment

District: 26

ct: 26 FIPS: 187

Warren

January 2025 thru June 2025 Dispositions (Compared to January 2024 thru June 2024)



Dispositions by Division & Code

Division	Case Type Description	Code	Summary	Change	% Change	Absolute Change
Adult	Show Cause	SC	224	A	+255.6%	+16
Adult	Civil Support	VS	110	▼	-3.5%	-2
	Felony	CF	107	A	+50.7%	+30
	Misdemeanor	CM	92	▼	-10.7%	-1
	Other	ОТ	64	▼	-31.2%	-29
	Capias	CA	55	A	+89.7%	+26
	Family Abuse - Protective Order	FP	37	▼	-14.0%	-(
	Remand Support	RS	9	▼	-10.0%	
	Motion - Protective Order	MP	7	\leftrightarrow		
	Non-Family Abuse Protective Order	AP	5	\leftrightarrow		
	Restricted License for Non-Support	SL	4	A	+300.0%	+3
	Bond Forfeiture	BF	1	\leftrightarrow		
	Violation of Protective Order	PV	0		-100.0%	-2
	Total		715	A	31.9%	+173
luvenile	Custody Visitation	CV	481	A	+45.8%	+151
aveille	Misdemeanor	DM	84	▼	-27.0%	-31
	Permanency Planning	PH	33	▼	-10.8%	-2
	Traffic	T	27	▼	-6.9%	-2
	Terminate Parental Rights	TP	26	A	+136.4%	+15
	Show Cause	SC	25	A	+400.0%	+20
	Remand Visitation	RV	23	▼	-14.8%	-4
	Remand Custody	RC	22	▼	-21.4%	-6
	Foster Care Review	FC	21	A	+75.0%	+9
	Paternity	PT	15	▼	-16.7%	-3
	Truancy	TR	13	▼	-45.8%	-11
	Abuse and Neglect	AN	9	\leftrightarrow		-
	Felony	DF	5	▼	-73.7%	-14
	Child In Need of Services	CS	4	▼	-55.6%	-5
	Initial Foster Care	IF	3	▼	-76.9%	-10
	Non-Family Abuse Protective Order	AP	3	▼	-57.1%	-2
	Special Immigrant Juvenile Status	SI	3	A	-	+3
	Civil Violation	CI	2	▼	-33.3%	-1
	Emergency Custody Order	EC	1	▼	-66.7%	-2
	Motion - Protective Order	MP	1	\leftrightarrow		-
	Relief of Custody	CR	1	A	-	+1
	Status	ST	11	▼	-98.4%	-63
	Temporary Detention Order	TD	1	▼	-75.0%	-3
	Voluntary Continuing Services and Support	Agreen VA	1	\leftrightarrow		-
	Total		805	A	4.7%	+36

Category	Summary	Change	% Change	Absolute Change
category	Julillary	Change	70 Change	Absolute change
Adult Criminal	421	A	+67.7%	+170
Child Dependency	94	A	+13.3%	+11
Child in Need of Services/Supervision	17	▼	-48.5%	-16
Custody and Visitation	496	A	+42.5%	+148

^{*} Compared to same time period as previous year

^{**} Case Type Categories are defined in the 2017 Virginia Judicial Workload Assessment

The data reported reflect the case management system. The case types reported may not necessitate judicial involvement.

CPSS - JCMS CASELOAD STATISTICS OF THE JUVENILE & DOMESTIC RELATIONS DISTRICT COURTS
January 2025 thru June 2025 Dispositions (Compared to January 2024 thru June 2024)

Warren
District: 26 FIPS: 187

Delinquency	114	A	-18.0%	-25
Juvenile Miscellaneous	1	▼	-98.4%	-63
New to Workload Study	5	A	+66.7%	+2
Other	120	▼	-27.3%	-45
Protective Orders	53	▼	-15.9%	-10
Support	172	A	+29.3%	+39
Traffic	27	▼	-6.9%	-2
GRAND TOTAL	1,520	A	15.9%	+209


^{*} Compared to same time period as previous year

^{**} Case Type Categories are defined in the 2017 Virginia Judicial Workload Assessment

Winchester

January 2025 thru June 2025 Dispositions (Compared to January 2024 thru June 2024)

District: 26 FIPS: 840



Dispositions by Division & Code

Division	Case Type Description	Code	Summary	Change	% Change	Absolute Change
A al 14	Misdemeanor	CM	157	A	+27.6%	+34
Adult	Show Cause	SC	106	A	+2.9%	+3
	Other	ОТ	97	▼	-3.0%	-3
	Civil Support	VS	87	\Leftrightarrow		-
	Capias	CA	42	A	+20.0%	+7
	Felony	CF	33	▼	-13.2%	-5
	Family Abuse - Protective Order	FP	31	A	+19.2%	+5
	Protective Order	PC	16	A	+60.0%	+6
	Motion - Protective Order	MP	5	▼	-28.6%	-2
	Non-Family Abuse Protective Order	AP	5	A	+150.0%	+3
	Violation of Protective Order	PV	4	▼	-55.6%	-5
	Remand Support	RS	2	▼	-71.4%	-5
	Bond Forfeiture	BF	1	A	_	+1
	Total	-	586	A	7.1%	+39
Juvenile	Custody Visitation	CV	315	A	+3.3%	+10
Juvernie	Misdemeanor	DM	105	A	+1.0%	+1
	Motion - Protective Order	MP	27	A	+350.0%	+21
	Status	ST	25	A	+19.0%	+4
	Abuse and Neglect	AN	22	▼	-24.1%	-7
	Felony	DF	22	▼	-15.4%	-4
	Special Immigrant Juvenile Status	SI	20	A	+122.2%	+11
	Foster Care Review	FC	14	\leftrightarrow		-
	Traffic	Т	14	▼	-17.6%	-3
	Permanency Planning	PH	12	▼	-14.3%	-2
	Paternity	PT	11	A	+10.0%	+1
	Civil Violation	CI	8	A	+100.0%	+4
	Emergency Custody Order	EC	7	A	+75.0%	+3
	Entrustment	ET	6	A	-	+6
	Initial Foster Care	IF	6	\leftrightarrow		-
	Truancy	TR	6	▼	-45.5%	-5
	Non-Family Abuse Protective Order	AP	5	A	+66.7%	+2
	Other	OT	4	A	+100.0%	+2
	Temporary Detention Order	TD	4	▼	-20.0%	-1
	Terminate Parental Rights	TP	4	▼	-50.0%	-4
	Child In Need of Services	CS	3	A	-	+3
	Family Abuse - Protective Order	FP	1	A	-	+1
	Mental Commitment	MC	1	A	-	+1
	Remand Custody	RC	1	▼	-87.5%	-7
	Remand Visitation	RV	1	▼	-87.5%	-7
	Show Cause	SC	0	▼	-100.0%	-1
	Voluntary Continuing Services and Suppo	ort Agreen VA	0	▼	-100.0%	-2
	Total		644	A	4.4%	+27
	GRAND TOTAL		1,230	A	5.7%	+66

^{*} Compared to same time period as previous year

^{**} Case Type Categories are defined in the 2017 Virginia Judicial Workload Assessment

The data reported reflect the case management system. The case types reported may not necessitate judicial involvement.

January 2025 thru June 2025 Dispositions (Compared to January 2024 thru June 2024)

Winchester
District: 26 FIPS: 840

Dispositions by Major Case Category**				
Category	Summary	Change	% Change	Absolute Change
Adult Criminal	319	A	+8.9%	+26
Child Dependency	64	A	-12.3%	-9
Child in Need of Services/Supervision	9	A	-18.2%	-2
Custody and Visitation	326	A	+3.5%	+11
Delinquency	127	▼	-3.1%	-4
Juvenile Miscellaneous	25	A	+19.0%	+4
New to Workload Study	28	A	+115.4%	+15
Other	117	A	-12.7%	-17
Protective Orders	74	A	+68.2%	+30
Support	127	A	+13.4%	+15
Traffic	14	▼	-17.6%	-3
GRAND TOTAL	1,230		5.7%	+66

^{*} Compared to same time period as previous year

^{**} Case Type Categories are defined in the 2017 Virginia Judicial Workload Assessment

January 2025 thru June 2025 Dispositions (Compared to January 2024 thru June 2024)

Bland

District: 27 FIPS: 021



Dispositions by Division & Code

Division	Case Type Description	Code	Summary	Change	% Change	Absolute Change
Adult	Civil Support	VS	15	A	+66.7%	+6
Adult	Show Cause	SC	14	A	+27.3%	+3
	Misdemeanor	CM	13	▼	-55.2%	-16
	Other	OT	10	A	+25.0%	+2
	Felony	CF	9	▼	-35.7%	-5
	Family Abuse - Protective Order	FP	4	\leftrightarrow		-
	Capias	CA	1	A		_
	Motion - Protective Order	MP	1	A	-	+1
	Bond Forfeiture	BF	0	▼	-100.0%	-1
	Restricted License for Non-Support	SL	0	▼	-100.0%	-1
	Total	-	67	▼	-14.1%	-11
Juvenile	Custody Visitation	CV	51	A	+13.3%	+6
Juvenne	Abuse and Neglect	AN	5	▼	-16.7%	-1
	Foster Care Review	FC	3	A	+200.0%	+2
	Felony	DF	2	▼	-33.3%	-1
	Misdemeanor	DM	2	▼	-71.4%	-5
	Remand Custody	RC	2	A	-	+2
	Traffic	T	2	▼	-33.3%	-1
	Voluntary Continuing Services and Suppo	rt Agreen VA	1	▼	-50.0%	-1
	Permanency Planning	PH	0	▼	-100.0%	-1
	Status	ST	0	▼	-100.0%	-3
	Total		68	▼	-4.2%	-3
	GRAND TOTAL		135	▼	-9.4%	-14

Dispositions by Major Case Category**

Category	Summary	Change	% Change	Absolute Change
Adult Criminal	34	▼	-32.0%	-16
Child Dependency	9	A	-10.0%	-1
Custody and Visitation	51	A	+13.3%	+6
Delinquency	4	▼	-60.0%	-6
Juvenile Miscellaneous	0	▼	-100.0%	-3
Other	12	A	+50.0%	+4
Protective Orders	5	A	+25.0%	+1
Support	18	A	+12.5%	+2
Traffic	2	▼	-33.3%	-1
GRAND TOTAL	135	▼	-9.4%	-14

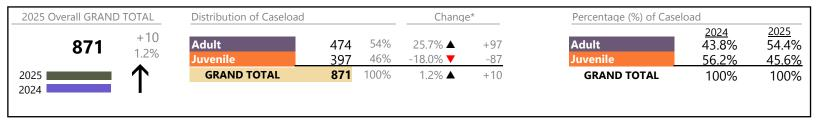
^{*} Compared to same time period as previous year

^{**} Case Type Categories are defined in the 2017 Virginia Judicial Workload Assessment

January 2025 thru June 2025 Dispositions (Compared to January 2024 thru June 2024)

Carroll

District: 27 FIPS: 035



Dispositions by Division & Code

Division	Case Type Description	Code	Summary	Change	% Change	Absolute Change
	Misdemeanor	CM	103	▲	+25.6%	+21
Adult	Show Cause	SC	99	_	+50.0%	+33
	Other	OT	81	▼	+2.5%	+2
	Civil Support	VS	69	<u>.</u>	+13.1%	+8
	Felony	CF	43	A	+207.1%	+29
	Capias	CA	35	A	+6.1%	+2
	Family Abuse - Protective Order	FP	28	▼	-22.2%	-8
	Motion - Protective Order	MP	7	A	-	+7
	Violation of Protective Order	PV	4	A	+100.0%	+2
	Non-Family Abuse Protective Order	AP	2	\Leftrightarrow		_
	Remand Support	RS	2	A	+100.0%	+1
	Restricted License for Non-Support	SL	1	\leftrightarrow		-
	Total		474	A	25.7%	+97
Juvenile	Custody Visitation	CV	248	▼	-10.5%	-29
Juvernie	Misdemeanor	DM	25	▼	-34.2%	-13
	Motion - Protective Order	MP	21	A	+50.0%	+7
	Traffic	T	20	▼	-35.5%	-11
	Abuse and Neglect	AN	12	▼	-63.6%	-21
	Foster Care Review	FC	12	\leftrightarrow		-
	Permanency Planning	PH	11	▼	-21.4%	-3
	Felony	DF	8	▼	-20.0%	-2
	Initial Foster Care	IF	8	▼	-11.1%	-1
	Status	ST	5	▼	-58.3%	-7
	Non-Family Abuse Protective Order	AP	4	A	_	+4
	Temporary Detention Order	TD	4	A	+300.0%	+3
	Remand Custody	RC	3	▼	-25.0%	-1
	Remand Visitation	RV	3	▼	-25.0%	-1
	Truancy	TR	3	A	+200.0%	+2
	Voluntary Continuing Services and Support	t Agreen VA	3	\leftrightarrow		-
	Child In Need of Services	CS	2	A	_	+2
	Emergency Custody Order	EC	2	A	+100.0%	+1
	Relief of Custody	CR	2	▼	-50.0%	-2
	Paternity	PT	1	▼	-90.9%	-10
	Other	ОТ	0	▼	-100.0%	-1
	Special Immigrant Juvenile Status	SI	0	▼	-100.0%	-2
	Terminate Parental Rights	TP	0	▼	-100.0%	-2
	Total		397	▼	-18.0%	-87
	GRAND TOTAL		871	A	1.2%	+10

Category	Summary	Change	% Change	Absolute Change
Adult Criminal	237	A	+32.4%	+58
Child Dependency	48	▼	-37.7%	-29
Child in Need of Services/Supervision	5	A	+400.0%	+4
Custody and Visitation	249	▼	-13.5%	-39
Delinquency	33	▼	-31.3%	-15
Juvenile Miscellaneous	5	▼	-58.3%	-7

^{*} Compared to same time period as previous year

^{**} Case Type Categories are defined in the 2017 Virginia Judicial Workload Assessment

The data reported reflect the case management system. The case types reported may not necessitate judicial involvement.

January 2025 thru June 2025 Dispositions (Compared to January 2024 thru June 2024)

Carroll
District: 27 FIPS: 035

New to Workload Study	0	▼	-100.0%	-2
Other	95	A	+4.4%	+4
Protective Orders	62	A	+19.2%	+10
Support	117	A	+46.3%	+37
Traffic	20	▼	-35.5%	-11
GRAND TOTAL	871	A	1.2%	+10

^{*} Compared to same time period as previous year

^{**} Case Type Categories are defined in the 2017 Virginia Judicial Workload Assessment

January 2025 thru June 2025 Dispositions (Compared to January 2024 thru June 2024)

Floyd
District: 27 FIPS: 063

2025 Overall GRAND TOTAL Distribution of Caseload Change* Percentage (%) of Caseload 2025 <u>2024</u> +3 Adult 45% 11.0% ▲ Adult 40.9% 45.0% 382 172 0.8% Juvenile 55% -6.3% **T** -14 59.1% 55.0% 210 Juvenile **GRAND TOTAL GRAND TOTAL** 2025 382 100% 0.8% +3 100% 100% 2024

Dispositions by Division & Code

Division	Case Type Description	Code	Summary	Change	% Change	Absolute Change
	Misdemeanor	CM	41	A	+13.9%	+!
Adult	Civil Support	VS	35		+20.7%	+(
	Other	OT	28	-	-20.0%	- -
	Show Cause	SC	28	, i	+27.3%	+(
	Family Abuse - Protective Order	FP	14	<u> </u>	+27.3%	+3
	Felony	CF	14	_	+133.3%	+8
	Remand Support	RS	5	-	-16.7%	
	Motion - Protective Order	MP	4	▼	-42.9%	-3
	Capias	CA	2	\leftrightarrow	72.570	
	Non-Family Abuse Protective Order	AP	1	\Leftrightarrow		
	Total	Al	172	A	11.0%	+17
Luvenile	Custody Visitation	CV	108	▼	-13.6%	-17
Juvenile	Misdemeanor	DM	13	A	+333.3%	+10
	Traffic	Т	12	▼	-14.3%	-2
	Remand Custody	RC	11	▼	-21.4%	-3
	Remand Visitation	RV	11	V	-21.4%	-3
	Abuse and Neglect	AN	10	A	+42.9%	+3
	Foster Care Review	FC	8	A	+100.0%	+4
	Felony	DF	5	A	+66.7%	+2
	Paternity	PT	5	A	+400.0%	+4
	Permanency Planning	PH	5	▼	-16.7%	
	Initial Foster Care	IF	4	A	+100.0%	+2
	Motion - Protective Order	MP	4	▼	-50.0%	-2
	Special Immigrant Juvenile Status	SI	4	A	_	+4
	Terminate Parental Rights	TP	4	▼	-66.7%	-{
	Non-Family Abuse Protective Order	AP	1	A	-	+ ′
	Other	ОТ	1	A	-	+ ′
	Show Cause	SC	1	A	-	+ ′
	Status	ST	1	▼	-80.0%	-2
	Temporary Detention Order	TD	1	\Leftrightarrow		
	Truancy	TR	1	A	-	+ 1
	Civil Violation	CI	0	▼	-100.0%	-2
	Emergency Custody Order	EC	0	▼	-100.0%	-2
	Entrustment	ET	0	▼	-100.0%	-1
	Total		210	▼	-6.3%	-14
	GRAND TOTAL		382	A	0.8%	+3

Dispositions by Major Case Category**

Category	Summary	Change	% Change	Absolute Change
Adult Criminal	68	A	+17.2%	+10
Child Dependency	31	A	-3.1%	-1
Child in Need of Services/Supervision	1	A	-	+1
Custody and Visitation	113	A	-10.3%	-13
Delinquency	19	A	+216.7%	+13
Juvenile Miscellaneous	1	▼	-80.0%	-4
New to Workload Study	4	A	+100.0%	+2

^{*} Compared to same time period as previous year

^{**} Case Type Categories are defined in the 2017 Virginia Judicial Workload Assessment

January 2025 thru June 2025 Dispositions (Compared to January		District: 27	FIPS: 063
Other	57	-20.8%	-15
Protective Orders	24	-11.1%	-3
Support	52 ▲	+40.5%	+15
Traffic	12	-14.3%	-2
GRAND TOTAL	382	0.8%	+3

The data reported reflect the case management system. The case types reported may not necessitate judicial involvement.

7/16/2025 10:10:52AM

^{*} Compared to same time period as previous year ** Case Type Categories are defined in the 2017 Virginia Judicial Workload Assessment

January 2025 thru June 2025 Dispositions (Compared to January 2024 thru June 2024)

Galax District: 27 FIPS: 640

2025 Overall GRAND TOTAL Distribution of Caseload Change* Percentage (%) of Caseload 2025 <u>2024</u> -10 48% Adult Adult 5.3% ▲ +9 371 179 44.6% 48.2% -2.6% Juvenile 52% -9.0% **T** -19 51.8% 192 Juvenile 55.4% **GRAND TOTAL GRAND TOTAL** 2025 371 100% -2.6% **T** -10 100% 100%

Dispositions by Division & Code

2024

p-05.t.05						
Division	Case Type Description	Code	Summary	Change	% Change	Absolute Change
Adult	Show Cause	SC	42	A	+281.8%	+31
Adult	Misdemeanor	CM	40	▼	-14.9%	-7
	Civil Support	VS	35	A	+12.9%	+4
	Other	OT	29	A	-17.1%	-6
	Felony	CF	14	▼	-30.0%	-6
	Family Abuse - Protective Order	FP	7	\leftrightarrow		-
	Capias	CA	6	▼	-45.5%	-5
	Non-Family Abuse Protective Order	AP	4	A	-	+4
	Protective Order	PC	1	A	-	+1
	Violation of Protective Order	PV	1	▼	-75.0%	-3
	Emergency Custody Order	EC	0	V	-100.0%	-2
	Motion - Protective Order	MP	0	▼	-100.0%	-2
	Total		179	A	5.3%	+9
Juvenile	Custody Visitation	CV	118	A	+29.7%	+27
Juvernie	Misdemeanor	DM	12	\Leftrightarrow		-
	Motion - Protective Order	MP	10	A	+11.1%	+1
	Traffic	Т	10	▼	-9.1%	-1
	Foster Care Review	FC	8	A	+60.0%	+3
	Terminate Parental Rights	TP	8	▼	-52.9%	-9
	Non-Family Abuse Protective Order	AP	5	A	+150.0%	+3
	Permanency Planning	PH	5	▼	-77.3%	-17
	Child In Need of Services	CS	4	A	+33.3%	+1
	Initial Foster Care	IF	3	▼	-50.0%	-3
	Abuse and Neglect	AN	2	▼	-90.0%	-18
	Paternity	PT	2	\leftrightarrow		-
	Truancy	TR	2	A	-	+2
	Show Cause	SC	1	A	-	+1
	Temporary Detention Order	TD	1	▼	-50.0%	-1
	Voluntary Continuing Services and Suppo	ort Agreen VA	1	▼	-75.0%	-3
	Civil Violation	CI	0	▼	-100.0%	-1
	Emergency Custody Order	EC	0	▼	-100.0%	-1
	Felony	DF	0	▼	-100.0%	-1
	Relief of Custody	CR	0	▼	-100.0%	-1
	Special Immigrant Juvenile Status	SI	0	V	-100.0%	-1
	Total		192	▼	-9.0%	-19

Dispositions by Major Case Category**

Category	Summary	Change	% Change	Absolute Change
Adult Criminal	79	A	-8.1%	-7
Child Dependency	27	▼	-64.0%	-48
Child in Need of Services/Supervision	6	A	+100.0%	+3
Custody and Visitation	120	A	+29.0%	+27
Delinquency	13			0
New to Workload Study	0	▼	-100.0%	-2
Other	30	▼	-25.0%	-10

^{*} Compared to same time period as previous year

^{**} Case Type Categories are defined in the 2017 Virginia Judicial Workload Assessment

January 2025 thru June 2025 Dispositions (Compared to January	District: 27	Galax 7 FIPS: 640	
Protective Orders	26	+30.0%	+6
Support	60 ▲	+57.9%	+22
Traffic	10 ▼	-9.1%	-1
GRAND TOTAL	371 ▼	-2.6%	-10


The data reported reflect the case management system. The case types reported may not necessitate judicial involvement.

7/16/2025 10:10:52AM Source: SCV-SQL-Information

January 2025 thru June 2025 Dispositions (Compared to January 2024 thru June 2024)

Giles

District: 27 FIPS: 071



Dispositions by Division & Code

Division	Case Type Description	Code	Summary	Change	% Change	Absolute Change
Adult	Civil Support	VS	65	A	+27.5%	+14
Adult	Show Cause	SC	62	A	-17.3%	-13
	Misdemeanor	CM	51	A	+45.7%	+16
	Family Abuse - Protective Order	FP	32	A	+33.3%	+8
	Other	OT	31	▼	-20.5%	-8
	Felony	CF	18	A	+260.0%	+13
	Capias	CA	10	▼	-28.6%	-4
	Motion - Protective Order	MP	8	A	+100.0%	+4
	Violation of Protective Order	PV	3	▼	-40.0%	-2
	Bond Forfeiture	BF	1	A	-	+1
	Non-Family Abuse Protective Order	AP	1	▼	-50.0%	-1
	Remand Support	RS	1	▼	-66.7%	-2
	Total		283	A	10.1%	+26
Juvenile	Custody Visitation	CV	270	▼	-15.1%	-48
Juvernie	Traffic	T	24	A	+118.2%	+13
	Misdemeanor	DM	21	A	+16.7%	+3
	Abuse and Neglect	AN	18	A	+100.0%	+9
	Felony	DF	11	▼	-8.3%	-1
	Foster Care Review	FC	10	A	+100.0%	+5
	Initial Foster Care	IF	6	A	+100.0%	+3
	Motion - Protective Order	MP	6	▼	-71.4%	-15
	Paternity	PT	6	A	+50.0%	+2
	Permanency Planning	PH	5	▼	-50.0%	-5
	Remand Custody	RC	4	▼	-60.0%	-6
	Remand Visitation	RV	4	▼	-60.0%	-6
	Truancy	TR	4	A	+33.3%	+1
	Entrustment	ET	2	\Leftrightarrow		-
	Non-Family Abuse Protective Order	AP	2	▼	-50.0%	-2
	Show Cause	SC	2	A	_	+2
	Status	ST	2	A	-	+2
	Temporary Detention Order	TD	2	▼	-60.0%	-3
	Voluntary Continuing Services and Support	t Agreen VA	2	A	+100.0%	+1
	Emergency Custody Order	EC	1	A	-	+1
	Juvenile Support	JS	1	A	-	+1
	Terminate Parental Rights	TP	1	▼	-83.3%	-5
	Child In Need of Services	CS	0	▼	-100.0%	-3
	Other	ОТ	0	▼	-100.0%	-3
	Relief of Custody	CR	0	▼	-100.0%	-3
	Total		404	▼	-12.4%	-57
	GRAND TOTAL		687	▼	-4.3%	-31

Category	Summary	Change	% Change	Absolute Change
Adult Criminal	102	A	-2.9%	-3
Child Dependency	44	A	+12.8%	+5
Child in Need of Services/Supervision	4	▼	-33.3%	-2
Custody and Visitation	276	A	-14.3%	-46

^{*} Compared to same time period as previous year

^{**} Case Type Categories are defined in the 2017 Virginia Judicial Workload Assessment

The data reported reflect the case management system. The case types reported may not necessitate judicial involvement.

CPSS - JCMS CASELOAD STATISTICS OF THE JUVENILE & DOMEST		Giles		
January 2025 thru June 2025 Dispositions (Compared to January 2024 th	nru June 2024)		District: 27	FIPS: 071
Delinquency	34	A	+13.3%	+4
Juvenile Miscellaneous	2	A	+100.0%	+1
Other	43	A	-37.7%	-26
Protective Orders	49	▼	-10.9%	-6
Support	109	A	+36.3%	+29
Traffic	24	A	+118.2%	+13

687

-4.3%

CPSS - JCMS CASELOAD STATISTICS OF THE JUVENILE & DOMESTIC RELATIONS DISTRICT COURTS

GRAND TOTAL

The data reported reflect the case management system. The case types reported may not necessitate judicial involvement.

7/16/2025 10:10:52AM

^{**} Case Type Categories are defined in the 2017 Virginia Judicial Workload Assessment * Compared to same time period as previous year

January 2025 thru June 2025 Dispositions (Compared to January 2024 thru June 2024)

GraysonDistrict: 27 FIPS: 077

2025 Overall GRAND TOTAL Distribution of Caseload Change* Percentage (%) of Caseload 2025 <u>2024</u> -23 Adult Adult 53% 11.2% ▲ 45.5% 53.2% 238 +24 -4.9% Juvenile 209 47% -18.4% **T** -47 54.5% 46.8% Juvenile **GRAND TOTAL** 100% **GRAND TOTAL** 2025 447 -4.9% **T** -23 100% 100% 2024

Dispositions by Division & Code

Division	Case Type Description	Code	Summary	Change	% Change	Absolute Change
Adult	Misdemeanor	CM	56	A	+55.6%	+20
Adult	Civil Support	VS	42	A	+2.4%	+1
	Other	ОТ	37	▼	-2.6%	-1
	Show Cause	SC	37	▼	-14.0%	-6
	Family Abuse - Protective Order	FP	22	A	+100.0%	+11
	Felony	CF	22	A	+15.8%	+3
	Capias	CA	13	▼	-35.0%	-7
	Motion - Protective Order	MP	5	A	+150.0%	+3
	Non-Family Abuse Protective Order	AP	3	A	_	+3
	Remand Support	RS	1	▼	-50.0%	
	Bond Forfeiture	BF	0	▼	-100.0%	-1
	Violation Family Abuse Protective Order	PS	0	▼	-100.0%	-1
	Total		238	A	11.2%	+24
Juvenile	Custody Visitation	CV	156	▼	-11.4%	-2(
Juvernie	Misdemeanor	DM	14	▼	-26.3%	-5
	Permanency Planning	PH	7	\leftrightarrow		
	Traffic	Т	7	A	+40.0%	+2
	Foster Care Review	FC	4	▼	-55.6%	-5
	Temporary Detention Order	TD	4	A	+300.0%	+3
	Felony	DF	2	▼	-66.7%	-2
	Initial Foster Care	IF	2	▼	-81.8%	-9
	Protective Order	PC	2	A	-	+2
	Capias	CA	1	A	-	+1
	Emergency Custody Order	EC	1	A	-	+1
	Non-Family Abuse Protective Order	AP	1	▼	-50.0%	-1
	Paternity	PT	1	▼	-50.0%	-1
	Relief of Custody	CR	1	A	-	+1
	Remand Custody	RC	1	A	-	+1
	Remand Visitation	RV	1	\leftrightarrow		
	Show Cause	SC	1	A	-	+1
	Special Immigrant Juvenile Status	SI	1	A	-	+ 1
	Status	ST	1	A	-50.0%	-1
	Voluntary Continuing Services and Support A	Agreen VA	1	A	-	+1
	Abuse and Neglect	AN	0	▼	-100.0%	-7
	Civil Violation	CI	Ö	▼	-100.0%	-3
	Family Abuse - Protective Order	FP	0	▼	-100.0%	-1
	Motion - Protective Order	MP	Ö	▼	-100.0%	-1
	Terminate Parental Rights	TP	Ö	▼	-100.0%	-3
	Total		209	▼	-18.4%	-47
	GRAND TOTAL		447	▼	-4.9%	-23

Category	Summary	Change	% Change	Absolute Change
Adult Criminal	109	▼	+6.9%	+7
Child Dependency	15	A	-59.5%	-22
Custody and Visitation	157	▼	-11.8%	-21
Delinquency	20	A	-20.0%	-5

^{*} Compared to same time period as previous year

^{**} Case Type Categories are defined in the 2017 Virginia Judicial Workload Assessment

The data reported reflect the case management system. The case types reported may not necessitate judicial involvement.

CPSS - JCMS CASELOAD STATISTICS OF THE JUVENILE & DOMESTIC RELATIONS DISTRICT COURTS
January 2025 thru June 2025 Dispositions (Compared to January 2024 thru June 2024)

Grayson
District: 27 FIPS: 077

Juvenile Miscellaneous	1	A	-50.0%	-1
New to Workload Study	1	A	-66.7%	-2
Other	45	A	+7.1%	+3
Protective Orders	31	A	+82.4%	+14
Support	61	▼	+3.4%	+2
Traffic	7	A	+40.0%	+2
GRAND TOTAL	447	▼	-4.9%	-23

The data reported reflect the case management system. The case types reported may not necessitate judicial involvement.


7/16/2025 10:10:52AM

^{*} Compared to same time period as previous year

^{**} Case Type Categories are defined in the 2017 Virginia Judicial Workload Assessment

January 2025 thru June 2025 Dispositions (Compared to January 2024 thru June 2024)

Montgomery
District: 27 FIPS: 121



Dispositions by Division & Code

Division	Case Type Description	Code	Summary	Change	% Change	Absolute Change
Adult	Misdemeanor	CM	279	A	+5.3%	+14
Addit	Other	ОТ	182	A	-5.7%	-11
	Civil Support	VS	177	A	+11.3%	+18
	Show Cause	SC	174	A	-7.0%	-13
	Family Abuse - Protective Order	FP	88	A	+25.7%	+18
	Felony	CF	83	A	+18.6%	+13
	Remand Support	RS	70	A	+600.0%	+60
	Capias	CA	21	▼	-38.2%	-13
	Motion - Protective Order	MP	20	A	+66.7%	+8
	Violation of Protective Order	PV	20	A	+900.0%	+18
	Bond Forfeiture	BF	2	A	-	+2
	Restricted License for Non-Support	SL	2	A	-	+2
	Non-Family Abuse Protective Order	AP	1	▼	-90.0%	-9
	Protective Order	PC	1	A	-	+1
	Total		1,120		10.7%	+108
Juvenile	Custody Visitation	CV	571	A	+25.8%	+117
Javenne	Remand Custody	RC	129	A	+279.4%	+95
	Misdemeanor	DM	99	▼	-7.5%	-8
	Remand Visitation	RV	60	A	+757.1%	+53
	Felony	DF	51	A	+8.5%	+4
	Motion - Protective Order	MP	46	A	+109.1%	+24
	Traffic	Т	44	A	+15.8%	+6
	Abuse and Neglect	AN	26	▼	-13.3%	-4
	Paternity	PT	22	A	+340.0%	+17
	Status	ST	15	A	+87.5%	+7
	Temporary Detention Order	TD	11	A	+37.5%	+3
	Terminate Parental Rights	TP	10	A	+400.0%	+8
	Initial Foster Care	IF	8	A	+14.3%	+1
	Permanency Planning	PH	8	A	+60.0%	+3
	Foster Care Review	FC	6	A	+50.0%	+2
	Non-Family Abuse Protective Order	AP	6	▼	-45.5%	-5
	Truancy	TR	6	▼	-50.0%	-6
	Child In Need of Services	CS	4	▼	-20.0%	-1
	Emergency Custody Order	EC	3	\leftrightarrow	0=00/	-
	Other	OT	3	▼	-25.0%	-1
	Special Immigrant Juvenile Status	SI	3	\leftrightarrow		-
	Family Abuse - Protective Order	FP	2	<u> </u>		+2
	Civil Violation	CI	1	V	-87.5%	-7
	Mental Commitment	MC	1			+1
	Show Cause	SC	1		-94.7%	-18
	Relief of Custody	CR	0	<u> </u>	-100.0%	-6
	Voluntary Continuing Services and Supp	ort Agreen VA	0	<u> </u>	-100.0%	-3
	Total		1,136	A	33.3%	+284
	GRAND TOTAL		2,256	A	21.0%	+392

^{*} Compared to same time period as previous year

^{**} Case Type Categories are defined in the 2017 Virginia Judicial Workload Assessment

January 2025 thru June 2025 Dispositions (Compared to January 2024 thru June 2024)

MontgomeryDistrict: 27 FIPS: 121

Dispositions by Major Case Category**				
Category	Summary	Change	% Change	Absolute Change
Adult Criminal	478	A	-6.3%	-32
Child Dependency	58	A	+1.8%	+1
Child in Need of Services/Supervision	10	▼	-41.2%	-7
Custody and Visitation	593	A	+29.2%	+134
Delinquency	151	▼	-12.7%	-22
Juvenile Miscellaneous	15	A	+87.5%	+7
New to Workload Study	4	▼	-63.6%	-7
Other	459	A	+77.2%	+200
Protective Orders	163	A	+30.4%	+38
Support	281	A	+35.7%	+74
Traffic	44	A	+15.8%	+6
GRAND TOTAL	2,256		21.0%	+392


^{*} Compared to same time period as previous year

^{**} Case Type Categories are defined in the 2017 Virginia Judicial Workload Assessment

January 2025 thru June 2025 Dispositions (Compared to January 2024 thru June 2024)

Pulaski

District: 27 FIPS: 155



Dispositions by Division & Code

Division	Case Type Description	Code	Summary	Change	% Change	Absolute Change
Adult	Show Cause	SC	191	A	+64.7%	+75
Aduit	Civil Support	VS	165	A	+26.0%	+34
	Misdemeanor	CM	120	▼	-9.1%	-12
	Other	OT	108	▼	-15.6%	-20
	Felony	CF	101	A	+188.6%	+66
	Family Abuse - Protective Order	FP	55	▼	-3.5%	-2
	Capias	CA	52	A	+100.0%	+26
	Motion - Protective Order	MP	15	A	+87.5%	+7
	Violation of Protective Order	PV	9	▼	-25.0%	-3
	Non-Family Abuse Protective Order	AP	4	A	+100.0%	+2
	Criminal Support	CS	0	▼	-100.0%	-1
	Total		820	A	26.5%	+172
Juvenile	Custody Visitation	CV	372	▼	-2.4%	-9
Javenne	Misdemeanor	DM	58	▼	-4.9%	-3
	Terminate Parental Rights	TP	18	A	+350.0%	+14
	Traffic	T	16	▼	-38.5%	-10
	Felony	DF	14	A	+55.6%	+5
	Child at Risk	RI	10	A	+11.1%	+1
	Initial Foster Care	IF	10	\leftrightarrow		-
	Paternity	PT	10	A	+150.0%	+6
	Permanency Planning	PH	9	▼	-25.0%	-3
	Abuse and Neglect	AN	8	▼	-20.0%	-2
	Child In Need of Services	CS	7	A	+250.0%	+5
	Other	OT	6	A	+500.0%	+5
	Show Cause	SC	6	A	-	+6
	Truancy	TR	6	▼	-60.0%	-9
	Foster Care Review	FC	4	▼	-50.0%	-4
	Motion - Protective Order	MP	4	▼	-66.7%	-8
	Voluntary Continuing Services and Suppo	ort Agreen VA	4	▼	-50.0%	-4
	Non-Family Abuse Protective Order	AP	3	▼	-62.5%	-5
	Capias	CA	2	A	-	+2
	Emergency Custody Order	EC	2	\Leftrightarrow		-
	Temporary Detention Order	TD	2	▼	-50.0%	-2
	Status	ST	1	A		-
	Civil Violation	CI	0	▼	-100.0%	-1
	Family Abuse - Protective Order	FP	0	▼	-100.0%	-1
	Relief of Custody	CR	0	▼	-100.0%	-1
	Total		572	▼	-3.1%	-18

Dispositions by Major Case Category**

GRAND TOTAL

Category	Summary	Change	% Change	Absolute Change
Adult Criminal	367	A	+30.1%	+85
Child Dependency	63	A	+1.6%	+1
Child in Need of Services/Supervision	13	A	-23.5%	-4
Custody and Visitation	382	A	-0.8%	-3
Delinquency	80	A	+14.3%	+10

1,392

12.4%

+154

^{*} Compared to same time period as previous year

^{**} Case Type Categories are defined in the 2017 Virginia Judicial Workload Assessment

The data reported reflect the case management system. The case types reported may not necessitate judicial involvement.

January 2025 thru June 2025 Dispositions (Compared to January 2024 thru June 2024)

District: 27 FIPS: 155

Juvenile Miscellaneous	1	A		0
New to Workload Study	0	▼	-100.0%	-1
Other	118	A	-12.6%	-17
Protective Orders	81	▼	-8.0%	-7
Support	271	A	+58.5%	+100
Traffic	16	•	-38.5%	-10
GRAND TOTAL	1 392	A	12 4%	+154

The data reported reflect the case management system. The case types reported may not necessitate judicial involvement.

Pulaski

^{*} Compared to same time period as previous year

^{**} Case Type Categories are defined in the 2017 Virginia Judicial Workload Assessment

January 2025 thru June 2025 Dispositions (Compared to January 2024 thru June 2024)

Radford
District: 27 FIPS: 750

2025 Overall GRAND TOTAL Distribution of Caseload Change* Percentage (%) of Caseload 2025 <u>2024</u> +23 Adult Adult 43% 42.9% 225 -1.7% **▼** 45.6% 525 4.6% Juvenile 57% 9.9% ▲ +27 54.4% 300 Juvenile 57.1% **GRAND TOTAL GRAND TOTAL** 2025 525 100% 4.6% +23 100% 100% 2024

Dispositions by Division & Code

Division	Case Type Description	Code	Summary	Change	% Change	Absolute Change
Adult	Civil Support	VS	57	A	+42.5%	+17
Aduit	Misdemeanor	CM	51	▼	-13.6%	-8
	Other	ОТ	38	▼	-29.6%	-16
	Show Cause	SC	33			-
	Family Abuse - Protective Order	FP	15	▼	-11.8%	-2
	Felony	CF	11	▼	-8.3%	-1
	Motion - Protective Order	MP	5	A	+66.7%	+2
	Remand Support	RS	5	A	+150.0%	+3
	Capias	CA	4	▼	-33.3%	-2
	Violation of Protective Order	PV	4	A	+300.0%	+3
	Non-Family Abuse Protective Order	AP	1	A	-	+1
	Restricted License for Non-Support	SL	1	\leftrightarrow		_
	Bond Forfeiture	BF	0	▼	-100.0%	-1
	Total		225	▼	-1.7%	-4
Juvenile	Custody Visitation	CV	157	▼	-10.8%	-19
Juvernie	Misdemeanor	DM	39	A	+178.6%	+25
	Felony	DF	38	A	+533.3%	+32
	Status	ST	18	A	+1,700.0%	+17
	Abuse and Neglect	AN	10	▼	-28.6%	-4
	Permanency Planning	PH	8	A	+300.0%	+6
	Traffic	Т	8	A	+33.3%	+2
	Motion - Protective Order	MP	6	A	+50.0%	+2
	Remand Custody	RC	5	\Leftrightarrow		-
	Remand Visitation	RV	4	A	+300.0%	+3
	Foster Care Review	FC	2	▼	-71.4%	-5
	Paternity	PT	2	\Leftrightarrow		-
	Civil Violation	CI	1	▼	-75.0%	-3
	Show Cause	SC	1	\leftrightarrow		-
	Truancy	TR	1	▼	-85.7%	-6
	Emergency Custody Order	EC	0	▼	-100.0%	-3
	Entrustment	ET	0	▼	-100.0%	-1
	Initial Foster Care	IF	0	▼	-100.0%	-6
	Non-Family Abuse Protective Order	AP	0	▼	-100.0%	-1
	Relief of Custody	CR	0	▼	-100.0%	-2
	Temporary Detention Order	TD	0	▼	-100.0%	-7
	Terminate Parental Rights	TP	0	▼	-100.0%	-2
	Voluntary Continuing Services and Suppo	rt Agreen VA	0	▼	-100.0%	-1
	Total		300	A	9.9%	+27
	GRAND TOTAL		525	A	4.6%	+23

Category	Summary	Change	% Change	Absolute Change
Adult Criminal	86	A	-15.7%	-16
Child Dependency	20	▼	-42.9%	-15
Child in Need of Services/Supervision	1	▼	-85.7%	-6
Custody and Visitation	159	▼	-10.7%	-19
Delinquency	78	A	+271.4%	+57

^{*} Compared to same time period as previous year

^{**} Case Type Categories are defined in the 2017 Virginia Judicial Workload Assessment

The data reported reflect the case management system. The case types reported may not necessitate judicial involvement.

January 2025 thru June 2025 Dispositions (Compared to January 2024 thru June 2024)

Radford
District: 27 FIPS: 750

Juvenile Miscellaneous	18	A	+1,700.0%	+17
New to Workload Study	1	▼	-75.0%	-3
Other	52	A	-27.8%	-20
Protective Orders	27	A	+8.0%	+2
Support	75	A	+47.1%	+24
Traffic	8	A	+33.3%	+2
GRAND TOTAL	525	A	4.6%	+23

^{*} Compared to same time period as previous year

^{**} Case Type Categories are defined in the 2017 Virginia Judicial Workload Assessment

January 2025 thru June 2025 Dispositions (Compared to January 2024 thru June 2024)

Wythe District: 27 FIPS: 197

2025 Overall GRAND TOTAL Distribution of Caseload Change* Percentage (%) of Caseload 2025 <u>2024</u> -24 1,125 52% 51.8% Adult 4.9% ▲ +27 Adult 583 48.4% -2.1% Juvenile 48% -8.6% **▼** -51 51.6% <u>48.2%</u> 542 Juvenile **GRAND TOTAL** 1,125 **GRAND TOTAL** 2025 100% -2.1% 🔻 -24 100% 100% 2024

Dispositions by Division & Code

Division	Case Type Description	Code	Summary	Change	% Change	Absolute Change
Adult	Misdemeanor	CM	154	A	+33.9%	+39
Adult	Other	ОТ	112	▼	-17.0%	-23
	Civil Support	VS	96	A	+7.9%	+7
	Show Cause	SC	94	A	+17.5%	+14
	Felony	CF	59	A	+9.3%	+5
	Family Abuse - Protective Order	FP	43	▼	-6.5%	-3
	Motion - Protective Order	MP	10	A	+25.0%	+2
	Non-Family Abuse Protective Order	AP	5	A	+150.0%	+3
	Capias	CA	4	▼	-69.2%	-9
	Violation of Protective Order	PV	4	▼	-60.0%	-6
	Remand Support	RS	2	▼	-50.0%	-2
	Total		583	A	4.9%	+27
Juvenile	Custody Visitation	CV	319	▼	-12.8%	-47
Javenne	Misdemeanor	DM	61	A	+35.6%	+16
	Abuse and Neglect	AN	31	▼	-13.9%	-5
	Traffic	T	22	A	+4.8%	+1
	Initial Foster Care	IF	16	A	+166.7%	+10
	Foster Care Review	FC	13	▼	-40.9%	-9
	Status	ST	12	▼	-53.8%	-14
	Temporary Detention Order	TD	12	A	+200.0%	+8
	Paternity	PT	9	▼	-10.0%	-1
	Permanency Planning	PH	8	▼	-46.7%	-7
	Truancy	TR	7	A	+40.0%	+2
	Show Cause	SC	6	A	+200.0%	+4
	Felony	DF	5	A	+25.0%	+1
	Non-Family Abuse Protective Order	AP	5	A	+150.0%	+3
	Emergency Custody Order	EC	4	A	+100.0%	+2
	Remand Custody	RC	4	▼	-50.0%	-4
	Motion - Protective Order	MP	3	▼	-66.7%	-6
	Terminate Parental Rights	TP	3	▼	-25.0%	-1
	Other	OT	1	\leftrightarrow		-
	Voluntary Continuing Services and Support	rt Agreen VA	1	\leftrightarrow		-
	Child In Need of Services	CS	0	▼	-100.0%	-2
	Relief of Custody	CR	0	▼	-100.0%	-2
	Total		542	▼	-8.6%	-51
	GRAND TOTAL		1,125	▼	-2.1%	-24

Dispositions by Major Case Category**

Category	Summary	Change	% Change	Absolute Change
Adult Criminal	271	▼	+13.4%	+32
Child Dependency	72	▼	-16.3%	-14
Child in Need of Services/Supervision	7	▼	-12.5%	-1
Custody and Visitation	328	▼	-12.8%	-48
Delinquency	72	A	+44.0%	+22
Juvenile Miscellaneous	12	▼	-53.8%	-14
Other	135	A	-12.3%	-19

^{*} Compared to same time period as previous year

^{**} Case Type Categories are defined in the 2017 Virginia Judicial Workload Assessment

January 2025 thru June 2025 Dispositions (Compared		SIRICI COURTS	District: 27	Wythe 27 FIPS: 197	
Protective Orders Support	66 140	A	-1.5% +14.8%	-1 +18	
Traffic	22	A	+4.8%	+1	
GRAND TOTAL	1,125	▼	-2.1%	-24	


The data reported reflect the case management system. The case types reported may not necessitate judicial involvement.

7/16/2025 10:10:52AM Source: SCV-SQL-Information

January 2025 thru June 2025 Dispositions (Compared to January 2024 thru June 2024)

Bristol

District: 28 FIPS: 520



Dispositions by Division & Code

Division	Case Type Description	Code	Summary	Change	% Change	Absolute Change
Adult	Misdemeanor	CM	160	▼	-8.0%	-14
Addit	Other	ОТ	86	A	-3.4%	-3
	Show Cause	SC	81	A	+24.6%	+16
	Felony	CF	61	A	+52.5%	+21
	Capias	CA	53	A	+6.0%	+3
	Civil Support	VS	51	A	+8.5%	+4
	Family Abuse - Protective Order	FP	28	▼	-9.7%	-3
	Violation of Protective Order	PV	11	A	+175.0%	+7
	Motion - Protective Order	MP	4	A	+33.3%	+1
	Remand Support	RS	3	▼	-75.0%	-9
	Non-Family Abuse Protective Order	AP	0	▼	-100.0%	-2
	Protective Order	PC	0	▼	-100.0%	-1
	Restricted License for Non-Support	SL	0	▼	-100.0%	-1
	Violation Family Abuse Protective Order	PS	0	▼	-100.0%	-1
	Total		538	A	3.5%	+18
Juvenile	Custody Visitation	CV	173	▼	-19.5%	-42
Juvernie	Status	ST	65	▼	+4.8%	+3
	Misdemeanor	DM	59	A	+68.6%	+24
	Traffic	Т	35	A	+84.2%	+16
	Felony	DF	30	A	+172.7%	+19
	Foster Care Review	FC	18	▼	-37.9%	-11
	Abuse and Neglect	AN	15	A	+7.1%	+1
	Initial Foster Care	IF	13	A	+18.2%	+2
	Permanency Planning	PH	12	▼	-45.5%	-10
	Paternity	PT	7	A	+16.7%	+1
	Remand Custody	RC	4	▼	-84.0%	-21
	Remand Visitation	RV	4	▼	-84.0%	-21
	Terminate Parental Rights	TP	4	\leftrightarrow		-
	Truancy	TR	3	▼	-57.1%	-4
	Mental Commitment	MC	2	A	-	+2
	Voluntary Continuing Services and Support	Agreen VA	2	▼	-60.0%	-3
	Capias	CA	1	A	-	+1
	Non-Family Abuse Protective Order	AP	1	▼	-50.0%	-1
	Other	ОТ	1	A	-	+1
	Temporary Detention Order	TD	1	A	-	+1
	Child In Need of Services	CS	0	▼	-100.0%	-1
	Civil Violation	CI	0	▼	-100.0%	-2
	Entrustment	ET	0	▼	-100.0%	-1
	Total		450	▼	-9.3%	-46
	_		988		-2.8%	-28

Category	Summary	Change	% Change	Absolute Change
Adult Criminal	329	A	+5.8%	+18
Child Dependency	64	▼	-25.6%	-22
Child in Need of Services/Supervision	3	▼	-62.5%	-5
Custody and Visitation	180	▼	-18.6%	-41

^{*} Compared to same time period as previous year

^{**} Case Type Categories are defined in the 2017 Virginia Judicial Workload Assessment

The data reported reflect the case management system. The case types reported may not necessitate judicial involvement.

CPSS - JCMS CASELOAD STATISTICS OF THE JUVENILE & DOMESTIC RELATIONS DISTRICT COURTS January 2025 thru June 2025 Dispositions (Compared to January 2024 thru June 2024)			District: 28	Bristol FIPS: 520	
Delinquency	90	A	+95.7%	+44	
Juvenile Miscellaneous	65	▼	+4.8%	+3	
New to Workload Study	0	▼	-100.0%	-2	
Other	101	A	-33.1%	-50	
Protective Orders	33	▼	-13.2%	-5	
Support	88	▼	+22.2%	+16	
Traffic	35	A	+84.2%	+16	

988

-2.8%

-28

GRAND TOTAL


^{*} Compared to same time period as previous year

^{**} Case Type Categories are defined in the 2017 Virginia Judicial Workload Assessment

January 2025 thru June 2025 Dispositions (Compared to January 2024 thru June 2024)

Smyth

District: 28 FIPS: 173



Dispositions by Division & Code

Division	Case Type Description	Code	Summary	Change	% Change	Absolute Change
Adult	Show Cause	SC	294	A	+15.3%	+39
	Misdemeanor	CM	144	▼	-12.2%	-20
	Civil Support	VS	121	▼	-1.6%	-2
	Other	OT	118	▼	-20.8%	-31
	Capias	CA	91	A	+59.6%	+34
	Felony	CF	64	A	+190.9%	+42
	Family Abuse - Protective Order	FP	41	A	+20.6%	+ 7
	Violation of Protective Order	PV	14	A	+366.7%	+11
	Remand Support	RS	8	▼	-33.3%	-4
	Motion - Protective Order	MP	5	▼	-16.7%	-1
	Non-Family Abuse Protective Order	AP	3	A	+200.0%	+2
	Restricted License for Non-Support	SL	2	A	-	+2
	Protective Order	PC	1		_	+1
	Total		906	A	9.7%	+80
Juvenile	Custody Visitation	CV	426	▼	-3.8%	-17
dveille	Status	ST	70	▼	-23.1%	-21
	Misdemeanor	DM	51	▼	-16.4%	-10
	Foster Care Review	FC	31	A	+40.9%	+9
	Abuse and Neglect	AN	26	A	+550.0%	+22
	Motion - Protective Order	MP	18	▼	-14.3%	-3
	Paternity	PT	17	▼	-22.7%	-5
	Permanency Planning	PH	17	▼	-43.3%	-13
	Traffic	T	16	▼	-40.7%	-11
	Remand Custody	RC	15	▼	-25.0%	-5
	Remand Visitation	RV	15	▼	-25.0%	-5
	Terminate Parental Rights	TP	15	A	+650.0%	+13
	Felony	DF	9	▼	-40.0%	-6
	Initial Foster Care	IF	8	A	+700.0%	+7
	Emergency Custody Order	EC	5	A	+150.0%	+3
	Non-Family Abuse Protective Order	AP	5	A	+150.0%	+3
	Temporary Detention Order	TD	4	▼	-42.9%	-3
	Relief of Custody	CR	3	A	+200.0%	+2
	Show Cause	SC	3	▼	-50.0%	-3
	Truancy	TR	2	▼	-33.3%	-1
	Entrustment	ET	1	A	_	+1
	Mental Commitment	MC	1	A	-	+1
	Voluntary Continuing Services and Support	Agreen VA	1	A	-	+1
	Child In Need of Services	CS	0	▼	-100.0%	-1
	Total		759	▼	-5.2%	-42

Category	Summary	Change	% Change	Absolute Change
Adult Criminal	537	A	+23.4%	+102
Child Dependency	102	A	+70.0%	+42
Child in Need of Services/Supervision	2	▼	-50.0%	-2
Custody and Visitation	443	▼	-4.7%	-22

^{*} Compared to same time period as previous year

^{**} Case Type Categories are defined in the 2017 Virginia Judicial Workload Assessment

The data reported reflect the case management system. The case types reported may not necessitate judicial involvement.

January 2025 thru June 2025 Dispositions (Compared to January 2024 thru June 2024)		District: 28	Smyth FIPS: 173	
Delinquency	63	•	-23.2%	-19
Juvenile Miscellaneous	70	▼	-23.1%	-21
Other	166	A	-21.0%	-44
Protective Orders	72	A	+12.5%	+8
Support	194	A	+2.6%	+5
Traffic	16	▼	-40.7%	-11
GRAND TOTAL	1,665	A	2.3%	+38

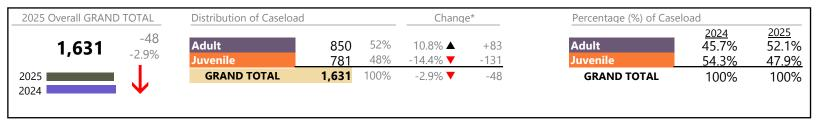
The data reported reflect the case management system. The case types reported may not necessitate judicial involvement.

7/16/2025 10:10:52AM

Washington

January 2025 thru June 2025 Dispositions (Compared to January 2024 thru June 2024)

District: 28 FIPS: 191



Dispositions by Division & Code

Division Case Type Description	Code	Summary	Change	% Change	Absolute Change
Misdemeanor	CM	200	▼	-1.0%	-2
Adult Misdemeanor Other	ОТ	163	<u> </u>	+7.2%	+11
Show Cause	SC	125	<u> </u>	+60.3%	+47
Civil Support	VS	107	A	+37.2%	+29
Felony	CF	88	▼	-1.1%	-1
Family Abuse - Protective Order	FP	67	A	+11.7%	+7
Capias	CA	61	▼	+7.0%	+4
Motion - Protective Order	MP	21	A	+110.0%	+11
Violation of Protective Order	PV	9	▼	-60.9%	-14
Remand Support	RS	4	▼	-63.6%	-7
Protective Order	PC	3	A	+50.0%	+1
Restricted License for Non-Support	SL	1	▼	-50.0%	-1
Violation Family Abuse Protective Orde	er PS	1	A	-	+1
Bond Forfeiture	BF	0	▼	-100.0%	-3
Total		850	A	10.8%	+83
Juvenile Custody Visitation	CV	383	▼	-19.7%	-94
Permanency Planning	PH	54	▼	-18.2%	-12
Misdemeanor	DM	48	A	+54.8%	+17
Status	ST	42	_	-8.7%	-4
Traffic	T	42	A	+35.5%	+11
Foster Care Review	FC	40	\leftrightarrow		-
Abuse and Neglect	AN	27	A	+12.5%	+3
Remand Custody	RC	27	▼	-25.0%	-9
Remand Visitation	RV	27	▼	-32.5%	-13
Felony	DF	21	▼	-32.3%	-10
Terminate Parental Rights	TP	17	▼	-15.0%	-3
Initial Foster Care	IF	12	▼	-29.4%	-5
Paternity	PT	11	▼	-38.9%	-7
Other	OT	6	A	+100.0%	+3
Non-Family Abuse Protective Order	AP	5	A	+25.0%	+1
Truancy	TR	3	▼	-57.1%	-4
Child In Need of Services	CS	2	A	-	+2
Emergency Custody Order	EC	2	▼	-33.3%	-1
Family Abuse - Protective Order	FP	2	A	-	+2
Motion - Protective Order	MP	2	▼	-66.7%	-4
Relief of Custody	CR	2	A	+100.0%	+1
Temporary Detention Order	TD	2	▼	-66.7%	-4
Voluntary Continuing Services and Sup	. •	2	•	-60.0%	-3
Civil Violation	CI	1	A	-	+1
Entrustment	ET	1		-	+1
Total		781	▼	-14.4%	-131
GRAND TOTAL		1,631	▼	-2.9%	-48

Category	Summary	Change	% Change	Absolute Change
Adult Criminal	438	A	-0.5%	-2
Child Dependency	155	A	-10.4%	-18

^{*} Compared to same time period as previous year

^{**} Case Type Categories are defined in the 2017 Virginia Judicial Workload Assessment

The data reported reflect the case management system. The case types reported may not necessitate judicial involvement.

CPSS - JCMS CASELOAD STATISTICS OF THE JUVENILE & DOMESTIC RELATIONS DISTRICT CO	OURTS
--	-------

January 2025 thru June 2025 Dispositions (Compared to January 2024 thru June 2024)

Wasl	nington
District: 28	FIPS: 191

5	_	-28.6%	-2
394	▼	-20.4%	-101
69	A	+11.3%	+7
42	_	-8.7%	-4
1		-	+1
231	▼	-8.0%	-20
97	A	+21.3%	+17
157	A	+67.0%	+63
42	A	+35.5%	+11
1,631		-2.9%	-48
	69 42 1 231 97 157 42	69 42 1 231 97 157 42	394

The data reported reflect the case management system. The case types reported may not necessitate judicial involvement.

7/16/2025 10:10:52AM

^{*} Compared to same time period as previous year

^{**} Case Type Categories are defined in the 2017 Virginia Judicial Workload Assessment

Buchanan

January 2025 thru June 2025 Dispositions (Compared to January 2024 thru June 2024)

District: 29 FIPS: 027 Percentage (%) of Caseload 2025 <u>2024</u> Adult 50.4% 43.4%



Dispositions by Division & Code

Division	Case Type Description	Code	Summary	Change	% Change	Absolute Change
A al 14	Show Cause	SC	95	▼	-15.2%	-17
Adult	Other	OT	67	▼	-39.1%	-43
	Misdemeanor	CM	63	A	+14.5%	+8
	Civil Support	VS	31	▼	-36.7%	-18
	Capias	CA	22	▼	-48.8%	-21
	Felony	CF	22	A	+37.5%	+6
	Family Abuse - Protective Order	FP	21	A	+31.3%	+5
	Remand Support	RS	3	▼	-25.0%	-1
	Motion - Protective Order	MP	2	▼	-33.3%	-1
	Non-Family Abuse Protective Order	AP	2	A	_	+2
	Restricted License for Non-Support	SL	2	\leftrightarrow		-
	Violation of Protective Order	PV	2	A	_	+2
	Total	•	332	▼	-19.0%	-78
Juvenile	Custody Visitation	CV	186	▼	-33.3%	-93
Juvernie	Truancy	TR	21	▼	-16.0%	-4
	Foster Care Review	FC	20	A	+11.1%	+2
	Permanency Planning	PH	20	▼	-53.5%	-23
	Motion - Protective Order	MP	13	A	+550.0%	+11
	Child at Risk	RI	12	▼	-62.5%	-20
	Misdemeanor	DM	5	▼	-50.0%	-5
	Remand Custody	RC	5	A	+66.7%	+2
	Voluntary Continuing Services and Support	t Agreen VA	5	A	+66.7%	+2
	Abuse and Neglect	AN	4	▼	-77.8%	-14
	Initial Foster Care	IF	4	▼	-76.5%	-13
	Non-Family Abuse Protective Order	AP	4	A	+100.0%	+2
	Paternity	PT	4	\leftrightarrow		_
	Remand Visitation	RV	4	A	+33.3%	+1
	Status	ST	3	\leftrightarrow		-
	Terminate Parental Rights	TP	3	▼	-92.9%	-39
	Traffic	Т	3	▼	-70.0%	-7
	Child In Need of Services	CS	2	▼	-33.3%	-1
	Emergency Custody Order	EC	2	A	-	+2
	Show Cause	SC	2	A	_	+2
	Emancipation	EP	1	\Leftrightarrow		-
	Felony	DF	i	▼	-50.0%	-1
	Other	ОТ	1	A	_	+1
	Relief of Custody	CR	1	V	-50.0%	-1
	Temporary Detention Order	TD	i	A	-	+1
	Capias	CA	Ö	▼	-100.0%	-1
	Civil Violation	CI	ŏ	V	-100.0%	-1
	Entrustment	ET	0	· ·	-100.0%	-10
	Total		327	▼	-38.8%	-207
	GRAND TOTAL		659	▼	-30.2%	-285

^{*} Compared to same time period as previous year

^{**} Case Type Categories are defined in the 2017 Virginia Judicial Workload Assessment

January 2025 thru June 2025 Dispositions (Compared to January 2024 thru June 2024)

BuchananDistrict: 29 FIPS: 027

Summary	Change	% Change	Absolute Change
174	A	-13.0%	-26
69	▼	-62.7%	-116
23	▼	-17.9%	-5
190	▼	-32.9%	-93
8	A	-38.5%	-5
4	\leftrightarrow		0
0	▼	-100.0%	-1
83	A	-30.8%	-37
42	A	+82.6%	+19
63	▼	-18.2%	-14
3	▼	-70.0%	-7
659	▼	-30.2%	-285
	174 69 23 190 8 4 0 83 42 63	174 69 23 190 8 4 0 83 42 63 3	174


^{*} Compared to same time period as previous year

^{**} Case Type Categories are defined in the 2017 Virginia Judicial Workload Assessment

Dickenson

January 2025 thru June 2025 Dispositions (Compared to January 2024 thru June 2024)

District: 29 FIPS: 051



Dispositions by Division & Code

Division	Case Type Description	Code	Summary	Change	% Change	Absolute Change
	Misdemeanor	СМ	58		+48.7%	+19
Adult	Show Cause	SC	50 57	1	+50.0%	+19
	Other	OT	42	_	-4.5%	-2
	Civil Support	VS		-	-36.0%	-2 -18
	Family Abuse - Protective Order	FP FP	32	•	+40.0%	+6
		CA	21	<u></u>	-25.0%	+ o - 5
Non-Far			15	•		 +8
		CF	9	_	+800.0%	
	Motion - Protective Order	MP	4	<u></u>	+33.3%	+1
	Non-Family Abuse Protective Order	AP	1	•	-50.0%	-
	Remand Support	RS	1	↔	40 =0/	
	Total		240	A	12.7%	+27
Juvenile	Custody Visitation	CV	172	▼	-20.4%	-44
Juvenne	Felony	DF	22	A	+450.0%	+18
	Misdemeanor	DM	18	\Leftrightarrow		-
	Abuse and Neglect	AN	11	A	+450.0%	+9
	Permanency Planning	PH	10	▼	-9.1%	-1
	Child at Risk	RI	9	A	+350.0%	+7
	Child In Need of Services	CS	8	A	+166.7%	+5
	Truancy	TR	7	A	+75.0%	+3
	Initial Foster Care	IF	6	A	+20.0%	+1
	Status	ST	5	▼	+25.0%	+1
	Foster Care Review	FC	4	A	+33.3%	+1
	Paternity	PT	2	▼	-50.0%	-2
	Temporary Detention Order	TD	2	A	_	+2
	Motion - Protective Order	MP	1	\leftrightarrow		-
	Non-Family Abuse Protective Order	AP	1	A	_	+1
	Relief of Custody	CR	1	\Leftrightarrow		_
	Traffic	Т	1	▼	-75.0%	-3
	Civil Violation	CI	Ö	▼	-100.0%	-1
	Entrustment	ET	Ö	▼	-100.0%	-6
	Other	ОТ	Ö	V	-100.0%	-1
	Show Cause	SC	0	_	-100.0%	-1
	Terminate Parental Rights	TP	0	▼	-100.0%	-2
	Voluntary Continuing Services and Suppo		0	<u>.</u>	-100.0%	-2
	Total		280	▼	-5.1%	-15
	GRAND TOTAL		520	A	2.4%	+12

. , , , , , , , , , , , , , , , , , , ,				
Category	Summary	Change	% Change	Absolute Change
Adult Criminal	126	A	+77.5%	+55
Child Dependency	41	A	+20.6%	+7
Child in Need of Services/Supervision	15	A	+114.3%	+8
Custody and Visitation	174	▼	-20.9%	-46
Delinquency	40	A	+73.9%	+17
Juvenile Miscellaneous	5	▼	+25.0%	+1
New to Workload Study	0	▼	-100.0%	-1

^{*} Compared to same time period as previous year

^{**} Case Type Categories are defined in the 2017 Virginia Judicial Workload Assessment

The data reported reflect the case management system. The case types reported may not necessitate judicial involvement.

CPSS - JCMS CASELOAD STATISTICS OF THE JUVENILE & DOMESTIC RELATIONS DISTRICT COURTS
January 2025 thru June 2025 Dispositions (Compared to January 2024 thru June 2024)

DickensonDistrict: 29 FIPS: 051

Other	45	A	-2.2%	-1
Protective Orders	28	A	+33.3%	+7
Support	45	▼	-41.6%	-32
Traffic	1	▼	-75.0%	-3
GRAND TOTAL	520	A	2.4%	+12

^{*} Compared to same time period as previous year

^{**} Case Type Categories are defined in the 2017 Virginia Judicial Workload Assessment

January 2025 thru June 2025 Dispositions (Compared to January 2024 thru June 2024)

District: 29 FIPS: 167

Russell



Dispositions by Division & Code

Division	Case Type Description	Code	Summary	Change	% Change	Absolute Change
Adult	Show Cause	SC	197	A	+13.9%	+24
Addit	Other	OT	86	▼	-28.3%	-34
	Misdemeanor	CM	72	▼	-37.4%	-43
	Felony	CF	66	A	+88.6%	+31
	Civil Support	VS	48	▼	-34.2%	-25
	Capias	CA	40	▼	-2.4%	-1
	Family Abuse - Protective Order	FP	31	▼	-18.4%	-7
	Motion - Protective Order	MP	13	A	+44.4%	+4
	Remand Support	RS	13	A	+18.2%	+2
	Violation of Protective Order	PV	4	▼	-20.0%	-1
	Non-Family Abuse Protective Order	AP	2	\leftrightarrow		-
	Bond Forfeiture	BF	1	▼	-87.5%	-7
	Restricted License for Non-Support	SL	1	A	-	+1
	Violation Family Abuse Protective Order	PS	1	A	-	+1
	Total		575	▼	-8.7%	-55
Juvenile	Custody Visitation	CV	186	▼	-18.8%	-43
Javenne	Permanency Planning	PH	42	A	+16.7%	+6
	Abuse and Neglect	AN	33	A	+120.0%	+18
	Foster Care Review	FC	33	A	+22.2%	+6
	Misdemeanor	DM	29	▼	-19.4%	-7
	Remand Custody	RC	25	A	+78.6%	+11
	Initial Foster Care	IF	23	A	+64.3%	+9
	Remand Visitation	RV	22	A	+57.1%	+8
	Status	ST	8	A	-	+8
	Entrustment	ET	7	▼	-73.1%	-19
	Traffic	Т	7	▼	-58.8%	-10
	Motion - Protective Order	MP	5	▼	-66.7%	-10
	Terminate Parental Rights	TP	5	▼	-82.8%	-24
	Truancy	TR	5	▼	-73.7%	-14
	Show Cause	SC	4	↔	-20.0%	-1
	Paternity	PT	3	▼	-25.0%	-1
	Relief of Custody	CR	3	V	-50.0%	-3
	Voluntary Continuing Services and Support Agreem		2	A	+100.0%	+1
	Child In Need of Services	CS	1	↔	50.00/	-
	Emergency Custody Order	EC	1	▼	-50.0%	-1
	Felony	DF	1	•	-92.3%	-12
	Non-Family Abuse Protective Order	AP	1	<u> </u>	-	+1
	Temporary Detention Order	TD	1	▼	-50.0%	-1
	Capias	CA	0	<u> </u>	-100.0%	-4
	Civil Violation	CI	0	▼	-100.0%	-2
	Mental Commitment	MC	0	▼	-100.0%	-1
	Other	ОТ	0		-100.0%	-2
	Total		447	▼	-16.3%	-87
	GRAND TOTAL		1,022	▼	-12.2%	-142

^{*} Compared to same time period as previous year

^{**} Case Type Categories are defined in the 2017 Virginia Judicial Workload Assessment

The data reported reflect the case management system. The case types reported may not necessitate judicial involvement.

January 2025 thru June 2025 Dispositions (Compared to January 2024 thru June 2024)

GRAND TOTAL

District: 29 FIPS: 167

-142

-12.2%

Dispositions by Major Case Category**				
Category	Summary	Change	% Change	Absolute Change
Adult Criminal	296	A	-11.1%	-37
Child Dependency	148	A	-3.9%	-6
Child in Need of Services/Supervision	6	▼	-73.9%	-17
Custody and Visitation	189	▼	-18.9%	-44
Delinquency	34	▼	-38.2%	-21
Juvenile Miscellaneous	8	A	-	+8
New to Workload Study	0	▼	-100.0%	-2
Other	148	▼	-10.8%	-18
Protective Orders	52	A	-18.8%	-12
Support	134	A	+14.5%	+17
Traffic	7	▼	-58.8%	-10

1,022


^{*} Compared to same time period as previous year

^{**} Case Type Categories are defined in the 2017 Virginia Judicial Workload Assessment

Tazewell

January 2025 thru June 2025 Dispositions (Compared to January 2024 thru June 2024)

District: 29 FIPS: 185



Dispositions by Division & Code

Adult Misdemeanor Other Other Other Other Show Cause Civil Support Felony Capias Family Abuse - Protective Order Motion - Protective Order Mon-Family Abuse Protective Order Remand Support RS Restricted License for Non-Support Total Juvenile Custody Visitation Abuse and Neglect AN	Summary	Change	% Change	Absolute Change
Show Cause Civil Support Felony Capias Family Abuse - Protective Order Motion - Protective Order Mon-Family Abuse Protective Order Remand Support Restricted License for Non-Support Total Custody Visitation CV	197	▼	-22.4%	-5
Civil Support Felony Capias Family Abuse - Protective Order Motion - Protective Order Non-Family Abuse Protective Order Remand Support Restricted License for Non-Support Total Custody Visitation CV	172	▼	-5.0%	-(
Felony Capias CA Family Abuse - Protective Order Motion - Protective Order Non-Family Abuse Protective Order Remand Support Restricted License for Non-Support Total Custody Visitation CV	161	A	+21.1%	+28
Capias Family Abuse - Protective Order FP Motion - Protective Order Non-Family Abuse Protective Order Remand Support Restricted License for Non-Support Total Custody Visitation CV	108	A	+13.7%	+13
Family Abuse - Protective Order FP Motion - Protective Order MP Non-Family Abuse Protective Order AP Remand Support RS Restricted License for Non-Support SL Total Custody Visitation CV	70	▼	-29.3%	-29
Motion - Protective Order Non-Family Abuse Protective Order Remand Support Restricted License for Non-Support Total Custody Visitation CV	40	▼	-31.0%	-18
Non-Family Abuse Protective Order Remand Support RS Restricted License for Non-Support SL Total Custody Visitation CV	40	▼	-25.9%	-14
Remand Support RS Restricted License for Non-Support SL Total Custody Visitation CV	10	▼	-23.1%	-3
Restricted License for Non-Support SL Total Custody Visitation CV	5	\Leftrightarrow		
Total Custody Visitation CV	3	▼	-40.0%	-2
Custody Visitation CV	0	▼	-100.0%	-1
	806	▼	-10.2%	-92
Abuse and Neglect AN	426	A	+5.4%	+22
, ib abo and region	51	A	+64.5%	+20
Felony	42	A	+320.0%	+32
Misdemeanor DM	38	A	+35.7%	+10
Traffic	37	A	+27.6%	+8
Other OT	21	A	+425.0%	+17
Motion - Protective Order MP	20	▼	-41.2%	-14
Remand Custody RC	20	▼	-4.8%	-1
Initial Foster Care IF	15	A	+25.0%	+3
Terminate Parental Rights TP	12	A	+500.0%	+10
Foster Care Review FC	11	▼	-31.3%	-5
Truancy	10	▼	-9.1%	-1
Permanency Planning PH	9	▼	-43.8%	-7
Entrustment ET	8	A	-	+8
Relief of Custody CR	4	A	+100.0%	+2
Show Cause SC	4	▼	-33.3%	-2
Status ST	4	▼	-83.3%	-20
Voluntary Continuing Services and Support Agreem VA	4	A	+300.0%	+3
Emergency Custody Order EC	2	A	+100.0%	+1
Non-Family Abuse Protective Order AP	2	\leftrightarrow		
Paternity PT	2	▼	-71.4%	-5
Child In Need of Services CS	1	▼	-83.3%	-5
Juvenile Support JS	1	<u> </u>	-	+1
Protective Order PC	1	_	_	+1
Temporary Detention Order TD	1	~	-66.7%	-2
Child at Risk RI	0	→	-100.0%	-2
Total	746	<u> </u>	11.0%	+74
GRAND TOTAL	1,552	▼	-1.1%	-18

Category	Summary	Change	% Change	Absolute Change
category	Janimary	change	70 Change	Absolute change
Adult Criminal	412	▼	-18.3%	-92
Child Dependency	114	A	+39.0%	+32
Child in Need of Services/Supervision	11	▼	-38.9%	-7
Custody and Visitation	428	▼	+4.1%	+17

^{*} Compared to same time period as previous year

^{**} Case Type Categories are defined in the 2017 Virginia Judicial Workload Assessment

The data reported reflect the case management system. The case types reported may not necessitate judicial involvement.

CPSS - JCMS CASELOAD STATISTICS OF THE JUVENILE & D	5	Tazewell	
January 2025 thru June 2025 Dispositions (Compared to January	y 2024 thru June 2024)	District: 29	FIPS: 185
Delinquency	85 ▲	+97.7%	+42
Juvenile Miscellaneous	4 ▼	-83.3%	-20
Other	219	+1.9%	+4
Protective Orders	77	-28.7%	-31
Support	165 ▲	+21.3%	+29
Traffic	37 ▲	+27.6%	+8

1,552

-1.1%

-18

CPSS - JCMS CASELOAD STATISTICS OF THE JUVENILE & DOMESTIC RELATIONS DISTRICT COURTS

GRAND TOTAL

The data reported reflect the case management system. The case types reported may not necessitate judicial involvement.


7/16/2025 10:10:52AM

^{**} Case Type Categories are defined in the 2017 Virginia Judicial Workload Assessment * Compared to same time period as previous year

January 2025 thru June 2025 Dispositions (Compared to January 2024 thru June 2024)

Lee

District: 30 FIPS: 105



Dispositions by Division & Code

Division	Case Type Description	Code	Summary	Change	% Change	Absolute Change
Adult	Other	ОТ	116	A	+22.1%	+21
Adult	Show Cause	SC	86	A	+22.9%	+16
	Misdemeanor	CM	77	A	+6.9%	+5
	Civil Support	VS	38	▼	-7.3%	-3
	Capias	CA	34	A	+61.9%	+13
	Family Abuse - Protective Order	FP	32	▼	-3.0%	-1
	Felony	CF	26	A	+8.3%	+2
	Motion - Protective Order	MP	11	A	+120.0%	+(
	Non-Family Abuse Protective Order	AP	6	A	+100.0%	+3
	Remand Support	RS	3	▼	-80.0%	-12
	Restricted License for Non-Support	SL	0	▼	-100.0%	-1
	Total		429	A	12.9%	+49
Juvenile	Custody Visitation	CV	279	A	+22.4%	+51
Javenne	Permanency Planning	PH	38	A	+46.2%	+12
	Terminate Parental Rights	TP	36	A	+176.9%	+23
	Truancy	TR	25	A	+19.0%	+4
	Misdemeanor	DM	17	▼	-65.3%	-37
	Foster Care Review	FC	15	▼	-50.0%	-1.
	Abuse and Neglect	AN	9	▼	-76.9%	-30
	Initial Foster Care	IF	8	▼	-65.2%	-1
	Remand Custody	RC	7	▼	-63.2%	-1
	Child In Need of Services	CS	6	A	+500.0%	+
	Remand Visitation	RV	6	A	-	+
	Traffic	Т	6	▼	-85.0%	-34
	Felony	DF	5	A	+150.0%	+3
	Show Cause	SC	5	\leftrightarrow		
	Entrustment	ET	4	\leftrightarrow		
	Paternity	PT	2	▼	-60.0%	-:
	Capias	CA	1	A	-	+
	Child at Risk	RI	1	A	-	+
	Non-Family Abuse Protective Order	AP	1	▼	-75.0%	-;
	Other	OT	1	\leftrightarrow		
	Relief of Custody	CR	1	▼	-66.7%	-2
	Restoration of Parental Rights	RR	1	A	-	+
	Status	ST	1	▼	-50.0%	
	Emancipation	EP	0	▼	-100.0%	-
	Voluntary Continuing Services and Suppor	t Agreen VA	0	▼	-100.0%	-2
	Total		475	▼	-8.3%	-43
	GRAND TOTAL		904	A	0.7%	+6

Dispositions by Major Case Category**

Category	Summary	Change	% Change	Absolute Change
Adult Criminal	158	A	+5.3%	+8
Child Dependency	112	A	-20.0%	-28
Child in Need of Services/Supervision	34	A	+36.0%	+9
Custody and Visitation	282	A	+21.0%	+49
Delinquency	24	A	-54.7%	-29

^{*} Compared to same time period as previous year

^{**} Case Type Categories are defined in the 2017 Virginia Judicial Workload Assessment

The data reported reflect the case management system. The case types reported may not necessitate judicial involvement.

January 2025 thru June 2025 Dispositions (Compared to January 2024 thru June 2024)

District: 30 FIPS: 105

Lee

Juvenile Miscellaneous	1	▼	-66.7%	-2
Other	134	A	+3.1%	+4
Protective Orders	50	A	+11.1%	+5
Support	103	A	+30.4%	+24
Traffic	6	▼	-85.0%	-34
GRAND TOTAL	904	A	0.7%	+6

7/16/2025 10:10:52AM


^{*} Compared to same time period as previous year

^{**} Case Type Categories are defined in the 2017 Virginia Judicial Workload Assessment

January 2025 thru June 2025 Dispositions (Compared to January 2024 thru June 2024)

Scott

District: 30 FIPS: 169



Dispositions by Division & Code

Division	Case Type Description	Code	Summary	Change	% Change	Absolute Change
A 1 14						
	Misdemeanor	CM	66	▼	-4.3%	-3
Adult	Other	ОТ	56	▼	-1.8%	-1
	Show Cause	SC	50	A	+78.6%	+22
	Family Abuse - Protective Order	FP	30	A	+150.0%	+18
	Capias	CA	29	A	+123.1%	+16
	Civil Support	VS	22	▼	-37.1%	-13
	Felony	CF	21	▼	-16.0%	-4
	Motion - Protective Order	MP	7	A	+75.0%	+3
	Non-Family Abuse Protective Order	AP	7	A	+133.3%	+4
	Remand Support	RS	2	▼	-60.0%	-3
	Restricted License for Non-Support	SL	1	A	-	+1
	Total		291	A	15.9%	+40
Juvenile	Custody Visitation	CV	211	A	+39.7%	+60
Juvernie	Misdemeanor	DM	38	▼	-38.7%	-24
	Traffic	Т	21	▼	-43.2%	-16
	Permanency Planning	PH	17	\leftrightarrow		-
	Terminate Parental Rights	TP	11	A	+83.3%	+5
	Paternity	PT	7	A	+250.0%	+5
	Abuse and Neglect	AN	6	▼	-14.3%	-1
	Foster Care Review	FC	6	▼	-57.1%	-8
	Truancy	TR	6	▼	-33.3%	-3
	Entrustment	ET	4	A	-	+4
	Non-Family Abuse Protective Order	AP	4	A	+100.0%	+2
	Felony	DF	3	▼	-88.9%	-24
	Remand Custody	RC	3	▼	-57.1%	-4
	Remand Visitation	RV	3	▼	-57.1%	-4
	Child In Need of Services	CS	2	▼	-33.3%	-1
	Emergency Custody Order	EC	2	A	-	+2
	Other	ОТ	1	A	-	+1
	Voluntary Continuing Services and Support	Agreen VA	1	▼	-50.0%	-1
	Capias	CA	0	▼	-100.0%	-3
	Initial Foster Care	IF	0	▼	-100.0%	-8
	Status	ST	00	▼	-100.0%	-2
	Total		346	▼	-5.5%	-20

Category	Summary	Change	% Change	Absolute Change
Adult Criminal	136	A	+12.4%	+15
Child Dependency	45	A	-16.7%	-9
Child in Need of Services/Supervision	8	▼	-33.3%	-4
Custody and Visitation	218	A	+41.6%	+64
Delinquency	41	▼	-54.9%	-50
Juvenile Miscellaneous	0	▼	-100.0%	-2
Other	67	A	-11.8%	-9
Protective Orders	48	A	+128.6%	+27

^{*} Compared to same time period as previous year

^{**} Case Type Categories are defined in the 2017 Virginia Judicial Workload Assessment

The data reported reflect the case management system. The case types reported may not necessitate judicial involvement.

January 2025 thru June 2025 Dispositions (Compared to January 2024 thru June 2024)

District: 30 FIPS: 169

Scott

Support	53	A	+8.2%	+4
Traffic GRAND TOTAL	637	A	-43.2% 3.2%	-16 +20

^{*} Compared to same time period as previous year

^{**} Case Type Categories are defined in the 2017 Virginia Judicial Workload Assessment

January 2025 thru June 2025 Dispositions (Compared to January 2024 thru June 2024)

Wise

District: 30 FIPS: 195



Dispositions by Division & Code

Juvenile	Misdemeanor Other Show Cause Civil Support Family Abuse - Protective Order Capias Felony Motion - Protective Order Non-Family Abuse Protective Order Remand Support Restricted License for Non-Support Total Custody Visitation Misdemeanor	CM OT SC VS FP CA CF MP AP RS SL	229 196 157 124 75 59 54 9 9	▼	-5.4% -8.4% +42.7% +9.7% -24.2% +43.9% +10.2% -40.0% -30.8% +50.0%	-13 -18 +47 +11 -24 +18 +5 -6 -4 +1
Juvenile	Show Cause Civil Support Family Abuse - Protective Order Capias Felony Motion - Protective Order Non-Family Abuse Protective Order Remand Support Restricted License for Non-Support Total Custody Visitation Misdemeanor	SC VS FP CA CF MP AP RS SL	196 157 124 75 59 54 9 9 3 1	∀ ▲ ↔	+42.7% +9.7% -24.2% +43.9% +10.2% -40.0% -30.8% +50.0%	+47 +17 -22 +18 +5 -6
Juvenile	Civil Support Family Abuse - Protective Order Capias Felony Motion - Protective Order Non-Family Abuse Protective Order Remand Support Restricted License for Non-Support Total Custody Visitation Misdemeanor	VS FP CA CF MP AP RS SL	157 124 75 59 54 9 9 1 3	∀ ▲ ↔	+9.7% -24.2% +43.9% +10.2% -40.0% -30.8% +50.0%	+1° -22 +18 +5 -6 -4
Juvenile	Family Abuse - Protective Order Capias Felony Motion - Protective Order Non-Family Abuse Protective Order Remand Support Restricted License for Non-Support Total Custody Visitation Misdemeanor	FP CA CF MP AP RS SL	124 75 59 54 9 9 1 3	∀ ▲ ↔	-24.2% +43.9% +10.2% -40.0% -30.8% +50.0%	-2 ² +18 +5 -6 -4
Juvenile	Capias Felony Motion - Protective Order Non-Family Abuse Protective Order Remand Support Restricted License for Non-Support Total Custody Visitation Misdemeanor	CA CF MP AP RS SL	75 59 54 9 9 3 1	∀ ▲ ↔	+43.9% +10.2% -40.0% -30.8% +50.0%	+18 +5 -6 -2 + *
Juvenile	Felony Motion - Protective Order Non-Family Abuse Protective Order Remand Support Restricted License for Non-Support Total Custody Visitation Misdemeanor	CF MP AP RS SL	59 54 9 9 3 1	∀ ▲ ↔	+10.2% -40.0% -30.8% +50.0%	+ ! -(-4 +
Juvenile	Felony Motion - Protective Order Non-Family Abuse Protective Order Remand Support Restricted License for Non-Support Total Custody Visitation Misdemeanor	MP AP RS SL	54 9 9 3 1 916	∀ ▲ ↔	-40.0% -30.8% +50.0%	-(
Juvenile	Non-Family Abuse Protective Order Remand Support Restricted License for Non-Support Total Custody Visitation Misdemeanor	AP RS SL	9 9 3 1 916	∀ ▲ ↔	-30.8% +50.0%	 + [']
Juvenile	Remand Support Restricted License for Non-Support Total Custody Visitation Misdemeanor	RS SL	9 3 1 916	\leftrightarrow	+50.0%	+
Juvenile	Remand Support Restricted License for Non-Support Total Custody Visitation Misdemeanor	SL	3 1 916	\leftrightarrow	+50.0%	
Juvenile	Restricted License for Non-Support Total Custody Visitation Misdemeanor	SL	916			
Juvenile	Total Custody Visitation Misdemeanor	CV		A	1.9%	. 4-
Juvernie	Misdemeanor	CV	474			+17
			471	▼	-21.9%	-132
		DM	62	A	+6.9%	+4
	Abuse and Neglect	AN	34	A	+54.5%	+12
	Permanency Planning	PH	34	A	+13.3%	+4
	Initial Foster Care	IF	31	A	+55.0%	+1
	Foster Care Review	FC	27	▼	-10.0%	-3
	Truancy	TR	23	V	-8.0%	-2
	Terminate Parental Rights	TP	17	▼	-43.3%	-13
	Felony	DF	15	A	+36.4%	+4
	Child at Risk	RI	12	▼	-40.0%	
	Traffic	Т	12	\leftrightarrow		
	Entrustment	ET	11	▼	-31.3%	-!
	Non-Family Abuse Protective Order	AP	7	V	-36.4%	-4
	Other	ОТ	7	<u> </u>	+75.0%	+3
	Relief of Custody	CR	6	_	-40.0%	-2
	Child In Need of Services	CS	4	<u> </u>	+33.3%	+ 1
	Show Cause	SC	3	↔	1 33.370	
	Status	ST	3	▼	-70.0%	-7
	Special Immigrant Juvenile Status	SI	2	<u> </u>	70.070	+2
	Voluntary Continuing Services and Support		2	-	-33.3%	- 1
	Family Abuse - Protective Order	FP	1	× ×	55.570	+ ^
	Paternity	PT	1	1	_	+1
	Capias	CA	0	-	-100.0%	-3
	Remand Visitation	RV	0	*	-100.0%	-: -1
	Total	KV		▼	-100.0% - 15.1%	-140
	GRAND TOTAL		1,701	▼	-6.7%	-123

Category	Summary	Change	% Change	Absolute Change
Adult Criminal	410	A	+1.5%	+6
Child Dependency	174	▼	-3.9%	-7
Child in Need of Services/Supervision	27	A	-3.6%	-1
Custody and Visitation	472	A	-21.7%	-131
Delinquency	80	▼	+6.7%	+5
Juvenile Miscellaneous	3	▼	-70.0%	-7

^{*} Compared to same time period as previous year

^{**} Case Type Categories are defined in the 2017 Virginia Judicial Workload Assessment

The data reported reflect the case management system. The case types reported may not necessitate judicial involvement.

January 2025 thru June 2025 Dispositions (Compared to January 2024 thru June 2024)

Wise District: 30 FIPS: 195

New to Workload Study	2	A	-	+2
Other	206	▼	-6.8%	-15
Protective Orders	101	A	-26.8%	-37
Support	214	A	+40.8%	+62
Traffic	12	\leftrightarrow		0
GRAND TOTAL	1,701	▼	-6.7%	-123

* Compared to same time period as previous year

^{**} Case Type Categories are defined in the 2017 Virginia Judicial Workload Assessment

January 2025 thru June 2025 Dispositions (Compared to January 2024 thru June 2024)

Prince William
District: 31 FIPS: 153



Dispositions by Division & Code

Division	Case Type Description	Code	Summary	Change	% Change	Absolute Change
Adult	Misdemeanor	CM	1,480	A	+9.4%	+127
Addit	Other	OT	972	▼	+5.8%	+53
	Civil Support	VS	692	▼	-12.5%	-99
	Show Cause	SC	686	A	+3.8%	+25
	Capias	CA	485	A	+23.1%	+91
	Felony	CF	450	▼	-10.9%	-55
	Family Abuse - Protective Order	FP	346	▼	-6.0%	-22
	Remand Support	RS	35	A	+2.9%	+1
	Non-Family Abuse Protective Order	AP	28	▼	-12.5%	-4
	Protective Order	PC	25	A	+92.3%	+12
	Motion - Protective Order	MP	24	A	+9.1%	+2
	Violation of Protective Order	PV	13	▼	-13.3%	-2
	Bond Forfeiture	BF	0	▼	-100.0%	-1
	Criminal Support	CS	0	▼	-100.0%	-1
	Restricted License for Non-Support	SL	0		-100.0%	-5
	Total		5,236	A	2.4%	+122
Juvenile	Custody Visitation	CV	2,111	▼	-7.0%	-159
	Misdemeanor	DM	809		-0.5%	-4
	Traffic	Т	488	▼	-5.8%	-30
	Felony	DF	276	▼	-5.8%	-17
	Status	ST	68		+9.7%	+6
	Abuse and Neglect	AN	67		-15.2%	-12
	Truancy	TR	58		-31.8%	-27
	Motion - Protective Order	MP	54		-28.9%	-22 -10
	Remand Custody Foster Care Review	RC FC	49	V	-16.9% +38.2%	+13
	Remand Visitation	RV	47	A	+30.2% -30.5%	+ 13 -18
		PT	41 33	\leftrightarrow	-50.5%	-10
	Paternity Permanency Planning	PH		V	-27.9%	-12
	Child In Need of Services	CS	31 23	· ·	-27.9%	-8
	Non-Family Abuse Protective Order	AP	23	▼	-61.1%	-33
	Initial Foster Care	IF	20	Ă	+5.3%	+1
	Mental Commitment	MC			+166.7%	+5
	Terminate Parental Rights	TP	8 8	-	-60.0%	-12
	Voluntary Continuing Services and Support Agree		8	Å	+14.3%	+1
	Temporary Detention Order	TD	7	-	+133.3%	+4
	Capias	CA	1	\Leftrightarrow	1 133.370	-
	Family Abuse - Protective Order	FP	1	▼	-66.7%	-2
	Other	ОТ	1	·	-80.0%	-4
	Relief of Custody	CR	1	<u> </u>	-50.0%	-1
	Show Cause	SC	1		-75.0%	-3
	Child at Risk	RI	Ó	_ ▼	-100.0%	-1
	Civil Violation	CI	0	<u> </u>	-100.0%	-1
	Emancipation	EP	0	▼	-100.0%	-1
	Juvenile Support	JS	0	· · · · · · · · · · · · · · · · · · ·	-100.0%	-1
	Violation Family Abuse Protective Order	PS	0	· ▼	-100.0%	-2
	Total		4,232	▼	-7.6%	-350
	GRAND TOTAL		9,468	▼	-2.4%	-228

^{*} Compared to same time period as previous year

^{**} Case Type Categories are defined in the 2017 Virginia Judicial Workload Assessment

The data reported reflect the case management system. The case types reported may not necessitate judicial involvement.

January 2025 thru June 2025 Dispositions (Compared to January 2024 thru June 2024)

Prince William
District: 31 FIPS: 153

Dispositions by Major Case Category**				
Category	Summary	Change	% Change	Absolute Change
Adult Criminal	2,913	A	+7.8%	+211
Child Dependency	182	▼	-11.2%	-23
Child in Need of Services/Supervision	81	▼	-32.5%	-39
Custody and Visitation	2,144	▼	-6.9%	-159
Delinquency	1,087	A	-2.0%	-22
Juvenile Miscellaneous	68	▼	+7.9%	+5
New to Workload Study	0	▼	-100.0%	-1
Other	1,113	A	+2.9%	+31
Protective Orders	474	▼	-14.6%	-81
Support	918	▼	-11.6%	-120
Traffic	488	▼	-5.8%	-30
GRAND TOTAL	9,468	▼	-2.4%	-228


^{*} Compared to same time period as previous year

^{**} Case Type Categories are defined in the 2017 Virginia Judicial Workload Assessment

Accomack

January 2025 thru June 2025 Dispositions (Compared to January 2024 thru June 2024)

District: 32 FIPS: 001



Dispositions by Division & Code

Division Adult	Case Type Description Misdemeanor	Code	Summary	Change	% Change	Absolute Change
Adult		CNA				
Addit	C: 11 C	CM	100	▼	-6.5%	-7
	Civil Support	VS	88	A	+87.2%	+41
	Other	OT	85	A	+37.1%	+23
	Show Cause	SC	79	A	+14.5%	+10
	Family Abuse - Protective Order	FP	28	\leftrightarrow		-
	Capias	CA	26	A	+30.0%	+6
	Felony	CF	6	▼	-71.4%	-15
	Motion - Protective Order	MP	4	A	-	+4
	Non-Family Abuse Protective Order	AP	2	▼	-33.3%	-1
	Criminal Support	CS	1	A	_	+1
	Remand Support	RS	1	▼	-50.0%	-1
	Total	-	420	A	17.0%	+61
Juvenile	Custody Visitation	CV	237	A	+2.2%	+5
Juvernie	Misdemeanor	DM	43	A	+53.6%	+15
	Traffic	T	32	A	+6.7%	+2
	Felony	DF	14	A	+180.0%	+9
	Abuse and Neglect	AN	11	\leftrightarrow		-
	Truancy	TR	9	A	+12.5%	+1
	Status	ST	7	A	+75.0%	+3
	Initial Foster Care	IF	6	A	+50.0%	+2
	Terminate Parental Rights	TP	6	\leftrightarrow		-
	Permanency Planning	PH	5	▼	-37.5%	-3
	Foster Care Review	FC	4	▼	-42.9%	-3
	Temporary Detention Order	TD	4	A	+33.3%	+1
	Paternity	PT	3	▼	-40.0%	-2
	Voluntary Continuing Services and Support	t Agreen VA	3	A	-	+3
	Emergency Custody Order	EC	1	▼	-50.0%	-1
	Other	ОТ	1	▼	-87.5%	-7
	Show Cause	SC	1	A	-	+1
	Special Immigrant Juvenile Status	SI	1	A	_	+1
	Family Abuse - Protective Order	FP	0	V	-100.0%	-2
	Non-Family Abuse Protective Order	AP	0	▼	-100.0%	-1
	Relief of Custody	CR	Ö	▼	-100.0%	-2
	Remand Custody	RC	Ö	▼	-100.0%	-5
	Remand Visitation	RV	Ö	▼	-100.0%	-6
	Total		388	A	2.9%	+11
	GRAND TOTAL		808	A	9.8%	+72

Category	Summary	Change	% Change	Absolute Change
Adult Criminal	175	▼	-7.9%	-15
Child Dependency	35	A	-7.9%	-3
Child in Need of Services/Supervision	9	A	+12.5%	+1
Custody and Visitation	240	▼	+1.3%	+3
Delinquency	58	A	+75.8%	+25
Juvenile Miscellaneous	7	A	+75.0%	+3

^{*} Compared to same time period as previous year

^{**} Case Type Categories are defined in the 2017 Virginia Judicial Workload Assessment

The data reported reflect the case management system. The case types reported may not necessitate judicial involvement.

January 2025 thru June 2025 Dispositions (Compared to January 2024 thru June 2024)

Accomack
District: 32 FIPS: 001

New to Workload Study	1	A	-	+1
Other	92	▼	+4.5%	+4
Protective Orders	34			0
Support	125	A	+68.9%	+51
Traffic	32	A	+6.7%	+2
GRAND TOTAL	808	A	9.8%	+72

The data reported reflect the case management system. The case types reported may not necessitate judicial involvement.

7/16/2025 10:10:52AM

^{*} Compared to same time period as previous year

^{**} Case Type Categories are defined in the 2017 Virginia Judicial Workload Assessment

Northampton District: 32 FIPS: 131

January 2025 thru June 2025 Dispositions (Compared to January 2024 thru June 2024)

2025 Overall GRAND TOTAL Distribution of Caseload Change* Percentage (%) of Caseload 2024 46.2% 2025 53% Adult Adult 53.0% 170 -7.1% **T** -13 -18.9% Juvenile 47% -29.1% **▼** -62 <u>47.0%</u> 151 Juvenile 53.8% **GRAND TOTAL GRAND TOTAL** 2025 321 100% -18.9% **T** -75 100% 100% 2024

Dispositions by Division & Code

Division	Case Type Description	Code	Summary	Change	% Change	Absolute Change
Adult	Misdemeanor	CM	58	A	+7.4%	+4
	Other	ОТ	33	A	-15.4%	-6
	Civil Support	VS	27	A	+22.7%	+5
	Show Cause	SC	26	A	+13.0%	+3
	Family Abuse - Protective Order	FP	14	\Leftrightarrow		-
	Capias	CA	8	\leftrightarrow		-
	Felony	CF	2	▼	-89.5%	-17
	Motion - Protective Order	MP	1	▼	-50.0%	-1
	Remand Support	RS	1	A	-	+1
	Non-Family Abuse Protective Order	AP	0	▼	-100.0%	-2
	Total		170	▼	-7.1%	-13
Juvenile	Custody Visitation	CV	54	▼	-48.6%	-51
	Misdemeanor	DM	37	▼	-24.5%	-12
	Traffic	T	15	▼	-16.7%	-3
	Truancy	TR	14	A	+250.0%	+10
	Felony	DF	10	▼	-28.6%	-4
	Remand Custody	RC	4	A	-	+4
	Remand Visitation	RV	4	A	-	+4
	Child In Need of Services	CS	3	A	+200.0%	+2
	Other	OT	3	A	-	+3
	Permanency Planning	PH	2	A	-	+2
	Status	ST	2	\leftrightarrow		-
	Abuse and Neglect	AN	1	▼	-92.9%	-13
	Foster Care Review	FC	1	A	-	+1
	Non-Family Abuse Protective Order	AP	1	A	-	+1
	Initial Foster Care	IF	0	▼	-100.0%	-1
	Mental Commitment	MC	0	▼	-100.0%	-1
	Paternity	PT	0	▼	-100.0%	-2
	Special Immigrant Juvenile Status	SI	0	▼	-100.0%	-1
	Temporary Detention Order	TD	Ö	▼	-100.0%	-1
	Total		151	▼	-29.1%	-62
GRAND TOTAL			321	▼	-18.9%	-75

Dispositions by Major Case Category**

Category	Summary	Change	% Change	Absolute Change
Adult Criminal	83	▼	-13.5%	-13
Child Dependency	4	A	-73.3%	-11
Child in Need of Services/Supervision	17	A	+240.0%	+12
Custody and Visitation	54	▼	-49.5%	-53
Delinquency	47	▼	-25.4%	-16
Juvenile Miscellaneous	2	\Leftrightarrow		0
New to Workload Study	0	▼	-100.0%	-1
Other	45	A	+9.8%	+4
Protective Orders	16	A	-11.1%	-2
Support	38	A	+26.7%	+8
Traffic	15	▼	-16.7%	-3

^{*} Compared to same time period as previous year

7/16/2025 10:10:52AM

^{**} Case Type Categories are defined in the 2017 Virginia Judicial Workload Assessment

The data reported reflect the case management system. The case types reported may not necessitate judicial involvement.

January 2025 thru June 2025 Dispositions (Compared to January 2024 thru June 2024)

Northampton

District: 32 FIPS: 131

GRAND TOTAL

321

-18.9%

-75

^{*} Compared to same time period as previous year